BMCRC-MRO Championships 2014

Round 4
Oulton Park International

24th & 26th May 2014

Results Provided by Timing Solutions Ltd
www.tsl-timing.com

FreshDrop
Delivering freshness to your door LTD

BMZRC 250 MZ

Oulton Park International

24th & 26th May 2014

TSL
SPORTS TIMING
TIMING SOLUTIONS LTD

Results Provided by Timing Solutions Ltd
www.tsl-timing.com

FreshDrop
Delivering freshness to your door LTD

BMCRC - MRO Championships 2014 - Rnd 4 @ Oulton Park

Freshdrop BMZRC 250 MZ

PRACTICE - CLASSIFICATION

POS	NO	NAME	ENTRY	TIME	ON	LAPS	GAP	DIFF	MPH
1	37	**Dean STIMPSON**	MZ -	**2:07.537**	6	7			75.98
2	82	**Mark TAYLOR**	MZ - Tony Holmshaw	**2:10.219**	7	7	**2.682**	2.682	74.42
3	76	**Pete WOODALL**	MZ - Core Projects Ltd	**2:11.130**	7	7	**3.593**	0.911	73.90
4	78	**Chris DOWLING**	MZ - Willman	**2:12.099**	3	4	**4.562**	0.969	73.36
5	8	**Peter MANNERING**	MZ - MBC Dispatch	**2:14.945**	6	6	**7.408**	2.846	71.81
6	99	**Reece BALDWIN**	MZ -	**2:15.019**	6	6	**7.482**	0.074	71.77
7	85	**Andrew WALES**	MZ - Illuminated Design	**2:21.861**	6	6	**14.324**	6.842	68.31
8	45	**Charlotte MORTON**	MZ - HS Racing	**2:22.976**	5	6	**15.439**	1.115	67.78
9	71	**James PRIESTLEY**	MZ -	**2:23.376**	6	6	**15.839**	0.400	67.59
10	18	**Barry GREEN**	MZ - Loughton Self Drive Hire	**2:23.586**	5	6	**16.049**	0.210	67.49
11	68	**Graham GARRIQUES**	MZ -	**2:23.674**	6	6	**16.137**	0.088	67.45
12	15	**Andy MOFFAT**	MZ - Gills Office	**2:25.498**	6	6	**17.961**	1.824	66.60
13	22	**Simon FINCH**	MZ -	**2:26.409**	6	6	**18.872**	0.911	66.19
14	38	**Chris PETTET**	MZ -	**2:27.407**	3	4	**19.870**	0.998	65.74
15	43	**Daniel BARFORD**	MZ -	**2:28.219**	6	6	**20.682**	0.812	65.38
16	51	**Andy SMITH**	MZ -	**2:29.219**	3	6	**21.682**	1.000	64.94
17	47	**Richard FAYERS**	MZ -	**2:30.112**	6	6	**22.575**	0.893	64.56
18	3	**Max MAUD**	MZ -	**2:30.444**	2	3	**22.907**	0.332	64.41
19	91	**Keith TERRY**	MZ - 23 Tuning	**2:31.176**	5	6	**23.639**	0.732	64.10
20	21	**Ian JAMES**	MZ -	**2:35.038**	4	5	**27.501**	3.862	62.50
21	46	**Michael DEVALL**	MZ -	**2:35.579**	4	5	**28.042**	0.541	62.29
22	34	**Barry MASSEY**	MZ -	**2:37.901**	5	5	**30.364**	2.322	61.37
23	14	**Ian DARBY**	MZ -	**2:40.252**	5	5	**32.715**	2.351	60.47
24	30	**Malcolm HOWELL**	MZ -	**2:50.768**	4	5	**43.231**	10.516	56.75
25	93	**Liam ORTON**	MZ - MZ Experience	**2:51.572**	4	5	**44.035**	0.804	56.48
26	36	**Joe BALDRY**	MZ - Chilton Motors			0			

Weather / Track : Cloudy / Dry

These results are provisional until the conclusion of any judicial and technical matters.

Oulton Park International
Circuit Length = 2.6920 miles
Start: 10:20 Flag 10:34 End: 10:36

Clerk Of Course :		Timekeeper :

Results can be found at www.tsl-timing.com

Printed - 10:36 Saturday, 24 May 2014

BRITISH MOTOR CYCLE RACING CLUB

TSL SPORTS TIMING
TIMING SOLUTIONS LTD

MRO

BMCRC - MRO Championships 2014 - Rnd 4 @ Oulton Park

Freshdrop BMZRC 250 MZ

PRACTICE - LAP ANALYSIS

DIFF = Difference To Personal Best Lap

P1 37 Dean STIMPSON

LAP	LAP TIME		DIFF	MPH	TIME OF DAY
1 -	2:23.199		15.662	67.67	10:22:55.364
2 -	2:09.999		2.462	74.54	10:25:05.363
3 -	2:09.110		1.573	75.06	10:27:14.473
4 -	2:08.463	(3)	0.926	75.44	10:29:22.936
5 -	2:09.638		2.101	74.75	10:31:32.574
6 -	***2:07.537***	**(1)**		***75.98***	***10:33:40.111***
7 -	2:08.195	**(2)**	0.658	75.59	10:35:48.306

P2 82 Mark TAYLOR

LAP	LAP TIME		DIFF	MPH	TIME OF DAY
1 -	2:16.683		6.464	70.90	10:22:43.720
2 -	2:13.275		3.056	72.71	10:24:56.995
3 -	2:11.570	(3)	1.351	73.65	10:27:08.565
4 -	2:11.841		1.622	73.50	10:29:20.406
5 -	2:12.353		2.134	73.22	10:31:32.759
6 -	2:10.706	**(2)**	0.487	74.14	10:33:43.465
7 -	***2:10.219***	**(1)**		***74.42***	***10:35:53.684***

P3 76 Pete WOODALL

LAP	LAP TIME		DIFF	MPH	TIME OF DAY
1 -	2:22.060		10.930	68.21	10:22:51.299
2 -	2:14.005		2.875	72.32	10:25:05.304
3 -	2:12.039	(3)	0.909	73.39	10:27:17.343
4 -	2:13.419		2.289	72.63	10:29:30.762
5 -	2:11.174	**(2)**	0.044	73.88	10:31:41.936
6 -	2:13.600		2.470	72.53	10:33:55.536
7 -	***2:11.130***	**(1)**		***73.90***	***10:36:06.666***

P4 78 Chris DOWLING

LAP	LAP TIME		DIFF	MPH	TIME OF DAY
1 -	2:22.080		9.981	68.21	10:22:52.772
2 -	2:12.461	**(2)**	0.362	73.16	10:25:05.233
3 -	***2:12.099***	**(1)**		***73.36***	***10:27:17.332***
4 -	2:20.866	**(3)**	8.767	68.79	10:29:38.198

P5 8 Peter MANNERING

LAP	LAP TIME		DIFF	MPH	TIME OF DAY
1 -	2:26.370		11.425	66.21	10:22:54.825
2 -	2:16.102		1.157	71.20	10:25:10.927
3 -	2:15.762		0.817	71.38	10:27:26.689
4 -	2:15.452	(3)	0.507	71.54	10:29:42.141
5 -	2:15.219	**(2)**	0.274	71.67	10:31:57.360
6 -	***2:14.945***	**(1)**		***71.81***	***10:34:12.305***

P6 99 Reece BALDWIN

LAP	LAP TIME		DIFF	MPH	TIME OF DAY
1 -	2:22.957		7.938	67.79	10:22:51.648
2 -	2:15.951		0.932	71.28	10:25:07.599
3 -	2:16.094		1.075	71.21	10:27:23.693
4 -	2:15.911	(3)	0.892	71.30	10:29:39.604
5 -	2:15.595	**(2)**	0.576	71.47	10:31:55.199
6 -	***2:15.019***	**(1)**		***71.77***	***10:34:10.218***

P7 85 Andrew WALES

LAP	LAP TIME		DIFF	MPH	TIME OF DAY
1 -	2:29.546		7.685	64.80	10:22:59.527

DIFF = Difference To Personal Best Lap

2 -	2:27.843		5.982	65.55	10:25:27.370
3 -	2:22.838	(3)	0.977	67.84	10:27:50.208
4 -	2:24.733		2.872	66.95	10:30:14.941
5 -	2:22.665	**(2)**	0.804	67.93	10:32:37.606
6 -	***2:21.861***	**(1)**		***68.31***	***10:34:59.467***

P8 45 Charlotte MORTON

LAP	LAP TIME		DIFF	MPH	TIME OF DAY
1 -	2:33.776		10.800	63.02	10:23:06.893
2 -	2:26.306		3.330	66.23	10:25:33.199
3 -	2:25.266	(3)	2.290	66.71	10:27:58.465
4 -	2:28.201		5.225	65.39	10:30:26.666
5 -	***2:22.976***	**(1)**		***67.78***	***10:32:49.642***
6 -	2:23.531	**(2)**	0.555	67.52	10:35:13.173

P9 71 James PRIESTLEY

LAP	LAP TIME		DIFF	MPH	TIME OF DAY
1 -	2:34.200		10.824	62.84	10:23:05.944
2 -	2:27.046		3.670	65.90	10:25:32.990
3 -	2:25.812	(3)	2.436	66.46	10:27:58.802
4 -	2:26.122		2.746	66.32	10:30:24.924
5 -	2:24.615	**(2)**	1.239	67.01	10:32:49.539
6 -	***2:23.376***	**(1)**		***67.59***	***10:35:12.915***

P10 18 Barry GREEN

LAP	LAP TIME		DIFF	MPH	TIME OF DAY
1 -	2:36.875		13.289	61.77	10:23:07.900
2 -	2:27.627		4.041	65.64	10:25:35.527
3 -	2:24.820	(3)	1.234	66.91	10:28:00.347
4 -	2:25.037		1.451	66.81	10:30:25.384
5 -	***2:23.586***	**(1)**		***67.49***	***10:32:48.970***
6 -	2:24.725	**(2)**	1.139	66.96	10:35:13.695

P11 68 Graham GARRIQUES

LAP	LAP TIME		DIFF	MPH	TIME OF DAY
1 -	2:51.237		27.563	56.59	10:23:35.426
2 -	2:34.661		10.987	62.66	10:26:10.087
3 -	2:32.449		8.775	63.57	10:28:42.536
4 -	2:27.468	(3)	3.794	65.71	10:31:10.004
5 -	2:24.640	**(2)**	0.966	67.00	10:33:34.644
6 -	***2:23.674***	**(1)**		***67.45***	***10:35:58.318***

P12 15 Andy MOFFAT

LAP	LAP TIME		DIFF	MPH	TIME OF DAY
1 -	2:39.515		14.017	60.75	10:23:21.732
2 -	2:30.402		4.904	64.43	10:25:52.134
3 -	2:26.873		1.375	65.98	10:28:19.007
4 -	2:26.128	(3)	0.630	66.32	10:30:45.135
5 -	2:25.520	**(2)**	0.022	66.59	10:33:10.655
6 -	***2:25.498***	**(1)**		***66.60***	***10:35:36.153***

P13 22 Simon FINCH

LAP	LAP TIME		DIFF	MPH	TIME OF DAY
1 -	2:45.543		19.134	58.54	10:23:31.824
2 -	2:35.214		8.805	62.43	10:26:07.038
3 -	2:26.832	**(2)**	0.423	66.00	10:28:33.870
4 -	2:27.518	(3)	1.109	65.69	10:31:01.388
5 -	2:28.503		2.094	65.25	10:33:29.891
6 -	***2:26.409***	**(1)**		***66.19***	***10:35:56.300***

Weather / Track : Cloudy / Dry

Oulton Park International
Circuit Length = 2.6920 miles
Start: 10:20 Flag 10:34 End: 10:36

BMCRC - MRO Championships 2014 - Rnd 4 @ Oulton Park

Freshdrop BMZRC 250 MZ

PRACTICE - LAP ANALYSIS

DIFF = Difference To Personal Best Lap

P14 38 Chris PETTET

LAP	LAP TIME		DIFF	MPH	TIME OF DAY
1 -	2:51.961	(3)	24.554	56.35	10:23:39.367
2 -	2:32.111	(2)	4.704	63.71	10:26:11.478
3 -	***2:27.407***	**(1)**		***65.74***	***10:28:38.885***
4 -	2:35.178	**P**	7.771	62.45	10:31:14.063

P15 43 Daniel BARFORD

LAP	LAP TIME		DIFF	MPH	TIME OF DAY
1 -	2:44.571		16.352	58.88	10:23:16.339
2 -	2:37.198		8.979	61.65	10:25:53.537
3 -	2:33.647		5.428	63.07	10:28:27.184
4 -	2:31.698	(3)	3.479	63.88	10:30:58.882
5 -	2:30.848	(2)	2.629	64.24	10:33:29.730
6 -	***2:28.219***	**(1)**		***65.38***	***10:35:57.949***

P16 51 Andy SMITH

LAP	LAP TIME		DIFF	MPH	TIME OF DAY
1 -	2:39.978		10.759	60.57	10:23:20.917
2 -	2:32.800		3.581	63.42	10:25:53.717
3 -	***2:29.219***	**(1)**		***64.94***	***10:28:22.936***
4 -	2:30.006	(2)	0.787	64.60	10:30:52.942
5 -	2:30.533	(3)	1.314	64.37	10:33:23.475
6 -	2:57.027	**P**	27.808	54.74	10:36:20.502

P17 47 Richard FAYERS

LAP	LAP TIME		DIFF	MPH	TIME OF DAY
1 -	2:50.533		20.421	56.82	10:23:36.211
2 -	2:34.841		4.729	62.58	10:26:11.052
3 -	2:33.866		3.754	62.98	10:28:44.918
4 -	2:30.431	(3)	0.319	64.42	10:31:15.349
5 -	2:30.143	(2)	0.031	64.54	10:33:45.492
6 -	***2:30.112***	**(1)**		***64.56***	***10:36:15.604***

P18 3 Max MAUD

LAP	LAP TIME		DIFF	MPH	TIME OF DAY
1 -	2:38.151	(2)	7.707	61.27	10:23:09.714
2 -	***2:30.444***	**(1)**		***64.41***	***10:25:40.158***
3 -	2:39.010	**P**	8.566	60.94	10:28:19.168

P19 91 Keith TERRY

LAP	LAP TIME		DIFF	MPH	TIME OF DAY
1 -	2:57.275		26.099	54.66	10:23:44.555
2 -	2:38.107		6.931	61.29	10:26:22.662
3 -	2:34.404	(2)	3.228	62.76	10:28:57.066
4 -	2:34.900	(3)	3.724	62.56	10:31:31.966
5 -	***2:31.176***	**(1)**		***64.10***	***10:34:03.142***
6 -	2:36.345		5.169	61.98	10:36:39.487

P20 21 Ian JAMES

LAP	LAP TIME		DIFF	MPH	TIME OF DAY
1 -	2:46.789		11.751	58.10	10:23:31.165
2 -	2:38.819	(3)	3.781	61.02	10:26:09.984
3 -	2:36.243	(2)	1.205	62.02	10:28:46.227
4 -	***2:35.038***	**(1)**		***62.50***	***10:31:21.265***
5 -	2:44.986	**P**	9.948	58.74	10:34:06.251

DIFF = Difference To Personal Best Lap

P21 46 Michael DEVALL

LAP	LAP TIME		DIFF	MPH	TIME OF DAY
1 -	2:54.186		18.607	55.63	10:23:38.632
2 -	2:42.227		6.648	59.73	10:26:20.859
3 -	2:38.676	(3)	3.097	61.07	10:28:59.535
4 -	***2:35.579***	**(1)**		***62.29***	***10:31:35.114***
5 -	2:37.764	(2)	2.185	61.42	10:34:12.878

P22 34 Barry MASSEY

LAP	LAP TIME		DIFF	MPH	TIME OF DAY
1 -	2:46.923		9.022	58.05	10:23:30.253
2 -	2:41.102	(3)	3.201	60.15	10:26:11.355
3 -	2:40.962	(2)	3.061	60.20	10:28:52.317
4 -	2:42.453		4.552	59.65	10:31:34.770
5 -	***2:37.901***	**(1)**		***61.37***	***10:34:12.671***

P23 14 Ian DARBY

LAP	LAP TIME		DIFF	MPH	TIME OF DAY
1 -	2:45.192		4.940	58.66	10:23:27.809
2 -	2:41.929		1.677	59.84	10:26:09.738
3 -	2:41.833	(3)	1.581	59.88	10:28:51.571
4 -	2:41.611	(2)	1.359	59.96	10:31:33.182
5 -	***2:40.252***	**(1)**		***60.47***	***10:34:13.434***

P24 30 Malcolm HOWELL

LAP	LAP TIME		DIFF	MPH	TIME OF DAY
1 -	3:07.017		16.249	51.82	10:23:52.848
2 -	2:55.203	(3)	4.435	55.31	10:26:48.051
3 -	2:55.375		4.607	55.26	10:29:43.426
4 -	***2:50.768***	**(1)**		***56.75***	***10:32:34.194***
5 -	2:53.020	(2)	2.252	56.01	10:35:27.214

P25 93 Liam ORTON

LAP	LAP TIME		DIFF	MPH	TIME OF DAY
1 -	3:05.480		13.908	52.24	10:23:51.803
2 -	2:55.017	(3)	3.445	55.37	10:26:46.820
3 -	2:55.101		3.529	55.34	10:29:41.921
4 -	***2:51.572***	**(1)**		***56.48***	***10:32:33.493***
5 -	2:52.560	(2)	0.988	56.16	10:35:26.053

Weather / Track : Cloudy / Dry

Oulton Park International
Circuit Length = 2.6920 miles
Start: 10:20 Flag 10:34 End: 10:36

FreshDrop
Delivering freshness to your door LTD

BMCRC - MRO Championships 2014 - Rnd 4 @ Oulton Park

Freshdrop BMZRC 250 MZ

RACE 7 - CLASSIFICATION

POS	NO	NAME	ENTRY	LAPS	TIME	GAP	DIFF	MPH	BEST	ON
1	37	**Dean STIMPSON**	MZ -	7	16:35.229			68.16	**2:19.312**	7
2	82	**Mark TAYLOR**	MZ - Tony Holmshaw	7	16:35.781	**0.552**	0.552	68.12	**2:18.897**	7
3	76	**Pete WOODALL**	MZ - Core Projects Ltd	7	16:55.119	**19.890**	19.338	66.82	**2:22.140**	6
4	99	**Reece BALDWIN**	MZ -	7	16:55.695	**20.466**	0.576	66.79	**2:21.558**	7
5	85	**Andrew WALES**	MZ - Illuminated Design	7	17:04.422	**29.193**	8.727	66.22	**2:23.229**	5
6	68	**Graham GARRIQUES**	MZ -	7	17:19.411	**44.182**	14.989	65.26	**2:25.166**	7
7	71	**James PRIESTLEY**	MZ -	7	17:30.394	**55.165**	10.983	64.58	**2:27.096**	7
8	78	**Chris DOWLING**	MZ - Willman	7	17:53.543	**1:18.314**	23.149	63.19	**2:30.488**	2
9	45	**Charlotte MORTON**	MZ - HS Racing	7	17:53.582	**1:18.353**	0.039	63.18	**2:28.405**	7
10	8	**Peter MANNERING**	MZ - MBC Dispatch	7	17:53.885	**1:18.656**	0.303	63.17	**2:27.985**	7
11	36	**Joe BALDRY**	MZ - Chilton Motors	7	18:07.549	**1:32.320**	13.664	62.37	**2:27.293**	3
12	18	**Barry GREEN**	MZ - Loughton Self Drive Hire	7	18:30.690	**1:55.461**	23.141	61.07	**2:32.278**	7
13	21	**Ian JAMES**	MZ -	7	18:34.909	**1:59.680**	4.219	60.84	**2:33.933**	7
14	43	**Daniel BARFORD**	MZ -	7	19:11.408	**2:36.179**	36.499	58.91	**2:39.364**	6
15	15	**Andy MOFFAT**	MZ - Gills Office	7	19:24.093	**2:48.864**	12.685	58.27	**2:43.374**	2
16	14	**Ian DARBY**	MZ -	6	16:35.988	**1 Lap**	1 Lap	58.38	**2:40.956**	6
17	34	**Barry MASSEY**	MZ -	6	16:37.551	**1 Lap**	1.563	58.29	**2:42.711**	5
18	46	**Michael DEVALL**	MZ -	6	16:38.014	**1 Lap**	0.463	58.26	**2:42.004**	5
19	3	**Max MAUD**	MZ -	6	17:10.996	**1 Lap**	32.982	56.39	**2:48.777**	5
20	22	**Simon FINCH**	MZ -	6	17:48.992	**1 Lap**	37.996	54.39	**2:52.457**	4
21	93	**Liam ORTON**	MZ - MZ Experience	6	18:04.711	**1 Lap**	15.719	53.60	**2:55.727**	5
22	30	**Malcolm HOWELL**	MZ -	6	18:31.018	**1 Lap**	26.307	52.33	**2:58.652**	6
			NOT CLASSIFIED							
DNF	91	**Keith TERRY**	MZ - 23 Tuning	6	16:23.224	**1 Lap**		59.13	**2:38.054**	6
DNF	47	**Richard FAYERS**	MZ -	6	16:23.290	**1 Lap**	0.066	59.13	**2:38.570**	5
DNF	38	**Chris PETTET**	MZ -	5	14:54.442	**2 Laps**	1 Lap	54.17	**2:45.541**	5
			FASTEST LAP							
	82	**Mark TAYLOR**	MZ - Tony Holmshaw	7	2:18.897		69.77 mph		112.28 kph	

Weather / Track : Rain / Wet

These results are provisional until the conclusion of any judicial and technical matters.

Oulton Park International
Circuit Length = 2.6920 miles
Start: 14:08 Flag 14:25 End: 14:28

Clerk Of Course :		Timekeeper :

Results can be found at www.tsl-timing.com

Printed - 14:28 Saturday, 24 May 2014

BRITISH MOTOR CYCLE RACING CLUB

TSL SPORTS TIMING
TIMING SOLUTIONS LTD

MRO

BMCRC - MRO Championships 2014 - Rnd 4 @ Oulton Park

Freshdrop BMZRC 250 MZ

RACE 7 - LAP CHART

LAP 1

NO	BEHIND	LAP TIME
37		2:29.220
82	0.087	2:29.307
76	3.637	2:32.857
85	4.941	2:34.161
99	6.232	2:35.452
78	8.103	2:37.323
68	9.004	2:38.224
36	9.966	2:39.186
71	10.611	2:39.831
45	17.440	2:46.660
8	20.867	2:50.087
18	22.315	2:51.535
15	23.173	2:52.393
21	23.595	2:52.815
47	24.468	2:53.688
91	25.380	2:54.600
43	27.316	2:56.536
46	28.850	2:58.070
34	29.723	2:58.943
3	31.862	3:01.082
14	32.379	3:01.599
22	36.766	3:05.986
38	41.379	3:10.599
93	43.583	3:12.803
30	50.600	3:19.820

LAP 2

NO	BEHIND	LAP TIME
37		2:23.216
82	0.599	2:23.728
76	5.491	2:25.070
85	8.173	2:26.448
99	10.126	2:27.110
78	15.375	2:30.488
36	15.550	2:28.800
68	15.721	2:29.933
71	16.948	2:29.553
45	29.275	2:35.051
8	30.465	2:32.814
18	41.676	2:42.577
21	42.075	2:41.696
15	43.331	2:43.374
47	44.682	2:43.430
91	45.222	2:43.058
43	49.445	2:45.345
34	52.001	2:45.494
46	53.490	2:47.856
14	53.976	2:44.813
3	57.570	2:48.924
22	1:15.534	3:01.984
93	1:22.588	3:02.221
38	1:26.910	3:08.747
30	1:34.070	3:06.686

LAP 3

NO	BEHIND	LAP TIME
37		2:21.068
82	0.503	2:20.972
76	8.943	2:24.520
85	12.600	2:25.495
99	13.837	2:24.779
36	21.775	2:27.293
68	22.516	2:27.863
71	24.886	2:29.006
78	27.210	2:32.903
45	40.655	2:32.448
8	41.609	2:32.212
18	1:01.061	2:40.453
21	1:01.619	2:40.612
15	1:06.585	2:44.322
91	1:06.896	2:42.742
47	1:07.242	2:43.628
43	1:12.990	2:44.613
34	1:15.067	2:44.134
46	1:16.064	2:43.642
14	1:16.569	2:43.661
3	1:25.934	2:49.432
22	1:50.409	2:55.943
93	2:01.391	2:59.871
38	2:04.636	2:58.794
30	2:15.191	3:02.189

LAP 4

NO	BEHIND	LAP TIME
37		2:20.419
82	1.422	2:21.338
76	12.622	2:24.098
99	16.391	2:22.973
85	16.958	2:24.777
68	28.862	2:26.765
71	32.469	2:28.002
36	35.858	2:34.502
78	41.416	2:34.625
45	51.782	2:31.546
8	52.561	2:31.371
18	1:17.697	2:37.055
21	1:18.642	2:37.442
91	1:30.450	2:43.973
15	1:30.587	2:44.421
47	1:30.771	2:43.948
43	1:36.678	2:44.107
34	1:37.601	2:42.953
46	1:38.718	2:43.073
14	1:39.379	2:43.229
3	1:57.567	2:52.052

LAP 5

NO	BEHIND	LAP TIME
37		2:21.447
22	1 Lap	2:52.457
82	2.049	2:22.074
38	1 Lap	2:50.761
76	14.279	2:23.104
99	17.057	2:22.113
93	1 Lap	2:58.263
85	18.740	2:23.229
68	33.248	2:25.833
30	1 Lap	3:04.145
71	39.283	2:28.261
78	51.749	2:31.780
45	1:00.701	2:30.366
8	1:01.369	2:30.255
36	1:08.618	2:54.207
18	1:30.580	2:34.330
21	1:31.337	2:34.142
47	1:47.894	2:38.570
91	1:49.800	2:40.797
15	1:53.551	2:44.411
43	1:56.843	2:41.612
34	1:58.865	2:42.711
46	1:59.275	2:42.004
14	1:59.662	2:41.730

LAP 6

NO	BEHIND	LAP TIME
37		2:20.547
82	0.967	2:19.465
3	1 Lap	2:48.777
76	15.872	2:22.140
99	18.220	2:21.710
85	22.407	2:24.214
22	1 Lap	2:53.655
68	38.328	2:25.627
38	1 Lap	2:45.541
71	47.381	2:28.645
93	1 Lap	2:55.727
78	1:03.071	2:31.869
45	1:09.260	2:29.106
8	1:09.983	2:29.161
30	1 Lap	2:59.526
36	1:17.206	2:29.135
18	1:42.495	2:32.462
21	1:45.059	2:34.269
91	2:07.307	2:38.054
47	2:07.373	2:40.026
43	2:15.660	2:39.364
15	2:17.781	2:44.777

LAP 7

NO	BEHIND	LAP TIME
37		2:19.312
82	0.552	2:18.897
14	1 Lap	2:40.956
34	1 Lap	2:43.316
46	1 Lap	2:43.369
76	19.890	2:23.330
99	20.466	2:21.558
85	29.193	2:26.098
3	1 Lap	2:50.729
68	44.182	2:25.166
71	55.165	2:27.096
22	1 Lap	2:58.967
78	1:18.314	2:34.555
45	1:18.353	2:28.405
8	1:18.656	2:27.985
93	1 Lap	2:55.826
36	1:32.320	2:34.426
18	1:55.461	2:32.278
30	1 Lap	2:58.652
21	1:59.680	2:33.933
43	2:36.179	2:39.831
15	2:48.864	2:50.395

Weather / Track : Rain / Wet

Oulton Park International
Circuit Length = 2.6920 miles
Start: 14:08 Flag 14:25 End: 14:28

Results can be found at www.tsl-timing.com

Printed - 14:30 Saturday, 24 May 2014

BMCRC - MRO Championships 2014 - Rnd 4 @ Oulton Park

Freshdrop BMZRC 250 MZ

RACE 7 - LAP ANALYSIS

DIFF = Difference To Personal Best Lap

P1 37 Dean STIMPSON

LAP	LAP TIME	DIFF	MPH	TIME OF DAY
1 -	2:29.220	9.908	64.94	14:11:23.343
2 -	2:23.216	3.904	67.66	14:13:46.559
3 -	2:21.068	1.756	68.69	14:16:07.627
4 -	2:20.419 (2)	1.107	69.01	14:18:28.046
5 -	2:21.447	2.135	68.51	14:20:49.493
6 -	2:20.547 (3)	1.235	68.95	14:23:10.040
7 -	***2:19.312*** **(1)**		***69.56***	***14:25:29.352***

P2 82 Mark TAYLOR

LAP	LAP TIME	DIFF	MPH	TIME OF DAY
1 -	2:29.307	10.410	64.90	14:11:23.430
2 -	2:23.728	4.831	67.42	14:13:47.158
3 -	2:20.972 (3)	2.075	68.74	14:16:08.130
4 -	2:21.338	2.441	68.56	14:18:29.468
5 -	2:22.074	3.177	68.21	14:20:51.542
6 -	2:19.465 (2)	0.568	69.48	14:23:11.007
7 -	***2:18.897*** **(1)**		***69.77***	***14:25:29.904***

P3 76 Pete WOODALL

LAP	LAP TIME	DIFF	MPH	TIME OF DAY
1 -	2:32.857	10.717	63.40	14:11:26.980
2 -	2:25.070	2.930	66.80	14:13:52.050
3 -	2:24.520	2.380	67.05	14:16:16.570
4 -	2:24.098	1.958	67.25	14:18:40.668
5 -	2:23.104 (2)	0.964	67.72	14:21:03.772
6 -	***2:22.140*** **(1)**		***68.18***	***14:23:25.912***
7 -	2:23.330 (3)	1.190	67.61	14:25:49.242

P4 99 Reece BALDWIN

LAP	LAP TIME	DIFF	MPH	TIME OF DAY
1 -	2:35.452	13.894	62.34	14:11:29.575
2 -	2:27.110	5.552	65.87	14:13:56.685
3 -	2:24.779	3.221	66.93	14:16:21.464
4 -	2:22.973	1.415	67.78	14:18:44.437
5 -	2:22.113 (3)	0.555	68.19	14:21:06.550
6 -	2:21.710 (2)	0.152	68.38	14:23:28.260
7 -	***2:21.558*** **(1)**		***68.46***	***14:25:49.818***

P5 85 Andrew WALES

LAP	LAP TIME	DIFF	MPH	TIME OF DAY
1 -	2:34.161	10.932	62.86	14:11:28.284
2 -	2:26.448	3.219	66.17	14:13:54.732
3 -	2:25.495	2.266	66.60	14:16:20.227
4 -	2:24.777 (3)	1.548	66.93	14:18:45.004
5 -	***2:23.229*** **(1)**		***67.66***	***14:21:08.233***
6 -	2:24.214 (2)	0.985	67.20	14:23:32.447
7 -	2:26.098	2.869	66.33	14:25:58.545

P6 68 Graham GARRIQUES

LAP	LAP TIME	DIFF	MPH	TIME OF DAY
1 -	2:38.224	13.058	61.25	14:11:32.347
2 -	2:29.933	4.767	64.63	14:14:02.280
3 -	2:27.863	2.697	65.54	14:16:30.143
4 -	2:26.765	1.599	66.03	14:18:56.908
5 -	2:25.833 (3)	0.667	66.45	14:21:22.741
6 -	2:25.627 (2)	0.461	66.54	14:23:48.368
7 -	***2:25.166*** **(1)**		***66.76***	***14:26:13.534***

DIFF = Difference To Personal Best Lap

P7 71 James PRIESTLEY

LAP	LAP TIME	DIFF	MPH	TIME OF DAY
1 -	2:39.831	12.735	60.63	14:11:33.954
2 -	2:29.553	2.457	64.80	14:14:03.507
3 -	2:29.006	1.910	65.03	14:16:32.513
4 -	2:28.002 (2)	0.906	65.48	14:19:00.515
5 -	2:28.261 (3)	1.165	65.36	14:21:28.776
6 -	2:28.645	1.549	65.19	14:23:57.421
7 -	***2:27.096*** **(1)**		***65.88***	***14:26:24.517***

P8 78 Chris DOWLING

LAP	LAP TIME	DIFF	MPH	TIME OF DAY
1 -	2:37.323	6.835	61.60	14:11:31.446
2 -	***2:30.488*** **(1)**		***64.39***	***14:14:01.934***
3 -	2:32.903	2.415	63.38	14:16:34.837
4 -	2:34.625	4.137	62.67	14:19:09.462
5 -	2:31.780 (2)	1.292	63.85	14:21:41.242
6 -	2:31.869 (3)	1.381	63.81	14:24:13.111
7 -	2:34.555	4.067	62.70	14:26:47.666

P9 45 Charlotte MORTON

LAP	LAP TIME	DIFF	MPH	TIME OF DAY
1 -	2:46.660	18.255	58.14	14:11:40.783
2 -	2:35.051	6.646	62.50	14:14:15.834
3 -	2:32.448	4.043	63.57	14:16:48.282
4 -	2:31.546	3.141	63.94	14:19:19.828
5 -	2:30.366 (3)	1.961	64.45	14:21:50.194
6 -	2:29.106 (2)	0.701	64.99	14:24:19.300
7 -	***2:28.405*** **(1)**		***65.30***	***14:26:47.705***

P10 8 Peter MANNERING

LAP	LAP TIME	DIFF	MPH	TIME OF DAY
1 -	2:50.087	22.102	56.97	14:11:44.210
2 -	2:32.814	4.829	63.41	14:14:17.024
3 -	2:32.212	4.227	63.66	14:16:49.236
4 -	2:31.371	3.386	64.02	14:19:20.607
5 -	2:30.255 (3)	2.270	64.49	14:21:50.862
6 -	2:29.161 (2)	1.176	64.97	14:24:20.023
7 -	***2:27.985*** **(1)**		***65.48***	***14:26:48.008***

P11 36 Joe BALDRY

LAP	LAP TIME	DIFF	MPH	TIME OF DAY
1 -	2:39.186	11.893	60.88	14:11:33.309
2 -	2:28.800 (2)	1.507	65.12	14:14:02.109
3 -	***2:27.293*** **(1)**		***65.79***	***14:16:29.402***
4 -	2:34.502	7.209	62.72	14:19:03.904
5 -	2:54.207	26.914	55.63	14:21:58.111
6 -	2:29.135 (3)	1.842	64.98	14:24:27.246
7 -	2:34.426	7.133	62.75	14:27:01.672

P12 18 Barry GREEN

LAP	LAP TIME	DIFF	MPH	TIME OF DAY
1 -	2:51.535	19.257	56.49	14:11:45.658
2 -	2:42.577	10.299	59.61	14:14:28.235
3 -	2:40.453	8.175	60.39	14:17:08.688
4 -	2:37.055	4.777	61.70	14:19:45.743
5 -	2:34.330 (3)	2.052	62.79	14:22:20.073
6 -	2:32.462 (2)	0.184	63.56	14:24:52.535

Weather / Track : Rain / Wet

Oulton Park International
Circuit Length = 2.6920 miles
Start: 14:08 Flag 14:25 End: 14:28

BMCRC - MRO Championships 2014 - Rnd 4 @ Oulton Park

Freshdrop BMZRC 250 MZ

RACE 7 - LAP ANALYSIS

DIFF = Difference To Personal Best Lap

7 -	***2:32.278*** **(1)**		***63.64***	***14:27:24.813***

P13 21 Ian JAMES

LAP	LAP TIME	DIFF	MPH	TIME OF DAY
1 -	2:52.815	18.882	56.07	14:11:46.938
2 -	2:41.696	7.763	59.93	14:14:28.634
3 -	2:40.612	6.679	60.33	14:17:09.246
4 -	2:37.442	3.509	61.55	14:19:46.688
5 -	2:34.142 **(2)**	0.209	62.87	14:22:20.830
6 -	2:34.269 **(3)**	0.336	62.82	14:24:55.099
7 -	***2:33.933*** **(1)**		***62.95***	***14:27:29.032***

P14 43 Daniel BARFORD

LAP	LAP TIME	DIFF	MPH	TIME OF DAY
1 -	2:56.536	17.172	54.89	14:11:50.659
2 -	2:45.345	5.981	58.61	14:14:36.004
3 -	2:44.613	5.249	58.87	14:17:20.617
4 -	2:44.107	4.743	59.05	14:20:04.724
5 -	2:41.612 **(3)**	2.248	59.96	14:22:46.336
6 -	***2:39.364*** **(1)**		***60.81***	***14:25:25.700***
7 -	2:39.831 **(2)**	0.467	60.63	14:28:05.531

P15 15 Andy MOFFAT

LAP	LAP TIME	DIFF	MPH	TIME OF DAY
1 -	2:52.393	9.019	56.21	14:11:46.516
2 -	***2:43.374*** **(1)**		***59.31***	***14:14:29.890***
3 -	2:44.322 **(2)**	0.948	58.97	14:17:14.212
4 -	2:44.421	1.047	58.94	14:19:58.633
5 -	2:44.411 **(3)**	1.037	58.94	14:22:43.044
6 -	2:44.777	1.403	58.81	14:25:27.821
7 -	2:50.395	7.021	56.87	14:28:18.216

P16 14 Ian DARBY

LAP	LAP TIME	DIFF	MPH	TIME OF DAY
1 -	3:01.599	20.643	53.36	14:11:55.722
2 -	2:44.813	3.857	58.80	14:14:40.535
3 -	2:43.661	2.705	59.21	14:17:24.196
4 -	2:43.229 **(3)**	2.273	59.37	14:20:07.425
5 -	2:41.730 **(2)**	0.774	59.92	14:22:49.155
6 -	***2:40.956*** **(1)**		***60.21***	***14:25:30.111***

P17 34 Barry MASSEY

LAP	LAP TIME	DIFF	MPH	TIME OF DAY
1 -	2:58.943	16.232	54.15	14:11:53.066
2 -	2:45.494	2.783	58.55	14:14:38.560
3 -	2:44.134	1.423	59.04	14:17:22.694
4 -	2:42.953 **(2)**	0.242	59.47	14:20:05.647
5 -	***2:42.711*** **(1)**		***59.56***	***14:22:48.358***
6 -	2:43.316 **(3)**	0.605	59.34	14:25:31.674

P18 46 Michael DEVALL

LAP	LAP TIME	DIFF	MPH	TIME OF DAY
1 -	2:58.070	16.066	54.42	14:11:52.193
2 -	2:47.856	5.852	57.73	14:14:40.049
3 -	2:43.642	1.638	59.22	14:17:23.691
4 -	2:43.073 **(2)**	1.069	59.42	14:20:06.764
5 -	***2:42.004*** **(1)**		***59.82***	***14:22:48.768***
6 -	2:43.369 **(3)**	1.365	59.32	14:25:32.137

DIFF = Difference To Personal Best Lap

P19 3 Max MAUD

LAP	LAP TIME	DIFF	MPH	TIME OF DAY
1 -	3:01.082	12.305	53.51	14:11:55.205
2 -	2:48.924 **(2)**	0.147	57.37	14:14:44.129
3 -	2:49.432 **(3)**	0.655	57.19	14:17:33.561
4 -	2:52.052	3.275	56.32	14:20:25.613
5 -	***2:48.777*** **(1)**		***57.42***	***14:23:14.390***
6 -	2:50.729	1.952	56.76	14:26:05.119

P20 22 Simon FINCH

LAP	LAP TIME	DIFF	MPH	TIME OF DAY
1 -	3:05.986	13.529	52.10	14:12:00.109
2 -	3:01.984	9.527	53.25	14:15:02.093
3 -	2:55.943 **(3)**	3.486	55.08	14:17:58.036
4 -	***2:52.457*** **(1)**		***56.19***	***14:20:50.493***
5 -	2:53.655 **(2)**	1.198	55.80	14:23:44.148
6 -	2:58.967	6.510	54.15	14:26:43.115

P21 93 Liam ORTON

LAP	LAP TIME	DIFF	MPH	TIME OF DAY
1 -	3:12.803	17.076	50.26	14:12:06.926
2 -	3:02.221	6.494	53.18	14:15:09.147
3 -	2:59.871	4.144	53.87	14:18:09.018
4 -	2:58.263 **(3)**	2.536	54.36	14:21:07.281
5 -	***2:55.727*** **(1)**		***55.14***	***14:24:03.008***
6 -	2:55.826 **(2)**	0.099	55.11	14:26:58.834

P22 30 Malcolm HOWELL

LAP	LAP TIME	DIFF	MPH	TIME OF DAY
1 -	3:19.820	21.168	48.49	14:12:13.943
2 -	3:06.686	8.034	51.91	14:15:20.629
3 -	3:02.189 **(3)**	3.537	53.19	14:18:22.818
4 -	3:04.145	5.493	52.62	14:21:26.963
5 -	2:59.526 **(2)**	0.874	53.98	14:24:26.489
6 -	***2:58.652*** **(1)**		***54.24***	***14:27:25.141***

P23 91 Keith TERRY

LAP	LAP TIME	DIFF	MPH	TIME OF DAY
1 -	2:54.600	16.546	55.50	14:11:48.723
2 -	2:43.058	5.004	59.43	14:14:31.781
3 -	2:42.742 **(3)**	4.688	59.55	14:17:14.523
4 -	2:43.973	5.919	59.10	14:19:58.496
5 -	2:40.797 **(2)**	2.743	60.27	14:22:39.293
6 -	***2:38.054*** **(1)**		***61.31***	***14:25:17.347***

P24 47 Richard FAYERS

LAP	LAP TIME	DIFF	MPH	TIME OF DAY
1 -	2:53.688	15.118	55.79	14:11:47.811
2 -	2:43.430 **(3)**	4.860	59.29	14:14:31.241
3 -	2:43.628	5.058	59.22	14:17:14.869
4 -	2:43.948	5.378	59.11	14:19:58.817
5 -	***2:38.570*** **(1)**		***61.11***	***14:22:37.387***
6 -	2:40.026 **(2)**	1.456	60.56	14:25:17.413

P25 38 Chris PETTET

LAP	LAP TIME	DIFF	MPH	TIME OF DAY
1 -	3:10.599	25.058	50.84	14:12:04.722
2 -	3:08.747	23.206	51.34	14:15:13.469

Weather / Track : Rain / Wet

Oulton Park International
Circuit Length = 2.6920 miles
Start: 14:08 Flag 14:25 End: 14:28

BMCRC - MRO Championships 2014 - Rnd 4 @ Oulton Park

Freshdrop BMZRC 250 MZ

RACE 7 - LAP ANALYSIS

DIFF = Difference To Personal Best Lap

3 -	2:58.794	**(3)**	13.253	54.20	14:18:12.263
4 -	2:50.761	**(2)**	5.220	56.75	14:21:03.024
5 -	***2:45.541***	**(1)**		***58.54***	***14:23:48.565***

Weather / Track : Rain / Wet

Oulton Park International
Circuit Length = 2.6920 miles
Start: 14:08 Flag 14:25 End: 14:28

FreshDrop
Delivering freshness to your door LTD

BMCRC - MRO Championships 2014 - Rnd 4 @ Oulton Park

Freshdrop BMZRC 250 MZ

RACE 15 - GRID



Oulton Park International
Circuit Length = 2.6920 miles

These results are provisional until the conclusion of any judicial and technical matters.

Clerk Of Course :		Timekeeper :

Results can be found at www.tsl-timing.com

Printed - 14:32 Saturday, 24 May 2014

TSL SPORTS TIMING
TIMING SOLUTIONS LTD

FreshDrop
Delivering freshness to your door LTD

BMCRC - MRO Championships 2014 - Rnd 4 @ Oulton Park

Freshdrop BMZRC 250 MZ

RACE 7 - CLASSIFICATION

POS	NO	NAME	ENTRY	LAPS	TIME	GAP	DIFF	MPH	BEST	ON
1	82	**Mark TAYLOR**	MZ - Tony Holmshaw	10	21:39.021			74.60	**2:08.137**	8
2	76	**Pete WOODALL**	MZ - Core Projects Ltd	10	21:39.063	**0.042**	0.042	74.60	**2:08.088**	10
3	99	**Reece BALDWIN**	MZ -	10	22:09.747	**30.726**	30.684	72.88	**2:11.116**	7
4	8	**Peter MANNERING**	MZ - MBC Dispatch	10	22:10.330	**31.309**	0.583	72.84	**2:10.743**	7
5	85	**Andrew WALES**	MZ - Illuminated Design	10	22:32.597	**53.576**	22.267	71.64	**2:13.413**	4
6	68	**Graham GARRIQUES**	MZ -	10	22:49.076	**1:10.055**	16.479	70.78	**2:15.009**	4
7	18	**Barry GREEN**	MZ - Loughton Self Drive Hire	10	23:14.010	**1:34.989**	24.934	69.52	**2:15.631**	9
8	15	**Andy MOFFAT**	MZ - Gills Office	10	23:23.420	**1:44.399**	9.410	69.05	**2:17.665**	10
9	71	**James PRIESTLEY**	MZ -	10	23:23.457	**1:44.436**	0.037	69.05	**2:17.981**	9
10	38	**Chris PETTET**	MZ -	10	23:33.994	**1:54.973**	10.537	68.53	**2:18.732**	10
11	22	**Simon FINCH**	MZ -	10	23:39.769	**2:00.748**	5.775	68.25	**2:19.534**	10
12	3	**Max MAUD**	MZ -	9	22:12.075	**1 Lap**	1 Lap	65.47	**2:24.803**	4
13	43	**Daniel BARFORD**	MZ -	9	22:12.615	**1 Lap**	0.540	65.45	**2:21.505**	9
14	91	**Keith TERRY**	MZ - 23 Tuning	9	22:15.910	**1 Lap**	3.295	65.29	**2:25.504**	9
15	34	**Barry MASSEY**	MZ -	9	22:30.009	**1 Lap**	14.099	64.60	**2:28.097**	6
16	47	**Richard FAYERS**	MZ -	9	22:30.748	**1 Lap**	0.739	64.57	**2:23.555**	6
17	14	**Ian DARBY**	MZ -	9	22:38.803	**1 Lap**	8.055	64.19	**2:27.703**	9
18	46	**Michael DEVALL**	MZ -	9	22:59.586	**1 Lap**	20.783	63.22	**2:31.330**	9
19	30	**Malcolm HOWELL**	MZ -	8	22:14.404	**2 Laps**	1 Lap	58.10	**2:42.921**	7
			NOT CLASSIFIED							
DNF	21	**Ian JAMES**	MZ -	6	14:17.189	**4 Laps**	2 Laps	67.83	**2:19.640**	6
DNF	93	**Liam ORTON**	MZ - MZ Experience	5	13:38.342	**5 Laps**	1 Lap	59.21	**2:42.592**	4
DNF	51	**Andy SMITH**	MZ -	4	9:55.902	**6 Laps**	1 Lap	65.05	**2:23.626**	4
DNF	78	**Chris DOWLING**	MZ - Willman	2	4:23.805	**8 Laps**	2 Laps	73.47	**2:09.084**	2
DNF	37	**Dean STIMPSON**	MZ -	1	2:11.086	**9 Laps**	1 Lap	73.93	**2:11.086**	1
DNF	36	**Joe BALDRY**	MZ - Chilton Motors	0						
DNF	45	**Charlotte MORTON**	MZ - HS Racing	0						
			FASTEST LAP							
	76	**Pete WOODALL**	MZ - Core Projects Ltd	10	2:08.088		75.66 mph		121.76 kph	

Weather / Track : Cloudy / Dry

These results are provisional until the conclusion of any judicial and technical matters.

Oulton Park International
Circuit Length = 2.6920 miles
Start: 12:49 Flag 13:10 End: 13:12

Clerk Of Course :		Timekeeper :

Results can be found at www.tsl-timing.com

Printed - 13:13 Monday, 26 May 2014

BRITISH MOTOR CYCLE RACING CLUB
TSL SPORTS TIMING TIMING SOLUTIONS LTD
MRO

BMCRC - MRO Championships 2014 - Rnd 4 @ Oulton Park

Freshdrop BMZRC 250 MZ

RACE 7 - LAP CHART

LAP 1

NO	BEHIND	LAP TIME
37		2:11.086
82	2.781	2:13.867
76	3.361	2:14.447
78	3.635	2:14.721
99	5.626	2:16.712
85	8.300	2:19.386
8	10.472	2:21.558
68	12.711	2:23.797
71	14.216	2:25.302
15	15.661	2:26.747
18	16.215	2:27.301
38	19.276	2:30.362
21	20.139	2:31.225
91	21.322	2:32.408
51	21.401	2:32.487
22	21.767	2:32.853
34	22.891	2:33.977
3	26.664	2:37.750
43	27.307	2:38.393
46	28.310	2:39.396
14	28.580	2:39.666
93	35.898	2:46.984
47	36.044	2:47.130
30	41.379	2:52.465
71	36.848	2:22.386
38	41.455	2:23.414
22	41.830	2:21.542
21	42.257	2:21.353
91	52.614	2:27.892
3	56.090	2:26.794
51	59.005	2:29.625
34	1:00.487	2:30.769
43	1:05.488	2:30.335
14	1:08.057	2:32.721
47	1:09.902	2:27.446
46	1:11.362	2:32.246
93	1:39.602	2:43.054
30	1:52.605	2:45.771

LAP 2

NO	BEHIND	LAP TIME
82		2:09.585
76	0.043	2:09.048
78	0.353	2:09.084
99	7.117	2:13.857
8	11.103	2:12.997
85	11.460	2:15.526
68	16.823	2:16.478
15	23.738	2:20.443
71	24.281	2:22.431
18	24.398	2:20.549
38	27.860	2:20.950
22	30.107	2:20.706
21	30.723	2:22.950
91	34.541	2:25.585
3	39.115	2:24.817
51	39.199	2:30.164
34	39.537	2:29.012
43	44.972	2:30.031
14	45.155	2:28.941
46	48.935	2:32.991
47	52.275	2:28.597
93	1:06.367	2:42.835
30	1:16.653	2:47.640

LAP 3

NO	BEHIND	LAP TIME
82		2:09.819
76	0.014	2:09.790
99	11.726	2:14.428
8	13.765	2:12.481
85	15.136	2:13.495
68	23.702	2:16.698
15	35.351	2:21.432
18	36.096	2:21.517

LAP 4

NO	BEHIND	LAP TIME
76		2:09.988
82	0.079	2:10.081
8	14.753	2:10.990
99	14.806	2:13.082
85	18.547	2:13.413
68	28.709	2:15.009
18	45.709	2:19.615
15	46.001	2:20.652
71	46.877	2:20.031
38	52.257	2:20.804
22	53.480	2:21.652
21	53.644	2:21.389
91	1:09.455	2:26.843
3	1:10.891	2:24.803
51	1:12.629	2:23.626
34	1:22.002	2:31.517
43	1:23.078	2:27.592
47	1:26.032	2:26.132
14	1:27.082	2:29.027
46	1:34.229	2:32.869

LAP 5

NO	BEHIND	LAP TIME
76		2:09.448
82	0.148	2:09.517
93	1 Lap	2:42.592
8	17.198	2:11.893
99	17.227	2:11.869
85	23.689	2:14.590
30	1 Lap	2:54.254
68	35.955	2:16.694
15	55.014	2:18.461
71	55.616	2:18.187
18	55.833	2:19.572
38	1:03.774	2:20.965
22	1:04.601	2:20.569
21	1:04.828	2:20.632
91	1:29.639	2:29.632
3	1:31.151	2:29.708
34	1:41.221	2:28.667
43	1:41.510	2:27.880
47	1:42.673	2:26.089
14	1:48.002	2:30.368
46	1:58.361	2:33.580

LAP 6

NO	BEHIND	LAP TIME
82		2:08.610
76	0.030	2:08.788
99	21.843	2:13.374
8	22.287	2:13.847
85	30.210	2:15.279
93	1 Lap	2:42.877
68	43.860	2:16.663
30	1 Lap	2:43.113
71	1:05.603	2:18.745
18	1:06.232	2:19.157
15	1:06.352	2:20.096
38	1:14.666	2:19.650
21	1:15.710	2:19.640
22	1:17.415	2:21.572
3	1:51.058	2:28.665
91	1:51.444	2:30.563
47	1:57.470	2:23.555
34	2:00.560	2:28.097
43	2:00.751	2:27.999

LAP 7

NO	BEHIND	LAP TIME
76		2:09.273
82	1.926	2:11.229
14	1 Lap	2:32.439
46	1 Lap	2:31.641
99	23.656	2:11.116
8	23.727	2:10.743
85	35.353	2:14.446
68	50.742	2:16.185
71	1:15.552	2:19.252
18	1:15.813	2:18.884
15	1:16.136	2:19.087
38	1:25.722	2:20.359
22	1:30.323	2:22.211
30	1 Lap	2:44.947
91	2:08.515	2:26.374
3	2:08.798	2:27.043

LAP 8

NO	BEHIND	LAP TIME
76		2:09.699
82	0.364	2:08.137
43	1 Lap	2:25.716
34	1 Lap	2:28.113
47	1 Lap	2:38.790
14	1 Lap	2:29.574
99	26.055	2:12.098
8	26.303	2:12.275
46	1 Lap	2:33.553
85	41.028	2:15.374
68	56.770	2:15.727
18	1:21.759	2:15.645
71	1:26.102	2:20.249
15	1:27.295	2:20.858
38	1:35.426	2:19.403
22	1:40.180	2:19.556

LAP 9

NO	BEHIND	LAP TIME
82		2:08.579
76	1.551	2:10.494
30	2 Laps	2:42.921
3	1 Lap	2:26.138
91	1 Lap	2:31.109
43	1 Lap	2:23.164
8	28.968	2:11.608
99	29.105	2:11.993
34	1 Lap	2:30.174
47	1 Lap	2:28.084
14	1 Lap	2:28.364
85	47.424	2:15.339
46	1 Lap	2:31.980
68	1:03.645	2:15.818
18	1:28.447	2:15.631
71	1:35.140	2:17.981
15	1:36.331	2:17.979
38	1:45.838	2:19.355
22	1:50.811	2:19.574

LAP 10

NO	BEHIND	LAP TIME
82		2:09.597
76	0.042	2:08.088
99	30.726	2:11.218
8	31.309	2:11.938
3	1 Lap	2:26.357
43	1 Lap	2:21.505
30	2 Laps	2:43.293
91	1 Lap	2:25.504
34	1 Lap	2:29.683
47	1 Lap	2:24.925
85	53.576	2:15.749
14	1 Lap	2:27.703
68	1:10.055	2:16.007
46	1 Lap	2:31.330
18	1:34.989	2:16.139
15	1:44.399	2:17.665
71	1:44.436	2:18.893
38	1:54.973	2:18.732
22	2:00.748	2:19.534

Weather / Track : Cloudy / Dry

Oulton Park International
Circuit Length = 2.6920 miles
Start: 12:49 Flag 13:10 End: 13:12

Results can be found at www.tsl-timing.com

Printed - 13:15 Monday, 26 May 2014

BMCRC - MRO Championships 2014 - Rnd 4 @ Oulton Park

Freshdrop BMZRC 250 MZ

RACE 7 - LAP ANALYSIS

DIFF = Difference To Personal Best Lap

P1 82 Mark TAYLOR

LAP	LAP TIME		DIFF	MPH	TIME OF DAY
1 -	2:13.867		5.730	72.39	12:51:26.685
2 -	2:09.585		1.448	74.78	12:53:36.270
3 -	2:09.819		1.682	74.65	12:55:46.089
4 -	2:10.081		1.944	74.50	12:57:56.170
5 -	2:09.517		1.380	74.82	13:00:05.687
6 -	2:08.610	(3)	0.473	75.35	13:02:14.297
7 -	2:11.229		3.092	73.85	13:04:25.526
8 -	***2:08.137***	**(1)**		***75.63***	***13:06:33.663***
9 -	2:08.579	(2)	0.442	75.37	13:08:42.242
10 -	2:09.597		1.460	74.78	13:10:51.839

P2 76 Pete WOODALL

LAP	LAP TIME		DIFF	MPH	TIME OF DAY
1 -	2:14.447		6.359	72.08	12:51:27.265
2 -	2:09.048	(3)	0.960	75.09	12:53:36.313
3 -	2:09.790		1.702	74.66	12:55:46.103
4 -	2:09.988		1.900	74.55	12:57:56.091
5 -	2:09.448		1.360	74.86	13:00:05.539
6 -	2:08.788	(2)	0.700	75.25	13:02:14.327
7 -	2:09.273		1.185	74.96	13:04:23.600
8 -	2:09.699		1.611	74.72	13:06:33.299
9 -	2:10.494		2.406	74.26	13:08:43.793
10 -	***2:08.088***	**(1)**		***75.66***	***13:10:51.881***

P3 99 Reece BALDWIN

LAP	LAP TIME		DIFF	MPH	TIME OF DAY
1 -	2:16.712		5.596	70.88	12:51:29.530
2 -	2:13.857		2.741	72.40	12:53:43.387
3 -	2:14.428		3.312	72.09	12:55:57.815
4 -	2:13.082		1.966	72.82	12:58:10.897
5 -	2:11.869	(3)	0.753	73.49	13:00:22.766
6 -	2:13.374		2.258	72.66	13:02:36.140
7 -	***2:11.116***	**(1)**		***73.91***	***13:04:47.256***
8 -	2:12.098		0.982	73.36	13:06:59.354
9 -	2:11.993		0.877	73.42	13:09:11.347
10 -	2:11.218	(2)	0.102	73.85	13:11:22.565

P4 8 Peter MANNERING

LAP	LAP TIME		DIFF	MPH	TIME OF DAY
1 -	2:21.558		10.815	68.46	12:51:34.376
2 -	2:12.997		2.254	72.86	12:53:47.373
3 -	2:12.481		1.738	73.15	12:55:59.854
4 -	2:10.990	(2)	0.247	73.98	12:58:10.844
5 -	2:11.893		1.150	73.47	13:00:22.737
6 -	2:13.847		3.104	72.40	13:02:36.584
7 -	***2:10.743***	**(1)**		***74.12***	***13:04:47.327***
8 -	2:12.275		1.532	73.26	13:06:59.602
9 -	2:11.608	(3)	0.865	73.63	13:09:11.210
10 -	2:11.938		1.195	73.45	13:11:23.148

P5 85 Andrew WALES

LAP	LAP TIME		DIFF	MPH	TIME OF DAY
1 -	2:19.386		5.973	69.52	12:51:32.204
2 -	2:15.526		2.113	71.50	12:53:47.730
3 -	2:13.495	(2)	0.082	72.59	12:56:01.225
4 -	***2:13.413***	**(1)**		***72.64***	***12:58:14.638***
5 -	2:14.590		1.177	72.00	13:00:29.228
6 -	2:15.279		1.866	71.63	13:02:44.507

DIFF = Difference To Personal Best Lap

7 -	2:14.446	(3)	1.033	72.08	13:04:58.953
8 -	2:15.374		1.961	71.58	13:07:14.327
9 -	2:15.339		1.926	71.60	13:09:29.666
10 -	2:15.749		2.336	71.39	13:11:45.415

P6 68 Graham GARRIQUES

LAP	LAP TIME		DIFF	MPH	TIME OF DAY
1 -	2:23.797		8.788	67.39	12:51:36.615
2 -	2:16.478		1.469	71.01	12:53:53.093
3 -	2:16.698		1.689	70.89	12:56:09.791
4 -	***2:15.009***	**(1)**		***71.78***	***12:58:24.800***
5 -	2:16.694		1.685	70.89	13:00:41.494
6 -	2:16.663		1.654	70.91	13:02:58.157
7 -	2:16.185		1.176	71.16	13:05:14.342
8 -	2:15.727	(2)	0.718	71.40	13:07:30.069
9 -	2:15.818	(3)	0.809	71.35	13:09:45.887
10 -	2:16.007		0.998	71.25	13:12:01.894

P7 18 Barry GREEN

LAP	LAP TIME		DIFF	MPH	TIME OF DAY
1 -	2:27.301		11.670	65.79	12:51:40.119
2 -	2:20.549		4.918	68.95	12:54:00.668
3 -	2:21.517		5.886	68.48	12:56:22.185
4 -	2:19.615		3.984	69.41	12:58:41.800
5 -	2:19.572		3.941	69.43	13:01:01.372
6 -	2:19.157		3.526	69.64	13:03:20.529
7 -	2:18.884		3.253	69.77	13:05:39.413
8 -	2:15.645	(2)	0.014	71.44	13:07:55.058
9 -	***2:15.631***	**(1)**		***71.45***	***13:10:10.689***
10 -	2:16.139	(3)	0.508	71.18	13:12:26.828

P8 15 Andy MOFFAT

LAP	LAP TIME		DIFF	MPH	TIME OF DAY
1 -	2:26.747		9.082	66.04	12:51:39.565
2 -	2:20.443		2.778	69.00	12:54:00.008
3 -	2:21.432		3.767	68.52	12:56:21.440
4 -	2:20.652		2.987	68.90	12:58:42.092
5 -	2:18.461	(3)	0.796	69.99	13:01:00.553
6 -	2:20.096		2.431	69.17	13:03:20.649
7 -	2:19.087		1.422	69.67	13:05:39.736
8 -	2:20.858		3.193	68.80	13:08:00.594
9 -	2:17.979	(2)	0.314	70.23	13:10:18.573
10 -	***2:17.665***	**(1)**		***70.39***	***13:12:36.238***

P9 71 James PRIESTLEY

LAP	LAP TIME		DIFF	MPH	TIME OF DAY
1 -	2:25.302		7.321	66.69	12:51:38.120
2 -	2:22.431		4.450	68.04	12:54:00.551
3 -	2:22.386		4.405	68.06	12:56:22.937
4 -	2:20.031		2.050	69.20	12:58:42.968
5 -	2:18.187	(2)	0.206	70.13	13:01:01.155
6 -	2:18.745	(3)	0.764	69.84	13:03:19.900
7 -	2:19.252		1.271	69.59	13:05:39.152
8 -	2:20.249		2.268	69.10	13:07:59.401
9 -	***2:17.981***	**(1)**		***70.23***	***13:10:17.382***
10 -	2:18.893		0.912	69.77	13:12:36.275

P10 38 Chris PETTET

LAP	LAP TIME		DIFF	MPH	TIME OF DAY
1 -	2:30.362		11.630	64.45	12:51:43.180

Weather / Track : Cloudy / Dry

Oulton Park International
Circuit Length = 2.6920 miles
Start: 12:49 Flag 13:10 End: 13:12

BMCRC - MRO Championships 2014 - Rnd 4 @ Oulton Park

Freshdrop BMZRC 250 MZ

RACE 7 - LAP ANALYSIS

DIFF = Difference To Personal Best Lap

2 -	2:20.950	2.218	68.75	12:54:04.130
3 -	2:23.414	4.682	67.57	12:56:27.544
4 -	2:20.804	2.072	68.82	12:58:48.348
5 -	2:20.965	2.233	68.74	13:01:09.313
6 -	2:19.650	0.918	69.39	13:03:28.963
7 -	2:20.359	1.627	69.04	13:05:49.322
8 -	2:19.403 **(3)**	0.671	69.52	13:08:08.725
9 -	2:19.355 **(2)**	0.623	69.54	13:10:28.080
10 -	***2:18.732*** **(1)**		***69.85***	***13:12:46.812***

P11 22 Simon FINCH

LAP	LAP TIME	DIFF	MPH	TIME OF DAY
1 -	2:32.853	13.319	63.40	12:51:45.671
2 -	2:20.706	1.172	68.87	12:54:06.377
3 -	2:21.542	2.008	68.46	12:56:27.919
4 -	2:21.652	2.118	68.41	12:58:49.571
5 -	2:20.569	1.035	68.94	13:01:10.140
6 -	2:21.572	2.038	68.45	13:03:31.712
7 -	2:22.211	2.677	68.14	13:05:53.923
8 -	2:19.556 **(2)**	0.022	69.44	13:08:13.479
9 -	2:19.574 **(3)**	0.040	69.43	13:10:33.053
10 -	***2:19.534*** **(1)**		***69.45***	***13:12:52.587***

P12 3 Max MAUD

LAP	LAP TIME	DIFF	MPH	TIME OF DAY
1 -	2:37.750	12.947	61.43	12:51:50.568
2 -	2:24.817 **(2)**	0.014	66.92	12:54:15.385
3 -	2:26.794	1.991	66.01	12:56:42.179
4 -	***2:24.803*** **(1)**		***66.92***	***12:59:06.982***
5 -	2:29.708	4.905	64.73	13:01:36.690
6 -	2:28.665	3.862	65.18	13:04:05.355
7 -	2:27.043	2.240	65.90	13:06:32.398
8 -	2:26.138 **(3)**	1.335	66.31	13:08:58.536
9 -	2:26.357	1.554	66.21	13:11:24.893

P13 43 Daniel BARFORD

LAP	LAP TIME	DIFF	MPH	TIME OF DAY
1 -	2:38.393	16.888	61.18	12:51:51.211
2 -	2:30.031	8.526	64.59	12:54:21.242
3 -	2:30.335	8.830	64.46	12:56:51.577
4 -	2:27.592	6.087	65.66	12:59:19.169
5 -	2:27.880	6.375	65.53	13:01:47.049
6 -	2:27.999	6.494	65.48	13:04:15.048
7 -	2:25.716 **(3)**	4.211	66.50	13:06:40.764
8 -	2:23.164 **(2)**	1.659	67.69	13:09:03.928
9 -	***2:21.505*** **(1)**		***68.48***	***13:11:25.433***

P14 91 Keith TERRY

LAP	LAP TIME	DIFF	MPH	TIME OF DAY
1 -	2:32.408	6.904	63.58	12:51:45.226
2 -	2:25.585 **(2)**	0.081	66.56	12:54:10.811
3 -	2:27.892	2.388	65.52	12:56:38.703
4 -	2:26.843	1.339	65.99	12:59:05.546
5 -	2:29.632	4.128	64.76	13:01:35.178
6 -	2:30.563	5.059	64.36	13:04:05.741
7 -	2:26.374 **(3)**	0.870	66.20	13:06:32.115
8 -	2:31.109	5.605	64.13	13:09:03.224
9 -	***2:25.504*** **(1)**		***66.60***	***13:11:28.728***

DIFF = Difference To Personal Best Lap

P15 34 Barry MASSEY

LAP	LAP TIME	DIFF	MPH	TIME OF DAY
1 -	2:33.977	5.880	62.93	12:51:46.795
2 -	2:29.012	0.915	65.03	12:54:15.807
3 -	2:30.769	2.672	64.27	12:56:46.576
4 -	2:31.517	3.420	63.96	12:59:18.093
5 -	2:28.667 **(3)**	0.570	65.18	13:01:46.760
6 -	***2:28.097*** **(1)**		***65.43***	***13:04:14.857***
7 -	2:28.113 **(2)**	0.016	65.43	13:06:42.970
8 -	2:30.174	2.077	64.53	13:09:13.144
9 -	2:29.683	1.586	64.74	13:11:42.827

P16 47 Richard FAYERS

LAP	LAP TIME	DIFF	MPH	TIME OF DAY
1 -	2:47.130	23.575	57.98	12:51:59.948
2 -	2:28.597	5.042	65.21	12:54:28.545
3 -	2:27.446	3.891	65.72	12:56:55.991
4 -	2:26.132	2.577	66.31	12:59:22.123
5 -	2:26.089 **(3)**	2.534	66.33	13:01:48.212
6 -	***2:23.555*** **(1)**		***67.50***	***13:04:11.767***
7 -	2:38.790	15.235	61.03	13:06:50.557
8 -	2:28.084	4.529	65.44	13:09:18.641
9 -	2:24.925 **(2)**	1.370	66.87	13:11:43.566

P17 14 Ian DARBY

LAP	LAP TIME	DIFF	MPH	TIME OF DAY
1 -	2:39.666	11.963	60.69	12:51:52.484
2 -	2:28.941 **(3)**	1.238	65.06	12:54:21.425
3 -	2:32.721	5.018	63.45	12:56:54.146
4 -	2:29.027	1.324	65.03	12:59:23.173
5 -	2:30.368	2.665	64.45	13:01:53.541
6 -	2:32.439	4.736	63.57	13:04:25.980
7 -	2:29.574	1.871	64.79	13:06:55.554
8 -	2:28.364 **(2)**	0.661	65.32	13:09:23.918
9 -	***2:27.703*** **(1)**		***65.61***	***13:11:51.621***

P18 46 Michael DEVALL

LAP	LAP TIME	DIFF	MPH	TIME OF DAY
1 -	2:39.396	8.066	60.80	12:51:52.214
2 -	2:32.991	1.661	63.34	12:54:25.205
3 -	2:32.246	0.916	63.65	12:56:57.451
4 -	2:32.869	1.539	63.39	12:59:30.320
5 -	2:33.580	2.250	63.10	13:02:03.900
6 -	2:31.641 **(2)**	0.311	63.90	13:04:35.541
7 -	2:33.553	2.223	63.11	13:07:09.094
8 -	2:31.980 **(3)**	0.650	63.76	13:09:41.074
9 -	***2:31.330*** **(1)**		***64.04***	***13:12:12.404***

P19 30 Malcolm HOWELL

LAP	LAP TIME	DIFF	MPH	TIME OF DAY
1 -	2:52.465	9.544	56.19	12:52:05.283
2 -	2:47.640	4.719	57.81	12:54:52.923
3 -	2:45.771	2.850	58.46	12:57:38.694
4 -	2:54.254	11.333	55.61	13:00:32.948
5 -	2:43.113 **(2)**	0.192	59.41	13:03:16.061
6 -	2:44.947	2.026	58.75	13:06:01.008
7 -	***2:42.921*** **(1)**		***59.48***	***13:08:43.929***
8 -	2:43.293 **(3)**	0.372	59.34	13:11:27.222

Weather / Track : Cloudy / Dry

Oulton Park International
Circuit Length = 2.6920 miles
Start: 12:49 Flag 13:10 End: 13:12

BMCRC - MRO Championships 2014 - Rnd 4 @ Oulton Park

Freshdrop BMZRC 250 MZ

RACE 7 - LAP ANALYSIS

DIFF = Difference To Personal Best Lap

P20 21 Ian JAMES

LAP	LAP TIME	DIFF	MPH	TIME OF DAY
1 -	2:31.225	11.585	64.08	12:51:44.043
2 -	2:22.950	3.310	67.79	12:54:06.993
3 -	2:21.353 **(3)**	1.713	68.56	12:56:28.346
4 -	2:21.389	1.749	68.54	12:58:49.735
5 -	2:20.632 **(2)**	0.992	68.91	13:01:10.367
6 -	***2:19.640*** **(1)**		***69.40***	***13:03:30.007***

P21 93 Liam ORTON

LAP	LAP TIME	DIFF	MPH	TIME OF DAY
1 -	2:46.984	4.392	58.03	12:51:59.802
2 -	2:42.835 **(2)**	0.243	59.51	12:54:42.637
3 -	2:43.054	0.462	59.43	12:57:25.691
4 -	***2:42.592*** **(1)**		***59.60***	***13:00:08.283***
5 -	2:42.877 **(3)**	0.285	59.50	13:02:51.160

P22 51 Andy SMITH

LAP	LAP TIME	DIFF	MPH	TIME OF DAY
1 -	2:32.487	8.861	63.55	12:51:45.305
2 -	2:30.164 **(3)**	6.538	64.53	12:54:15.469
3 -	2:29.625 **(2)**	5.999	64.77	12:56:45.094
4 -	***2:23.626*** **(1)**		***67.47***	***12:59:08.720***

P23 78 Chris DOWLING

LAP	LAP TIME	DIFF	MPH	TIME OF DAY
1 -	2:14.721 **(2)**	5.637	71.93	12:51:27.539
2 -	***2:09.084*** **(1)**		***75.07***	***12:53:36.623***

P24 37 Dean STIMPSON

LAP	LAP TIME	DIFF	MPH	TIME OF DAY
1 -	***2:11.086*** **(1)**		***73.93***	***12:51:23.904***

Weather / Track : Cloudy / Dry

Oulton Park International
Circuit Length = 2.6920 miles
Start: 12:49 Flag 13:10 End: 13:12

FreshDrop
Delivering freshness to your door LTD

BMCRC - MRO Championships 2014 - Rnd 4 @ Oulton Park

Freshdrop BMZRC 250 MZ

RACE 15 - GRID

ROW 9			26	45	Charlotte MORTON	25	36	Joe BALDRY	
ROW 8	24	37	Dean STIMPSON	23	78	Chris DOWLING	22	51	Andy SMITH
ROW 7	21	93	Liam ORTON	20	21	Ian JAMES	19	30	Malcolm HOWELL
ROW 6	18	46	Michael DEVALL	17	14	Ian DARBY	16	47	Richard FAYERS
ROW 5	15	34	Barry MASSEY	14	91	Keith TERRY	13	43	Daniel BARFORD
ROW 4	12	3	Max MAUD	11	22	Simon FINCH	10	38	Chris PETTET
ROW 3	9	71	James PRIESTLEY	8	15	Andy MOFFAT	7	18	Barry GREEN
ROW 2	6	68	Graham GARRIQUES	5	85	Andrew WALES	4	8	Peter MANNERING
ROW 1	3	99	Reece BALDWIN	2	76	Pete WOODALL	1	82	Mark TAYLOR

Pole

Oulton Park International
Circuit Length = 2.6920 miles

These results are provisional until the conclusion of any judicial and technical matters.

Clerk Of Course :		Timekeeper :

Results can be found at www.tsl-timing.com

Printed - 13:17 Monday, 26 May 2014

BRITISH MOTOR CYCLE RACING CLUB
TSL SPORTS TIMING TIMING SOLUTIONS LTD
MRO

FreshDrop
Delivering freshness to your door LTD

BMCRC - MRO Championships 2014 - Rnd 4 @ Oulton Park

Freshdrop BMZRC 250 MZ

RACE 15 - CLASSIFICATION

POS	NO	NAME	ENTRY	LAPS	TIME	GAP	DIFF	MPH	BEST	ON
1	37	**Dean STIMPSON**	MZ -	**10**	21:12.957			76.13	**2:05.991**	3
2	82	**Mark TAYLOR**	MZ - Tony Holmshaw	**10**	21:32.628	**19.671**	19.671	74.97	**2:07.715**	2
3	76	**Pete WOODALL**	MZ - Core Projects Ltd	**10**	21:32.746	**19.789**	0.118	74.96	**2:07.834**	4
4	99	**Reece BALDWIN**	MZ -	**10**	21:32.892	**19.935**	0.146	74.95	**2:07.821**	5
5	8	**Peter MANNERING**	MZ - MBC Dispatch	**10**	22:19.405	**1:06.448**	46.513	72.35	**2:12.322**	7
6	18	**Barry GREEN**	MZ - Loughton Self Drive Hire	**10**	23:01.317	**1:48.360**	41.912	70.15	**2:14.589**	9
7	71	**James PRIESTLEY**	MZ -	**10**	23:05.644	**1:52.687**	4.327	69.94	**2:16.426**	9
8	36	**Joe BALDRY**	MZ - Chilton Motors	**10**	23:05.736	**1:52.779**	0.092	69.93	**2:15.286**	9
9	22	**Simon FINCH**	MZ -	**10**	23:07.862	**1:54.905**	2.126	69.82	**2:16.312**	10
10	15	**Andy MOFFAT**	MZ - Gills Office	**10**	23:09.158	**1:56.201**	1.296	69.76	**2:17.153**	9
11	51	**Andy SMITH**	MZ -	**10**	23:17.517	**2:04.560**	8.359	69.34	**2:16.071**	9
12	38	**Chris PETTET**	MZ -	**10**	23:24.310	**2:11.353**	6.793	69.01	**2:17.838**	5
13	91	**Keith TERRY**	MZ - 23 Tuning	**9**	21:47.936	**1 Lap**	1 Lap	66.68	**2:21.577**	2
14	43	**Daniel BARFORD**	MZ -	**9**	21:48.532	**1 Lap**	0.596	66.65	**2:21.160**	9
15	45	**Charlotte MORTON**	MZ - HS Racing	**9**	21:51.296	**1 Lap**	2.764	66.51	**2:23.104**	2
16	34	**Barry MASSEY**	MZ -	**9**	22:35.897	**1 Lap**	44.601	64.32	**2:29.136**	7
17	14	**Ian DARBY**	MZ -	**9**	22:39.779	**1 Lap**	3.882	64.14	**2:29.131**	2
18	46	**Michael DEVALL**	MZ -	**9**	22:46.206	**1 Lap**	6.427	63.84	**2:29.856**	3
19	93	**Liam ORTON**	MZ - MZ Experience	**8**	22:04.155	**2 Laps**	1 Lap	58.55	**2:43.185**	5
20	30	**Malcolm HOWELL**	MZ -	**8**	22:17.385	**2 Laps**	13.230	57.97	**2:43.025**	8
			NOT CLASSIFIED							
DNF	85	**Andrew WALES**	MZ - Illuminated Design	**8**	17:53.315	**2 Laps**		72.23	**2:12.705**	7
DNF	3	**Max MAUD**	MZ -	**6**	14:48.547	**4 Laps**	2 Laps	65.44	**2:24.343**	3
DNF	78	**Chris DOWLING**	MZ - Willman	**5**	11:04.349	**5 Laps**	1 Lap	72.93	**2:09.595**	4
DNF	21	**Ian JAMES**	MZ -	**3**	7:08.989	**7 Laps**	2 Laps	67.77	**2:18.668**	3
DNF	47	**Richard FAYERS**	MZ -	**3**	7:36.906	**7 Laps**	27.917	63.63	**2:28.655**	3
			FASTEST LAP							
	37	**Dean STIMPSON**	MZ -	**3**	2:05.991		76.92 mph		123.79 kph	

Weather / Track : Cloudy / Dry

These results are provisional until the conclusion of any judicial and technical matters.

Oulton Park International
Circuit Length = 2.6920 miles
Start: 17:25 Flag 17:47 End: 17:49

Clerk Of Course :		Timekeeper :

Results can be found at www.tsl-timing.com

Printed - 17:50 Monday, 26 May 2014

BRITISH MOTOR CYCLE RACING CLUB

TSL SPORTS TIMING
TIMING SOLUTIONS LTD

MRO

BMCRC - MRO Championships 2014 - Rnd 4 @ Oulton Park

Freshdrop BMZRC 250 MZ

RACE 15 - LAP CHART

LAP 1

NO	BEHIND	LAP TIME
82		2:12.673
37	0.606	2:13.279
76	1.319	2:13.992
99	1.658	2:14.331
8	4.998	2:17.671
85	6.476	2:19.149
15	10.266	2:22.939
78	10.334	2:23.007
18	12.120	2:24.793
71	13.371	2:26.044
36	13.905	2:26.578
51	15.298	2:27.971
91	15.391	2:28.064
38	16.210	2:28.883
21	16.472	2:29.145
22	17.133	2:29.806
45	19.213	2:31.886
43	22.339	2:35.012
34	24.219	2:36.892
46	24.563	2:37.236
3	24.772	2:37.445
14	25.780	2:38.453
47	26.740	2:39.413
93	37.785	2:50.458
30	40.908	2:53.581

LAP 2

NO	BEHIND	LAP TIME
37		2:06.068
82	1.041	2:07.715
76	3.118	2:08.473
99	3.752	2:08.768
78	14.427	2:10.767
8	14.993	2:16.669
85	15.021	2:15.219
36	23.365	2:16.134
15	23.550	2:19.958
18	23.899	2:18.453
71	25.784	2:19.087
51	28.001	2:19.377
38	28.561	2:19.025
22	28.983	2:18.524
91	30.294	2:21.577
21	30.974	2:21.176
45	35.643	2:23.104
43	41.478	2:25.813
3	46.932	2:28.834
46	47.846	2:29.957
34	48.111	2:30.566
14	48.237	2:29.131
47	48.904	2:28.838
93	1:16.799	2:45.688
30	1:20.791	2:46.557

LAP 3

NO	BEHIND	LAP TIME
37		2:05.991
82	4.485	2:09.435
76	5.570	2:08.443
99	6.723	2:08.962
78	19.311	2:10.875
8	21.557	2:12.555
85	22.017	2:12.987
36	34.610	2:17.236
18	36.405	2:18.497
15	37.566	2:20.007
71	37.999	2:18.206
51	40.535	2:18.525
22	40.823	2:17.831
38	43.078	2:20.508
21	43.651	2:18.668
91	47.065	2:22.762
45	54.712	2:25.060
43	1:01.742	2:26.255
3	1:05.284	2:24.343
47	1:11.568	2:28.655
34	1:11.591	2:29.471
46	1:11.711	2:29.856
14	1:12.620	2:30.374
93	1:55.214	2:44.406
30	2:00.967	2:46.167

LAP 4

NO	BEHIND	LAP TIME
37		2:06.447
82	6.056	2:08.018
76	6.957	2:07.834
99	8.597	2:08.321
78	22.459	2:09.595
8	27.932	2:12.822
85	28.963	2:13.393
18	48.592	2:18.634
71	48.867	2:17.315
15	49.403	2:18.284
22	51.444	2:17.068
51	51.801	2:17.713
36	53.974	2:25.811
38	55.675	2:19.044
91	1:06.066	2:25.448
45	1:13.965	2:25.700
43	1:20.248	2:24.953
3	1:24.204	2:25.367
34	1:35.460	2:30.316
46	1:36.409	2:31.145
14	1:36.962	2:30.789

LAP 5

NO	BEHIND	LAP TIME
37		2:06.633
82	8.338	2:08.915
76	9.630	2:09.306
99	9.785	2:07.821
93	1 Lap	2:43.477
78	25.931	2:10.105
8	34.517	2:13.218
85	35.377	2:13.047
30	1 Lap	2:47.683
15	1:00.441	2:17.671
18	1:00.699	2:18.740
71	1:01.161	2:18.927
51	1:02.712	2:17.544
36	1:02.899	2:15.558
22	1:03.310	2:18.499
38	1:06.880	2:17.838
91	1:26.189	2:26.756
45	1:34.368	2:27.036
43	1:37.347	2:23.732
3	1:43.521	2:25.950
34	1:59.294	2:30.467
46	1:59.648	2:29.872
14	2:00.265	2:29.936

LAP 6

NO	BEHIND	LAP TIME
37		2:06.458
82	11.039	2:09.159
76	11.498	2:08.326
99	11.746	2:08.419
8	41.488	2:13.429
85	41.743	2:12.824
93	1 Lap	2:43.185
71	1:11.961	2:17.258
36	1:12.632	2:16.191
15	1:12.919	2:18.936
18	1:13.125	2:18.884
51	1:13.198	2:16.944
22	1:13.549	2:16.697
30	1 Lap	2:48.268
38	1:19.897	2:19.475
91	1:44.516	2:24.785
45	1:54.381	2:26.471
43	1:54.585	2:23.696
3	2:03.671	2:26.608

LAP 7

NO	BEHIND	LAP TIME
37		2:06.167
82	14.976	2:10.104
76	15.230	2:09.899
99	15.592	2:10.013
34	1 Lap	2:29.433
46	1 Lap	2:30.112
14	1 Lap	2:29.941
8	47.643	2:12.322
85	48.281	2:12.705
36	1:23.002	2:16.537
18	1:23.171	2:16.213
71	1:23.321	2:17.527
51	1:24.814	2:17.783
15	1:25.344	2:18.592
22	1:25.423	2:18.041
38	1:34.317	2:20.587
93	1 Lap	2:44.987
30	1 Lap	2:45.619
91	2:03.605	2:25.256

LAP 8

NO	BEHIND	LAP TIME
37		2:07.099
45	1 Lap	2:24.021
43	1 Lap	2:24.263
82	16.715	2:08.838
76	16.763	2:08.632
99	17.013	2:08.520
34	1 Lap	2:29.136
14	1 Lap	2:30.098
46	1 Lap	2:31.920
8	55.067	2:14.523
85	55.173	2:13.991
36	1:32.262	2:16.359
18	1:32.927	2:16.855
71	1:34.603	2:18.381
15	1:35.434	2:17.189
22	1:35.897	2:17.573
51	1:36.889	2:19.174
38	1:47.347	2:20.129

LAP 9

NO	BEHIND	LAP TIME
37		2:07.204
93	2 Laps	2:43.930
91	1 Lap	2:26.225
76	19.152	2:09.593
82	19.329	2:09.818
99	19.360	2:09.551
45	1 Lap	2:23.439
43	1 Lap	2:23.648
30	2 Laps	2:46.485
34	1 Lap	2:29.624
8	1:01.223	2:13.360
14	1 Lap	2:29.749
46	1 Lap	2:31.212
18	1:40.312	2:14.589
36	1:40.344	2:15.286
71	1:43.825	2:16.426
15	1:45.383	2:17.153
51	1:45.756	2:16.071
22	1:46.204	2:17.511
38	1:59.819	2:19.676

LAP 10

NO	BEHIND	LAP TIME
37		2:07.611
82	19.671	2:07.953
76	19.789	2:08.248
99	19.935	2:08.186
91	1 Lap	2:27.063
43	1 Lap	2:21.160
45	1 Lap	2:24.579
93	2 Laps	2:48.024
30	2 Laps	2:43.025
8	1:06.448	2:12.836
34	1 Lap	2:29.992
14	1 Lap	2:31.308
46	1 Lap	2:34.896
18	1:48.360	2:15.659
71	1:52.687	2:16.473
36	1:52.779	2:20.046
22	1:54.905	2:16.312
15	1:56.201	2:18.429
51	2:04.560	2:26.415
38	2:11.353	2:19.145

Weather / Track : Cloudy / Dry

Oulton Park International
Circuit Length = 2.6920 miles
Start: 17:25 Flag 17:47 End: 17:49

Results can be found at www.tsl-timing.com

Printed - 17:52 Monday, 26 May 2014

BMCRC - MRO Championships 2014 - Rnd 4 @ Oulton Park

Freshdrop BMZRC 250 MZ

RACE 15 - LAP ANALYSIS

DIFF = Difference To Personal Best Lap

P1 37 Dean STIMPSON

LAP	LAP TIME		DIFF	MPH	TIME OF DAY
1 -	2:13.279		7.288	72.71	17:28:02.993
2 -	2:06.068	(2)	0.077	76.87	17:30:09.061
3 -	***2:05.991***	**(1)**		***76.92***	***17:32:15.052***
4 -	2:06.447		0.456	76.64	17:34:21.499
5 -	2:06.633		0.642	76.53	17:36:28.132
6 -	2:06.458		0.467	76.63	17:38:34.590
7 -	2:06.167	(3)	0.176	76.81	17:40:40.757
8 -	2:07.099		1.108	76.25	17:42:47.856
9 -	2:07.204		1.213	76.18	17:44:55.060
10 -	2:07.611		1.620	75.94	17:47:02.671

P2 82 Mark TAYLOR

LAP	LAP TIME		DIFF	MPH	TIME OF DAY
1 -	2:12.673		4.958	73.04	17:28:02.387
2 -	***2:07.715***	**(1)**		***75.88***	***17:30:10.102***
3 -	2:09.435		1.720	74.87	17:32:19.537
4 -	2:08.018	(3)	0.303	75.70	17:34:27.555
5 -	2:08.915		1.200	75.17	17:36:36.470
6 -	2:09.159		1.444	75.03	17:38:45.629
7 -	2:10.104		2.389	74.48	17:40:55.733
8 -	2:08.838		1.123	75.22	17:43:04.571
9 -	2:09.818		2.103	74.65	17:45:14.389
10 -	2:07.953	(2)	0.238	75.74	17:47:22.342

P3 76 Pete WOODALL

LAP	LAP TIME		DIFF	MPH	TIME OF DAY
1 -	2:13.992		6.158	72.32	17:28:03.706
2 -	2:08.473		0.639	75.43	17:30:12.179
3 -	2:08.443		0.609	75.45	17:32:20.622
4 -	***2:07.834***	**(1)**		***75.81***	***17:34:28.456***
5 -	2:09.306		1.472	74.94	17:36:37.762
6 -	2:08.326	(3)	0.492	75.52	17:38:46.088
7 -	2:09.899		2.065	74.60	17:40:55.987
8 -	2:08.632		0.798	75.34	17:43:04.619
9 -	2:09.593		1.759	74.78	17:45:14.212
10 -	2:08.248	(2)	0.414	75.56	17:47:22.460

P4 99 Reece BALDWIN

LAP	LAP TIME		DIFF	MPH	TIME OF DAY
1 -	2:14.331		6.510	72.14	17:28:04.045
2 -	2:08.768		0.947	75.26	17:30:12.813
3 -	2:08.962		1.141	75.14	17:32:21.775
4 -	2:08.321	(3)	0.500	75.52	17:34:30.096
5 -	***2:07.821***	**(1)**		***75.81***	***17:36:37.917***
6 -	2:08.419		0.598	75.46	17:38:46.336
7 -	2:10.013		2.192	74.54	17:40:56.349
8 -	2:08.520		0.699	75.40	17:43:04.869
9 -	2:09.551		1.730	74.80	17:45:14.420
10 -	2:08.186	(2)	0.365	75.60	17:47:22.606

P5 8 Peter MANNERING

LAP	LAP TIME		DIFF	MPH	TIME OF DAY
1 -	2:17.671		5.349	70.39	17:28:07.385
2 -	2:16.669		4.347	70.91	17:30:24.054
3 -	2:12.555	(2)	0.233	73.11	17:32:36.609
4 -	2:12.822	(3)	0.500	72.96	17:34:49.431
5 -	2:13.218		0.896	72.74	17:37:02.649
6 -	2:13.429		1.107	72.63	17:39:16.078

DIFF = Difference To Personal Best Lap

7 -	***2:12.322***	**(1)**		***73.24***	***17:41:28.400***
8 -	2:14.523		2.201	72.04	17:43:42.923
9 -	2:13.360		1.038	72.67	17:45:56.283
10 -	2:12.836		0.514	72.95	17:48:09.119

P6 18 Barry GREEN

LAP	LAP TIME		DIFF	MPH	TIME OF DAY
1 -	2:24.793		10.204	66.93	17:28:14.507
2 -	2:18.453		3.864	69.99	17:30:32.960
3 -	2:18.497		3.908	69.97	17:32:51.457
4 -	2:18.634		4.045	69.90	17:35:10.091
5 -	2:18.740		4.151	69.85	17:37:28.831
6 -	2:18.884		4.295	69.77	17:39:47.715
7 -	2:16.213	(3)	1.624	71.14	17:42:03.928
8 -	2:16.855		2.266	70.81	17:44:20.783
9 -	***2:14.589***	**(1)**		***72.00***	***17:46:35.372***
10 -	2:15.659	(2)	1.070	71.43	17:48:51.031

P7 71 James PRIESTLEY

LAP	LAP TIME		DIFF	MPH	TIME OF DAY
1 -	2:26.044		9.618	66.35	17:28:15.758
2 -	2:19.087		2.661	69.67	17:30:34.845
3 -	2:18.206		1.780	70.12	17:32:53.051
4 -	2:17.315		0.889	70.57	17:35:10.366
5 -	2:18.927		2.501	69.75	17:37:29.293
6 -	2:17.258	(3)	0.832	70.60	17:39:46.551
7 -	2:17.527		1.101	70.46	17:42:04.078
8 -	2:18.381		1.955	70.03	17:44:22.459
9 -	***2:16.426***	**(1)**		***71.03***	***17:46:38.885***
10 -	2:16.473	(2)	0.047	71.01	17:48:55.358

P8 36 Joe BALDRY

LAP	LAP TIME		DIFF	MPH	TIME OF DAY
1 -	2:26.578		11.292	66.11	17:28:16.292
2 -	2:16.134	(3)	0.848	71.18	17:30:32.426
3 -	2:17.236		1.950	70.61	17:32:49.662
4 -	2:25.811		10.525	66.46	17:35:15.473
5 -	2:15.558	(2)	0.272	71.49	17:37:31.031
6 -	2:16.191		0.905	71.15	17:39:47.222
7 -	2:16.537		1.251	70.97	17:42:03.759
8 -	2:16.359		1.073	71.07	17:44:20.118
9 -	***2:15.286***	**(1)**		***71.63***	***17:46:35.404***
10 -	2:20.046		4.760	69.20	17:48:55.450

P9 22 Simon FINCH

LAP	LAP TIME		DIFF	MPH	TIME OF DAY
1 -	2:29.806		13.494	64.69	17:28:19.520
2 -	2:18.524		2.212	69.96	17:30:38.044
3 -	2:17.831		1.519	70.31	17:32:55.875
4 -	2:17.068	(3)	0.756	70.70	17:35:12.943
5 -	2:18.499		2.187	69.97	17:37:31.442
6 -	2:16.697	(2)	0.385	70.89	17:39:48.139
7 -	2:18.041		1.729	70.20	17:42:06.180
8 -	2:17.573		1.261	70.44	17:44:23.753
9 -	2:17.511		1.199	70.47	17:46:41.264
10 -	***2:16.312***	**(1)**		***71.09***	***17:48:57.576***

P10 15 Andy MOFFAT

LAP	LAP TIME		DIFF	MPH	TIME OF DAY
1 -	2:22.939		5.786	67.79	17:28:12.653

Weather / Track : Cloudy / Dry

Oulton Park International
Circuit Length = 2.6920 miles
Start: 17:25 Flag 17:47 End: 17:49

BMCRC - MRO Championships 2014 - Rnd 4 @ Oulton Park

Freshdrop BMZRC 250 MZ

RACE 15 - LAP ANALYSIS

DIFF = Difference To Personal Best Lap

2 -	2:19.958	2.805	69.24	17:30:32.611
3 -	2:20.007	2.854	69.22	17:32:52.618
4 -	2:18.284	1.131	70.08	17:35:10.902
5 -	2:17.671 **(3)**	0.518	70.39	17:37:28.573
6 -	2:18.936	1.783	69.75	17:39:47.509
7 -	2:18.592	1.439	69.92	17:42:06.101
8 -	2:17.189 **(2)**	0.036	70.64	17:44:23.290
9 -	***2:17.153*** **(1)**		***70.66***	***17:46:40.443***
10 -	2:18.429	1.276	70.00	17:48:58.872

P11 51 Andy SMITH

LAP	LAP TIME	DIFF	MPH	TIME OF DAY
1 -	2:27.971	11.900	65.49	17:28:17.685
2 -	2:19.377	3.306	69.53	17:30:37.062
3 -	2:18.525	2.454	69.96	17:32:55.587
4 -	2:17.713	1.642	70.37	17:35:13.300
5 -	2:17.544 **(3)**	1.473	70.45	17:37:30.844
6 -	2:16.944 **(2)**	0.873	70.76	17:39:47.788
7 -	2:17.783	1.712	70.33	17:42:05.571
8 -	2:19.174	3.103	69.63	17:44:24.745
9 -	***2:16.071*** **(1)**		***71.22***	***17:46:40.816***
10 -	2:26.415	10.344	66.19	17:49:07.231

P12 38 Chris PETTET

LAP	LAP TIME	DIFF	MPH	TIME OF DAY
1 -	2:28.883	11.045	65.09	17:28:18.597
2 -	2:19.025 **(2)**	1.187	69.70	17:30:37.622
3 -	2:20.508	2.670	68.97	17:32:58.130
4 -	2:19.044 **(3)**	1.206	69.69	17:35:17.174
5 -	***2:17.838*** **(1)**		***70.30***	***17:37:35.012***
6 -	2:19.475	1.637	69.48	17:39:54.487
7 -	2:20.587	2.749	68.93	17:42:15.074
8 -	2:20.129	2.291	69.15	17:44:35.203
9 -	2:19.676	1.838	69.38	17:46:54.879
10 -	2:19.145	1.307	69.64	17:49:14.024

P13 91 Keith TERRY

LAP	LAP TIME	DIFF	MPH	TIME OF DAY
1 -	2:28.064	6.487	65.45	17:28:17.778
2 -	***2:21.577*** **(1)**		***68.45***	***17:30:39.355***
3 -	2:22.762 **(2)**	1.185	67.88	17:33:02.117
4 -	2:25.448	3.871	66.63	17:35:27.565
5 -	2:26.756	5.179	66.03	17:37:54.321
6 -	2:24.785 **(3)**	3.208	66.93	17:40:19.106
7 -	2:25.256	3.679	66.71	17:42:44.362
8 -	2:26.225	4.648	66.27	17:45:10.587
9 -	2:27.063	5.486	65.89	17:47:37.650

P14 43 Daniel BARFORD

LAP	LAP TIME	DIFF	MPH	TIME OF DAY
1 -	2:35.012	13.852	62.51	17:28:24.726
2 -	2:25.813	4.653	66.46	17:30:50.539
3 -	2:26.255	5.095	66.26	17:33:16.794
4 -	2:24.953	3.793	66.85	17:35:41.747
5 -	2:23.732	2.572	67.42	17:38:05.479
6 -	2:23.696 **(3)**	2.536	67.44	17:40:29.175
7 -	2:24.263	3.103	67.17	17:42:53.438
8 -	2:23.648 **(2)**	2.488	67.46	17:45:17.086
9 -	***2:21.160*** **(1)**		***68.65***	***17:47:38.246***

DIFF = Difference To Personal Best Lap

P15 45 Charlotte MORTON

LAP	LAP TIME	DIFF	MPH	TIME OF DAY
1 -	2:31.886	8.782	63.80	17:28:21.600
2 -	***2:23.104*** **(1)**		***67.72***	***17:30:44.704***
3 -	2:25.060	1.956	66.80	17:33:09.764
4 -	2:25.700	2.596	66.51	17:35:35.464
5 -	2:27.036	3.932	65.91	17:38:02.500
6 -	2:26.471	3.367	66.16	17:40:28.971
7 -	2:24.021 **(3)**	0.917	67.29	17:42:52.992
8 -	2:23.439 **(2)**	0.335	67.56	17:45:16.431
9 -	2:24.579	1.475	67.03	17:47:41.010

P16 34 Barry MASSEY

LAP	LAP TIME	DIFF	MPH	TIME OF DAY
1 -	2:36.892	7.756	61.77	17:28:26.606
2 -	2:30.566	1.430	64.36	17:30:57.172
3 -	2:29.471 **(3)**	0.335	64.83	17:33:26.643
4 -	2:30.316	1.180	64.47	17:35:56.959
5 -	2:30.467	1.331	64.40	17:38:27.426
6 -	2:29.433 **(2)**	0.297	64.85	17:40:56.859
7 -	***2:29.136*** **(1)**		***64.98***	***17:43:25.995***
8 -	2:29.624	0.488	64.77	17:45:55.619
9 -	2:29.992	0.856	64.61	17:48:25.611

P17 14 Ian DARBY

LAP	LAP TIME	DIFF	MPH	TIME OF DAY
1 -	2:38.453	9.322	61.16	17:28:28.167
2 -	***2:29.131*** **(1)**		***64.98***	***17:30:57.298***
3 -	2:30.374	1.243	64.44	17:33:27.672
4 -	2:30.789	1.658	64.27	17:35:58.461
5 -	2:29.936 **(3)**	0.805	64.63	17:38:28.397
6 -	2:29.941	0.810	64.63	17:40:58.338
7 -	2:30.098	0.967	64.56	17:43:28.436
8 -	2:29.749 **(2)**	0.618	64.71	17:45:58.185
9 -	2:31.308	2.177	64.05	17:48:29.493

P18 46 Michael DEVALL

LAP	LAP TIME	DIFF	MPH	TIME OF DAY
1 -	2:37.236	7.380	61.63	17:28:26.950
2 -	2:29.957 **(3)**	0.101	64.62	17:30:56.907
3 -	***2:29.856*** **(1)**		***64.67***	***17:33:26.763***
4 -	2:31.145	1.289	64.11	17:35:57.908
5 -	2:29.872 **(2)**	0.016	64.66	17:38:27.780
6 -	2:30.112	0.256	64.56	17:40:57.892
7 -	2:31.920	2.064	63.79	17:43:29.812
8 -	2:31.212	1.356	64.09	17:46:01.024
9 -	2:34.896	5.040	62.56	17:48:35.920

P19 93 Liam ORTON

LAP	LAP TIME	DIFF	MPH	TIME OF DAY
1 -	2:50.458	7.273	56.85	17:28:40.172
2 -	2:45.688	2.503	58.49	17:31:25.860
3 -	2:44.406	1.221	58.94	17:34:10.266
4 -	2:43.477 **(2)**	0.292	59.28	17:36:53.743
5 -	***2:43.185*** **(1)**		***59.38***	***17:39:36.928***
6 -	2:44.987	1.802	58.73	17:42:21.915
7 -	2:43.930 **(3)**	0.745	59.11	17:45:05.845
8 -	2:48.024	4.839	57.67	17:47:53.869

Weather / Track : Cloudy / Dry

Oulton Park International
Circuit Length = 2.6920 miles
Start: 17:25 Flag 17:47 End: 17:49

BMCRC - MRO Championships 2014 - Rnd 4 @ Oulton Park

Freshdrop BMZRC 250 MZ

RACE 15 - LAP ANALYSIS

DIFF = Difference To Personal Best Lap

P20 30 Malcolm HOWELL

LAP	LAP TIME		DIFF	MPH	TIME OF DAY
1 -	2:53.581		10.556	55.83	17:28:43.295
2 -	2:46.557		3.532	58.18	17:31:29.852
3 -	2:46.167	**(3)**	3.142	58.32	17:34:16.019
4 -	2:47.683		4.658	57.79	17:37:03.702
5 -	2:48.268		5.243	57.59	17:39:51.970
6 -	2:45.619	**(2)**	2.594	58.51	17:42:37.589
7 -	2:46.485		3.460	58.21	17:45:24.074
8 -	***2:43.025***	**(1)**		***59.44***	***17:48:07.099***

P21 85 Andrew WALES

LAP	LAP TIME		DIFF	MPH	TIME OF DAY
1 -	2:19.149		6.444	69.64	17:28:08.863
2 -	2:15.219		2.514	71.67	17:30:24.082
3 -	2:12.987	**(3)**	0.282	72.87	17:32:37.069
4 -	2:13.393		0.688	72.65	17:34:50.462
5 -	2:13.047		0.342	72.84	17:37:03.509
6 -	2:12.824	**(2)**	0.119	72.96	17:39:16.333
7 -	***2:12.705***	**(1)**		***73.02***	***17:41:29.038***
8 -	2:13.991		1.286	72.32	17:43:43.029

P22 3 Max MAUD

LAP	LAP TIME		DIFF	MPH	TIME OF DAY
1 -	2:37.445		13.102	61.55	17:28:27.159
2 -	2:28.834		4.491	65.11	17:30:55.993
3 -	***2:24.343***	**(1)**		***67.14***	***17:33:20.336***
4 -	2:25.367	**(2)**	1.024	66.66	17:35:45.703
5 -	2:25.950	**(3)**	1.607	66.40	17:38:11.653
6 -	2:26.608		2.265	66.10	17:40:38.261

P23 78 Chris DOWLING

LAP	LAP TIME		DIFF	MPH	TIME OF DAY
1 -	2:23.007		13.412	67.76	17:28:12.721
2 -	2:10.767	**(3)**	1.172	74.11	17:30:23.488
3 -	2:10.875		1.280	74.05	17:32:34.363
4 -	***2:09.595***	**(1)**		***74.78***	***17:34:43.958***
5 -	2:10.105	**(2)**	0.510	74.48	17:36:54.063

P24 21 Ian JAMES

LAP	LAP TIME		DIFF	MPH	TIME OF DAY
1 -	2:29.145	**(3)**	10.477	64.97	17:28:18.859
2 -	2:21.176	**(2)**	2.508	68.64	17:30:40.035
3 -	***2:18.668***	**(1)**		***69.88***	***17:32:58.703***

P25 47 Richard FAYERS

LAP	LAP TIME		DIFF	MPH	TIME OF DAY
1 -	2:39.413	**(3)**	10.758	60.79	17:28:29.127
2 -	2:28.838	**(2)**	0.183	65.11	17:30:57.965
3 -	***2:28.655***	**(1)**		***65.19***	***17:33:26.620***

Weather / Track : Cloudy / Dry

Oulton Park International
Circuit Length = 2.6920 miles
Start: 17:25 Flag 17:47 End: 17:49

BMCRC Formula 400
inc Sub 64 & Rookies

Oulton Park International

24th & 26th May 2014

Results Provided by Timing Solutions Ltd
www.tsl-timing.com

BMCRC - MRO Championships 2014 - Rnd 4 @ Oulton Park

EDIasia Formula 400 inc Sub 64 & Rookies

QUALIFYING - CLASSIFICATION

POS	NO	CL	PIC	NAME	ENTRY	TIME	ON	LAPS	GAP	DIFF	MPH
1	11		1	Dan RUTH	Kawasaki - Richard Ruth	1:56.396	7	7			83.26
2	99		2	Francesco CAVALLI	Honda - UWTSD	1:58.160	4	7	1.764	1.764	82.01
3	170	S	1	Peter THORNTON	Kawasaki - Cadmatic	1:59.756	5	7	3.360	1.596	80.92
4	43		3	Steve PALMER	Kawasaki - www.moorespeedracing.co.uk	2:00.411	3	4	4.015	0.655	80.48
5	45		4	Colin MARTIN	Kawasaki - David Simon Tuning	2:00.754	2	3	4.358	0.343	80.25
6	154		5	Andy SAUNDERS	Kawasaki - MSS Performance	2:00.857	5	6	4.461	0.103	80.18
7	78	S	2	Keith POVAH	Honda - www.78plate.com	2:01.401	7	7	5.005	0.544	79.82
8	22	S	3	Rikki MCGOVERN	Honda - David Simon Tuning	2:01.855	5	7	5.459	0.454	79.53
9	66	S	4	James CASWELL-COX	Honda - David Simon/Castech Dev.	2:02.162	4	5	5.766	0.307	79.33
10	48		6	Richie WELSH	Yamaha - Peter Fleming/Nicola Thompson	2:02.336	4	6	5.940	0.174	79.21
11	101	S	5	Andy DAVIES	Yamaha - Gibson	2:03.660	6	7	7.264	1.324	78.37
12	50	S	6	Graham HIGLETT	Kawasaki - Face to Face Finance	2:04.514	7	7	8.118	0.854	77.83
13	7	S	7	Pete FISHWICK	Yamaha -	2:05.791	3	4	9.395	1.277	77.04
14	124	R	1	Andy HOUSE	Honda -	2:05.823	7	7	9.427	0.032	77.02
15	133	R	2	Sacha GYTE	Yamaha -	2:07.397	7	7	11.001	1.574	76.07
16	35		7	Daniel INGHAM	Honda - Derek Jones Butchers	2:07.506	4	6	11.110	0.109	76.00
17	188	R	3	Michael STANLEY	Yamaha -	2:07.507	4	7	11.111	0.001	76.00
18	56	R	4	Andrew PITT	Kawasaki - DM Data	2:08.506	4	5	12.110	0.999	75.41
19	28	S	8	Kurt HODGSON	Honda -	2:09.051	6	7	12.655	0.545	75.09
20	110	R	5	Tim LOOKER	Kawasaki -	2:09.172	4	5	12.776	0.121	75.02
21	57		8	Roy DEWHURST	Kawasaki - Dawn	2:10.850	2	3	14.454	1.678	74.06
22	13		9	Alex FURNISS	Yamaha -	2:10.896	4	5	14.500	0.046	74.03
23	52		10	Gary JARMAN	Kawasaki -	2:11.124	6	6	14.728	0.228	73.90
24	4	R	6	Nigel FRANKLIN	Kawasaki -	2:12.922	4	6	16.526	1.798	72.90
25	86		11	Mathew SCOTT	Kawasaki -	2:13.240	3	6	16.844	0.318	72.73
26	63		12	Dan HARDY	Kawasaki - Such Design.com	2:13.433	5	6	17.037	0.193	72.63
27	21		13	Alan WATSON	Kawasaki - Baker Racing	2:16.382	2	4	19.986	2.949	71.05
28	88	R	7	Mark THOMPSON	Kawasaki - Flintstones Tyres	2:17.087	6	6	20.691	0.705	70.69
29	17		14	Ben BURNAL	Honda -	2:17.089	6	6	20.693	0.002	70.69
30	93	R	8	Monica ISAAC	Kawasaki - Fins Motorcycles	2:18.216	3	6	21.820	1.127	70.11
31	25	S	9	Grant WALDER	Kawasaki - Fins M/Cycles	2:19.748	4	5	23.352	1.532	69.34
32	90		15	Mark ELLERAY	Yamaha - Abbot Solutions	2:19.783	2	4	23.387	0.035	69.33
33	24	R	9	Harley GODZISZ	Honda - Jon Boy Services	2:21.848	4	5	25.452	2.065	68.32
34	79	R	10	Rebecca SHERIDAN	Honda -	2:22.222	5	6	25.826	0.374	68.14
35	59	S	10	Danielle COOPER	Kawasaki - ePayMe.co.uk	2:23.108	4	6	26.712	0.886	67.72
36	33	S	11	Carl JOHNSTONE	Yamaha - EDIasia	2:24.242	5	6	27.846	1.134	67.18
37	16	R	11	Andrew WILKINS	Honda -	2:24.266	6	6	27.870	0.024	67.17
38	58		16	Steve YOUNG	Kawasaki - Cadmatic	2:26.428	3	4	30.032	2.162	66.18
39	2		17	Andrew GILL	Kawasaki -	2:33.551	1	1	37.155	7.123	63.11

Weather / Track : Cloudy / Dry

These results are provisional until the conclusion of any judicial and technical matters.

Oulton Park International
Circuit Length = 2.6920 miles
Start: 10:02 Flag 10:16 End: 10:19

Clerk Of Course :		Timekeeper :

Results can be found at www.tsl-timing.com

Printed - 10:19 Saturday, 24 May 2014

BMCRC - MRO Championships 2014 - Rnd 4 @ Oulton Park

EDIasia Formula 400 inc Sub 64 & Rookies

QUALIFYING - LAP ANALYSIS

DIFF = Difference To Personal Best Lap

P1 11 Dan RUTH

LAP	LAP TIME		DIFF	MPH	TIME OF DAY
1 -	2:13.755		17.359	72.45	10:05:14.259
2 -	2:03.312		6.916	78.59	10:07:17.571
3 -	2:00.731		4.335	80.27	10:09:18.302
4 -	1:58.865	(2)	2.469	81.53	10:11:17.167
5 -	1:59.950	(3)	3.554	80.79	10:13:17.117
6 -	2:01.788		5.392	79.57	10:15:18.905
7 -	***1:56.396***	**(1)**		***83.26***	***10:17:15.301***

P2 99 Francesco CAVALLI

LAP	LAP TIME		DIFF	MPH	TIME OF DAY
1 -	2:18.028		19.868	70.21	10:05:38.517
2 -	2:03.326		5.166	78.58	10:07:41.843
3 -	2:01.353		3.193	79.86	10:09:43.196
4 -	***1:58.160***	**(1)**		***82.01***	***10:11:41.356***
5 -	1:58.273	(2)	0.113	81.94	10:13:39.629
6 -	1:59.126		0.966	81.35	10:15:38.755
7 -	1:58.880	(3)	0.720	81.52	10:17:37.635

P3 170 Peter THORNTON

LAP	LAP TIME		DIFF	MPH	TIME OF DAY
1 -	2:26.153		26.397	66.30	10:05:28.846
2 -	2:08.022		8.266	75.70	10:07:36.868
3 -	2:07.650		7.894	75.92	10:09:44.518
4 -	2:03.349	(3)	3.593	78.56	10:11:47.867
5 -	***1:59.756***	**(1)**		***80.92***	***10:13:47.623***
6 -	1:59.897	(2)	0.141	80.83	10:15:47.520
7 -	2:18.255	**P**	18.499	70.09	10:18:05.775

P4 43 Steve PALMER

LAP	LAP TIME		DIFF	MPH	TIME OF DAY
1 -	2:14.583	(3)	14.172	72.00	10:05:15.523
2 -	2:01.462	(2)	1.051	79.78	10:07:16.985
3 -	***2:00.411***	**(1)**		***80.48***	***10:09:17.396***
4 -	2:33.935	**P**	33.524	62.95	10:11:51.331

P5 45 Colin MARTIN

LAP	LAP TIME		DIFF	MPH	TIME OF DAY
1 -	2:11.514	(2)	10.760	73.69	10:05:11.547
2 -	***2:00.754***	**(1)**		***80.25***	***10:07:12.301***
3 -	3:43.354	**P**	1:42.600	43.38	10:10:55.655

P6 154 Andy SAUNDERS

LAP	LAP TIME		DIFF	MPH	TIME OF DAY
1 -	2:13.752		12.895	72.45	10:05:17.102
2 -	2:04.882	(3)	4.025	77.60	10:07:21.984
3 -	2:03.221	(2)	2.364	78.64	10:09:25.205
4 -	2:05.763		4.906	77.06	10:11:30.968
5 -	***2:00.857***	**(1)**		***80.18***	***10:13:31.825***
6 -	2:20.969	**P**	20.112	68.74	10:15:52.794

P7 78 Keith POVAH

LAP	LAP TIME		DIFF	MPH	TIME OF DAY
1 -	2:26.308		24.907	66.23	10:05:42.720
2 -	2:14.104		12.703	72.26	10:07:56.824
3 -	2:14.427		13.026	72.09	10:10:11.251
4 -	2:08.790		7.389	75.24	10:12:20.041

DIFF = Difference To Personal Best Lap

5 -	2:04.820	**(3)**	3.419	77.64	10:14:24.861
6 -	2:03.191	**(2)**	1.790	78.66	10:16:28.052
7 -	***2:01.401***	**(1)**		***79.82***	***10:18:29.453***

P8 22 Rikki MCGOVERN

LAP	LAP TIME		DIFF	MPH	TIME OF DAY
1 -	2:14.506		12.651	72.05	10:05:17.241
2 -	2:05.075		3.220	77.48	10:07:22.316
3 -	2:03.383	(3)	1.528	78.54	10:09:25.699
4 -	2:04.007		2.152	78.15	10:11:29.706
5 -	***2:01.855***	**(1)**		***79.53***	***10:13:31.561***
6 -	2:04.124		2.269	78.07	10:15:35.685
7 -	2:02.822	(2)	0.967	78.90	10:17:38.507

P9 66 James CASWELL-COX

LAP	LAP TIME		DIFF	MPH	TIME OF DAY
1 -	2:19.938		17.776	69.25	10:05:34.357
2 -	2:06.627	(3)	4.465	76.53	10:07:40.984
3 -	2:03.514	(2)	1.352	78.46	10:09:44.498
4 -	***2:02.162***	**(1)**		***79.33***	***10:11:46.660***
5 -	2:16.157	**P**	13.995	71.17	10:14:02.817

P10 48 Richie WELSH

LAP	LAP TIME		DIFF	MPH	TIME OF DAY
1 -	2:14.494		12.158	72.05	10:05:13.483
2 -	2:05.040		2.704	77.50	10:07:18.523
3 -	2:03.095	(3)	0.759	78.73	10:09:21.618
4 -	***2:02.336***	**(1)**		***79.21***	***10:11:23.954***
5 -	2:03.048	(2)	0.712	78.76	10:13:27.002
6 -	2:18.759	**P**	16.423	69.84	10:15:45.761

P11 101 Andy DAVIES

LAP	LAP TIME		DIFF	MPH	TIME OF DAY
1 -	2:29.059		25.399	65.01	10:05:45.222
2 -	2:12.079		8.419	73.37	10:07:57.301
3 -	2:10.868		7.208	74.05	10:10:08.169
4 -	2:06.817	(3)	3.157	76.41	10:12:14.986
5 -	2:04.262	(2)	0.602	77.99	10:14:19.248
6 -	***2:03.660***	**(1)**		***78.37***	***10:16:22.908***
7 -	2:14.640	**P**	10.980	71.97	10:18:37.548

P12 50 Graham HIGLETT

LAP	LAP TIME		DIFF	MPH	TIME OF DAY
1 -	2:29.138		24.624	64.98	10:05:44.846
2 -	2:12.288		7.774	73.25	10:07:57.134
3 -	2:07.818		3.304	75.82	10:10:04.952
4 -	2:07.667		3.153	75.91	10:12:12.619
5 -	2:06.730	(3)	2.216	76.47	10:14:19.349
6 -	2:04.631	(2)	0.117	77.75	10:16:23.980
7 -	***2:04.514***	**(1)**		***77.83***	***10:18:28.494***

P13 7 Pete FISHWICK

LAP	LAP TIME		DIFF	MPH	TIME OF DAY
1 -	2:16.034	(3)	10.243	71.24	10:05:28.555
2 -	2:06.059	(2)	0.268	76.87	10:07:34.614
3 -	***2:05.791***	**(1)**		***77.04***	***10:09:40.405***
4 -	2:08.658	**P**	2.867	75.32	10:11:49.063

Weather / Track : Cloudy / Dry

Oulton Park International
Circuit Length = 2.6920 miles
Start: 10:02 Flag 10:16 End: 10:19

BMCRC - MRO Championships 2014 - Rnd 4 @ Oulton Park

EDIasia Formula 400 inc Sub 64 & Rookies

QUALIFYING - LAP ANALYSIS

DIFF = Difference To Personal Best Lap

P14 124 Andy HOUSE

LAP	LAP TIME		DIFF	MPH	TIME OF DAY
1 -	2:19.843		14.020	69.30	10:05:21.894
2 -	2:13.058		7.235	72.83	10:07:34.952
3 -	2:10.463		4.640	74.28	10:09:45.415
4 -	2:06.598	(3)	0.775	76.55	10:11:52.013
5 -	2:07.696		1.873	75.89	10:13:59.709
6 -	2:06.480	(2)	0.657	76.62	10:16:06.189
7 -	***2:05.823***	**(1)**		***77.02***	***10:18:12.012***

P15 133 Sacha GYTE

LAP	LAP TIME		DIFF	MPH	TIME OF DAY
1 -	2:26.765		19.368	66.03	10:05:43.614
2 -	2:14.215		6.818	72.20	10:07:57.829
3 -	2:11.030		3.633	73.96	10:10:08.859
4 -	2:10.650		3.253	74.17	10:12:19.509
5 -	2:09.544	(3)	2.147	74.81	10:14:29.053
6 -	2:07.732	(2)	0.335	75.87	10:16:36.785
7 -	***2:07.397***	**(1)**		***76.07***	***10:18:44.182***

P16 35 Daniel INGHAM

LAP	LAP TIME		DIFF	MPH	TIME OF DAY
1 -	2:21.343		13.837	68.56	10:05:21.081
2 -	2:12.859		5.353	72.94	10:07:33.940
3 -	2:10.331	(3)	2.825	74.35	10:09:44.271
4 -	***2:07.506***	**(1)**		***76.00***	***10:11:51.777***
5 -	2:08.468	(2)	0.962	75.43	10:14:00.245
6 -	2:23.323	**P**	15.817	67.61	10:16:23.568

P17 188 Michael STANLEY

LAP	LAP TIME		DIFF	MPH	TIME OF DAY
1 -	2:18.569		11.062	69.93	10:05:22.523
2 -	2:11.852		4.345	73.50	10:07:34.375
3 -	2:11.124		3.617	73.90	10:09:45.499
4 -	***2:07.507***	**(1)**		***76.00***	***10:11:53.006***
5 -	2:07.679	(2)	0.172	75.90	10:14:00.685
6 -	2:08.911	(3)	1.404	75.17	10:16:09.596
7 -	2:20.256		12.749	69.09	10:18:29.852

P18 56 Andrew PITT

LAP	LAP TIME		DIFF	MPH	TIME OF DAY
1 -	2:19.917		11.411	69.26	10:05:21.026
2 -	2:10.299	(3)	1.793	74.37	10:07:31.325
3 -	2:09.595	(2)	1.089	74.78	10:09:40.920
4 -	***2:08.506***	**(1)**		***75.41***	***10:11:49.426***
5 -	2:18.090	**P**	9.584	70.18	10:14:07.516

P19 28 Kurt HODGSON

LAP	LAP TIME		DIFF	MPH	TIME OF DAY
1 -	2:30.470		21.419	64.40	10:05:43.994
2 -	2:15.864		6.813	71.33	10:07:59.858
3 -	2:10.556	(3)	1.505	74.23	10:10:10.414
4 -	2:11.231		2.180	73.84	10:12:21.645
5 -	2:10.665		1.614	74.16	10:14:32.310
6 -	***2:09.051***	**(1)**		***75.09***	***10:16:41.361***
7 -	2:09.984	(2)	0.933	74.55	10:18:51.345

DIFF = Difference To Personal Best Lap

P20 110 Tim LOOKER

LAP	LAP TIME		DIFF	MPH	TIME OF DAY
1 -	2:30.786		21.614	64.27	10:05:49.834
2 -	2:11.598	(3)	2.426	73.64	10:08:01.432
3 -	2:10.858	(2)	1.686	74.05	10:10:12.290
4 -	***2:09.172***	**(1)**		***75.02***	***10:12:21.462***
5 -	2:37.364	**P**	28.192	61.58	10:14:58.826

P21 57 Roy DEWHURST

LAP	LAP TIME		DIFF	MPH	TIME OF DAY
1 -	2:24.867	(2)	14.017	66.89	10:05:30.064
2 -	***2:10.850***	**(1)**		***74.06***	***10:07:40.914***
3 -	2:19.356	**P**	8.506	69.54	10:10:00.270

P22 13 Alex FURNISS

LAP	LAP TIME		DIFF	MPH	TIME OF DAY
1 -	2:26.300		15.404	66.24	10:05:40.559
2 -	2:16.031	(3)	5.135	71.24	10:07:56.590
3 -	2:12.973	(2)	2.077	72.88	10:10:09.563
4 -	***2:10.896***	**(1)**		***74.03***	***10:12:20.459***
5 -	2:20.090	**P**	9.194	69.17	10:14:40.549

P23 52 Gary JARMAN

LAP	LAP TIME		DIFF	MPH	TIME OF DAY
1 -	2:29.267		18.143	64.92	10:05:33.291
2 -	2:19.463		8.339	69.49	10:07:52.754
3 -	2:21.402		10.278	68.53	10:10:14.156
4 -	2:15.020	(3)	3.896	71.77	10:12:29.176
5 -	2:12.394	(2)	1.270	73.20	10:14:41.570
6 -	***2:11.124***	**(1)**		***73.90***	***10:16:52.694***

P24 4 Nigel FRANKLIN

LAP	LAP TIME		DIFF	MPH	TIME OF DAY
1 -	2:23.114		10.192	67.71	10:05:35.625
2 -	2:16.071		3.149	71.22	10:07:51.696
3 -	2:15.019		2.097	71.77	10:10:06.715
4 -	***2:12.922***	**(1)**		***72.90***	***10:12:19.637***
5 -	2:13.932	(3)	1.010	72.35	10:14:33.569
6 -	2:13.311	(2)	0.389	72.69	10:16:46.880

P25 86 Mathew SCOTT

LAP	LAP TIME		DIFF	MPH	TIME OF DAY
1 -	2:29.355		16.115	64.88	10:05:44.622
2 -	2:16.718		3.478	70.88	10:08:01.340
3 -	***2:13.240***	**(1)**		***72.73***	***10:10:14.580***
4 -	2:15.011	(3)	1.771	71.78	10:12:29.591
5 -	2:14.994	(2)	1.754	71.79	10:14:44.585
6 -	2:25.556		12.316	66.58	10:17:10.141

P26 63 Dan HARDY

LAP	LAP TIME		DIFF	MPH	TIME OF DAY
1 -	2:33.317		19.884	63.21	10:05:51.063
2 -	2:13.535	(2)	0.102	72.57	10:08:04.598
3 -	2:21.130		7.697	68.66	10:10:25.728
4 -	2:14.499	(3)	1.066	72.05	10:12:40.227
5 -	***2:13.433***	**(1)**		***72.63***	***10:14:53.660***
6 -	2:14.878		1.445	71.85	10:17:08.538

Weather / Track : Cloudy / Dry

Oulton Park International
Circuit Length = 2.6920 miles
Start: 10:02 Flag 10:16 End: 10:19

BMCRC - MRO Championships 2014 - Rnd 4 @ Oulton Park

EDIasia Formula 400 inc Sub 64 & Rookies

QUALIFYING - LAP ANALYSIS

DIFF = Difference To Personal Best Lap

P27 21 Alan WATSON

LAP	LAP TIME		DIFF	MPH	TIME OF DAY
1 -	2:28.420	(3)	12.038	65.29	10:05:32.738
2 -	***2:16.382***	**(1)**		***71.05***	***10:07:49.120***
3 -	2:18.928	(2)	2.546	69.75	10:10:08.048
4 -	2:36.294	**P**	19.912	62.00	10:12:44.342

P28 88 Mark THOMPSON

LAP	LAP TIME		DIFF	MPH	TIME OF DAY
1 -	2:30.284		13.197	64.48	10:05:35.213
2 -	2:26.019		8.932	66.37	10:08:01.232
3 -	2:23.016		5.929	67.76	10:10:24.248
4 -	2:20.192	(2)	3.105	69.12	10:12:44.440
5 -	2:20.478	(3)	3.391	68.98	10:15:04.918
6 -	***2:17.087***	**(1)**		***70.69***	***10:17:22.005***

P29 17 Ben BURNAL

LAP	LAP TIME		DIFF	MPH	TIME OF DAY
1 -	2:38.555		21.466	61.12	10:05:53.549
2 -	2:25.175		8.086	66.75	10:08:18.724
3 -	2:23.312		6.223	67.62	10:10:42.036
4 -	2:21.752	(3)	4.663	68.36	10:13:03.788
5 -	2:18.093	(2)	1.004	70.17	10:15:21.881
6 -	***2:17.089***	**(1)**		***70.69***	***10:17:38.970***

P30 93 Monica ISAAC

LAP	LAP TIME		DIFF	MPH	TIME OF DAY
1 -	2:43.249		25.033	59.36	10:06:03.900
2 -	2:22.138		3.922	68.18	10:08:26.038
3 -	***2:18.216***	**(1)**		***70.11***	***10:10:44.254***
4 -	2:19.647	(3)	1.431	69.39	10:13:03.901
5 -	2:19.214	(2)	0.998	69.61	10:15:23.115
6 -	2:25.981	**P**	7.765	66.38	10:17:49.096

P31 25 Grant WALDER

LAP	LAP TIME		DIFF	MPH	TIME OF DAY
1 -	2:34.514		14.766	62.72	10:05:53.461
2 -	2:22.106	(2)	2.358	68.19	10:08:15.567
3 -	2:22.168	(3)	2.420	68.16	10:10:37.735
4 -	***2:19.748***	**(1)**		***69.34***	***10:12:57.483***
5 -	2:30.146	**P**	10.398	64.54	10:15:27.629

P32 90 Mark ELLERAY

LAP	LAP TIME		DIFF	MPH	TIME OF DAY
1 -	2:54.741	(3)	34.958	55.46	10:06:14.498
2 -	***2:19.783***	**(1)**		***69.33***	***10:08:34.281***
3 -	2:21.781	(2)	1.998	68.35	10:10:56.062
4 -	2:37.715	**P**	17.932	61.44	10:13:33.777

P33 24 Harley GODZISZ

LAP	LAP TIME		DIFF	MPH	TIME OF DAY
1 -	2:39.206		17.358	60.87	10:05:51.119
2 -	2:26.944	(3)	5.096	65.95	10:08:18.063
3 -	2:22.834	(2)	0.986	67.85	10:10:40.897
4 -	***2:21.848***	**(1)**		***68.32***	***10:13:02.745***
5 -	2:35.602	**P**	13.754	62.28	10:15:38.347

DIFF = Difference To Personal Best Lap

P34 79 Rebecca SHERIDAN

LAP	LAP TIME		DIFF	MPH	TIME OF DAY
1 -	2:45.012		22.790	58.73	10:06:04.961
2 -	2:28.502		6.280	65.26	10:08:33.463
3 -	2:25.946		3.724	66.40	10:10:59.409
4 -	2:24.234	(3)	2.012	67.19	10:13:23.643
5 -	***2:22.222***	**(1)**		***68.14***	***10:15:45.865***
6 -	2:23.029	(2)	0.807	67.75	10:18:08.894

P35 59 Danielle COOPER

LAP	LAP TIME		DIFF	MPH	TIME OF DAY
1 -	2:43.575		20.467	59.24	10:06:03.792
2 -	2:28.968		5.860	65.05	10:08:32.760
3 -	2:23.770	(2)	0.662	67.40	10:10:56.530
4 -	***2:23.108***	**(1)**		***67.72***	***10:13:19.638***
5 -	2:25.466	(3)	2.358	66.62	10:15:45.104
6 -	2:26.415		3.307	66.19	10:18:11.519

P36 33 Carl JOHNSTONE

LAP	LAP TIME		DIFF	MPH	TIME OF DAY
1 -	2:50.318		26.076	56.90	10:06:07.828
2 -	2:38.247		14.005	61.24	10:08:46.075
3 -	2:27.146	(3)	2.904	65.86	10:11:13.221
4 -	2:27.295		3.053	65.79	10:13:40.516
5 -	***2:24.242***	**(1)**		***67.18***	***10:16:04.758***
6 -	2:24.768	(2)	0.526	66.94	10:18:29.526

P37 16 Andrew WILKINS

LAP	LAP TIME		DIFF	MPH	TIME OF DAY
1 -	2:56.984		32.718	54.75	10:06:17.421
2 -	2:41.664		17.398	59.94	10:08:59.085
3 -	2:42.355		18.089	59.69	10:11:41.440
4 -	2:26.844	(3)	2.578	65.99	10:14:08.284
5 -	2:25.098	(2)	0.832	66.79	10:16:33.382
6 -	***2:24.266***	**(1)**		***67.17***	***10:18:57.648***

P38 58 Steve YOUNG

LAP	LAP TIME		DIFF	MPH	TIME OF DAY
1 -	2:45.208	(3)	18.780	58.66	10:06:03.366
2 -	2:28.641	(2)	2.213	65.19	10:08:32.007
3 -	***2:26.428***	**(1)**		***66.18***	***10:10:58.435***
4 -	2:32.034	**P**	5.606	63.74	10:13:30.469

P39 2 Andrew GILL

LAP	LAP TIME		DIFF	MPH	TIME OF DAY
1 -	***2:33.551***	**(1)**		***63.11***	***10:06:31.718***

Weather / Track : Cloudy / Dry

Oulton Park International
Circuit Length = 2.6920 miles
Start: 10:02 Flag 10:16 End: 10:19

BMCRC - MRO Championships 2014 - Rnd 4 @ Oulton Park

EDIasia Formula 400 inc Sub 64 & Rookies

RACE 6 - GRID

ROW 13	39 2 Andrew GILL 2:33.551	38 58 Steve YOUNG 2:26.428	37 16 Andrew WILKINS 2:24.266
ROW 12	36 33 Carl JOHNSTONE 2:24.242	35 59 Danielle COOPER 2:23.108	34 79 Rebecca SHERIDAN 2:22.222
ROW 11	33 24 Harley GODZISZ 2:21.848	32 90 Mark ELLERAY 2:19.783	31 25 Grant WALDER 2:19.748
ROW 10	30 93 Monica ISAAC 2:18.216	29 17 Ben BURNAL 2:17.089	28 88 Mark THOMPSON 2:17.087
ROW 9	27 21 Alan WATSON 2:16.382	26 63 Dan HARDY 2:13.433	25 86 Mathew SCOTT 2:13.240
ROW 8	24 4 Nigel FRANKLIN 2:12.922	23 52 Gary JARMAN 2:11.124	22 13 Alex FURNISS 2:10.896
ROW 7	21 57 Roy DEWHURST 2:10.850	20 110 Tim LOOKER 2:09.172	19 28 Kurt HODGSON 2:09.051
ROW 6	18 56 Andrew PITT 2:08.506	17 188 Michael STANLEY 2:07.507	16 35 Daniel INGHAM 2:07.506
ROW 5	15 133 Sacha GYTE 2:07.397	14 124 Andy HOUSE 2:05.823	13 7 Pete FISHWICK 2:05.791
ROW 4	12 50 Graham HIGLETT 2:04.514	11 101 Andy DAVIES 2:03.660	10 48 Richie WELSH 2:02.336
ROW 3	9 66 James CASWELL-COX 2:02.162	8 22 Rikki MCGOVERN 2:01.855	7 78 Keith POVAH 2:01.401
ROW 2	6 154 Andy SAUNDERS 2:00.857	5 45 Colin MARTIN 2:00.754	4 43 Steve PALMER 2:00.411
ROW 1	3 170 Peter THORNTON 1:59.756	2 99 Francesco CAVALLI 1:58.160	1 11 Dan RUTH 1:56.396

Pole

Oulton Park International
Circuit Length = 2.6920 miles

These results are provisional until the conclusion of any judicial and technical matters.

Clerk Of Course :		Timekeeper :

Results can be found at www.tsl-timing.com

Printed - 10:21 Saturday, 24 May 2014

TSL SPORTS TIMING
TIMING SOLUTIONS LTD

BMCRC - MRO Championships 2014 - Rnd 4 @ Oulton Park

EDIasia Formula 400 inc Sub 64 & Rookies

RACE 6 - CLASSIFICATION

POS	NO	CL	PIC	NAME	ENTRY	LAPS	TIME	GAP	DIFF	MPH	BEST	ON
1	**45**		1	Colin MARTIN	Kawasaki - David Simon Tuning	**7**	15:30.931			72.87	**2:09.147**	4
2	**154**		2	Andy SAUNDERS	Kawasaki - MSS Performance	**7**	15:38.517	**7.586**	7.586	72.28	**2:11.616**	4
3	**78**	S	1	Keith POVAH	Honda - www.78plate.com	**7**	15:40.386	**9.455**	1.869	72.13	**2:11.366**	4
4	**170**	S	2	Peter THORNTON	Kawasaki - Cadmatic	**7**	15:44.260	**13.329**	3.874	71.84	**2:12.335**	5
5	**11**		3	Dan RUTH	Kawasaki - Richard Ruth	**7**	15:51.962	**21.031**	7.702	71.26	**2:11.267**	6
6	**22**	S	3	Rikki MCGOVERN	Honda - David Simon Tuning	**7**	15:54.741	**23.810**	2.779	71.05	**2:10.494**	5
7	**7**	S	4	Pete FISHWICK	Yamaha -	**7**	15:57.881	**26.950**	3.140	70.82	**2:11.170**	7
8	**48**		4	Richie WELSH	Yamaha - Peter Fleming/Nicola Thompson	**7**	15:58.682	**27.751**	0.801	70.76	**2:11.184**	7
9	**50**	S	5	Graham HIGLETT	Kawasaki - Face to Face Finance	**7**	15:59.160	**28.229**	0.478	70.72	**2:11.065**	7
10	**13**		5	Alex FURNISS	Yamaha -	**7**	16:07.267	**36.336**	8.107	70.13	**2:14.898**	6
11	**57**		6	Roy DEWHURST	Kawasaki - Dawn	**7**	16:20.276	**49.345**	13.009	69.20	**2:17.383**	7
12	**2**		7	Andrew GILL	Kawasaki -	**7**	16:24.016	**53.085**	3.740	68.94	**2:13.070**	7
13	**56**	R	1	Andrew PITT	Kawasaki - DM Data	**7**	16:24.444	**53.513**	0.428	68.91	**2:15.849**	7
14	**35**		8	Daniel INGHAM	Honda - Derek Jones Butchers	**7**	16:27.815	**56.884**	3.371	68.67	**2:17.261**	7
15	**28**	S	6	Kurt HODGSON	Honda -	**7**	16:35.188	**1:04.257**	7.373	68.16	**2:18.755**	6
16	**110**	R	2	Tim LOOKER	Kawasaki -	**7**	16:40.766	**1:09.835**	5.578	67.78	**2:18.904**	6
17	**4**	R	3	Nigel FRANKLIN	Kawasaki -	**7**	16:43.339	**1:12.408**	2.573	67.61	**2:17.850**	6
18	**21**		9	Alan WATSON	Kawasaki - Baker Racing	**7**	16:49.307	**1:18.376**	5.968	67.21	**2:19.528**	6
19	**124**	R	4	Andy HOUSE	Honda -	**7**	16:55.079	**1:24.148**	5.772	66.83	**2:16.872**	7
20	**88**	R	5	Mark THOMPSON	Kawasaki - Flintstones Tyres	**7**	16:56.772	**1:25.841**	1.693	66.72	**2:17.119**	7
21	**86**		10	Mathew SCOTT	Kawasaki -	**7**	16:57.614	**1:26.683**	0.842	66.66	**2:18.647**	7
22	**43**		11	Steve PALMER	Kawasaki - www.moorespeedracing.co.uk	**7**	17:12.960	**1:42.029**	15.346	65.67	**2:24.531**	7
23	**63**		12	Dan HARDY	Kawasaki - Such Design.com	**7**	17:57.559	**2:26.628**	44.599	62.95	**2:30.519**	4
24	**52**		13	Gary JARMAN	Kawasaki -	**6**	15:31.912	**1 Lap**	1 Lap	62.39	**2:26.981**	6
25	**17**		14	Ben BURNAL	Honda -	**6**	15:37.921	**1 Lap**	6.009	61.99	**2:31.163**	4
26	**25**	S	7	Grant WALDER	Kawasaki - Fins M/Cycles	**6**	15:39.895	**1 Lap**	1.974	61.86	**2:30.609**	6
27	**58**		15	Steve YOUNG	Kawasaki - Cadmatic	**6**	15:41.900	**1 Lap**	2.005	61.73	**2:29.304**	5
28	**33**	S	8	Carl JOHNSTONE	Yamaha - EDIasia	**6**	16:02.103	**1 Lap**	20.203	60.43	**2:35.418**	3
29	**24**	R	6	Harley GODZISZ	Honda - Jon Boy Services	**6**	16:14.770	**1 Lap**	12.667	59.65	**2:38.387**	3
30	**16**	R	7	Andrew WILKINS	Honda -	**6**	16:24.285	**1 Lap**	9.515	59.07	**2:31.883**	6
31	**59**	S	9	Danielle COOPER	Kawasaki - ePayMe.co.uk	**6**	16:33.343	**1 Lap**	9.058	58.53	**2:41.204**	4

NOT CLASSIFIED

DNF	**79**	R		Rebecca SHERIDAN	Honda -	**5**	13:06.127	**2 Laps**	1 Lap	61.63	**2:29.185**	5
DNF	**99**			Francesco CAVALLI	Honda - UWTSD	**4**	8:59.023	**3 Laps**	1 Lap	71.91	**2:11.293**	4
DNF	**93**	R		Monica ISAAC	Kawasaki - Fins Motorcycles	**4**	10:38.852	**3 Laps**	1:39.829	60.67	**2:33.796**	3
DNF	**90**			Mark ELLERAY	Yamaha - Abbot Solutions	**3**	9:02.761	**4 Laps**	1 Lap	53.56	**2:50.311**	2
DNF	**66**	S		James CASWELL-COX	Honda - David Simon/Castech Dev.	**2**	4:35.488	**5 Laps**	1 Lap	70.35	**2:13.717**	2

FASTEST LAP

	45		Colin MARTIN	Kawasaki - David Simon Tuning	**4**	2:09.147	75.04 mph	120.76 kph
	22	S	Rikki MCGOVERN	Honda - David Simon Tuning	**5**	2:10.494	74.26 mph	119.51 kph
	56	R	Andrew PITT	Kawasaki - DM Data	**7**	2:15.849	71.33 mph	114.80 kph

Weather / Track : Rain / Wet

These results are provisional until the conclusion of any judicial and technical matters.

Oulton Park International
Circuit Length = 2.6920 miles
Start: 13:44 Flag 13:59 End: 14:02

Clerk Of Course :		Timekeeper :

Results can be found at www.tsl-timing.com

Printed - 14:02 Saturday, 24 May 2014

BMCRC - MRO Championships 2014 - Rnd 4 @ Oulton Park

EDIasia Formula 400 inc Sub 64 & Rookies

RACE 6 - LAP CHART

LAP 1

NO	BEHIND	LAP TIME
45		2:21.325
99	0.124	2:21.449
154	0.163	2:21.488
66	0.446	2:21.771
78	0.958	2:22.283
170	1.407	2:22.732
11	4.628	2:25.953
7	5.051	2:26.376
48	5.221	2:26.546
22	5.601	2:26.926
50	6.484	2:27.809
13	6.501	2:27.826
35	8.617	2:29.942
57	9.077	2:30.402
110	13.118	2:34.443
28	13.324	2:34.649
56	14.644	2:35.969
43	14.797	2:36.122
21	15.930	2:37.255
4	16.496	2:37.821
86	18.077	2:39.402
2	19.998	2:41.323
88	20.794	2:42.119
63	24.964	2:46.289
124	25.063	2:46.388
25	29.354	2:50.679
52	29.392	2:50.717
93	29.805	2:51.130
17	31.136	2:52.461
79	31.317	2:52.642
33	33.651	2:54.976
24	36.598	2:57.923
58	37.383	2:58.708
59	38.308	2:59.633
16	39.514	3:00.839
90	44.369	3:05.694

LAP 2

NO	BEHIND	LAP TIME
45		2:13.314
154	0.125	2:13.276
99	0.616	2:13.806
66	0.849	2:13.717
78	1.217	2:13.573
170	2.197	2:14.104
48	9.507	2:17.600
11	10.052	2:18.738
22	10.224	2:17.937
13	10.802	2:17.615
7	10.981	2:19.244
50	11.487	2:18.317
57	14.967	2:19.204
35	17.718	2:22.415
56	21.589	2:20.259
28	21.861	2:21.851
110	23.588	2:23.784
21	26.960	2:24.344
4	28.313	2:25.131
2	29.750	2:23.066
43	30.785	2:29.302
86	30.977	2:26.214
88	32.419	2:24.939
124	39.037	2:27.288
63	45.859	2:34.209
25	52.496	2:36.456
17	53.464	2:35.642
79	55.056	2:37.053
93	56.583	2:40.092
52	56.637	2:40.559
33	57.902	2:37.565
24	1:04.197	2:40.913
58	1:04.546	2:40.477
59	1:08.823	2:43.829
16	1:09.828	2:43.628
90	1:21.366	2:50.311

LAP 3

NO	BEHIND	LAP TIME
45		2:10.969
154	0.798	2:11.642
99	2.122	2:12.475
78	2.484	2:12.236
170	4.423	2:13.195
48	16.516	2:17.978
11	16.689	2:17.606
13	16.899	2:17.066
22	17.514	2:18.259
7	17.604	2:17.592
50	17.904	2:17.386
57	22.622	2:18.624
35	29.028	2:22.279
56	29.871	2:19.251
28	31.271	2:20.379
110	34.594	2:21.975
21	38.431	2:22.440
2	39.505	2:20.724
4	40.998	2:23.654
43	46.869	2:27.053
86	47.250	2:27.242
88	48.285	2:26.835
124	51.330	2:23.262
63	1:07.568	2:32.678
17	1:16.878	2:34.383
25	1:17.914	2:36.387
79	1:19.173	2:35.086
93	1:19.410	2:33.796
52	1:20.410	2:34.742
33	1:22.351	2:35.418
58	1:24.636	2:31.059
24	1:31.615	2:38.387
59	1:40.208	2:42.354
16	1:46.130	2:47.271

LAP 4

NO	BEHIND	LAP TIME
45		2:09.147
154	3.267	2:11.616
99	4.268	2:11.293
78	4.703	2:11.366
170	7.936	2:12.660
90	1 Lap	3:06.756 **P**
11	21.240	2:13.698
13	23.578	2:15.826
48	24.209	2:16.840
22	24.455	2:16.088
7	24.973	2:16.516
50	25.060	2:16.303
57	32.436	2:18.961
56	38.990	2:18.266
35	39.930	2:20.049
28	42.672	2:20.548
110	46.304	2:20.857
2	48.137	2:17.779
21	50.362	2:21.078
4	52.171	2:20.320
86	1:02.241	2:24.138
88	1:03.093	2:23.955
43	1:03.930	2:26.208
124	1:03.985	2:21.802
63	1:28.940	2:30.519
17	1:38.894	2:31.163
79	1:42.187	2:32.161
52	1:42.758	2:31.495
25	1:43.743	2:34.976
93	1:44.097	2:33.834
58	1:45.966	2:30.477
33	1:52.857	2:39.653
24	2:02.584	2:40.116

LAP 5

NO	BEHIND	LAP TIME
45		2:09.803
59	1 Lap	2:41.204
154	5.297	2:11.833
78	7.094	2:12.194
16	1 Lap	2:42.546
170	10.468	2:12.335
11	23.972	2:12.535
22	25.146	2:10.494
7	29.242	2:14.072
48	29.556	2:15.150
50	30.161	2:14.904
13	30.303	2:16.528
57	40.782	2:18.149
56	46.905	2:17.718
35	48.509	2:18.382
28	52.591	2:19.722
2	52.954	2:14.620
110	57.451	2:20.950
4	1:02.621	2:20.253
21	1:04.442	2:23.883
86	1:13.834	2:21.396
124	1:14.943	2:20.761
88	1:15.108	2:21.818
43	1:19.329	2:25.202
63	1:50.366	2:31.229
52	2:00.373	2:27.418
79	2:01.569	2:29.185
17	2:01.746	2:32.655
25	2:04.728	2:30.788
58	2:05.467	2:29.304

LAP 6

NO	BEHIND	LAP TIME
45		2:11.457
154	6.720	2:12.880
33	1 Lap	2:37.079
78	9.527	2:13.890
170	13.347	2:14.336
24	1 Lap	2:38.687
11	23.782	2:11.267
22	24.702	2:11.013
7	30.696	2:12.911
48	31.483	2:13.384
50	32.080	2:13.376
59	1 Lap	2:41.700
13	33.744	2:14.898
16	1 Lap	2:38.118
57	46.878	2:17.553
56	52.580	2:17.132
35	54.539	2:17.487
2	54.931	2:13.434
28	59.889	2:18.755
110	1:04.898	2:18.904
4	1:09.014	2:17.850
21	1:12.513	2:19.528
124	1:22.192	2:18.706
86	1:22.952	2:20.575
88	1:23.638	2:19.987
43	1:32.414	2:24.542
63	2:09.964	2:31.055

LAP 7

NO	BEHIND	LAP TIME
45		2:14.916
52	1 Lap	2:26.981
17	1 Lap	2:31.617
154	7.586	2:15.782
25	1 Lap	2:30.609
78	9.455	2:14.844
58	1 Lap	2:31.875
170	13.329	2:14.898
11	21.031	2:12.165
22	23.810	2:14.024
7	26.950	2:11.170
48	27.751	2:11.184
50	28.229	2:11.065
33	1 Lap	2:37.412
13	36.336	2:17.508
24	1 Lap	2:38.744
57	49.345	2:17.383
2	53.085	2:13.070
16	1 Lap	2:31.883
56	53.513	2:15.849
35	56.884	2:17.261
59	1 Lap	2:44.623
28	1:04.257	2:19.284
110	1:09.835	2:19.853
4	1:12.408	2:18.310
21	1:18.376	2:20.779
124	1:24.148	2:16.872
88	1:25.841	2:17.119
86	1:26.683	2:18.647
43	1:42.029	2:24.531
63	2:26.628	2:31.580

Weather / Track : Rain / Wet

Oulton Park International
Circuit Length = 2.6920 miles
Start: 13:44 Flag 13:59 End: 14:02

Results can be found at www.tsl-timing.com

Printed - 14:04 Saturday, 24 May 2014

BMCRC - MRO Championships 2014 - Rnd 4 @ Oulton Park

EDIasia Formula 400 inc Sub 64 & Rookies

RACE 6 - LAP ANALYSIS

DIFF = Difference To Personal Best Lap

P1 45 Colin MARTIN

LAP	LAP TIME		DIFF	MPH	TIME OF DAY
1 -	2:21.325		12.178	68.57	13:46:40.253
2 -	2:13.314		4.167	72.69	13:48:53.567
3 -	2:10.969	(3)	1.822	73.99	13:51:04.536
4 -	***2:09.147***	**(1)**		***75.04***	***13:53:13.683***
5 -	2:09.803	(2)	0.656	74.66	13:55:23.486
6 -	2:11.457		2.310	73.72	13:57:34.943
7 -	2:14.916		5.769	71.83	13:59:49.859

P2 154 Andy SAUNDERS

LAP	LAP TIME		DIFF	MPH	TIME OF DAY
1 -	2:21.488		9.872	68.49	13:46:40.416
2 -	2:13.276		1.660	72.71	13:48:53.692
3 -	2:11.642	(2)	0.026	73.61	13:51:05.334
4 -	***2:11.616***	**(1)**		***73.63***	***13:53:16.950***
5 -	2:11.833	(3)	0.217	73.51	13:55:28.783
6 -	2:12.880		1.264	72.93	13:57:41.663
7 -	2:15.782		4.166	71.37	13:59:57.445

P3 78 Keith POVAH

LAP	LAP TIME		DIFF	MPH	TIME OF DAY
1 -	2:22.283		10.917	68.11	13:46:41.211
2 -	2:13.573		2.207	72.55	13:48:54.784
3 -	2:12.236	(3)	0.870	73.28	13:51:07.020
4 -	***2:11.366***	**(1)**		***73.77***	***13:53:18.386***
5 -	2:12.194	(2)	0.828	73.31	13:55:30.580
6 -	2:13.890		2.524	72.38	13:57:44.470
7 -	2:14.844		3.478	71.87	13:59:59.314

P4 170 Peter THORNTON

LAP	LAP TIME		DIFF	MPH	TIME OF DAY
1 -	2:22.732		10.397	67.89	13:46:41.660
2 -	2:14.104		1.769	72.26	13:48:55.764
3 -	2:13.195	(3)	0.860	72.76	13:51:08.959
4 -	2:12.660	(2)	0.325	73.05	13:53:21.619
5 -	***2:12.335***	**(1)**		***73.23***	***13:55:33.954***
6 -	2:14.336		2.001	72.14	13:57:48.290
7 -	2:14.898		2.563	71.84	14:00:03.188

P5 11 Dan RUTH

LAP	LAP TIME		DIFF	MPH	TIME OF DAY
1 -	2:25.953		14.686	66.40	13:46:44.881
2 -	2:18.738		7.471	69.85	13:49:03.619
3 -	2:17.606		6.339	70.42	13:51:21.225
4 -	2:13.698		2.431	72.48	13:53:34.923
5 -	2:12.535	(3)	1.268	73.12	13:55:47.458
6 -	***2:11.267***	**(1)**		***73.82***	***13:57:58.725***
7 -	2:12.165	(2)	0.898	73.32	14:00:10.890

P6 22 Rikki MCGOVERN

LAP	LAP TIME		DIFF	MPH	TIME OF DAY
1 -	2:26.926		16.432	65.96	13:46:45.854
2 -	2:17.937		7.443	70.25	13:49:03.791
3 -	2:18.259		7.765	70.09	13:51:22.050
4 -	2:16.088		5.594	71.21	13:53:38.138
5 -	***2:10.494***	**(1)**		***74.26***	***13:55:48.632***
6 -	2:11.013	(2)	0.519	73.97	13:57:59.645
7 -	2:14.024	(3)	3.530	72.31	14:00:13.669

DIFF = Difference To Personal Best Lap

P7 7 Pete FISHWICK

LAP	LAP TIME		DIFF	MPH	TIME OF DAY
1 -	2:26.376		15.206	66.20	13:46:45.304
2 -	2:19.244		8.074	69.59	13:49:04.548
3 -	2:17.592		6.422	70.43	13:51:22.140
4 -	2:16.516		5.346	70.99	13:53:38.656
5 -	2:14.072	(3)	2.902	72.28	13:55:52.728
6 -	2:12.911	(2)	1.741	72.91	13:58:05.639
7 -	***2:11.170***	**(1)**		***73.88***	***14:00:16.809***

P8 48 Richie WELSH

LAP	LAP TIME		DIFF	MPH	TIME OF DAY
1 -	2:26.546		15.362	66.13	13:46:45.474
2 -	2:17.600		6.416	70.43	13:49:03.074
3 -	2:17.978		6.794	70.23	13:51:21.052
4 -	2:16.840		5.656	70.82	13:53:37.892
5 -	2:15.150	(3)	3.966	71.70	13:55:53.042
6 -	2:13.384	(2)	2.200	72.65	13:58:06.426
7 -	***2:11.184***	**(1)**		***73.87***	***14:00:17.610***

P9 50 Graham HIGLETT

LAP	LAP TIME		DIFF	MPH	TIME OF DAY
1 -	2:27.809		16.744	65.56	13:46:46.737
2 -	2:18.317		7.252	70.06	13:49:05.054
3 -	2:17.386		6.321	70.54	13:51:22.440
4 -	2:16.303		5.238	71.10	13:53:38.743
5 -	2:14.904	(3)	3.839	71.83	13:55:53.647
6 -	2:13.376	(2)	2.311	72.66	13:58:07.023
7 -	***2:11.065***	**(1)**		***73.94***	***14:00:18.088***

P10 13 Alex FURNISS

LAP	LAP TIME		DIFF	MPH	TIME OF DAY
1 -	2:27.826		12.928	65.55	13:46:46.754
2 -	2:17.615		2.717	70.42	13:49:04.369
3 -	2:17.066		2.168	70.70	13:51:21.435
4 -	2:15.826	(2)	0.928	71.35	13:53:37.261
5 -	2:16.528	(3)	1.630	70.98	13:55:53.789
6 -	***2:14.898***	**(1)**		***71.84***	***13:58:08.687***
7 -	2:17.508		2.610	70.47	14:00:26.195

P11 57 Roy DEWHURST

LAP	LAP TIME		DIFF	MPH	TIME OF DAY
1 -	2:30.402		13.019	64.43	13:46:49.330
2 -	2:19.204		1.821	69.61	13:49:08.534
3 -	2:18.624		1.241	69.91	13:51:27.158
4 -	2:18.961		1.578	69.74	13:53:46.119
5 -	2:18.149	(3)	0.766	70.15	13:56:04.268
6 -	2:17.553	(2)	0.170	70.45	13:58:21.821
7 -	***2:17.383***	**(1)**		***70.54***	***14:00:39.204***

P12 2 Andrew GILL

LAP	LAP TIME		DIFF	MPH	TIME OF DAY
1 -	2:41.323		28.253	60.07	13:47:00.251
2 -	2:23.066		9.996	67.74	13:49:23.317
3 -	2:20.724		7.654	68.86	13:51:44.041
4 -	2:17.779		4.709	70.33	13:54:01.820
5 -	2:14.620	(3)	1.550	71.99	13:56:16.440
6 -	2:13.434	(2)	0.364	72.62	13:58:29.874

Weather / Track : Rain / Wet

Oulton Park International
Circuit Length = 2.6920 miles
Start: 13:44 Flag 13:59 End: 14:02

BMCRC - MRO Championships 2014 - Rnd 4 @ Oulton Park

EDIasia Formula 400 inc Sub 64 & Rookies

RACE 6 - LAP ANALYSIS

DIFF = Difference To Personal Best Lap

7 -	***2:13.070***	**(1)**		***72.82***	***14:00:42.944***

P13 56 Andrew PITT

LAP	LAP TIME		DIFF	MPH	TIME OF DAY
1 -	2:35.969		20.120	62.13	13:46:54.897
2 -	2:20.259		4.410	69.09	13:49:15.156
3 -	2:19.251		3.402	69.59	13:51:34.407
4 -	2:18.266		2.417	70.09	13:53:52.673
5 -	2:17.718	**(3)**	1.869	70.37	13:56:10.391
6 -	2:17.132	**(2)**	1.283	70.67	13:58:27.523
7 -	***2:15.849***	**(1)**		***71.33***	***14:00:43.372***

P14 35 Daniel INGHAM

LAP	LAP TIME		DIFF	MPH	TIME OF DAY
1 -	2:29.942		12.681	64.63	13:46:48.870
2 -	2:22.415		5.154	68.04	13:49:11.285
3 -	2:22.279		5.018	68.11	13:51:33.564
4 -	2:20.049		2.788	69.19	13:53:53.613
5 -	2:18.382	**(3)**	1.121	70.03	13:56:11.995
6 -	2:17.487	**(2)**	0.226	70.48	13:58:29.482
7 -	***2:17.261***	**(1)**		***70.60***	***14:00:46.743***

P15 28 Kurt HODGSON

LAP	LAP TIME		DIFF	MPH	TIME OF DAY
1 -	2:34.649		15.894	62.66	13:46:53.577
2 -	2:21.851		3.096	68.32	13:49:15.428
3 -	2:20.379		1.624	69.03	13:51:35.807
4 -	2:20.548		1.793	68.95	13:53:56.355
5 -	2:19.722	**(3)**	0.967	69.36	13:56:16.077
6 -	***2:18.755***	**(1)**		***69.84***	***13:58:34.832***
7 -	2:19.284	**(2)**	0.529	69.57	14:00:54.116

P16 110 Tim LOOKER

LAP	LAP TIME		DIFF	MPH	TIME OF DAY
1 -	2:34.443		15.539	62.74	13:46:53.371
2 -	2:23.784		4.880	67.40	13:49:17.155
3 -	2:21.975		3.071	68.26	13:51:39.130
4 -	2:20.857	**(3)**	1.953	68.80	13:53:59.987
5 -	2:20.950		2.046	68.75	13:56:20.937
6 -	***2:18.904***	**(1)**		***69.76***	***13:58:39.841***
7 -	2:19.853	**(2)**	0.949	69.29	14:00:59.694

P17 4 Nigel FRANKLIN

LAP	LAP TIME		DIFF	MPH	TIME OF DAY
1 -	2:37.821		19.971	61.40	13:46:56.749
2 -	2:25.131		7.281	66.77	13:49:21.880
3 -	2:23.654		5.804	67.46	13:51:45.534
4 -	2:20.320		2.470	69.06	13:54:05.854
5 -	2:20.253	**(3)**	2.403	69.09	13:56:26.107
6 -	***2:17.850***	**(1)**		***70.30***	***13:58:43.957***
7 -	2:18.310	**(2)**	0.460	70.06	14:01:02.267

P18 21 Alan WATSON

LAP	LAP TIME		DIFF	MPH	TIME OF DAY
1 -	2:37.255		17.727	61.62	13:46:56.183
2 -	2:24.344		4.816	67.14	13:49:20.527
3 -	2:22.440		2.912	68.03	13:51:42.967
4 -	2:21.078	**(3)**	1.550	68.69	13:54:04.045
5 -	2:23.883		4.355	67.35	13:56:27.928

DIFF = Difference To Personal Best Lap

6 -	***2:19.528***	**(1)**		***69.45***	***13:58:47.456***
7 -	2:20.779	**(2)**	1.251	68.84	14:01:08.235

P19 124 Andy HOUSE

LAP	LAP TIME		DIFF	MPH	TIME OF DAY
1 -	2:46.388		29.516	58.24	13:47:05.316
2 -	2:27.288		10.416	65.79	13:49:32.604
3 -	2:23.262		6.390	67.64	13:51:55.866
4 -	2:21.802		4.930	68.34	13:54:17.668
5 -	2:20.761	**(3)**	3.889	68.84	13:56:38.429
6 -	2:18.706	**(2)**	1.834	69.86	13:58:57.135
7 -	***2:16.872***	**(1)**		***70.80***	***14:01:14.007***

P20 88 Mark THOMPSON

LAP	LAP TIME		DIFF	MPH	TIME OF DAY
1 -	2:42.119		25.000	59.77	13:47:01.047
2 -	2:24.939		7.820	66.86	13:49:25.986
3 -	2:26.835		9.716	66.00	13:51:52.821
4 -	2:23.955		6.836	67.32	13:54:16.776
5 -	2:21.818	**(3)**	4.699	68.33	13:56:38.594
6 -	2:19.987	**(2)**	2.868	69.23	13:58:58.581
7 -	***2:17.119***	**(1)**		***70.67***	***14:01:15.700***

P21 86 Mathew SCOTT

LAP	LAP TIME		DIFF	MPH	TIME OF DAY
1 -	2:39.402		20.755	60.79	13:46:58.330
2 -	2:26.214		7.567	66.28	13:49:24.544
3 -	2:27.242		8.595	65.81	13:51:51.786
4 -	2:24.138		5.491	67.23	13:54:15.924
5 -	2:21.396	**(3)**	2.749	68.54	13:56:37.320
6 -	2:20.575	**(2)**	1.928	68.94	13:58:57.895
7 -	***2:18.647***	**(1)**		***69.89***	***14:01:16.542***

P22 43 Steve PALMER

LAP	LAP TIME		DIFF	MPH	TIME OF DAY
1 -	2:36.122		11.591	62.07	13:46:55.050
2 -	2:29.302		4.771	64.91	13:49:24.352
3 -	2:27.053		2.522	65.90	13:51:51.405
4 -	2:26.208		1.677	66.28	13:54:17.613
5 -	2:25.202	**(3)**	0.671	66.74	13:56:42.815
6 -	2:24.542	**(2)**	0.011	67.04	13:59:07.357
7 -	***2:24.531***	**(1)**		***67.05***	***14:01:31.888***

P23 63 Dan HARDY

LAP	LAP TIME		DIFF	MPH	TIME OF DAY
1 -	2:46.289		15.770	58.27	13:47:05.217
2 -	2:34.209		3.690	62.84	13:49:39.426
3 -	2:32.678		2.159	63.47	13:52:12.104
4 -	***2:30.519***	**(1)**		***64.38***	***13:54:42.623***
5 -	2:31.229	**(3)**	0.710	64.08	13:57:13.852
6 -	2:31.055	**(2)**	0.536	64.15	13:59:44.907
7 -	2:31.580		1.061	63.93	14:02:16.487

P24 52 Gary JARMAN

LAP	LAP TIME		DIFF	MPH	TIME OF DAY
1 -	2:50.717		23.736	56.76	13:47:09.645
2 -	2:40.559		13.578	60.35	13:49:50.204
3 -	2:34.742		7.761	62.62	13:52:24.946
4 -	2:31.495	**(3)**	4.514	63.97	13:54:56.441

Weather / Track : Rain / Wet

Oulton Park International
Circuit Length = 2.6920 miles
Start: 13:44 Flag 13:59 End: 14:02

BMCRC - MRO Championships 2014 - Rnd 4 @ Oulton Park

EDIasia Formula 400 inc Sub 64 & Rookies

RACE 6 - LAP ANALYSIS

DIFF = Difference To Personal Best Lap

5 -	2:27.418 **(2)**	0.437	65.74	13:57:23.859
6 -	***2:26.981*** **(1)**		***65.93***	***13:59:50.840***

P25 17 Ben BURNAL

LAP	LAP TIME	DIFF	MPH	TIME OF DAY
1 -	2:52.461	21.298	56.19	13:47:11.389
2 -	2:35.642	4.479	62.26	13:49:47.031
3 -	2:34.383	3.220	62.77	13:52:21.414
4 -	***2:31.163*** **(1)**		***64.11***	***13:54:52.577***
5 -	2:32.655 **(3)**	1.492	63.48	13:57:25.232
6 -	2:31.617 **(2)**	0.454	63.91	13:59:56.849

P26 25 Grant WALDER

LAP	LAP TIME	DIFF	MPH	TIME OF DAY
1 -	2:50.679	20.070	56.78	13:47:09.607
2 -	2:36.456	5.847	61.94	13:49:46.063
3 -	2:36.387	5.778	61.97	13:52:22.450
4 -	2:34.976 **(3)**	4.367	62.53	13:54:57.426
5 -	2:30.788 **(2)**	0.179	64.27	13:57:28.214
6 -	***2:30.609*** **(1)**		***64.34***	***13:59:58.823***

P27 58 Steve YOUNG

LAP	LAP TIME	DIFF	MPH	TIME OF DAY
1 -	2:58.708	29.404	54.22	13:47:17.636
2 -	2:40.477	11.173	60.39	13:49:58.113
3 -	2:31.059 **(3)**	1.755	64.15	13:52:29.172
4 -	2:30.477 **(2)**	1.173	64.40	13:54:59.649
5 -	***2:29.304*** **(1)**		***64.90***	***13:57:28.953***
6 -	2:31.875	2.571	63.81	14:00:00.828

P28 33 Carl JOHNSTONE

LAP	LAP TIME	DIFF	MPH	TIME OF DAY
1 -	2:54.976	19.558	55.38	13:47:13.904
2 -	2:37.565	2.147	61.50	13:49:51.469
3 -	***2:35.418*** **(1)**		***62.35***	***13:52:26.887***
4 -	2:39.653	4.235	60.70	13:55:06.540
5 -	2:37.079 **(2)**	1.661	61.69	13:57:43.619
6 -	2:37.412 **(3)**	1.994	61.56	14:00:21.031

P29 24 Harley GODZISZ

LAP	LAP TIME	DIFF	MPH	TIME OF DAY
1 -	2:57.923	19.536	54.46	13:47:16.851
2 -	2:40.913	2.526	60.22	13:49:57.764
3 -	***2:38.387*** **(1)**		***61.18***	***13:52:36.151***
4 -	2:40.116	1.729	60.52	13:55:16.267
5 -	2:38.687 **(2)**	0.300	61.07	13:57:54.954
6 -	2:38.744 **(3)**	0.357	61.04	14:00:33.698

P30 16 Andrew WILKINS

LAP	LAP TIME	DIFF	MPH	TIME OF DAY
1 -	3:00.839	28.956	53.59	13:47:19.767
2 -	2:43.628	11.745	59.22	13:50:03.395
3 -	2:47.271	15.388	57.93	13:52:50.666
4 -	2:42.546 **(3)**	10.663	59.62	13:55:33.212
5 -	2:38.118 **(2)**	6.235	61.29	13:58:11.330
6 -	***2:31.883*** **(1)**		***63.80***	***14:00:43.213***

DIFF = Difference To Personal Best Lap

P31 59 Danielle COOPER

LAP	LAP TIME	DIFF	MPH	TIME OF DAY
1 -	2:59.633	18.429	53.95	13:47:18.561
2 -	2:43.829	2.625	59.15	13:50:02.390
3 -	2:42.354 **(3)**	1.150	59.69	13:52:44.744
4 -	***2:41.204*** **(1)**		***60.11***	***13:55:25.948***
5 -	2:41.700 **(2)**	0.496	59.93	13:58:07.648
6 -	2:44.623	3.419	58.86	14:00:52.271

P32 79 Rebecca SHERIDAN

LAP	LAP TIME	DIFF	MPH	TIME OF DAY
1 -	2:52.642	23.457	56.13	13:47:11.570
2 -	2:37.053	7.868	61.70	13:49:48.623
3 -	2:35.086 **(3)**	5.901	62.48	13:52:23.709
4 -	2:32.161 **(2)**	2.976	63.69	13:54:55.870
5 -	***2:29.185*** **(1)**		***64.96***	***13:57:25.055***

P33 99 Francesco CAVALLI

LAP	LAP TIME	DIFF	MPH	TIME OF DAY
1 -	2:21.449	10.156	68.51	13:46:40.377
2 -	2:13.806 **(3)**	2.513	72.42	13:48:54.183
3 -	2:12.475 **(2)**	1.182	73.15	13:51:06.658
4 -	***2:11.293*** **(1)**		***73.81***	***13:53:17.951***

P34 93 Monica ISAAC

LAP	LAP TIME	DIFF	MPH	TIME OF DAY
1 -	2:51.130	17.334	56.63	13:47:10.058
2 -	2:40.092 **(3)**	6.296	60.53	13:49:50.150
3 -	***2:33.796*** **(1)**		***63.01***	***13:52:23.946***
4 -	2:33.834 **(2)**	0.038	62.99	13:54:57.780

P35 90 Mark ELLERAY

LAP	LAP TIME	DIFF	MPH	TIME OF DAY
1 -	3:05.694 **(2)**	15.383	52.18	13:47:24.622
2 -	***2:50.311*** **(1)**		***56.90***	***13:50:14.933***
3 -	3:06.756 **P**	16.445	51.89	13:53:21.689

P36 66 James CASWELL-COX

LAP	LAP TIME	DIFF	MPH	TIME OF DAY
1 -	2:21.771 **(2)**	8.054	68.35	13:46:40.699
2 -	***2:13.717*** **(1)**		***72.47***	***13:48:54.416***

Weather / Track : Rain / Wet

Oulton Park International
Circuit Length = 2.6920 miles
Start: 13:44 Flag 13:59 End: 14:02

BMCRC - MRO Championships 2014 - Rnd 4 @ Oulton Park

EDIasia Formula 400 inc Sub 64 & Rookies

RACE 14 - GRID



Oulton Park International
Circuit Length = 2.6920 miles

These results are provisional until the conclusion of any judicial and technical matters.

Clerk Of Course :		Timekeeper :

Results can be found at www.tsl-timing.com

Printed - 14:05 Saturday, 24 May 2014

BMCRC - MRO Championships 2014 - Rnd 4 @ Oulton Park

EDIasia Formula 400 inc Sub 64 & Rookies

RACE 6 - CLASSIFICATION

POS	NO	CL	PIC	NAME	ENTRY	LAPS	TIME	GAP	DIFF	MPH	BEST	ON
1	**48**		1	Richie WELSH	Yamaha - Peter Fleming/Nicola Thompson	**8**	15:08.720			85.31	**1:52.113**	7
2	**11**		2	Dan RUTH	Kawasaki - Richard Ruth	**8**	15:08.894	**0.174**	0.174	85.30	**1:52.039**	8
3	**45**		3	Colin MARTIN	Kawasaki - David Simon Tuning	**8**	15:12.324	**3.604**	3.430	84.98	**1:52.127**	5
4	**43**		4	Steve PALMER	Kawasaki - www.moorespeedracing.co.uk	**8**	15:25.118	**16.398**	12.794	83.80	**1:53.124**	4
5	**154**		5	Andy SAUNDERS	Kawasaki - MSS Performance	**8**	15:28.535	**19.815**	3.417	83.49	**1:54.368**	2
6	**99**		6	Francesco CAVALLI	Honda - UWTSD	**8**	15:28.543	**19.823**	0.008	83.49	**1:54.484**	3
7	**36**	S	1	Joe MUNCEY	Kawasaki -	**8**	15:35.219	**26.499**	6.676	82.90	**1:53.848**	8
8	**50**	S	2	Graham HIGLETT	Kawasaki - Face to Face Finance	**8**	15:37.408	**28.688**	2.189	82.70	**1:55.694**	3
9	**78**	S	3	Keith POVAH	Honda - www.78plate.com	**8**	15:38.728	**30.008**	1.320	82.59	**1:55.667**	6
10	**22**	S	4	Rikki MCGOVERN	Honda - David Simon Tuning	**8**	15:40.050	**31.330**	1.322	82.47	**1:56.171**	4
11	**35**		7	Daniel INGHAM	Honda - Derek Jones Butchers	**8**	15:47.996	**39.276**	7.946	81.78	**1:55.411**	7
12	**66**	S	5	James CASWELL-COX	Honda - David Simon/Castech Dev.	**8**	15:51.451	**42.731**	3.455	81.48	**1:56.942**	6
13	**86**		8	Mathew SCOTT	Kawasaki -	**8**	15:51.524	**42.804**	0.073	81.48	**1:56.724**	7
14	**170**	S	6	Peter THORNTON	Kawasaki - Cadmatic	**8**	15:57.471	**48.751**	5.947	80.97	**1:58.192**	4
15	**21**		9	Alan WATSON	Kawasaki - Baker Racing	**7**	13:43.054	**1 Lap**	1 Lap	82.42	**1:55.293**	6
16	**13**		10	Alex FURNISS	Yamaha -	**7**	14:18.823	**1 Lap**	35.769	78.99	**1:59.717**	2
17	**88**	R	1	Mark THOMPSON	Kawasaki - Flintstones Tyres	**7**	14:19.023	**1 Lap**	0.200	78.97	**2:00.351**	2
18	**4**	R	2	Nigel FRANKLIN	Kawasaki -	**7**	14:28.919	**1 Lap**	9.896	78.07	**2:01.036**	7
19	**124**	R	3	Andy HOUSE	Honda -	**7**	14:29.362	**1 Lap**	0.443	78.03	**2:01.105**	7
20	**33**	S	7	Carl JOHNSTONE	Yamaha - EDIasia	**7**	14:30.806	**1 Lap**	1.444	77.90	**2:00.927**	7
21	**63**		11	Dan HARDY	Kawasaki - Such Design.com	**7**	14:30.892	**1 Lap**	0.086	77.89	**2:02.006**	7
22	**110**	R	4	Tim LOOKER	Kawasaki -	**7**	14:37.854	**1 Lap**	6.962	77.27	**2:02.769**	3
23	**28**	S	8	Kurt HODGSON	Honda -	**7**	14:38.320	**1 Lap**	0.466	77.23	**2:03.410**	7
24	**58**		12	Steve YOUNG	Kawasaki - Cadmatic	**7**	14:44.588	**1 Lap**	6.268	76.69	**2:02.450**	6
25	**25**	S	9	Grant WALDER	Kawasaki - Fins M/Cycles	**7**	14:56.236	**1 Lap**	11.648	75.69	**2:05.754**	2
26	**188**	R	5	Michael STANLEY	Yamaha -	**7**	15:14.833	**1 Lap**	18.597	74.15	**2:08.516**	2
27	**17**		13	Ben BURNAL	Honda -	**7**	15:15.500	**1 Lap**	0.667	74.10	**2:07.754**	5
28	**24**	R	6	Harley GODZISZ	Honda - Jon Boy Services	**7**	15:15.802	**1 Lap**	0.302	74.07	**2:08.200**	2
29	**93**	R	7	Monica ISAAC	Kawasaki - Fins Motorcycles	**7**	15:46.621	**1 Lap**	30.819	71.66	**2:12.372**	6
30	**59**	S	10	Danielle COOPER	Kawasaki - ePayMe.co.uk	**7**	16:04.698	**1 Lap**	18.077	70.32	**2:16.172**	7
					NOT CLASSIFIED							
DNF	**56**	R		Andrew PITT	Kawasaki - DM Data	**7**	14:18.901	**1 Lap**		78.98	**2:01.044**	7
DNF	**16**	R		Andrew WILKINS	Honda -	**5**	10:40.584	**3 Laps**	2 Laps	75.64	**2:04.697**	3
DNF	**2**			Andrew GILL	Kawasaki -	**4**	7:58.163	**4 Laps**	1 Lap	81.07	**1:56.424**	4
DNF	**52**			Gary JARMAN	Kawasaki -	**3**	6:25.928	**5 Laps**	1 Lap	75.33	**2:04.880**	3
DNF	**57**			Roy DEWHURST	Kawasaki - Dawn	**2**	4:06.748	**6 Laps**	1 Lap	78.55	**1:59.579**	2
DNF	**133**	R		Sacha GYTE	Yamaha -	**2**	4:54.728	**6 Laps**	47.980	65.76	**2:22.166**	1
DNF	**101**	S		Andy DAVIES	Yamaha - Gibson	**2**	5:12.712	**6 Laps**	17.984	61.98	**2:32.453**	1
					FASTEST LAP							
	11			Dan RUTH	Kawasaki - Richard Ruth	**8**	1:52.039		86.49 mph		139.20 kph	
	36	S		Joe MUNCEY	Kawasaki -	**8**	1:53.848		85.12 mph		136.99 kph	
	88	R		Mark THOMPSON	Kawasaki - Flintstones Tyres	**2**	2:00.351		80.52 mph		129.59 kph	

Weather / Track : Cloudy / Dry

These results are provisional until the conclusion of any judicial and technical matters.

Oulton Park International
Circuit Length = 2.6920 miles
Start: 12:19 Flag 12:35 End: 12:36

Clerk Of Course :		Timekeeper :

Results can be found at www.tsl-timing.com

Printed - 12:41 Monday, 26 May 2014

TSL SPORTS TIMING
TIMING SOLUTIONS LTD

BMCRC - MRO Championships 2014 - Rnd 4 @ Oulton Park

EDIasia Formula 400 inc Sub 64 & Rookies

RACE 6 - LAP CHART

LAP 1

NO	BEHIND	LAP TIME
45		1:58.622
11	0.347	1:58.969
48	0.615	1:59.237
154	0.938	1:59.560
78	3.287	2:01.909
22	3.519	2:02.141
170	4.608	2:03.230
99	4.784	2:03.406
35	5.503	2:04.125
50	5.550	2:04.172
2	6.440	2:05.062
43	6.865	2:05.487
21	7.047	2:05.669
57	8.547	2:07.169
13	8.875	2:07.497
66	9.697	2:08.319
36	9.917	2:08.539
86	10.048	2:08.670
56	10.936	2:09.558
124	11.516	2:10.138
4	12.325	2:10.947
88	12.810	2:11.432
63	13.830	2:12.452
28	15.854	2:14.476
25	16.149	2:14.771
33	16.955	2:15.577
52	17.160	2:15.782
110	17.443	2:16.065
58	17.942	2:16.564
16	18.338	2:16.960
24	22.713	2:21.335
17	22.797	2:21.419
188	23.344	2:21.966
133	23.544	2:22.166
59	24.297	2:22.919
93	24.931	2:23.553
101	33.831	2:32.453

LAP 2

NO	BEHIND	LAP TIME
48		1:52.657
45	0.168	1:53.440
11	0.816	1:53.741
154	2.034	1:54.368
99	6.690	1:55.178
78	7.118	1:57.103
22	7.257	1:57.010
43	7.468	1:53.875
50	8.862	1:56.584
35	10.340	1:58.109
170	10.823	1:59.487
2	11.055	1:57.887
21	11.152	1:57.377
36	13.326	1:56.681
66	14.571	1:58.146
57	14.854	1:59.579
13	15.320	1:59.717
86	15.815	1:59.039
56	19.568	2:01.904
88	19.889	2:00.351
4	23.430	2:04.377
63	23.841	2:03.283
124	24.307	2:06.063
28	26.891	2:04.309
33	28.341	2:04.658
25	28.631	2:05.754
110	28.929	2:04.758
52	29.154	2:05.266
58	31.104	2:06.434
16	31.470	2:06.404
24	37.641	2:08.200
188	38.588	2:08.516
17	40.712	2:11.187
93	48.756	2:17.097
59	49.045	2:18.020
133	1:02.834	2:32.562 P
101	1:20.818	2:40.259 P

LAP 3

NO	BEHIND	LAP TIME
48		1:53.411
45	0.306	1:53.549
11	1.103	1:53.698
154	3.509	1:54.886
99	7.763	1:54.484
43	8.926	1:54.869
78	10.651	1:56.944
22	10.892	1:57.046
50	11.145	1:55.694
35	15.695	1:58.766
21	15.949	1:58.208
36	16.021	1:56.106
2	16.434	1:58.790
170	17.079	1:59.667
66	19.283	1:58.123
86	19.927	1:57.523
13	23.168	2:01.259
56	28.350	2:02.193
88	28.518	2:02.040
4	33.069	2:03.050
124	34.017	2:03.121
63	35.472	2:05.042
33	37.181	2:02.251
28	38.180	2:04.700
110	38.287	2:02.769
52	40.623	2:04.880
25	42.191	2:06.971
16	42.756	2:04.697
58	44.284	2:06.591
24	53.481	2:09.251
188	54.526	2:09.349
17	56.599	2:09.298
93	1:07.728	2:12.383
59	1:12.403	2:16.769

LAP 4

NO	BEHIND	LAP TIME
48		1:52.605
11	1.471	1:52.973
45	1.983	1:54.282
154	6.789	1:55.885
43	9.445	1:53.124
99	9.664	1:54.506
22	14.458	1:56.171
50	14.810	1:56.270
78	15.587	1:57.541
36	18.511	1:55.095
21	19.135	1:55.791
2	20.253	1:56.424
35	20.641	1:57.551
170	22.666	1:58.192
66	24.402	1:57.724
86	24.956	1:57.634
13	32.365	2:01.802
56	37.003	2:01.258
88	37.086	2:01.173
4	42.745	2:02.281
124	43.884	2:02.472
63	44.944	2:02.077
33	46.414	2:01.838
110	48.756	2:03.074
28	49.193	2:03.618
58	56.696	2:05.017
16	57.513	2:07.362
25	57.945	2:08.359
188	1:10.643	2:08.722
24	1:11.022	2:10.146
17	1:13.158	2:09.164
93	1:27.605	2:12.482
59	1:36.069	2:16.271

LAP 5

NO	BEHIND	LAP TIME
48		1:53.106
11	0.526	1:52.161
45	1.004	1:52.127
154	10.878	1:57.195
43	11.050	1:54.711
99	11.074	1:54.516
50	18.353	1:56.649
22	18.467	1:57.115
78	18.876	1:56.395
36	20.333	1:54.928
21	21.323	1:55.294
35	26.041	1:58.506
170	27.813	1:58.253
66	28.494	1:57.198
86	28.930	1:57.080
13	42.377	2:03.118
88	45.572	2:01.592
56	45.596	2:01.699
124	54.824	2:04.046
4	54.895	2:05.256
63	55.490	2:03.652
33	56.104	2:02.796
110	59.070	2:03.420
28	1:00.270	2:04.183
58	1:08.239	2:04.649
16	1:09.568	2:05.161
25	1:11.678	2:06.839
188	1:26.395	2:08.858
24	1:26.643	2:08.727
17	1:27.806	2:07.754
93	1:48.356	2:13.857

LAP 6

NO	BEHIND	LAP TIME
48		1:53.133
11	0.619	1:53.226
45	0.794	1:52.923
59	1 Lap	2:18.026
43	13.455	1:55.538
99	13.880	1:55.939
154	14.794	1:57.049
50	21.051	1:55.831
78	21.410	1:55.667
22	21.781	1:56.447
36	22.337	1:55.137
21	23.483	1:55.293
35	30.669	1:57.761
66	32.303	1:56.942
170	33.018	1:58.338
86	33.140	1:57.343
13	51.855	2:02.611
56	53.708	2:01.245
88	53.899	2:01.460
4	1:03.734	2:01.972
124	1:04.108	2:02.417
63	1:04.737	2:02.380
33	1:05.730	2:02.759
110	1:09.718	2:03.781
28	1:10.761	2:03.624
58	1:17.556	2:02.450
25	1:24.392	2:05.847
188	1:41.931	2:08.669
24	1:42.897	2:09.387
17	1:43.451	2:08.778

LAP 7

NO	BEHIND	LAP TIME
48		1:52.113
11	0.593	1:52.087
45	1.152	1:52.471
43	15.201	1:53.859
93	1 Lap	2:12.372
99	16.952	1:55.185
154	17.587	1:54.906
50	24.801	1:55.863
36	25.109	1:54.885
78	25.678	1:56.381
21	26.792	1:55.422
22	26.982	1:57.314
59	1 Lap	2:16.521
35	33.967	1:55.411
66	37.327	1:57.137
86	37.751	1:56.724
170	39.932	1:59.027
13	1:02.561	2:02.819
56	1:02.639	2:01.044
88	1:02.761	2:00.975
4	1:12.657	2:01.036
124	1:13.100	2:01.105
33	1:14.544	2:00.927
63	1:14.630	2:02.006
110	1:21.592	2:03.987
28	1:22.058	2:03.410
58	1:28.326	2:02.883
25	1:39.974	2:07.695

LAP 8

NO	BEHIND	LAP TIME
48		1:52.458
11	0.174	1:52.039
45	3.604	1:54.910
188	1 Lap	2:08.753
17	1 Lap	2:07.900
24	1 Lap	2:08.756
43	16.398	1:53.655
154	19.815	1:54.686
99	19.823	1:55.329
36	26.499	1:53.848
50	28.688	1:56.345
78	30.008	1:56.788
22	31.330	1:56.806
93	1 Lap	2:14.877
35	39.276	1:57.767
66	42.731	1:57.862
86	42.804	1:57.511
170	48.751	2:01.277
59	1 Lap	2:16.172

Weather / Track : Cloudy / Dry

Oulton Park International
Circuit Length = 2.6920 miles
Start: 12:19 Flag 12:35 End: 12:36

Results can be found at www.tsl-timing.com

Printed - 12:43 Monday, 26 May 2014

BMCRC - MRO Championships 2014 - Rnd 4 @ Oulton Park

EDIasia Formula 400 inc Sub 64 & Rookies

RACE 6 - LAP ANALYSIS

DIFF = Difference To Personal Best Lap

P1 48 Richie WELSH

LAP	LAP TIME		DIFF	MPH	TIME OF DAY
1 -	1:59.237		7.124	81.27	12:21:51.371
2 -	1:52.657		0.544	86.02	12:23:44.028
3 -	1:53.411		1.298	85.45	12:25:37.439
4 -	1:52.605	(3)	0.492	86.06	12:27:30.044
5 -	1:53.106		0.993	85.68	12:29:23.150
6 -	1:53.133		1.020	85.66	12:31:16.283
7 -	***1:52.113***	**(1)**		***86.44***	***12:33:08.396***
8 -	1:52.458	**(2)**	0.345	86.17	12:35:00.854

P2 11 Dan RUTH

LAP	LAP TIME		DIFF	MPH	TIME OF DAY
1 -	1:58.969		6.930	81.46	12:21:51.103
2 -	1:53.741		1.702	85.20	12:23:44.844
3 -	1:53.698		1.659	85.23	12:25:38.542
4 -	1:52.973		0.934	85.78	12:27:31.515
5 -	1:52.161	(3)	0.122	86.40	12:29:23.676
6 -	1:53.226		1.187	85.59	12:31:16.902
7 -	1:52.087	**(2)**	0.048	86.46	12:33:08.989
8 -	***1:52.039***	**(1)**		***86.49***	***12:35:01.028***

P3 45 Colin MARTIN

LAP	LAP TIME		DIFF	MPH	TIME OF DAY
1 -	1:58.622		6.495	81.69	12:21:50.756
2 -	1:53.440		1.313	85.43	12:23:44.196
3 -	1:53.549		1.422	85.34	12:25:37.745
4 -	1:54.282		2.155	84.80	12:27:32.027
5 -	***1:52.127***	**(1)**		***86.43***	***12:29:24.154***
6 -	1:52.923	**(3)**	0.796	85.82	12:31:17.077
7 -	1:52.471	**(2)**	0.344	86.16	12:33:09.548
8 -	1:54.910		2.783	84.33	12:35:04.458

P4 43 Steve PALMER

LAP	LAP TIME		DIFF	MPH	TIME OF DAY
1 -	2:05.487		12.363	77.22	12:21:57.621
2 -	1:53.875		0.751	85.10	12:23:51.496
3 -	1:54.869		1.745	84.36	12:25:46.365
4 -	***1:53.124***	**(1)**		***85.66***	***12:27:39.489***
5 -	1:54.711		1.587	84.48	12:29:34.200
6 -	1:55.538		2.414	83.87	12:31:29.738
7 -	1:53.859	**(3)**	0.735	85.11	12:33:23.597
8 -	1:53.655	**(2)**	0.531	85.26	12:35:17.252

P5 154 Andy SAUNDERS

LAP	LAP TIME		DIFF	MPH	TIME OF DAY
1 -	1:59.560		5.192	81.05	12:21:51.694
2 -	***1:54.368***	**(1)**		***84.73***	***12:23:46.062***
3 -	1:54.886	**(3)**	0.518	84.35	12:25:40.948
4 -	1:55.885		1.517	83.62	12:27:36.833
5 -	1:57.195		2.827	82.69	12:29:34.028
6 -	1:57.049		2.681	82.79	12:31:31.077
7 -	1:54.906		0.538	84.34	12:33:25.983
8 -	1:54.686	**(2)**	0.318	84.50	12:35:20.669

P6 99 Francesco CAVALLI

LAP	LAP TIME		DIFF	MPH	TIME OF DAY
1 -	2:03.406		8.922	78.53	12:21:55.540
2 -	1:55.178		0.694	84.14	12:23:50.718

DIFF = Difference To Personal Best Lap

3 -	***1:54.484***	**(1)**		***84.65***	***12:25:45.202***
4 -	1:54.506	**(2)**	0.022	84.63	12:27:39.708
5 -	1:54.516	**(3)**	0.032	84.62	12:29:34.224
6 -	1:55.939		1.455	83.58	12:31:30.163
7 -	1:55.185		0.701	84.13	12:33:25.348
8 -	1:55.329		0.845	84.03	12:35:20.677

P7 36 Joe MUNCEY

LAP	LAP TIME		DIFF	MPH	TIME OF DAY
1 -	2:08.539		14.691	75.39	12:22:00.673
2 -	1:56.681		2.833	83.05	12:23:57.354
3 -	1:56.106		2.258	83.46	12:25:53.460
4 -	1:55.095		1.247	84.20	12:27:48.555
5 -	1:54.928	(3)	1.080	84.32	12:29:43.483
6 -	1:55.137		1.289	84.17	12:31:38.620
7 -	1:54.885	**(2)**	1.037	84.35	12:33:33.505
8 -	***1:53.848***	**(1)**		***85.12***	***12:35:27.353***

P8 50 Graham HIGLETT

LAP	LAP TIME		DIFF	MPH	TIME OF DAY
1 -	2:04.172		8.478	78.04	12:21:56.306
2 -	1:56.584		0.890	83.12	12:23:52.890
3 -	***1:55.694***	**(1)**		***83.76***	***12:25:48.584***
4 -	1:56.270		0.576	83.35	12:27:44.854
5 -	1:56.649		0.955	83.08	12:29:41.503
6 -	1:55.831	**(2)**	0.137	83.66	12:31:37.334
7 -	1:55.863	**(3)**	0.169	83.64	12:33:33.197
8 -	1:56.345		0.651	83.29	12:35:29.542

P9 78 Keith POVAH

LAP	LAP TIME		DIFF	MPH	TIME OF DAY
1 -	2:01.909		6.242	79.49	12:21:54.043
2 -	1:57.103		1.436	82.75	12:23:51.146
3 -	1:56.944		1.277	82.87	12:25:48.090
4 -	1:57.541		1.874	82.45	12:27:45.631
5 -	1:56.395	**(3)**	0.728	83.26	12:29:42.026
6 -	***1:55.667***	**(1)**		***83.78***	***12:31:37.693***
7 -	1:56.381	**(2)**	0.714	83.27	12:33:34.074
8 -	1:56.788		1.121	82.98	12:35:30.862

P10 22 Rikki MCGOVERN

LAP	LAP TIME		DIFF	MPH	TIME OF DAY
1 -	2:02.141		5.970	79.34	12:21:54.275
2 -	1:57.010		0.839	82.82	12:23:51.285
3 -	1:57.046		0.875	82.79	12:25:48.331
4 -	***1:56.171***	**(1)**		***83.42***	***12:27:44.502***
5 -	1:57.115		0.944	82.75	12:29:41.617
6 -	1:56.447	**(2)**	0.276	83.22	12:31:38.064
7 -	1:57.314		1.143	82.60	12:33:35.378
8 -	1:56.806	**(3)**	0.635	82.96	12:35:32.184

P11 35 Daniel INGHAM

LAP	LAP TIME		DIFF	MPH	TIME OF DAY
1 -	2:04.125		8.714	78.07	12:21:56.259
2 -	1:58.109		2.698	82.05	12:23:54.368
3 -	1:58.766		3.355	81.59	12:25:53.134
4 -	1:57.551	**(2)**	2.140	82.44	12:27:50.685
5 -	1:58.506		3.095	81.77	12:29:49.191
6 -	1:57.761	**(3)**	2.350	82.29	12:31:46.952
7 -	***1:55.411***	**(1)**		***83.97***	***12:33:42.363***

Weather / Track : Cloudy / Dry

Oulton Park International
Circuit Length = 2.6920 miles
Start: 12:19 Flag 12:35 End: 12:36

DIFF = Difference To Personal Best Lap

8 -	1:57.767	2.356	82.29	12:35:40.130

P12 66 James CASWELL-COX

LAP	LAP TIME	DIFF	MPH	TIME OF DAY
1 -	2:08.319	11.377	75.52	12:22:00.453
2 -	1:58.146	1.204	82.02	12:23:58.599
3 -	1:58.123	1.181	82.04	12:25:56.722
4 -	1:57.724	0.782	82.32	12:27:54.446
5 -	1:57.198 **(3)**	0.256	82.69	12:29:51.644
6 -	***1:56.942*** **(1)**		***82.87***	***12:31:48.586***
7 -	1:57.137 **(2)**	0.195	82.73	12:33:45.723
8 -	1:57.862	0.920	82.22	12:35:43.585

P13 86 Mathew SCOTT

LAP	LAP TIME	DIFF	MPH	TIME OF DAY
1 -	2:08.670	11.946	75.31	12:22:00.804
2 -	1:59.039	2.315	81.41	12:23:59.843
3 -	1:57.523	0.799	82.46	12:25:57.366
4 -	1:57.634	0.910	82.38	12:27:55.000
5 -	1:57.080 **(2)**	0.356	82.77	12:29:52.080
6 -	1:57.343 **(3)**	0.619	82.58	12:31:49.423
7 -	***1:56.724*** **(1)**		***83.02***	***12:33:46.147***
8 -	1:57.511	0.787	82.47	12:35:43.658

P14 170 Peter THORNTON

LAP	LAP TIME	DIFF	MPH	TIME OF DAY
1 -	2:03.230	5.038	78.64	12:21:55.364
2 -	1:59.487	1.295	81.10	12:23:54.851
3 -	1:59.667	1.475	80.98	12:25:54.518
4 -	***1:58.192*** **(1)**		***81.99***	***12:27:52.710***
5 -	1:58.253 **(2)**	0.061	81.95	12:29:50.963
6 -	1:58.338 **(3)**	0.146	81.89	12:31:49.301
7 -	1:59.027	0.835	81.42	12:33:48.328
8 -	2:01.277	3.085	79.91	12:35:49.605

P15 21 Alan WATSON

LAP	LAP TIME	DIFF	MPH	TIME OF DAY
1 -	2:05.669	10.376	77.11	12:21:57.803
2 -	1:57.377	2.084	82.56	12:23:55.180
3 -	1:58.208	2.915	81.98	12:25:53.388
4 -	1:55.791	0.498	83.69	12:27:49.179
5 -	1:55.294 **(2)**	0.001	84.05	12:29:44.473
6 -	***1:55.293*** **(1)**		***84.05***	***12:31:39.766***
7 -	1:55.422 **(3)**	0.129	83.96	12:33:35.188

P16 13 Alex FURNISS

LAP	LAP TIME	DIFF	MPH	TIME OF DAY
1 -	2:07.497	7.780	76.01	12:21:59.631
2 -	***1:59.717*** **(1)**		***80.95***	***12:23:59.348***
3 -	2:01.259 **(2)**	1.542	79.92	12:26:00.607
4 -	2:01.802 **(3)**	2.085	79.56	12:28:02.409
5 -	2:03.118	3.401	78.71	12:30:05.527
6 -	2:02.611	2.894	79.04	12:32:08.138
7 -	2:02.819	3.102	78.90	12:34:10.957

P17 88 Mark THOMPSON

LAP	LAP TIME	DIFF	MPH	TIME OF DAY
1 -	2:11.432	11.081	73.73	12:22:03.566
2 -	***2:00.351*** **(1)**		***80.52***	***12:24:03.917***

DIFF = Difference To Personal Best Lap

3 -	2:02.040	1.689	79.41	12:26:05.957
4 -	2:01.173 **(3)**	0.822	79.97	12:28:07.130
5 -	2:01.592	1.241	79.70	12:30:08.722
6 -	2:01.460	1.109	79.79	12:32:10.182
7 -	2:00.975 **(2)**	0.624	80.10	12:34:11.157

P18 4 Nigel FRANKLIN

LAP	LAP TIME	DIFF	MPH	TIME OF DAY
1 -	2:10.947	9.911	74.00	12:22:03.081
2 -	2:04.377	3.341	77.91	12:24:07.458
3 -	2:03.050	2.014	78.75	12:26:10.508
4 -	2:02.281 **(3)**	1.245	79.25	12:28:12.789
5 -	2:05.256	4.220	77.37	12:30:18.045
6 -	2:01.972 **(2)**	0.936	79.45	12:32:20.017
7 -	***2:01.036*** **(1)**		***80.06***	***12:34:21.053***

P19 124 Andy HOUSE

LAP	LAP TIME	DIFF	MPH	TIME OF DAY
1 -	2:10.138	9.033	74.46	12:22:02.272
2 -	2:06.063	4.958	76.87	12:24:08.335
3 -	2:03.121	2.016	78.71	12:26:11.456
4 -	2:02.472 **(3)**	1.367	79.13	12:28:13.928
5 -	2:04.046	2.941	78.12	12:30:17.974
6 -	2:02.417 **(2)**	1.312	79.16	12:32:20.391
7 -	***2:01.105*** **(1)**		***80.02***	***12:34:21.496***

P20 33 Carl JOHNSTONE

LAP	LAP TIME	DIFF	MPH	TIME OF DAY
1 -	2:15.577	14.650	71.48	12:22:07.711
2 -	2:04.658	3.731	77.74	12:24:12.369
3 -	2:02.251 **(3)**	1.324	79.27	12:26:14.620
4 -	2:01.838 **(2)**	0.911	79.54	12:28:16.458
5 -	2:02.796	1.869	78.92	12:30:19.254
6 -	2:02.759	1.832	78.94	12:32:22.013
7 -	***2:00.927*** **(1)**		***80.14***	***12:34:22.940***

P21 63 Dan HARDY

LAP	LAP TIME	DIFF	MPH	TIME OF DAY
1 -	2:12.452	10.446	73.16	12:22:04.586
2 -	2:03.283	1.277	78.61	12:24:07.869
3 -	2:05.042	3.036	77.50	12:26:12.911
4 -	2:02.077 **(2)**	0.071	79.38	12:28:14.988
5 -	2:03.652	1.646	78.37	12:30:18.640
6 -	2:02.380 **(3)**	0.374	79.19	12:32:21.020
7 -	***2:02.006*** **(1)**		***79.43***	***12:34:23.026***

P22 110 Tim LOOKER

LAP	LAP TIME	DIFF	MPH	TIME OF DAY
1 -	2:16.065	13.296	71.22	12:22:08.199
2 -	2:04.758	1.989	77.68	12:24:12.957
3 -	***2:02.769*** **(1)**		***78.93***	***12:26:15.726***
4 -	2:03.074 **(2)**	0.305	78.74	12:28:18.800
5 -	2:03.420 **(3)**	0.651	78.52	12:30:22.220
6 -	2:03.781	1.012	78.29	12:32:26.001
7 -	2:03.987	1.218	78.16	12:34:29.988

P23 28 Kurt HODGSON

LAP	LAP TIME	DIFF	MPH	TIME OF DAY
1 -	2:14.476	11.066	72.06	12:22:06.610

Weather / Track : Cloudy / Dry

Oulton Park International
Circuit Length = 2.6920 miles
Start: 12:19 Flag 12:35 End: 12:36

BMCRC - MRO Championships 2014 - Rnd 4 @ Oulton Park

EDIasia Formula 400 inc Sub 64 & Rookies

RACE 6 - LAP ANALYSIS

DIFF = Difference To Personal Best Lap

2 -	2:04.309		0.899	77.96	12:24:10.919
3 -	2:04.700		1.290	77.71	12:26:15.619
4 -	2:03.618	**(2)**	0.208	78.39	12:28:19.237
5 -	2:04.183		0.773	78.04	12:30:23.420
6 -	2:03.624	**(3)**	0.214	78.39	12:32:27.044
7 -	***2:03.410***	**(1)**		***78.52***	***12:34:30.454***

P24 58 Steve YOUNG

LAP	LAP TIME		DIFF	MPH	TIME OF DAY
1 -	2:16.564		14.114	70.96	12:22:08.698
2 -	2:06.434		3.984	76.65	12:24:15.132
3 -	2:06.591		4.141	76.55	12:26:21.723
4 -	2:05.017		2.567	77.51	12:28:26.740
5 -	2:04.649	**(3)**	2.199	77.74	12:30:31.389
6 -	***2:02.450***	**(1)**		***79.14***	***12:32:33.839***
7 -	2:02.883	**(2)**	0.433	78.86	12:34:36.722

P25 25 Grant WALDER

LAP	LAP TIME		DIFF	MPH	TIME OF DAY
1 -	2:14.771		9.017	71.90	12:22:06.905
2 -	***2:05.754***	**(1)**		***77.06***	***12:24:12.659***
3 -	2:06.971		1.217	76.32	12:26:19.630
4 -	2:08.359		2.605	75.50	12:28:27.989
5 -	2:06.839	**(3)**	1.085	76.40	12:30:34.828
6 -	2:05.847	**(2)**	0.093	77.00	12:32:40.675
7 -	2:07.695		1.941	75.89	12:34:48.370

P26 188 Michael STANLEY

LAP	LAP TIME		DIFF	MPH	TIME OF DAY
1 -	2:21.966		13.450	68.26	12:22:14.100
2 -	***2:08.516***	**(1)**		***75.40***	***12:24:22.616***
3 -	2:09.349		0.833	74.92	12:26:31.965
4 -	2:08.722	**(3)**	0.206	75.28	12:28:40.687
5 -	2:08.858		0.342	75.20	12:30:49.545
6 -	2:08.669	**(2)**	0.153	75.31	12:32:58.214
7 -	2:08.753		0.237	75.27	12:35:06.967

P27 17 Ben BURNAL

LAP	LAP TIME		DIFF	MPH	TIME OF DAY
1 -	2:21.419		13.665	68.52	12:22:13.553
2 -	2:11.187		3.433	73.87	12:24:24.740
3 -	2:09.298		1.544	74.95	12:26:34.038
4 -	2:09.164		1.410	75.03	12:28:43.202
5 -	***2:07.754***	**(1)**		***75.85***	***12:30:50.956***
6 -	2:08.778	**(3)**	1.024	75.25	12:32:59.734
7 -	2:07.900	**(2)**	0.146	75.77	12:35:07.634

P28 24 Harley GODZISZ

LAP	LAP TIME		DIFF	MPH	TIME OF DAY
1 -	2:21.335		13.135	68.56	12:22:13.469
2 -	***2:08.200***	**(1)**		***75.59***	***12:24:21.669***
3 -	2:09.251		1.051	74.98	12:26:30.920
4 -	2:10.146		1.946	74.46	12:28:41.066
5 -	2:08.727	**(2)**	0.527	75.28	12:30:49.793
6 -	2:09.387		1.187	74.90	12:32:59.180
7 -	2:08.756	**(3)**	0.556	75.26	12:35:07.936

DIFF = Difference To Personal Best Lap

P29 93 Monica ISAAC

LAP	LAP TIME		DIFF	MPH	TIME OF DAY
1 -	2:23.553		11.181	67.51	12:22:15.687
2 -	2:17.097		4.725	70.68	12:24:32.784
3 -	2:12.383	**(2)**	0.011	73.20	12:26:45.167
4 -	2:12.482	**(3)**	0.110	73.15	12:28:57.649
5 -	2:13.857		1.485	72.40	12:31:11.506
6 -	***2:12.372***	**(1)**		***73.21***	***12:33:23.878***
7 -	2:14.877		2.505	71.85	12:35:38.755

P30 59 Danielle COOPER

LAP	LAP TIME		DIFF	MPH	TIME OF DAY
1 -	2:22.919		6.747	67.80	12:22:15.053
2 -	2:18.020		1.848	70.21	12:24:33.073
3 -	2:16.769		0.597	70.85	12:26:49.842
4 -	2:16.271	**(2)**	0.099	71.11	12:29:06.113
5 -	2:18.026		1.854	70.21	12:31:24.139
6 -	2:16.521	**(3)**	0.349	70.98	12:33:40.660
7 -	***2:16.172***	**(1)**		***71.16***	***12:35:56.832***

P31 56 Andrew PITT

LAP	LAP TIME		DIFF	MPH	TIME OF DAY
1 -	2:09.558		8.514	74.80	12:22:01.692
2 -	2:01.904		0.860	79.49	12:24:03.596
3 -	2:02.193		1.149	79.31	12:26:05.789
4 -	2:01.258	**(3)**	0.214	79.92	12:28:07.047
5 -	2:01.699		0.655	79.63	12:30:08.746
6 -	2:01.245	**(2)**	0.201	79.93	12:32:09.991
7 -	***2:01.044***	**(1)**		***80.06***	***12:34:11.035***

P32 16 Andrew WILKINS

LAP	LAP TIME		DIFF	MPH	TIME OF DAY
1 -	2:16.960		12.263	70.75	12:22:09.094
2 -	2:06.404	**(3)**	1.707	76.66	12:24:15.498
3 -	***2:04.697***	**(1)**		***77.71***	***12:26:20.195***
4 -	2:07.362		2.665	76.09	12:28:27.557
5 -	2:05.161	**(2)**	0.464	77.43	12:30:32.718

P33 2 Andrew GILL

LAP	LAP TIME		DIFF	MPH	TIME OF DAY
1 -	2:05.062		8.638	77.49	12:21:57.196
2 -	1:57.887	**(2)**	1.463	82.20	12:23:55.083
3 -	1:58.790	**(3)**	2.366	81.58	12:25:53.873
4 -	***1:56.424***	**(1)**		***83.24***	***12:27:50.297***

P34 52 Gary JARMAN

LAP	LAP TIME		DIFF	MPH	TIME OF DAY
1 -	2:15.782	**(3)**	10.902	71.37	12:22:07.916
2 -	2:05.266	**(2)**	0.386	77.36	12:24:13.182
3 -	***2:04.880***	**(1)**		***77.60***	***12:26:18.062***

P35 57 Roy DEWHURST

LAP	LAP TIME		DIFF	MPH	TIME OF DAY
1 -	2:07.169	**(2)**	7.590	76.20	12:21:59.303
2 -	***1:59.579***	**(1)**		***81.04***	***12:23:58.882***

Weather / Track : Cloudy / Dry

Oulton Park International
Circuit Length = 2.6920 miles
Start: 12:19 Flag 12:35 End: 12:36

BMCRC - MRO Championships 2014 - Rnd 4 @ Oulton Park

EDIasia Formula 400 inc Sub 64 & Rookies

RACE 6 - LAP ANALYSIS

DIFF = Difference To Personal Best Lap

P36 133 Sacha GYTE

LAP	LAP TIME		DIFF	MPH	TIME OF DAY
1 -	***2:22.166***	**(1)**		***68.16***	***12:22:14.300***
2 -	2:32.562	**P**	10.395	63.52	12:24:46.862

P37 101 Andy DAVIES

LAP	LAP TIME		DIFF	MPH	TIME OF DAY
1 -	***2:32.453***	**(1)**		***63.56***	***12:22:24.587***
2 -	2:40.259	**P**	7.805	60.47	12:25:04.846

Weather / Track : Cloudy / Dry

Oulton Park International
Circuit Length = 2.6920 miles
Start: 12:19 Flag 12:35 End: 12:36

BMCRC - MRO Championships 2014 - Rnd 4 @ Oulton Park

EDIasia Formula 400 inc Sub 64 & Rookies

RACE 14 - GRID



Oulton Park International
Circuit Length = 2.6920 miles

These results are provisional until the conclusion of any judicial and technical matters.

Clerk Of Course :		Timekeeper :

Results can be found at www.tsl-timing.com

Printed - 12:46 Monday, 26 May 2014

BMCRC - MRO Championships 2014 - Rnd 4 @ Oulton Park

EDIasia Formula 400 inc Sub 64 & Rookies

RACE 14 - CLASSIFICATION

POS	NO	CL	PIC	NAME	ENTRY	LAPS	TIME	GAP	DIFF	MPH	BEST	ON
1	**48**		1	Richie WELSH	Yamaha - Peter Fleming/Nicola Thompson	**5**	9:29.719			85.05	**1:52.433**	5
2	**43**		2	Steve PALMER	Kawasaki - www.moorespeedracing.co.uk	**5**	9:31.535	**1.816**	1.816	84.78	**1:52.668**	4
3	**99**		3	Francesco CAVALLI	Honda - UWTSD	**5**	9:31.647	**1.928**	0.112	84.76	**1:52.408**	5
4	**11**		4	Dan RUTH	Kawasaki - Richard Ruth	**5**	9:31.773	**2.054**	0.126	84.74	**1:52.654**	4
5	**45**		5	Colin MARTIN	Kawasaki - David Simon Tuning	**5**	9:31.930	**2.211**	0.157	84.72	**1:52.274**	4
6	**50**	S	1	Graham HIGLETT	Kawasaki - Face to Face Finance	**5**	9:48.030	**18.311**	16.100	82.40	**1:55.783**	2
7	**66**	S	2	James CASWELL-COX	Honda - David Simon/Castech Dev.	**5**	9:50.703	**20.984**	2.673	82.03	**1:56.288**	4
8	**86**		6	Mathew SCOTT	Kawasaki -	**5**	10:04.443	**34.724**	13.740	80.16	**1:58.095**	5
9	**35**		7	Daniel INGHAM	Honda - Derek Jones Butchers	**5**	10:05.345	**35.626**	0.902	80.04	**1:57.232**	5
10	**170**	S	3	Peter THORNTON	Kawasaki - Cadmatic	**5**	10:05.411	**35.692**	0.066	80.03	**1:57.967**	2
11	**57**		8	Roy DEWHURST	Kawasaki - Dawn	**5**	10:19.526	**49.807**	14.115	78.21	**1:59.552**	5
12	**33**	S	4	Carl JOHNSTONE	Yamaha - EDIasia	**5**	10:20.270	**50.551**	0.744	78.12	**2:01.764**	2
13	**63**		9	Dan HARDY	Kawasaki - Such Design.com	**5**	10:22.614	**52.895**	2.344	77.82	**2:02.132**	5
14	**56**	R	1	Andrew PITT	Kawasaki - DM Data	**5**	10:25.631	**55.912**	3.017	77.45	**2:01.705**	5
15	**110**	R	2	Tim LOOKER	Kawasaki -	**5**	10:26.854	**57.135**	1.223	77.30	**2:02.495**	5
16	**4**	R	3	Nigel FRANKLIN	Kawasaki -	**5**	10:27.437	**57.718**	0.583	77.22	**2:01.652**	3
17	**25**	S	5	Grant WALDER	Kawasaki - Fins M/Cycles	**5**	10:34.037	**1:04.318**	6.600	76.42	**2:03.828**	2
18	**28**	S	6	Kurt HODGSON	Honda -	**5**	10:35.182	**1:05.463**	1.145	76.28	**2:03.990**	5
19	**58**		10	Steve YOUNG	Kawasaki - Cadmatic	**5**	10:42.450	**1:12.731**	7.268	75.42	**2:04.923**	5
20	**24**	R	4	Harley GODZISZ	Honda - Jon Boy Services	**5**	10:49.965	**1:20.246**	7.515	74.55	**2:06.179**	2
21	**59**	S	7	Danielle COOPER	Kawasaki - ePayMe.co.uk	**5**	11:23.609	**1:53.890**	33.644	70.88	**2:14.332**	5
22	**93**	R	5	Monica ISAAC	Kawasaki - Fins Motorcycles	**5**	11:23.944	**1:54.225**	0.335	70.84	**2:13.365**	5

NOT CLASSIFIED

DNF	**88**	R		Mark THOMPSON	Kawasaki - Flintstones Tyres	**3**	6:11.392	**2 Laps**	2 Laps	78.28	**2:00.133**	3
DNF	**133**	R		Sacha GYTE	Yamaha -	**2**	4:25.404	**3 Laps**	1 Lap	73.03	**2:06.364**	2
DNF	**124**	R		Andy HOUSE	Honda -	**1**	2:34.985	**4 Laps**	1 Lap	62.53		
DNF	**2**			Andrew GILL	Kawasaki -	**0**						

FASTEST LAP

	45		Colin MARTIN	Kawasaki - David Simon Tuning	**4**	1:52.274	86.31 mph	138.91 kph
	50	S	Graham HIGLETT	Kawasaki - Face to Face Finance	**2**	1:55.783	83.70 mph	134.70 kph
	88	R	Mark THOMPSON	Kawasaki - Flintstones Tyres	**3**	2:00.133	80.67 mph	129.82 kph

Weather / Track : Cloudy / Dry

These results are provisional until the conclusion of any judicial and technical matters.

Oulton Park International
Circuit Length = 2.6920 miles
Start: 17:09 Flag 17:19 End: 17:21

Clerk Of Course :		Timekeeper :

Results can be found at www.tsl-timing.com

Printed - 17:21 Monday, 26 May 2014

TSL SPORTS TIMING
TIMING SOLUTIONS LTD

BMCRC - MRO Championships 2014 - Rnd 4 @ Oulton Park

EDIasia Formula 400 inc Sub 64 & Rookies

RACE 14 - LAP CHART

LAP 1

NO	BEHIND	LAP TIME	
99		1:58.987	
43	0.147	1:59.134	
48	0.167	1:59.154	
45	0.556	1:59.543	
11	0.824	1:59.811	
50	2.995	2:01.982	
66	4.266	2:03.253	
86	7.351	2:06.338	
170	10.030	2:09.017	
88	10.440	2:09.427	
4	10.539	2:09.526	
33	12.042	2:11.029	
63	12.490	2:11.477	
25	13.540	2:12.527	
110	14.622	2:13.609	
35	14.704	2:13.691	
56	16.385	2:15.372	
57	16.877	2:15.864	
28	17.559	2:16.546	
133	20.053	2:19.040	
24	20.347	2:19.334	
58	21.223	2:20.210	
59	24.734	2:23.721	
93	26.569	2:25.556	
124	35.998	2:34.985	**P**

LAP 2

NO	BEHIND	LAP TIME
48		1:52.583
99	0.916	1:53.666
43	1.113	1:53.716
11	1.692	1:53.618
45	2.014	1:54.208
50	6.028	1:55.783
66	8.570	1:57.054
86	14.806	2:00.205
170	15.247	1:57.967
88	19.522	2:01.832
4	19.579	2:01.790
35	20.240	1:58.286
33	21.056	2:01.764
63	22.048	2:02.308
25	24.618	2:03.828
57	25.729	2:01.602
110	26.014	2:04.142
56	26.723	2:03.088
28	30.704	2:05.895
133	33.667	2:06.364
24	33.776	2:06.179
58	34.659	2:06.186
59	47.629	2:15.645
93	48.276	2:14.457

LAP 3

NO	BEHIND	LAP TIME
48		1:52.783
43	1.378	1:53.048
99	1.457	1:53.324
11	1.854	1:52.945
45	2.723	1:53.492
50	9.228	1:55.983
66	12.718	1:56.931
170	21.448	1:58.984
86	21.896	1:59.873
35	25.620	1:58.163
88	26.872	2:00.133
4	28.448	2:01.652
33	30.784	2:02.511
63	32.165	2:02.900
57	34.211	2:01.265
110	37.065	2:03.834
25	37.257	2:05.422
56	37.291	2:03.351
28	42.111	2:04.190
58	47.376	2:05.500
24	49.032	2:08.039
59	1:09.673	2:14.827
93	1:10.104	2:14.611

LAP 4

NO	BEHIND	LAP TIME
48		1:52.766
43	1.280	1:52.668
11	1.742	1:52.654
99	1.953	1:53.262
45	2.231	1:52.274
50	12.867	1:56.405
66	16.240	1:56.288
170	28.690	2:00.008
86	29.062	1:59.932
35	30.827	1:57.973
33	40.646	2:02.628
57	42.688	2:01.243
63	43.196	2:03.797
4	45.697	2:10.015
56	46.640	2:02.115
110	47.073	2:02.774
25	50.477	2:05.986
28	53.906	2:04.561
58	1:00.241	2:05.631
24	1:04.772	2:08.506
59	1:31.991	2:15.084
93	1:33.293	2:15.955

LAP 5

NO	BEHIND	LAP TIME
48		1:52.433
43	1.816	1:52.969
99	1.928	1:52.408
11	2.054	1:52.745
45	2.211	1:52.413
50	18.311	1:57.877
66	20.984	1:57.177
86	34.724	1:58.095
35	35.626	1:57.232
170	35.692	1:59.435
57	49.807	1:59.552
33	50.551	2:02.338
63	52.895	2:02.132
56	55.912	2:01.705
110	57.135	2:02.495
4	57.718	2:04.454
25	1:04.318	2:06.274
28	1:05.463	2:03.990
58	1:12.731	2:04.923
24	1:20.246	2:07.907
59	1:53.890	2:14.332
93	1:54.225	2:13.365

Weather / Track : Cloudy / Dry

Oulton Park International
Circuit Length = 2.6920 miles
Start: 17:09 Flag 17:19 End: 17:21

Results can be found at www.tsl-timing.com

BMCRC - MRO Championships 2014 - Rnd 4 @ Oulton Park

EDIasia Formula 400 inc Sub 64 & Rookies

RACE 14 - LAP ANALYSIS

DIFF = Difference To Personal Best Lap

P1 48 Richie WELSH

LAP	LAP TIME		DIFF	MPH	TIME OF DAY
1 -	1:59.154		6.721	81.33	17:11:31.705
2 -	1:52.583	(2)	0.150	86.08	17:13:24.288
3 -	1:52.783		0.350	85.92	17:15:17.071
4 -	1:52.766	(3)	0.333	85.94	17:17:09.837
5 -	***1:52.433***	**(1)**		***86.19***	***17:19:02.270***

P2 43 Steve PALMER

LAP	LAP TIME		DIFF	MPH	TIME OF DAY
1 -	1:59.134		6.466	81.34	17:11:31.685
2 -	1:53.716		1.048	85.22	17:13:25.401
3 -	1:53.048	(3)	0.380	85.72	17:15:18.449
4 -	***1:52.668***	**(1)**		***86.01***	***17:17:11.117***
5 -	1:52.969	(2)	0.301	85.78	17:19:04.086

P3 99 Francesco CAVALLI

LAP	LAP TIME		DIFF	MPH	TIME OF DAY
1 -	1:58.987		6.579	81.44	17:11:31.538
2 -	1:53.666		1.258	85.26	17:13:25.204
3 -	1:53.324	(3)	0.916	85.51	17:15:18.528
4 -	1:53.262	(2)	0.854	85.56	17:17:11.790
5 -	***1:52.408***	**(1)**		***86.21***	***17:19:04.198***

P4 11 Dan RUTH

LAP	LAP TIME		DIFF	MPH	TIME OF DAY
1 -	1:59.811		7.157	80.88	17:11:32.362
2 -	1:53.618		0.964	85.29	17:13:25.980
3 -	1:52.945	(3)	0.291	85.80	17:15:18.925
4 -	***1:52.654***	**(1)**		***86.02***	***17:17:11.579***
5 -	1:52.745	(2)	0.091	85.95	17:19:04.324

P5 45 Colin MARTIN

LAP	LAP TIME		DIFF	MPH	TIME OF DAY
1 -	1:59.543		7.269	81.06	17:11:32.094
2 -	1:54.208		1.934	84.85	17:13:26.302
3 -	1:53.492	(3)	1.218	85.39	17:15:19.794
4 -	***1:52.274***	**(1)**		***86.31***	***17:17:12.068***
5 -	1:52.413	(2)	0.139	86.21	17:19:04.481

P6 50 Graham HIGLETT

LAP	LAP TIME		DIFF	MPH	TIME OF DAY
1 -	2:01.982		6.199	79.44	17:11:34.533
2 -	***1:55.783***	**(1)**		***83.70***	***17:13:30.316***
3 -	1:55.983	(2)	0.200	83.55	17:15:26.299
4 -	1:56.405	(3)	0.622	83.25	17:17:22.704
5 -	1:57.877		2.094	82.21	17:19:20.581

P7 66 James CASWELL-COX

LAP	LAP TIME		DIFF	MPH	TIME OF DAY
1 -	2:03.253		6.965	78.62	17:11:35.804
2 -	1:57.054	(3)	0.766	82.79	17:13:32.858
3 -	1:56.931	(2)	0.643	82.88	17:15:29.789
4 -	***1:56.288***	**(1)**		***83.33***	***17:17:26.077***
5 -	1:57.177		0.889	82.70	17:19:23.254

DIFF = Difference To Personal Best Lap

P8 86 Mathew SCOTT

LAP	LAP TIME		DIFF	MPH	TIME OF DAY
1 -	2:06.338		8.243	76.70	17:11:38.889
2 -	2:00.205		2.110	80.62	17:13:39.094
3 -	1:59.873	(2)	1.778	80.84	17:15:38.967
4 -	1:59.932	(3)	1.837	80.80	17:17:38.899
5 -	***1:58.095***	**(1)**		***82.06***	***17:19:36.994***

P9 35 Daniel INGHAM

LAP	LAP TIME		DIFF	MPH	TIME OF DAY
1 -	2:13.691		16.459	72.48	17:11:46.242
2 -	1:58.286		1.054	81.93	17:13:44.528
3 -	1:58.163	(3)	0.931	82.01	17:15:42.691
4 -	1:57.973	(2)	0.741	82.14	17:17:40.664
5 -	***1:57.232***	**(1)**		***82.66***	***17:19:37.896***

P10 170 Peter THORNTON

LAP	LAP TIME		DIFF	MPH	TIME OF DAY
1 -	2:09.017		11.050	75.11	17:11:41.568
2 -	***1:57.967***	**(1)**		***82.15***	***17:13:39.535***
3 -	1:58.984	(2)	1.017	81.45	17:15:38.519
4 -	2:00.008		2.041	80.75	17:17:38.527
5 -	1:59.435	(3)	1.468	81.14	17:19:37.962

P11 57 Roy DEWHURST

LAP	LAP TIME		DIFF	MPH	TIME OF DAY
1 -	2:15.864		16.312	71.33	17:11:48.415
2 -	2:01.602		2.050	79.69	17:13:50.017
3 -	2:01.265	(3)	1.713	79.91	17:15:51.282
4 -	2:01.243	(2)	1.691	79.93	17:17:52.525
5 -	***1:59.552***	**(1)**		***81.06***	***17:19:52.077***

P12 33 Carl JOHNSTONE

LAP	LAP TIME		DIFF	MPH	TIME OF DAY
1 -	2:11.029		9.265	73.96	17:11:43.580
2 -	***2:01.764***	**(1)**		***79.59***	***17:13:45.344***
3 -	2:02.511	(3)	0.747	79.10	17:15:47.855
4 -	2:02.628		0.864	79.03	17:17:50.483
5 -	2:02.338	(2)	0.574	79.21	17:19:52.821

P13 63 Dan HARDY

LAP	LAP TIME		DIFF	MPH	TIME OF DAY
1 -	2:11.477		9.345	73.71	17:11:44.028
2 -	2:02.308	(2)	0.176	79.23	17:13:46.336
3 -	2:02.900	(3)	0.768	78.85	17:15:49.236
4 -	2:03.797		1.665	78.28	17:17:53.033
5 -	***2:02.132***	**(1)**		***79.35***	***17:19:55.165***

P14 56 Andrew PITT

LAP	LAP TIME		DIFF	MPH	TIME OF DAY
1 -	2:15.372		13.667	71.58	17:11:47.923
2 -	2:03.088	(3)	1.383	78.73	17:13:51.011
3 -	2:03.351		1.646	78.56	17:15:54.362
4 -	2:02.115	(2)	0.410	79.36	17:17:56.477
5 -	***2:01.705***	**(1)**		***79.62***	***17:19:58.182***

Weather / Track : Cloudy / Dry

Oulton Park International
Circuit Length = 2.6920 miles
Start: 17:09 Flag 17:19 End: 17:21

BMCRC - MRO Championships 2014 - Rnd 4 @ Oulton Park

EDIasia Formula 400 inc Sub 64 & Rookies

RACE 14 - LAP ANALYSIS

DIFF = Difference To Personal Best Lap

P15 110 Tim LOOKER

LAP	LAP TIME		DIFF	MPH	TIME OF DAY
1 -	2:13.609		11.114	72.53	17:11:46.160
2 -	2:04.142		1.647	78.06	17:13:50.302
3 -	2:03.834	(3)	1.339	78.26	17:15:54.136
4 -	2:02.774	(2)	0.279	78.93	17:17:56.910
5 -	***2:02.495***	**(1)**		***79.11***	***17:19:59.405***

P16 4 Nigel FRANKLIN

LAP	LAP TIME		DIFF	MPH	TIME OF DAY
1 -	2:09.526		7.874	74.82	17:11:42.077
2 -	2:01.790	(2)	0.138	79.57	17:13:43.867
3 -	***2:01.652***	**(1)**		***79.66***	***17:15:45.519***
4 -	2:10.015		8.363	74.53	17:17:55.534
5 -	2:04.454	(3)	2.802	77.87	17:19:59.988

P17 25 Grant WALDER

LAP	LAP TIME		DIFF	MPH	TIME OF DAY
1 -	2:12.527		8.699	73.12	17:11:45.078
2 -	***2:03.828***	**(1)**		***78.26***	***17:13:48.906***
3 -	2:05.422	(2)	1.594	77.26	17:15:54.328
4 -	2:05.986	(3)	2.158	76.92	17:18:00.314
5 -	2:06.274		2.446	76.74	17:20:06.588

P18 28 Kurt HODGSON

LAP	LAP TIME		DIFF	MPH	TIME OF DAY
1 -	2:16.546		12.556	70.97	17:11:49.097
2 -	2:05.895		1.905	76.97	17:13:54.992
3 -	2:04.190	(2)	0.200	78.03	17:15:59.182
4 -	2:04.561	(3)	0.571	77.80	17:18:03.743
5 -	***2:03.990***	**(1)**		***78.16***	***17:20:07.733***

P19 58 Steve YOUNG

LAP	LAP TIME		DIFF	MPH	TIME OF DAY
1 -	2:20.210		15.287	69.11	17:11:52.761
2 -	2:06.186		1.263	76.80	17:13:58.947
3 -	2:05.500	(2)	0.577	77.22	17:16:04.447
4 -	2:05.631	(3)	0.708	77.14	17:18:10.078
5 -	***2:04.923***	**(1)**		***77.57***	***17:20:15.001***

P20 24 Harley GODZISZ

LAP	LAP TIME		DIFF	MPH	TIME OF DAY
1 -	2:19.334		13.155	69.55	17:11:51.885
2 -	***2:06.179***	**(1)**		***76.80***	***17:13:58.064***
3 -	2:08.039	(3)	1.860	75.69	17:16:06.103
4 -	2:08.506		2.327	75.41	17:18:14.609
5 -	2:07.907	(2)	1.728	75.76	17:20:22.516

P21 59 Danielle COOPER

LAP	LAP TIME		DIFF	MPH	TIME OF DAY
1 -	2:23.721		9.389	67.43	17:11:56.272
2 -	2:15.645		1.313	71.44	17:14:11.917
3 -	2:14.827	(2)	0.495	71.87	17:16:26.744
4 -	2:15.084	(3)	0.752	71.74	17:18:41.828
5 -	***2:14.332***	**(1)**		***72.14***	***17:20:56.160***

DIFF = Difference To Personal Best Lap

P22 93 Monica ISAAC

LAP	LAP TIME		DIFF	MPH	TIME OF DAY
1 -	2:25.556		12.191	66.58	17:11:58.107
2 -	2:14.457	(2)	1.092	72.07	17:14:12.564
3 -	2:14.611	(3)	1.246	71.99	17:16:27.175
4 -	2:15.955		2.590	71.28	17:18:43.130
5 -	***2:13.365***	**(1)**		***72.66***	***17:20:56.495***

P23 88 Mark THOMPSON

LAP	LAP TIME		DIFF	MPH	TIME OF DAY
1 -	2:09.427	(3)	9.294	74.87	17:11:41.978
2 -	2:01.832	(2)	1.699	79.54	17:13:43.810
3 -	***2:00.133***	**(1)**		***80.67***	***17:15:43.943***

P24 133 Sacha GYTE

LAP	LAP TIME		DIFF	MPH	TIME OF DAY
1 -	2:19.040	(2)	12.676	69.70	17:11:51.591
2 -	***2:06.364***	**(1)**		***76.69***	***17:13:57.955***

P25 124 Andy HOUSE

LAP	LAP TIME		DIFF	MPH	TIME OF DAY
1 -	2:34.985	**P**		62.53	17:12:07.536

Weather / Track : Cloudy / Dry

Oulton Park International
Circuit Length = 2.6920 miles
Start: 17:09 Flag 17:19 End: 17:21

THE LANSDOWNE CLASSIC SERIES

Bonhams Lansdowne British Historic Championship

Oulton Park International

24th & 26th May 2014

TSL SPORTS TIMING
TIMING SOLUTIONS LTD

Results Provided by Timing Solutions Ltd
www.tsl-timing.com

THE LANSDOWNE CLASSIC SERIES

BMCRC - MRO Championships 2014 - Rnd 4 @ Oulton Park

Bonhams Lansdowne British Historic Championship

QUALIFYING - CLASSIFICATION

POS	NO	CL	PIC	NAME	ENTRY	TIME	ON	LAPS	GAP	DIFF	MPH
1	121	BBHGF	1	**Mike EDWARDS**	Matchless - Ripley Land	**2:06.617**	6	6			76.54
2	79	BBHGF	2	**Keith CLARKE**	Norton - Nick Izzard	**2:08.447**	7	7	**1.830**	1.830	75.44
3	42	BBHGF	3	**Alex SINCLAIR**	Norton - GB Access	**2:08.820**	5	6	**2.203**	0.373	75.23
4	4		1	**Charlie WILLIAMS**	Works Norton -	**2:10.567**	5	6	**3.950**	1.747	74.22
5	68	BBHGF	4	**Michael RUSSELL**	Norton - Richard Adams	**2:10.993**	6	6	**4.376**	0.426	73.98
6	67	WRR	1	**Gordon RUSSELL**	Norton -	**2:13.436**	6	6	**6.819**	2.443	72.62
7	7	BBHGF	5	**Duncan FITCHETT**	Norton - GB Access	**2:13.670**	6	6	**7.053**	0.234	72.50
8	37	WRR	2	**Clive LING**	BSA - Phil Pearson	**2:13.803**	6	6	**7.186**	0.133	72.42
9	12		2	**Ian BAIN**	Norton -	**2:14.482**	5	6	**7.865**	0.679	72.06
10	15	WRR	3	**Peter CREW**	Norton -	**2:17.030**	6	6	**10.413**	2.548	70.72
11	21	WRR	4	**Andy REYNOLDS**	Norton -	**2:18.974**	6	6	**12.357**	1.944	69.73
12	17	WRR	5	**Stuart TONGE**	Norton - Stuart Tonge Engineering	**2:18.991**	6	6	**12.374**	0.017	69.72
13	71	BBHGF	6	**Mark PARRETT**	Norton - Chas Mortimer Ltd	**2:19.042**	6	6	**12.425**	0.051	69.70
14	66	WRR	6	**Richard ELLIS**	Norton -	**2:19.838**	6	6	**13.221**	0.796	69.30
15	52 *	TCM	1	**Robin STOKES**	BSA - Dale Wilkinson	**2:20.307**	2	2	**13.690**	0.469	69.07
16	149	WRR	7	**Pete SWALLOW**	Norton -	**2:21.206**	5	6	**14.589**	0.899	68.63
17	13	WRR	8	**Matt KIRBY**	Norton -	**2:25.143**	4	6	**18.526**	3.937	66.77
18	125	TCM	2	**Mike FARRALL**	Rudge -	**2:26.068**	6	6	**19.451**	0.925	66.34
19	27	WRR	9	**Derek BUNNING**	Matchless - Lynx Garage	**2:26.951**	5	6	**20.334**	0.883	65.94
20	6	BBHGF	7	**Chris CLARKE**	Norton - Nick Izzard	**2:26.988**	6	6	**20.371**	0.037	65.93
21	3	AVON	1	**Nick BEDFORD**	Norton -	**2:27.383**	6	6	**20.766**	0.395	65.75
22	45	AVON	2	**Sebastian PEREZ**	AJS -	**2:27.834**	6	6	**21.217**	0.451	65.55
23	49	WRR	10	**Paul BOWLING**	Matchless - Icewatch	**2:31.937**	5	6	**25.320**	4.103	63.78
24	30		3	**Paul WALKER**	Norton -	**2:41.802**	4	4	**35.185**	9.865	59.89
25	5	AVON	3	**Ian LUCAS**	Norton - Jack Gooch	**2:41.865**	5	5	**35.248**	0.063	59.87

Bike 52 - No Transponder, please fit one for racing.

Weather / Track : Cloudy / Damp

These results are provisional until the conclusion of any judicial and technical matters.

Oulton Park International
Circuit Length = 2.6920 miles
Start: 08:47 Flag 09:00 End: 09:03

Clerk Of Course :		Timekeeper :

Results can be found at www.tsl-timing.com

Printed - 09:04 Saturday, 24 May 2014

BRITISH MOTOR CYCLE RACING CLUB
NATIONAL MOTORCYCLE MUSEUM
The Classic MOTORCYCLE
TSL SPORTS TIMING TIMING SOLUTIONS LTD
AVON TYRES
1793 Bonhams

BMCRC - MRO Championships 2014 - Rnd 4 @ Oulton Park

Bonhams Lansdowne British Historic Championship

QUALIFYING - LAP ANALYSIS

DIFF = Difference To Personal Best Lap

P1 121 Mike EDWARDS

LAP	LAP TIME		DIFF	MPH	TIME OF DAY
1 -	2:22.166		15.549	68.16	08:49:38.479
2 -	2:13.106	(3)	6.489	72.80	08:51:51.585
3 -	2:11.137	(2)	4.520	73.90	08:54:02.722
4 -	2:17.522	P	10.905	70.47	08:56:20.244
5 -	3:55.588		1:48.971	41.13	09:00:15.832
6 -	***2:06.617***	**(1)**		***76.54***	***09:02:22.449***

P2 79 Keith CLARKE

LAP	LAP TIME		DIFF	MPH	TIME OF DAY
1 -	2:29.145		20.698	64.97	08:49:42.470
2 -	2:17.334		8.887	70.56	08:51:59.804
3 -	2:15.325		6.878	71.61	08:54:15.129
4 -	2:11.899	(3)	3.452	73.47	08:56:27.028
5 -	2:12.231		3.784	73.29	08:58:39.259
6 -	2:10.777	(2)	2.330	74.10	09:00:50.036
7 -	***2:08.447***	**(1)**		***75.44***	***09:02:58.483***

P3 42 Alex SINCLAIR

LAP	LAP TIME		DIFF	MPH	TIME OF DAY
1 -	2:36.150		27.330	62.06	08:49:51.361
2 -	2:17.246		8.426	70.61	08:52:08.607
3 -	2:12.623		3.803	73.07	08:54:21.230
4 -	2:11.662	(3)	2.842	73.60	08:56:32.892
5 -	***2:08.820***	**(1)**		***75.23***	***08:58:41.712***
6 -	2:09.302	(2)	0.482	74.95	09:00:51.014

P4 4 Charlie WILLIAMS

LAP	LAP TIME		DIFF	MPH	TIME OF DAY
1 -	2:31.509		20.942	63.96	08:49:49.951
2 -	2:15.517		4.950	71.51	08:52:05.468
3 -	2:13.838	(3)	3.271	72.41	08:54:19.306
4 -	2:11.506	(2)	0.939	73.69	08:56:30.812
5 -	***2:10.567***	**(1)**		***74.22***	***08:58:41.379***
6 -	2:16.874	P	6.307	70.80	09:00:58.253

P5 68 Michael RUSSELL

LAP	LAP TIME		DIFF	MPH	TIME OF DAY
1 -	2:34.077		23.084	62.89	08:50:02.196
2 -	2:22.291		11.298	68.10	08:52:24.487
3 -	2:17.002		6.009	70.73	08:54:41.489
4 -	2:14.176	(3)	3.183	72.22	08:56:55.665
5 -	2:12.238	(2)	1.245	73.28	08:59:07.903
6 -	***2:10.993***	**(1)**		***73.98***	***09:01:18.896***

P6 67 Gordon RUSSELL

LAP	LAP TIME		DIFF	MPH	TIME OF DAY
1 -	2:30.192		16.756	64.52	08:49:42.380
2 -	2:19.694		6.258	69.37	08:52:02.074
3 -	2:17.937		4.501	70.25	08:54:20.011
4 -	2:14.958	(3)	1.522	71.80	08:56:34.969
5 -	2:14.166	(2)	0.730	72.23	08:58:49.135
6 -	***2:13.436***	**(1)**		***72.62***	***09:01:02.571***

P7 7 Duncan FITCHETT

LAP	LAP TIME		DIFF	MPH	TIME OF DAY
1 -	2:34.832		21.162	62.59	08:50:02.066

DIFF = Difference To Personal Best Lap

2 -	2:25.515		11.845	66.60	08:52:27.581
3 -	2:22.289		8.619	68.10	08:54:49.870
4 -	2:17.172	(3)	3.502	70.65	08:57:07.042
5 -	2:14.587	(2)	0.917	72.00	08:59:21.629
6 -	***2:13.670***	**(1)**		***72.50***	***09:01:35.299***

P8 37 Clive LING

LAP	LAP TIME		DIFF	MPH	TIME OF DAY
1 -	2:33.309		19.506	63.21	08:49:47.056
2 -	2:21.238		7.435	68.61	08:52:08.294
3 -	2:18.382		4.579	70.03	08:54:26.676
4 -	2:16.562	(2)	2.759	70.96	08:56:43.238
5 -	2:16.709	(3)	2.906	70.89	08:58:59.947
6 -	***2:13.803***	**(1)**		***72.42***	***09:01:13.750***

P9 12 Ian BAIN

LAP	LAP TIME		DIFF	MPH	TIME OF DAY
1 -	2:34.279		19.797	62.81	08:50:02.824
2 -	2:25.129		10.647	66.77	08:52:27.953
3 -	2:22.097		7.615	68.20	08:54:50.050
4 -	2:17.265	(3)	2.783	70.60	08:57:07.315
5 -	***2:14.482***	**(1)**		***72.06***	***08:59:21.797***
6 -	2:15.083	(2)	0.601	71.74	09:01:36.880

P10 15 Peter CREW

LAP	LAP TIME		DIFF	MPH	TIME OF DAY
1 -	2:37.937		20.907	61.36	08:50:07.550
2 -	2:24.623		7.593	67.01	08:52:32.173
3 -	2:22.707		5.677	67.91	08:54:54.880
4 -	2:20.710	(3)	3.680	68.87	08:57:15.590
5 -	2:20.496	(2)	3.466	68.97	08:59:36.086
6 -	***2:17.030***	**(1)**		***70.72***	***09:01:53.116***

P11 21 Andy REYNOLDS

LAP	LAP TIME		DIFF	MPH	TIME OF DAY
1 -	2:51.463		32.489	56.52	08:50:19.060
2 -	2:33.621		14.647	63.08	08:52:52.681
3 -	2:28.647		9.673	65.19	08:55:21.328
4 -	2:25.443	(3)	6.469	66.63	08:57:46.771
5 -	2:21.448	(2)	2.474	68.51	09:00:08.219
6 -	***2:18.974***	**(1)**		***69.73***	***09:02:27.193***

P12 17 Stuart TONGE

LAP	LAP TIME		DIFF	MPH	TIME OF DAY
1 -	2:40.026		21.035	60.56	08:49:56.028
2 -	2:27.932		8.941	65.51	08:52:23.960
3 -	2:26.460		7.469	66.17	08:54:50.420
4 -	2:24.773	(3)	5.782	66.94	08:57:15.193
5 -	2:22.452	(2)	3.461	68.03	08:59:37.645
6 -	***2:18.991***	**(1)**		***69.72***	***09:01:56.636***

P13 71 Mark PARRETT

LAP	LAP TIME		DIFF	MPH	TIME OF DAY
1 -	2:40.092		21.050	60.53	08:50:09.825
2 -	2:24.142		5.100	67.23	08:52:33.967
3 -	2:21.476	(3)	2.434	68.50	08:54:55.443
4 -	2:21.111	(2)	2.069	68.67	08:57:16.554
5 -	2:21.729		2.687	68.37	08:59:38.283
6 -	***2:19.042***	**(1)**		***69.70***	***09:01:57.325***

Weather / Track : Cloudy / Damp

Oulton Park International
Circuit Length = 2.6920 miles
Start: 08:47 Flag 09:00 End: 09:03

BMCRC - MRO Championships 2014 - Rnd 4 @ Oulton Park

Bonhams Lansdowne British Historic Championship

QUALIFYING - LAP ANALYSIS

DIFF = Difference To Personal Best Lap

P14 66 Richard ELLIS

LAP	LAP TIME	DIFF	MPH	TIME OF DAY
1 -	2:41.665	21.827	59.94	08:49:58.253
2 -	2:31.662	11.824	63.90	08:52:29.915
3 -	2:25.474	5.636	66.61	08:54:55.389
4 -	2:24.797 (3)	4.959	66.93	08:57:20.186
5 -	2:23.170 (2)	3.332	67.69	08:59:43.356
6 -	***2:19.838*** **(1)**		***69.30***	***09:02:03.194***

P15 52 Robin STOKES

LAP	LAP TIME	DIFF	MPH	TIME OF DAY
1 -	2:31.271 (2)	10.964	64.06	08:59:07.957
2 -	***2:20.307*** **(1)**		***69.07***	***09:01:28.264***

P16 149 Pete SWALLOW

LAP	LAP TIME	DIFF	MPH	TIME OF DAY
1 -	2:49.961	28.755	57.02	08:50:20.261
2 -	2:32.818	11.612	63.41	08:52:53.079
3 -	2:28.871	7.665	65.09	08:55:21.950
4 -	2:25.695 (3)	4.489	66.51	08:57:47.645
5 -	***2:21.206*** **(1)**		***68.63***	***09:00:08.851***
6 -	2:21.994 (2)	0.788	68.25	09:02:30.845

P17 13 Matt KIRBY

LAP	LAP TIME	DIFF	MPH	TIME OF DAY
1 -	2:46.671	21.528	58.14	08:50:04.243
2 -	2:30.214	5.071	64.51	08:52:34.457
3 -	2:28.599 (3)	3.456	65.21	08:55:03.056
4 -	***2:25.143*** **(1)**		***66.77***	***08:57:28.199***
5 -	2:26.251 (2)	1.108	66.26	08:59:54.450
6 -	2:32.361 **P**	7.218	63.60	09:02:26.811

P18 125 Mike FARRALL

LAP	LAP TIME	DIFF	MPH	TIME OF DAY
1 -	2:54.521	28.453	55.53	08:50:25.745
2 -	2:39.329	13.261	60.82	08:53:05.074
3 -	2:33.425	7.357	63.16	08:55:38.499
4 -	2:29.427 (3)	3.359	64.85	08:58:07.926
5 -	2:27.579 (2)	1.511	65.66	09:00:35.505
6 -	***2:26.068*** **(1)**		***66.34***	***09:03:01.573***

P19 27 Derek BUNNING

LAP	LAP TIME	DIFF	MPH	TIME OF DAY
1 -	2:50.585	23.634	56.81	08:50:18.505
2 -	2:35.365	8.414	62.37	08:52:53.870
3 -	2:29.272	2.321	64.92	08:55:23.142
4 -	2:27.805 (2)	0.854	65.56	08:57:50.947
5 -	***2:26.951*** **(1)**		***65.94***	***09:00:17.898***
6 -	2:28.052 (3)	1.101	65.45	09:02:45.950

P20 6 Chris CLARKE

LAP	LAP TIME	DIFF	MPH	TIME OF DAY
1 -	2:43.692	16.704	59.20	08:49:55.797
2 -	2:37.713	10.725	61.44	08:52:33.510
3 -	2:32.750	5.762	63.44	08:55:06.260
4 -	2:31.274 (3)	4.286	64.06	08:57:37.534
5 -	2:30.969 (2)	3.981	64.19	09:00:08.503

DIFF = Difference To Personal Best Lap

6 -	***2:26.988*** **(1)**		***65.93***	***09:02:35.491***

P21 3 Nick BEDFORD

LAP	LAP TIME	DIFF	MPH	TIME OF DAY
1 -	2:42.497	15.114	59.63	08:49:53.059
2 -	2:30.989	3.606	64.18	08:52:24.048
3 -	2:30.760	3.377	64.28	08:54:54.808
4 -	2:28.657 (2)	1.274	65.19	08:57:23.465
5 -	2:29.858 (3)	2.475	64.66	08:59:53.323
6 -	***2:27.383*** **(1)**		***65.75***	***09:02:20.706***

P22 45 Sebastian PEREZ

LAP	LAP TIME	DIFF	MPH	TIME OF DAY
1 -	2:53.481	25.647	55.86	08:50:09.898
2 -	2:38.030	10.196	61.32	08:52:47.928
3 -	2:33.934	6.100	62.95	08:55:21.862
4 -	2:31.726 (3)	3.892	63.87	08:57:53.588
5 -	2:28.984 (2)	1.150	65.04	09:00:22.572
6 -	***2:27.834*** **(1)**		***65.55***	***09:02:50.406***

P23 49 Paul BOWLING

LAP	LAP TIME	DIFF	MPH	TIME OF DAY
1 -	2:58.106	26.169	54.41	08:50:30.626
2 -	2:38.707	6.770	61.06	08:53:09.333
3 -	2:36.986	5.049	61.73	08:55:46.319
4 -	2:33.086 (3)	1.149	63.30	08:58:19.405
5 -	***2:31.937*** **(1)**		***63.78***	***09:00:51.342***
6 -	2:32.713 (2)	0.776	63.46	09:03:24.055

P24 30 Paul WALKER

LAP	LAP TIME	DIFF	MPH	TIME OF DAY
1 -	3:08.609 (3)	26.807	51.38	08:50:40.074
2 -	2:48.399 (2)	6.597	57.54	08:53:28.473
3 -	3:46.808	1:05.006	42.72	08:57:15.281
4 -	***2:41.802*** **(1)**		***59.89***	***08:59:57.083***

P25 5 Ian LUCAS

LAP	LAP TIME	DIFF	MPH	TIME OF DAY
1 -	3:09.175	27.310	51.22	08:50:41.215
2 -	2:51.291 (3)	9.426	56.57	08:53:32.506
3 -	2:52.287	10.422	56.25	08:56:24.793
4 -	2:43.436 (2)	1.571	59.29	08:59:08.229
5 -	***2:41.865*** **(1)**		***59.87***	***09:01:50.094***

Weather / Track : Cloudy / Damp

Oulton Park International
Circuit Length = 2.6920 miles
Start: 08:47 Flag 09:00 End: 09:03

THE LANSDOWNE CLASSIC SERIES

BMCRC - MRO Championships 2014 - Rnd 4 @ Oulton Park

Bonhams Lansdowne British Historic Championship

RACE 2 - GRID



Oulton Park International
Circuit Length = 2.6920 miles

These results are provisional until the conclusion of any judicial and technical matters.

Clerk Of Course :		Timekeeper :

Results can be found at www.tsl-timing.com

Printed - 09:05 Saturday, 24 May 2014

BRITISH MOTOR CYCLE RACING CLUB
NATIONAL MOTORCYCLE MUSEUM
The Classic MOTORCYCLE
TSL SPORTS TIMING TIMING SOLUTIONS LTD
AVON TYRES
1793 Bonhams

THE LANSDOWNE CLASSIC SERIES

BMCRC - MRO Championships 2014 - Rnd 4 @ Oulton Park

Bonhams Lansdowne British Historic Championship

RACE 2 - CLASSIFICATION

POS	NO	CL	PIC	NAME	ENTRY	LAPS	TIME	GAP	DIFF	MPH	BEST	ON
1	**121**	BBHGF	1	Mike EDWARDS	Matchless - Ripley Land	**7**	14:01.928			80.57	**1:58.860**	3
2	**68**	BBHGF	2	Michael RUSSELL	Norton - Richard Adams	**7**	14:06.464	**4.536**	4.536	80.14	**1:59.356**	4
3	**79**	BBHGF	3	Keith CLARKE	Norton - Nick Izzard	**7**	14:09.772	**7.844**	3.308	79.83	**1:59.700**	7
4	**7**	BBHGF	4	Duncan FITCHETT	Norton - GB Access	**7**	14:09.993	**8.065**	0.221	79.81	**1:59.629**	5
5	**42 ***	BBHGF	5	Alex SINCLAIR	Norton - GB Access	**7**	14:20.062	**18.134**	10.069	78.87	**1:59.337**	7
6	**4**		1	Charlie WILLIAMS	Works Norton -	**7**	14:23.629	**21.701**	3.567	78.55	**2:01.616**	2
7	**12**		2	Ian BAIN	Norton -	**7**	14:42.916	**40.988**	19.287	76.83	**2:04.980**	3
8	**15**	WRR	1	Peter CREW	Norton -	**7**	14:57.716	**55.788**	14.800	75.56	**2:05.186**	3
9	**17**	WRR	2	Stuart TONGE	Norton - Stuart Tonge Engineering	**7**	15:07.252	**1:05.324**	9.536	74.77	**2:07.669**	6
10	**21**	WRR	3	Andy REYNOLDS	Norton -	**7**	15:07.666	**1:05.738**	0.414	74.74	**2:07.814**	6
11	**66**	WRR	4	Richard ELLIS	Norton -	**7**	15:08.088	**1:06.160**	0.422	74.70	**2:06.537**	7
12	**149**	WRR	5	Pete SWALLOW	Norton -	**7**	15:12.548	**1:10.620**	4.460	74.34	**2:07.740**	6
13	**37**	WRR	6	Clive LING	BSA - Phil Pearson	**7**	15:15.235	**1:13.307**	2.687	74.12	**2:09.126**	5
14	**125**	TCM	1	Mike FARRALL	Rudge -	**7**	15:40.980	**1:39.052**	25.745	72.09	**2:11.018**	7
15	**52**	TCM	2	Robin STOKES	BSA - Dale Wilkinson	**7**	15:41.361	**1:39.433**	0.381	72.06	**2:11.724**	4
16	**45**	AVON	1	Sebastian PEREZ	AJS -	**7**	15:44.405	**1:42.477**	3.044	71.83	**2:12.579**	7
17	**3**	AVON	2	Nick BEDFORD	Norton -	**7**	15:48.540	**1:46.612**	4.135	71.51	**2:12.591**	6
18	**27**	WRR	7	Derek BUNNING	Matchless - Lynx Garage	**7**	16:00.022	**1:58.094**	11.482	70.66	**2:14.224**	3
19	**6**	BBHGF	6	Chris CLARKE	Norton - Nick Izzard	**6**	14:14.964	**1 Lap**	1 Lap	68.01	**2:20.499**	6
20	**49**	WRR	8	Paul BOWLING	Matchless - Icewatch	**6**	14:43.149	**1 Lap**	28.185	65.84	**2:23.778**	3

NOT CLASSIFIED

DNF	**71**	BBHGF		Mark PARRETT	Norton - Chas Mortimer Ltd	**4**	8:41.585	**3 Laps**	2 Laps	74.32	**2:05.831**	2
DNF	**67**	WRR		Gordon RUSSELL	Norton -	**3**	6:24.549	**4 Laps**	1 Lap	75.60	**2:04.636**	2
DNF	**13**	WRR		Matt KIRBY	Norton -	**1**	2:26.029	**6 Laps**	2 Laps	66.36	**2:26.029**	1
DNF	**5**	AVON		Ian LUCAS	Norton - Jack Gooch	**1**	2:38.279	**6 Laps**	12.250	61.22	**2:38.279**	1
DNF	**30**			Paul WALKER	Norton -	**0**						

FASTEST LAP

121	BBHGF	Mike EDWARDS	Matchless - Ripley Land	**3**	1:58.860	81.53 mph	131.21 kph
4		Charlie WILLIAMS	Works Norton -	**2**	2:01.616	79.68 mph	128.24 kph
67	WRR	Gordon RUSSELL	Norton -	**2**	2:04.636	77.75 mph	125.13 kph
125	TCM	Mike FARRALL	Rudge -	**7**	2:11.018	73.96 mph	119.04 kph
45	AVON	Sebastian PEREZ	AJS -	**7**	2:12.579	73.09 mph	117.64 kph

*** BIKE 42 - 10 SECOND PENALTY, MISSED CHICANE.**

Weather / Track : Cloudy / Dry

These results are provisional until the conclusion of any judicial and technical matters.

Oulton Park International
Circuit Length = 2.6920 miles
Start: 11:28 Flag 11:42 End: 11:44

Clerk Of Course :		Timekeeper :

Results can be found at www.tsl-timing.com

Printed - 11:45 Saturday, 24 May 2014

BRITISH MOTOR CYCLE RACING CLUB
NATIONAL MOTORCYCLE MUSEUM
The Classic MOTORCYCLE
TSL SPORTS TIMING TIMING SOLUTIONS LTD
AVON TYRES
Bonhams 1793

BMCRC - MRO Championships 2014 - Rnd 4 @ Oulton Park

Bonhams Lansdowne British Historic Championship

RACE 2 - LAP CHART

LAP 1

NO	BEHIND	LAP TIME
121		2:04.613
42	1.940	2:06.553
68	2.836	2:07.449
79	3.607	2:08.220
7	3.696	2:08.309
4	4.399	2:09.012
12	5.681	2:10.294
71	8.242	2:12.855
67	10.117	2:14.730
15	10.634	2:15.247
21	11.201	2:15.814
37	11.889	2:16.502
17	12.504	2:17.117
66	13.680	2:18.293
149	13.958	2:18.571
52	16.731	2:21.344
125	17.996	2:22.609
3	19.231	2:23.844
45	19.377	2:23.990
27	19.851	2:24.464
13	21.416	2:26.029
6	23.125	2:27.738
49	29.970	2:34.583
5	33.666	2:38.279

LAP 2

NO	BEHIND	LAP TIME
121		1:59.284
68	4.013	2:00.461
42	4.238	2:01.582
79	4.479	2:00.156
7	6.314	2:01.902
4	6.731	2:01.616
12	11.804	2:05.407
71	14.789	2:05.831
67	15.469	2:04.636
15	16.736	2:05.386
21	20.988	2:09.071
17	21.803	2:08.583
37	22.142	2:09.537
66	24.250	2:09.854
149	24.978	2:10.304
52	30.256	2:12.809
125	33.044	2:14.332
45	34.597	2:14.504
3	35.254	2:15.307
27	35.730	2:15.163
6	44.707	2:20.866
49	55.706	2:25.020

LAP 3

NO	BEHIND	LAP TIME
121		1:58.860
68	4.918	1:59.765
79	6.311	2:00.692
42	6.711	2:01.333
7	8.178	2:00.724
4	10.247	2:02.376
12	17.924	2:04.980
67	21.792	2:05.183
71	21.932	2:06.003
15	23.062	2:05.186
21	31.145	2:09.017
17	32.233	2:09.290
37	32.740	2:09.458
66	35.081	2:09.691
149	36.250	2:10.132
52	44.062	2:12.666
125	48.200	2:14.016
45	49.558	2:13.821
3	50.283	2:13.889
27	51.094	2:14.224
6	1:07.561	2:21.714
49	1:20.624	2:23.778

LAP 4

NO	BEHIND	LAP TIME
121		1:59.211
68	5.063	1:59.356
79	7.653	2:00.553
42	7.887	2:00.387
7	8.706	1:59.739
4	13.140	2:02.104
12	23.713	2:05.000
15	33.001	2:09.150
71	39.617	2:16.896 **P**
21	41.303	2:09.369
17	41.428	2:08.406
37	43.620	2:10.091
66	43.862	2:07.992
149	46.623	2:09.584
52	56.575	2:11.724
125	1:03.369	2:14.380
45	1:04.230	2:13.883
3	1:05.695	2:14.623
27	1:08.826	2:16.943
6	1:30.944	2:22.594
49	1:48.660	2:27.247

LAP 5

NO	BEHIND	LAP TIME
121		1:59.484
68	5.096	1:59.517
79	8.223	2:00.054
42	8.613	2:00.210
7	8.851	1:59.629
4	15.819	2:02.163
12	29.912	2:05.683
15	39.953	2:06.436
21	50.180	2:08.361
17	50.449	2:08.505
66	52.679	2:08.301
37	53.262	2:09.126
149	55.505	2:08.366
52	1:09.439	2:12.348
125	1:16.489	2:12.604
45	1:17.540	2:12.794
3	1:18.900	2:12.689
27	1:24.854	2:15.512
6	1:53.013	2:21.553

LAP 6

NO	BEHIND	LAP TIME
121		1:59.768
68	5.387	2:00.059
79	8.852	2:00.397
7	9.110	2:00.027
42	9.505	2:00.660
49	1 Lap	2:27.661
4	18.648	2:02.597
12	35.773	2:05.629
15	47.964	2:07.779
21	58.226	2:07.814
17	58.350	2:07.669
66	1:00.331	2:07.420
149	1:03.477	2:07.740
37	1:03.755	2:10.261
52	1:24.014	2:14.343
125	1:28.742	2:12.021
45	1:30.606	2:12.834
3	1:31.723	2:12.591
27	1:41.866	2:16.780

LAP 7

NO	BEHIND	LAP TIME
121		2:00.708
68	4.536	1:59.857
79	7.844	1:59.700
7	8.065	1:59.663
42	8.134	1:59.337
6	1 Lap	2:20.499
4	21.701	2:03.761
12	40.988	2:05.923
49	1 Lap	2:24.860
15	55.788	2:08.532
17	1:05.324	2:07.682
21	1:05.738	2:08.220
66	1:06.160	2:06.537
149	1:10.620	2:07.851
37	1:13.307	2:10.260
125	1:39.052	2:11.018
52	1:39.433	2:16.127
45	1:42.477	2:12.579
3	1:46.612	2:15.597
27	1:58.094	2:16.936

Weather / Track : Cloudy / Dry

Oulton Park International
Circuit Length = 2.6920 miles
Start: 11:28 Flag 11:42 End: 11:44

Results can be found at www.tsl-timing.com

Printed - 11:46 Saturday, 24 May 2014

BMCRC - MRO Championships 2014 - Rnd 4 @ Oulton Park

Bonhams Lansdowne British Historic Championship

RACE 2 - LAP ANALYSIS

DIFF = Difference To Personal Best Lap

P1 121 Mike EDWARDS

LAP	LAP TIME		DIFF	MPH	TIME OF DAY
1 -	2:04.613		5.753	77.77	11:30:43.240
2 -	1:59.284	(3)	0.424	81.24	11:32:42.524
3 -	***1:58.860***	**(1)**		***81.53***	***11:34:41.384***
4 -	1:59.211	(2)	0.351	81.29	11:36:40.595
5 -	1:59.484		0.624	81.10	11:38:40.079
6 -	1:59.768		0.908	80.91	11:40:39.847
7 -	2:00.708		1.848	80.28	11:42:40.555

P2 68 Michael RUSSELL

LAP	LAP TIME		DIFF	MPH	TIME OF DAY
1 -	2:07.449		8.093	76.04	11:30:46.076
2 -	2:00.461		1.105	80.45	11:32:46.537
3 -	1:59.765	(3)	0.409	80.91	11:34:46.302
4 -	***1:59.356***	**(1)**		***81.19***	***11:36:45.658***
5 -	1:59.517	(2)	0.161	81.08	11:38:45.175
6 -	2:00.059		0.703	80.72	11:40:45.234
7 -	1:59.857		0.501	80.85	11:42:45.091

P3 79 Keith CLARKE

LAP	LAP TIME		DIFF	MPH	TIME OF DAY
1 -	2:08.220		8.520	75.58	11:30:46.847
2 -	2:00.156	(3)	0.456	80.65	11:32:47.003
3 -	2:00.692		0.992	80.29	11:34:47.695
4 -	2:00.553		0.853	80.39	11:36:48.248
5 -	2:00.054	(2)	0.354	80.72	11:38:48.302
6 -	2:00.397		0.697	80.49	11:40:48.699
7 -	***1:59.700***	**(1)**		***80.96***	***11:42:48.399***

P4 7 Duncan FITCHETT

LAP	LAP TIME		DIFF	MPH	TIME OF DAY
1 -	2:08.309		8.680	75.53	11:30:46.936
2 -	2:01.902		2.273	79.50	11:32:48.838
3 -	2:00.724		1.095	80.27	11:34:49.562
4 -	1:59.739	(3)	0.110	80.93	11:36:49.301
5 -	***1:59.629***	**(1)**		***81.01***	***11:38:48.930***
6 -	2:00.027		0.398	80.74	11:40:48.957
7 -	1:59.663	(2)	0.034	80.98	11:42:48.620

P5 42 Alex SINCLAIR

LAP	LAP TIME		DIFF	MPH	TIME OF DAY
1 -	2:06.553		7.216	76.57	11:30:45.180
2 -	2:01.582		2.245	79.71	11:32:46.762
3 -	2:01.333		1.996	79.87	11:34:48.095
4 -	2:00.387	(3)	1.050	80.50	11:36:48.482
5 -	2:00.210	(2)	0.873	80.61	11:38:48.692
6 -	2:00.660		1.323	80.31	11:40:49.352
7 -	***1:59.337***	**(1)**		***81.20***	***11:42:48.689***

P6 4 Charlie WILLIAMS

LAP	LAP TIME		DIFF	MPH	TIME OF DAY
1 -	2:09.012		7.396	75.11	11:30:47.639
2 -	***2:01.616***	**(1)**		***79.68***	***11:32:49.255***
3 -	2:02.376		0.760	79.19	11:34:51.631
4 -	2:02.104	(2)	0.488	79.36	11:36:53.735
5 -	2:02.163	(3)	0.547	79.33	11:38:55.898
6 -	2:02.597		0.981	79.05	11:40:58.495
7 -	2:03.761		2.145	78.30	11:43:02.256

DIFF = Difference To Personal Best Lap

P7 12 Ian BAIN

LAP	LAP TIME		DIFF	MPH	TIME OF DAY
1 -	2:10.294		5.314	74.38	11:30:48.921
2 -	2:05.407	(3)	0.427	77.27	11:32:54.328
3 -	***2:04.980***	**(1)**		***77.54***	***11:34:59.308***
4 -	2:05.000	(2)	0.020	77.53	11:37:04.308
5 -	2:05.683		0.703	77.10	11:39:09.991
6 -	2:05.629		0.649	77.14	11:41:15.620
7 -	2:05.923		0.943	76.96	11:43:21.543

P8 15 Peter CREW

LAP	LAP TIME		DIFF	MPH	TIME OF DAY
1 -	2:15.247		10.061	71.65	11:30:53.874
2 -	2:05.386	(2)	0.200	77.29	11:32:59.260
3 -	***2:05.186***	**(1)**		***77.41***	***11:35:04.446***
4 -	2:09.150		3.964	75.03	11:37:13.596
5 -	2:06.436	(3)	1.250	76.64	11:39:20.032
6 -	2:07.779		2.593	75.84	11:41:27.811
7 -	2:08.532		3.346	75.39	11:43:36.343

P9 17 Stuart TONGE

LAP	LAP TIME		DIFF	MPH	TIME OF DAY
1 -	2:17.117		9.448	70.67	11:30:55.744
2 -	2:08.583		0.914	75.37	11:33:04.327
3 -	2:09.290		1.621	74.95	11:35:13.617
4 -	2:08.406	(3)	0.737	75.47	11:37:22.023
5 -	2:08.505		0.836	75.41	11:39:30.528
6 -	***2:07.669***	**(1)**		***75.90***	***11:41:38.197***
7 -	2:07.682	(2)	0.013	75.90	11:43:45.879

P10 21 Andy REYNOLDS

LAP	LAP TIME		DIFF	MPH	TIME OF DAY
1 -	2:15.814		8.000	71.35	11:30:54.441
2 -	2:09.071		1.257	75.08	11:33:03.512
3 -	2:09.017		1.203	75.11	11:35:12.529
4 -	2:09.369		1.555	74.91	11:37:21.898
5 -	2:08.361	(3)	0.547	75.50	11:39:30.259
6 -	***2:07.814***	**(1)**		***75.82***	***11:41:38.073***
7 -	2:08.220	(2)	0.406	75.58	11:43:46.293

P11 66 Richard ELLIS

LAP	LAP TIME		DIFF	MPH	TIME OF DAY
1 -	2:18.293		11.756	70.07	11:30:56.920
2 -	2:09.854		3.317	74.63	11:33:06.774
3 -	2:09.691		3.154	74.72	11:35:16.465
4 -	2:07.992	(3)	1.455	75.71	11:37:24.457
5 -	2:08.301		1.764	75.53	11:39:32.758
6 -	2:07.420	(2)	0.883	76.05	11:41:40.178
7 -	***2:06.537***	**(1)**		***76.58***	***11:43:46.715***

P12 149 Pete SWALLOW

LAP	LAP TIME		DIFF	MPH	TIME OF DAY
1 -	2:18.571		10.831	69.93	11:30:57.198
2 -	2:10.304		2.564	74.37	11:33:07.502
3 -	2:10.132		2.392	74.47	11:35:17.634
4 -	2:09.584		1.844	74.78	11:37:27.218
5 -	2:08.366	(3)	0.626	75.49	11:39:35.584
6 -	***2:07.740***	**(1)**		***75.86***	***11:41:43.324***

Weather / Track : Cloudy / Dry

Oulton Park International
Circuit Length = 2.6920 miles
Start: 11:28 Flag 11:42 End: 11:44

BMCRC - MRO Championships 2014 - Rnd 4 @ Oulton Park

Bonhams Lansdowne British Historic Championship

RACE 2 - LAP ANALYSIS

DIFF = Difference To Personal Best Lap

7 -	2:07.851 **(2)**	0.111	75.80	11:43:51.175

P13 37 Clive LING

LAP	LAP TIME	DIFF	MPH	TIME OF DAY
1 -	2:16.502	7.376	70.99	11:30:55.129
2 -	2:09.537 **(3)**	0.411	74.81	11:33:04.666
3 -	2:09.458 **(2)**	0.332	74.86	11:35:14.124
4 -	2:10.091	0.965	74.49	11:37:24.215
5 -	***2:09.126*** **(1)**		***75.05***	***11:39:33.341***
6 -	2:10.261	1.135	74.39	11:41:43.602
7 -	2:10.260	1.134	74.39	11:43:53.862

P14 125 Mike FARRALL

LAP	LAP TIME	DIFF	MPH	TIME OF DAY
1 -	2:22.609	11.591	67.95	11:31:01.236
2 -	2:14.332	3.314	72.14	11:33:15.568
3 -	2:14.016	2.998	72.31	11:35:29.584
4 -	2:14.380	3.362	72.11	11:37:43.964
5 -	2:12.604 **(3)**	1.586	73.08	11:39:56.568
6 -	2:12.021 **(2)**	1.003	73.40	11:42:08.589
7 -	***2:11.018*** **(1)**		***73.96***	***11:44:19.607***

P15 52 Robin STOKES

LAP	LAP TIME	DIFF	MPH	TIME OF DAY
1 -	2:21.344	9.620	68.56	11:30:59.971
2 -	2:12.809	1.085	72.97	11:33:12.780
3 -	2:12.666 **(3)**	0.942	73.05	11:35:25.446
4 -	***2:11.724*** **(1)**		***73.57***	***11:37:37.170***
5 -	2:12.348 **(2)**	0.624	73.22	11:39:49.518
6 -	2:14.343	2.619	72.13	11:42:03.861
7 -	2:16.127	4.403	71.19	11:44:19.988

P16 45 Sebastian PEREZ

LAP	LAP TIME	DIFF	MPH	TIME OF DAY
1 -	2:23.990	11.411	67.30	11:31:02.617
2 -	2:14.504	1.925	72.05	11:33:17.121
3 -	2:13.821	1.242	72.41	11:35:30.942
4 -	2:13.883	1.304	72.38	11:37:44.825
5 -	2:12.794 **(2)**	0.215	72.97	11:39:57.619
6 -	2:12.834 **(3)**	0.255	72.95	11:42:10.453
7 -	***2:12.579*** **(1)**		***73.09***	***11:44:23.032***

P17 3 Nick BEDFORD

LAP	LAP TIME	DIFF	MPH	TIME OF DAY
1 -	2:23.844	11.253	67.37	11:31:02.471
2 -	2:15.307	2.716	71.62	11:33:17.778
3 -	2:13.889 **(3)**	1.298	72.38	11:35:31.667
4 -	2:14.623	2.032	71.98	11:37:46.290
5 -	2:12.689 **(2)**	0.098	73.03	11:39:58.979
6 -	***2:12.591*** **(1)**		***73.09***	***11:42:11.570***
7 -	2:15.597	3.006	71.47	11:44:27.167

P18 27 Derek BUNNING

LAP	LAP TIME	DIFF	MPH	TIME OF DAY
1 -	2:24.464	10.240	67.08	11:31:03.091
2 -	2:15.163 **(2)**	0.939	71.70	11:33:18.254
3 -	***2:14.224*** **(1)**		***72.20***	***11:35:32.478***
4 -	2:16.943	2.719	70.76	11:37:49.421
5 -	2:15.512 **(3)**	1.288	71.51	11:40:04.933

DIFF = Difference To Personal Best Lap

6 -	2:16.780	2.556	70.85	11:42:21.713
7 -	2:16.936	2.712	70.77	11:44:38.649

P19 6 Chris CLARKE

LAP	LAP TIME	DIFF	MPH	TIME OF DAY
1 -	2:27.738	7.239	65.59	11:31:06.365
2 -	2:20.866 **(2)**	0.367	68.79	11:33:27.231
3 -	2:21.714	1.215	68.38	11:35:48.945
4 -	2:22.594	2.095	67.96	11:38:11.539
5 -	2:21.553 **(3)**	1.054	68.46	11:40:33.092
6 -	***2:20.499*** **(1)**		***68.97***	***11:42:53.591***

P20 49 Paul BOWLING

LAP	LAP TIME	DIFF	MPH	TIME OF DAY
1 -	2:34.583	10.805	62.69	11:31:13.210
2 -	2:25.020 **(3)**	1.242	66.82	11:33:38.230
3 -	***2:23.778*** **(1)**		***67.40***	***11:36:02.008***
4 -	2:27.247	3.469	65.81	11:38:29.255
5 -	2:27.661	3.883	65.63	11:40:56.916
6 -	2:24.860 **(2)**	1.082	66.90	11:43:21.776

P21 71 Mark PARRETT

LAP	LAP TIME	DIFF	MPH	TIME OF DAY
1 -	2:12.855 **(3)**	7.024	72.94	11:30:51.482
2 -	***2:05.831*** **(1)**		***77.01***	***11:32:57.313***
3 -	2:06.003 **(2)**	0.172	76.91	11:35:03.316
4 -	2:16.896 **P**	11.065	70.79	11:37:20.212

P22 67 Gordon RUSSELL

LAP	LAP TIME	DIFF	MPH	TIME OF DAY
1 -	2:14.730 **(3)**	10.094	71.93	11:30:53.357
2 -	***2:04.636*** **(1)**		***77.75***	***11:32:57.993***
3 -	2:05.183 **(2)**	0.547	77.41	11:35:03.176

P23 13 Matt KIRBY

LAP	LAP TIME	DIFF	MPH	TIME OF DAY
1 -	***2:26.029*** **(1)**		***66.36***	***11:31:04.656***

P24 5 Ian LUCAS

LAP	LAP TIME	DIFF	MPH	TIME OF DAY
1 -	***2:38.279*** **(1)**		***61.22***	***11:31:16.906***

Weather / Track : Cloudy / Dry

Oulton Park International
Circuit Length = 2.6920 miles
Start: 11:28 Flag 11:42 End: 11:44

THE LANSDOWNE CLASSIC SERIES

BMCRC - MRO Championships 2014 - Rnd 4 @ Oulton Park

Bonhams Lansdowne British Historic Championship

RACE 10 - GRID



Oulton Park International
Circuit Length = 2.6920 miles

These results are provisional until the conclusion of any judicial and technical matters.

Clerk Of Course :		Timekeeper :

Results can be found at www.tsl-timing.com

Printed - 11:48 Saturday, 24 May 2014

BRITISH MOTOR CYCLE RACING CLUB
NATIONAL MOTORCYCLE MUSEUM
The Classic MOTORCYCLE
TSL SPORTS TIMING TIMING SOLUTIONS LTD
AVON TYRES
1793 Bonhams

THE LANSDOWNE CLASSIC SERIES

BMCRC - MRO Championships 2014 - Rnd 4 @ Oulton Park

Bonhams Lansdowne British Historic Championship

RACE 2 - CLASSIFICATION

POS	NO	CL	PIC	NAME	ENTRY	LAPS	TIME	GAP	DIFF	MPH	BEST	ON
1	**121**	BBHGF	1	Mike EDWARDS	Matchless - Ripley Land	**10**	19:49.174			81.49	**1:57.642**	7
2	**68**	BBHGF	2	Michael RUSSELL	Norton - Richard Adams	**10**	19:49.246	**0.072**	0.072	81.49	**1:57.546**	2
3	**42**	BBHGF	3	Alex SINCLAIR	Norton - GB Access	**10**	19:54.885	**5.711**	5.639	81.10	**1:57.608**	5
4	**7**	BBHGF	4	Duncan FITCHETT	Norton - GB Access	**10**	19:54.963	**5.789**	0.078	81.10	**1:57.897**	2
5	**4**		1	Charlie WILLIAMS	Works Norton -	**10**	20:11.952	**22.778**	16.989	79.96	**1:59.739**	10
6	**79**	BBHGF	5	Keith CLARKE	Norton - Nick Izzard	**10**	20:11.977	**22.803**	0.025	79.96	**1:59.991**	10
7	**15**	WRR	1	Peter CREW	Norton -	**10**	21:00.044	**1:10.870**	48.067	76.91	**2:03.893**	10
8	**12**		2	Ian BAIN	Norton -	**10**	21:00.464	**1:11.290**	0.420	76.88	**2:03.890**	2
9	**67**	WRR	2	Gordon RUSSELL	Norton -	**10**	21:08.424	**1:19.250**	7.960	76.40	**2:04.877**	9
10	**17**	WRR	3	Stuart TONGE	Norton - Stuart Tonge Engineering	**10**	21:09.439	**1:20.265**	1.015	76.34	**2:05.127**	9
11	**21**	WRR	4	Andy REYNOLDS	Norton -	**10**	21:09.843	**1:20.669**	0.404	76.31	**2:05.054**	8
12	**149**	WRR	5	Pete SWALLOW	Norton -	**10**	21:33.218	**1:44.044**	23.375	74.93	**2:07.241**	8
13	**37**	WRR	6	Clive LING	BSA - Phil Pearson	**10**	21:40.917	**1:51.743**	7.699	74.49	**2:08.632**	7
14	**13**	WRR	7	Matt KIRBY	Norton -	**10**	21:41.585	**1:52.411**	0.668	74.45	**2:07.945**	10
15	**66**	WRR	8	Richard ELLIS	Norton -	**10**	21:47.605	**1:58.431**	6.020	74.11	**2:08.568**	7
16	**45**	AVON	1	Sebastian PEREZ	AJS -	**9**	20:16.821	**1 Lap**	1 Lap	71.67	**2:11.081**	9
17	**3**	AVON	2	Nick BEDFORD	Norton -	**9**	20:18.485	**1 Lap**	1.664	71.58	**2:12.689**	9
18	**5**	AVON	3	Ian LUCAS	Norton - Jack Gooch	**9**	21:41.329	**1 Lap**	1:22.844	67.02	**2:21.412**	7
19	**49**	WRR	9	Paul BOWLING	Matchless - Icewatch	**9**	22:08.870	**1 Lap**	27.541	65.63	**2:21.178**	2
					NOT CLASSIFIED							
DNF	**30**			Paul WALKER	Norton -	**3**	7:24.932	**7 Laps**	6 Laps	65.34	**2:25.159**	3
DNF	**52**	TCM		Robin STOKES	BSA - Dale Wilkinson	**1**	2:45.543	**9 Laps**	2 Laps	58.54		
DNF	**125**	TCM		Mike FARRALL	Rudge -	**0**						
DNF	**6**	BBHGF		Chris CLARKE	Norton - Nick Izzard	**0**						
DNF	**41**			Sam RHODES	Velocette -	**0**						

FASTEST LAP

68	BBHGF	Michael RUSSELL	Norton - Richard Adams	**2**	1:57.546	82.44 mph	132.68 kph
4		Charlie WILLIAMS	Works Norton -	**10**	1:59.739	80.93 mph	130.25 kph
15	WRR	Peter CREW	Norton -	**10**	2:03.893	78.22 mph	125.88 kph
45	AVON	Sebastian PEREZ	AJS -	**9**	2:11.081	73.93 mph	118.98 kph

Weather / Track : Cloudy / Dry

These results are provisional until the conclusion of any judicial and technical matters.

Oulton Park International
Circuit Length = 2.6920 miles
Start: 10:01 Flag 10:20 End: 10:23

Clerk Of Course :		Timekeeper :

Results can be found at www.tsl-timing.com

Printed - 10:24 Monday, 26 May 2014

BRITISH MOTOR CYCLE RACING CLUB
NATIONAL MOTORCYCLE MUSEUM
The Classic MotorCycle
TSL SPORTS TIMING TIMING SOLUTIONS LTD
AVON TYRES
1793 Bonhams

BMCRC - MRO Championships 2014 - Rnd 4 @ Oulton Park

Bonhams Lansdowne British Historic Championship

RACE 2 - LAP CHART

LAP 1

NO	BEHIND	LAP TIME	
121		2:03.472	
42	0.217	2:03.689	
68	1.588	2:05.060	
7	2.321	2:05.793	
79	2.806	2:06.278	
4	3.116	2:06.588	
12	4.747	2:08.219	
15	7.148	2:10.620	
21	8.647	2:12.119	
67	9.409	2:12.881	
17	10.622	2:14.094	
37	11.414	2:14.886	
13	12.555	2:16.027	
66	13.613	2:17.085	
149	17.207	2:20.679	
45	17.797	2:21.269	
3	18.619	2:22.091	
49	23.732	2:27.204	
5	28.881	2:32.353	
30	29.828	2:33.300	
52	42.071	2:45.543	**P**
66	37.782	2:11.439	
45	50.282	2:15.737	
3	50.770	2:15.988	
49	1:11.789	2:23.681	
5	1:24.204	2:26.454	
30	1:24.658	2:25.159	

LAP 2

NO	BEHIND	LAP TIME
121		1:58.097
68	1.037	1:57.546
42	1.636	1:59.516
7	2.121	1:57.897
4	5.122	2:00.103
79	5.317	2:00.608
12	10.540	2:03.890
15	13.955	2:04.904
67	17.995	2:06.683
21	18.235	2:07.685
17	18.407	2:05.882
13	23.830	2:09.372
37	24.745	2:11.428
66	25.048	2:09.532
149	27.029	2:07.919
45	33.250	2:13.550
3	33.487	2:12.965
49	46.813	2:21.178
5	56.455	2:25.671
30	58.204	2:26.473

LAP 3

NO	BEHIND	LAP TIME
68		1:57.668
121	0.357	1:59.062
42	1.507	1:58.576
7	1.895	1:58.479
4	7.049	2:00.632
79	7.149	2:00.537
12	17.510	2:05.675
15	21.422	2:06.172
67	26.598	2:07.308
21	26.812	2:07.282
17	28.102	2:08.400
13	35.752	2:10.627
37	36.458	2:10.418
149	36.861	2:08.537

LAP 4

NO	BEHIND	LAP TIME
121		1:57.721
68	0.021	1:58.099
7	2.495	1:58.678
42	2.569	1:59.140
79	9.680	2:00.609
4	9.943	2:00.972
12	24.685	2:05.253
15	29.187	2:05.843
67	35.022	2:06.502
21	35.571	2:06.837
17	36.110	2:06.086
13	46.912	2:09.238
149	47.218	2:08.435
37	47.994	2:09.614
66	49.093	2:09.389
3	1:07.854	2:15.162
45	1:08.140	2:15.936
49	1:39.453	2:25.742
5	1:50.569	2:24.443

LAP 5

NO	BEHIND	LAP TIME
121		1:58.556
68	0.097	1:58.632
42	1.621	1:57.608
7	2.347	1:58.408
4	11.967	2:00.580
79	12.114	2:00.990
12	33.270	2:07.141
15	36.737	2:06.106
17	43.842	2:06.288
67	43.990	2:07.524
21	44.676	2:07.661
149	57.998	2:09.336
13	58.650	2:10.294
37	59.024	2:09.586
66	59.351	2:08.814
45	1:24.515	2:14.931
3	1:24.927	2:15.629

LAP 6

NO	BEHIND	LAP TIME
68		1:58.779
121	0.199	1:59.075
7	1.895	1:58.424
42	2.846	2:00.101
49	1 Lap	2:26.383
4	14.266	2:01.175
79	14.438	2:01.200
5	1 Lap	2:23.905
12	40.580	2:06.186
15	44.427	2:06.566
17	51.171	2:06.205
67	51.635	2:06.521
21	52.529	2:06.729
149	1:07.249	2:08.127
13	1:08.653	2:08.879
37	1:09.493	2:09.345
66	1:10.749	2:10.274
3	1:40.580	2:14.529
45	1:40.839	2:15.200

LAP 7

NO	BEHIND	LAP TIME
68		1:57.625
121	0.216	1:57.642
42	5.042	1:59.821
7	5.373	2:01.103
4	17.985	2:01.344
79	18.080	2:01.267
49	1 Lap	2:30.850
5	1 Lap	2:22.338
12	48.382	2:05.427
15	52.266	2:05.464
17	59.284	2:05.738
67	59.808	2:05.798
21	1:00.773	2:05.869
149	1:17.002	2:07.378
37	1:20.500	2:08.632
13	1:20.858	2:09.830
66	1:21.692	2:08.568
3	1:58.039	2:15.084
45	1:58.227	2:15.013

LAP 8

NO	BEHIND	LAP TIME
121		1:58.149
68	0.139	1:58.504
42	5.576	1:58.899
7	5.954	1:58.946
79	19.929	2:00.214
4	19.984	2:00.364
12	58.633	2:08.616
15	59.939	2:06.038
5	1 Lap	2:21.412
17	1:06.218	2:05.299
67	1:06.816	2:05.373
21	1:07.462	2:05.054
49	1 Lap	2:31.425
149	1:25.878	2:07.241
37	1:30.942	2:08.807
13	1:32.292	2:09.799
66	1:33.563	2:10.236

LAP 9

NO	BEHIND	LAP TIME
121		1:58.611
68	0.127	1:58.599
7	5.436	1:58.093
42	5.506	1:58.541
45	1 Lap	2:14.104
3	1 Lap	2:14.348
79	21.601	2:00.283
4	21.828	2:00.455
12	1:04.847	2:04.825
15	1:05.766	2:04.438
17	1:12.734	2:05.127
67	1:13.082	2:04.877
21	1:14.178	2:05.327
5	1 Lap	2:21.842
149	1:35.406	2:08.139
37	1:41.757	2:09.426
13	1:43.255	2:09.574
66	1:45.158	2:10.206
49	1 Lap	2:31.604

LAP 10

NO	BEHIND	LAP TIME
121		1:58.789
68	0.072	1:58.734
42	5.711	1:58.994
7	5.789	1:59.142
4	22.778	1:59.739
79	22.803	1:59.991
45	1 Lap	2:11.081
3	1 Lap	2:12.689
15	1:10.870	2:03.893
12	1:11.290	2:05.232
67	1:19.250	2:04.957
17	1:20.265	2:06.320
21	1:20.669	2:05.280
149	1:44.044	2:07.427
37	1:51.743	2:08.775
5	1 Lap	2:22.911
13	1:52.411	2:07.945
66	1:58.431	2:12.062
49	1 Lap	2:30.803

Weather / Track : Cloudy / Dry

Oulton Park International
Circuit Length = 2.6920 miles
Start: 10:01 Flag 10:20 End: 10:23

Results can be found at www.tsl-timing.com

Printed - 10:25 Monday, 26 May 2014

BMCRC - MRO Championships 2014 - Rnd 4 @ Oulton Park

Bonhams Lansdowne British Historic Championship

RACE 2 - LAP ANALYSIS

DIFF = Difference To Personal Best Lap

P1 121 Mike EDWARDS

LAP	LAP TIME		DIFF	MPH	TIME OF DAY
1 -	2:03.472		5.830	78.48	10:03:12.379
2 -	1:58.097	(3)	0.455	82.06	10:05:10.476
3 -	1:59.062		1.420	81.39	10:07:09.538
4 -	1:57.721	(2)	0.079	82.32	10:09:07.259
5 -	1:58.556		0.914	81.74	10:11:05.815
6 -	1:59.075		1.433	81.38	10:13:04.890
7 -	***1:57.642***	**(1)**		***82.37***	***10:15:02.532***
8 -	1:58.149		0.507	82.02	10:17:00.681
9 -	1:58.611		0.969	81.70	10:18:59.292
10 -	1:58.789		1.147	81.58	10:20:58.081

P2 68 Michael RUSSELL

LAP	LAP TIME		DIFF	MPH	TIME OF DAY
1 -	2:05.060		7.514	77.49	10:03:13.967
2 -	***1:57.546***	**(1)**		***82.44***	***10:05:11.513***
3 -	1:57.668	(3)	0.122	82.36	10:07:09.181
4 -	1:58.099		0.553	82.06	10:09:07.280
5 -	1:58.632		1.086	81.69	10:11:05.912
6 -	1:58.779		1.233	81.59	10:13:04.691
7 -	1:57.625	(2)	0.079	82.39	10:15:02.316
8 -	1:58.504		0.958	81.78	10:17:00.820
9 -	1:58.599		1.053	81.71	10:18:59.419
10 -	1:58.734		1.188	81.62	10:20:58.153

P3 42 Alex SINCLAIR

LAP	LAP TIME		DIFF	MPH	TIME OF DAY
1 -	2:03.689		6.081	78.35	10:03:12.596
2 -	1:59.516		1.908	81.08	10:05:12.112
3 -	1:58.576	(3)	0.968	81.73	10:07:10.688
4 -	1:59.140		1.532	81.34	10:09:09.828
5 -	***1:57.608***	**(1)**		***82.40***	***10:11:07.436***
6 -	2:00.101		2.493	80.69	10:13:07.537
7 -	1:59.821		2.213	80.88	10:15:07.358
8 -	1:58.899		1.291	81.50	10:17:06.257
9 -	1:58.541	(2)	0.933	81.75	10:19:04.798
10 -	1:58.994		1.386	81.44	10:21:03.792

P4 7 Duncan FITCHETT

LAP	LAP TIME		DIFF	MPH	TIME OF DAY
1 -	2:05.793		7.896	77.04	10:03:14.700
2 -	***1:57.897***	**(1)**		***82.20***	***10:05:12.597***
3 -	1:58.479		0.582	81.79	10:07:11.076
4 -	1:58.678		0.781	81.66	10:09:09.754
5 -	1:58.408	(3)	0.511	81.84	10:11:08.162
6 -	1:58.424		0.527	81.83	10:13:06.586
7 -	2:01.103		3.206	80.02	10:15:07.689
8 -	1:58.946		1.049	81.47	10:17:06.635
9 -	1:58.093	(2)	0.196	82.06	10:19:04.728
10 -	1:59.142		1.245	81.34	10:21:03.870

P5 4 Charlie WILLIAMS

LAP	LAP TIME		DIFF	MPH	TIME OF DAY
1 -	2:06.588		6.849	76.55	10:03:15.495
2 -	2:00.103	(2)	0.364	80.69	10:05:15.598
3 -	2:00.632		0.893	80.33	10:07:16.230
4 -	2:00.972		1.233	80.11	10:09:17.202
5 -	2:00.580		0.841	80.37	10:11:17.782
6 -	2:01.175		1.436	79.97	10:13:18.957

DIFF = Difference To Personal Best Lap

7 -	2:01.344		1.605	79.86	10:15:20.301
8 -	2:00.364	(3)	0.625	80.51	10:17:20.665
9 -	2:00.455		0.716	80.45	10:19:21.120
10 -	***1:59.739***	**(1)**		***80.93***	***10:21:20.859***

P6 79 Keith CLARKE

LAP	LAP TIME		DIFF	MPH	TIME OF DAY
1 -	2:06.278		6.287	76.74	10:03:15.185
2 -	2:00.608		0.617	80.35	10:05:15.793
3 -	2:00.537		0.546	80.40	10:07:16.330
4 -	2:00.609		0.618	80.35	10:09:16.939
5 -	2:00.990		0.999	80.10	10:11:17.929
6 -	2:01.200		1.209	79.96	10:13:19.129
7 -	2:01.267		1.276	79.91	10:15:20.396
8 -	2:00.214	(2)	0.223	80.61	10:17:20.610
9 -	2:00.283	(3)	0.292	80.57	10:19:20.893
10 -	***1:59.991***	**(1)**		***80.76***	***10:21:20.884***

P7 15 Peter CREW

LAP	LAP TIME		DIFF	MPH	TIME OF DAY
1 -	2:10.620		6.727	74.19	10:03:19.527
2 -	2:04.904	(3)	1.011	77.59	10:05:24.431
3 -	2:06.172		2.279	76.81	10:07:30.603
4 -	2:05.843		1.950	77.01	10:09:36.446
5 -	2:06.106		2.213	76.85	10:11:42.552
6 -	2:06.566		2.673	76.57	10:13:49.118
7 -	2:05.464		1.571	77.24	10:15:54.582
8 -	2:06.038		2.145	76.89	10:18:00.620
9 -	2:04.438	(2)	0.545	77.88	10:20:05.058
10 -	***2:03.893***	**(1)**		***78.22***	***10:22:08.951***

P8 12 Ian BAIN

LAP	LAP TIME		DIFF	MPH	TIME OF DAY
1 -	2:08.219		4.329	75.58	10:03:17.126
2 -	***2:03.890***	**(1)**		***78.22***	***10:05:21.016***
3 -	2:05.675		1.785	77.11	10:07:26.691
4 -	2:05.253		1.363	77.37	10:09:31.944
5 -	2:07.141		3.251	76.22	10:11:39.085
6 -	2:06.186		2.296	76.80	10:13:45.271
7 -	2:05.427		1.537	77.26	10:15:50.698
8 -	2:08.616		4.726	75.35	10:17:59.314
9 -	2:04.825	(2)	0.935	77.63	10:20:04.139
10 -	2:05.232	(3)	1.342	77.38	10:22:09.371

P9 67 Gordon RUSSELL

LAP	LAP TIME		DIFF	MPH	TIME OF DAY
1 -	2:12.881		8.004	72.93	10:03:21.788
2 -	2:06.683		1.806	76.50	10:05:28.471
3 -	2:07.308		2.431	76.12	10:07:35.779
4 -	2:06.502		1.625	76.60	10:09:42.281
5 -	2:07.524		2.647	75.99	10:11:49.805
6 -	2:06.521		1.644	76.59	10:13:56.326
7 -	2:05.798		0.921	77.03	10:16:02.124
8 -	2:05.373	(3)	0.496	77.29	10:18:07.497
9 -	***2:04.877***	**(1)**		***77.60***	***10:20:12.374***
10 -	2:04.957	(2)	0.080	77.55	10:22:17.331

P10 17 Stuart TONGE

LAP	LAP TIME		DIFF	MPH	TIME OF DAY
1 -	2:14.094		8.967	72.27	10:03:23.001

Weather / Track : Cloudy / Dry

Oulton Park International
Circuit Length = 2.6920 miles
Start: 10:01 Flag 10:20 End: 10:23

BMCRC - MRO Championships 2014 - Rnd 4 @ Oulton Park

Bonhams Lansdowne British Historic Championship

RACE 2 - LAP ANALYSIS

DIFF = Difference To Personal Best Lap

2 -	2:05.882	0.755	76.98	10:05:28.883
3 -	2:08.400	3.273	75.47	10:07:37.283
4 -	2:06.086	0.959	76.86	10:09:43.369
5 -	2:06.288	1.161	76.73	10:11:49.657
6 -	2:06.205	1.078	76.79	10:13:55.862
7 -	2:05.738 **(3)**	0.611	77.07	10:16:01.600
8 -	2:05.299 **(2)**	0.172	77.34	10:18:06.899
9 -	***2:05.127*** **(1)**		***77.45***	***10:20:12.026***
10 -	2:06.320	1.193	76.72	10:22:18.346

P11 21 Andy REYNOLDS

LAP	LAP TIME	DIFF	MPH	TIME OF DAY
1 -	2:12.119	7.065	73.35	10:03:21.026
2 -	2:07.685	2.631	75.90	10:05:28.711
3 -	2:07.282	2.228	76.14	10:07:35.993
4 -	2:06.837	1.783	76.40	10:09:42.830
5 -	2:07.661	2.607	75.91	10:11:50.491
6 -	2:06.729	1.675	76.47	10:13:57.220
7 -	2:05.869	0.815	76.99	10:16:03.089
8 -	***2:05.054*** **(1)**		***77.49***	***10:18:08.143***
9 -	2:05.327 **(3)**	0.273	77.32	10:20:13.470
10 -	2:05.280 **(2)**	0.226	77.35	10:22:18.750

P12 149 Pete SWALLOW

LAP	LAP TIME	DIFF	MPH	TIME OF DAY
1 -	2:20.679	13.438	68.88	10:03:29.586
2 -	2:07.919	0.678	75.76	10:05:37.505
3 -	2:08.537	1.296	75.39	10:07:46.042
4 -	2:08.435	1.194	75.45	10:09:54.477
5 -	2:09.336	2.095	74.93	10:12:03.813
6 -	2:08.127	0.886	75.63	10:14:11.940
7 -	2:07.378 **(2)**	0.137	76.08	10:16:19.318
8 -	***2:07.241*** **(1)**		***76.16***	***10:18:26.559***
9 -	2:08.139	0.898	75.63	10:20:34.698
10 -	2:07.427 **(3)**	0.186	76.05	10:22:42.125

P13 37 Clive LING

LAP	LAP TIME	DIFF	MPH	TIME OF DAY
1 -	2:14.886	6.254	71.84	10:03:23.793
2 -	2:11.428	2.796	73.73	10:05:35.221
3 -	2:10.418	1.786	74.30	10:07:45.639
4 -	2:09.614	0.982	74.77	10:09:55.253
5 -	2:09.586	0.954	74.78	10:12:04.839
6 -	2:09.345	0.713	74.92	10:14:14.184
7 -	***2:08.632*** **(1)**		***75.34***	***10:16:22.816***
8 -	2:08.807 **(3)**	0.175	75.23	10:18:31.623
9 -	2:09.426	0.794	74.87	10:20:41.049
10 -	2:08.775 **(2)**	0.143	75.25	10:22:49.824

P14 13 Matt KIRBY

LAP	LAP TIME	DIFF	MPH	TIME OF DAY
1 -	2:16.027	8.082	71.24	10:03:24.934
2 -	2:09.372	1.427	74.91	10:05:34.306
3 -	2:10.627	2.682	74.19	10:07:44.933
4 -	2:09.238 **(3)**	1.293	74.98	10:09:54.171
5 -	2:10.294	2.349	74.38	10:12:04.465
6 -	2:08.879 **(2)**	0.934	75.19	10:14:13.344
7 -	2:09.830	1.885	74.64	10:16:23.174
8 -	2:09.799	1.854	74.66	10:18:32.973
9 -	2:09.574	1.629	74.79	10:20:42.547
10 -	***2:07.945*** **(1)**		***75.74***	***10:22:50.492***

DIFF = Difference To Personal Best Lap

P15 66 Richard ELLIS

LAP	LAP TIME	DIFF	MPH	TIME OF DAY
1 -	2:17.085	8.517	70.69	10:03:25.992
2 -	2:09.532	0.964	74.81	10:05:35.524
3 -	2:11.439	2.871	73.73	10:07:46.963
4 -	2:09.389 **(3)**	0.821	74.90	10:09:56.352
5 -	2:08.814 **(2)**	0.246	75.23	10:12:05.166
6 -	2:10.274	1.706	74.39	10:14:15.440
7 -	***2:08.568*** **(1)**		***75.37***	***10:16:24.008***
8 -	2:10.236	1.668	74.41	10:18:34.244
9 -	2:10.206	1.638	74.43	10:20:44.450
10 -	2:12.062	3.494	73.38	10:22:56.512

P16 45 Sebastian PEREZ

LAP	LAP TIME	DIFF	MPH	TIME OF DAY
1 -	2:21.269	10.188	68.60	10:03:30.176
2 -	2:13.550 **(2)**	2.469	72.56	10:05:43.726
3 -	2:15.737	4.656	71.39	10:07:59.463
4 -	2:15.936	4.855	71.29	10:10:15.399
5 -	2:14.931	3.850	71.82	10:12:30.330
6 -	2:15.200	4.119	71.68	10:14:45.530
7 -	2:15.013	3.932	71.78	10:17:00.543
8 -	2:14.104 **(3)**	3.023	72.26	10:19:14.647
9 -	***2:11.081*** **(1)**		***73.93***	***10:21:25.728***

P17 3 Nick BEDFORD

LAP	LAP TIME	DIFF	MPH	TIME OF DAY
1 -	2:22.091	9.402	68.20	10:03:30.998
2 -	2:12.965 **(2)**	0.276	72.88	10:05:43.963
3 -	2:15.988	3.299	71.26	10:07:59.951
4 -	2:15.162	2.473	71.70	10:10:15.113
5 -	2:15.629	2.940	71.45	10:12:30.742
6 -	2:14.529	1.840	72.03	10:14:45.271
7 -	2:15.084	2.395	71.74	10:17:00.355
8 -	2:14.348 **(3)**	1.659	72.13	10:19:14.703
9 -	***2:12.689*** **(1)**		***73.03***	***10:21:27.392***

P18 5 Ian LUCAS

LAP	LAP TIME	DIFF	MPH	TIME OF DAY
1 -	2:32.353	10.941	63.61	10:03:41.260
2 -	2:25.671	4.259	66.52	10:06:06.931
3 -	2:26.454	5.042	66.17	10:08:33.385
4 -	2:24.443	3.031	67.09	10:10:57.828
5 -	2:23.905	2.493	67.34	10:13:21.733
6 -	2:22.338 **(3)**	0.926	68.08	10:15:44.071
7 -	***2:21.412*** **(1)**		***68.53***	***10:18:05.483***
8 -	2:21.842 **(2)**	0.430	68.32	10:20:27.325
9 -	2:22.911	1.499	67.81	10:22:50.236

P19 49 Paul BOWLING

LAP	LAP TIME	DIFF	MPH	TIME OF DAY
1 -	2:27.204	6.026	65.83	10:03:36.111
2 -	***2:21.178*** **(1)**		***68.64***	***10:05:57.289***
3 -	2:23.681 **(2)**	2.503	67.45	10:08:20.970
4 -	2:25.742 **(3)**	4.564	66.49	10:10:46.712
5 -	2:26.383	5.205	66.20	10:13:13.095
6 -	2:30.850	9.672	64.24	10:15:43.945
7 -	2:31.425	10.247	64.00	10:18:15.370
8 -	2:31.604	10.426	63.92	10:20:46.974

Weather / Track : Cloudy / Dry

Oulton Park International
Circuit Length = 2.6920 miles
Start: 10:01 Flag 10:20 End: 10:23

BMCRC - MRO Championships 2014 - Rnd 4 @ Oulton Park

Bonhams Lansdowne British Historic Championship

RACE 2 - LAP ANALYSIS

DIFF = Difference To Personal Best Lap

9 -	2:30.803	9.625	64.26	10:23:17.777

P20	30 Paul WALKER			
LAP	LAP TIME	DIFF	MPH	TIME OF DAY
1 -	2:33.300 **(3)**	8.141	63.21	10:03:42.207
2 -	2:26.473 **(2)**	1.314	66.16	10:06:08.680
3 -	***2:25.159*** **(1)**		***66.76***	***10:08:33.839***

P21	52 Robin STOKES			
LAP	LAP TIME	DIFF	MPH	TIME OF DAY
1 -	2:45.543 **P**		58.54	10:03:54.450

Weather / Track : Cloudy / Dry

Oulton Park International
Circuit Length = 2.6920 miles
Start: 10:01 Flag 10:20 End: 10:23

THE LANSDOWNE CLASSIC SERIES

BMCRC - MRO Championships 2014 - Rnd 4 @ Oulton Park

Bonhams Lansdowne British Historic Championship

RACE 10 - GRID



Oulton Park International
Circuit Length = 2.6920 miles

These results are provisional until the conclusion of any judicial and technical matters.

Clerk Of Course :		Timekeeper :

Results can be found at www.tsl-timing.com

Printed - 10:26 Monday, 26 May 2014

BRITISH MOTOR CYCLE RACING CLUB
NATIONAL MOTORCYCLE MUSEUM
The Classic MOTORCYCLE
TSL SPORTS TIMING TIMING SOLUTIONS LTD
AVON TYRES
1793 Bonhams

THE LANSDOWNE CLASSIC SERIES

BMCRC - MRO Championships 2014 - Rnd 4 @ Oulton Park

Bonhams Lansdowne British Historic Championship

RACE 10 - CLASSIFICATION

POS	NO	CL	PIC	NAME	ENTRY	LAPS	TIME	GAP	DIFF	MPH	BEST	ON
1	**121**	BBHGF	1	Mike EDWARDS	Matchless - Ripley Land	**10**	19:46.172			81.70	**1:57.155**	9
2	**68**	BBHGF	2	Michael RUSSELL	Norton - Richard Adams	**10**	19:46.293	**0.121**	0.121	81.69	**1:57.008**	7
3	**42**	BBHGF	3	Alex SINCLAIR	Norton - GB Access	**10**	19:46.370	**0.198**	0.077	81.68	**1:57.289**	9
4	**7**	BBHGF	4	Duncan FITCHETT	Norton - GB Access	**10**	19:49.319	**3.147**	2.949	81.48	**1:57.578**	8
5	**15**	WRR	1	Peter CREW	Norton -	**10**	20:55.980	**1:09.808**	1:06.661	77.16	**2:04.298**	10
6	**12**		1	Ian BAIN	Norton -	**10**	20:56.185	**1:10.013**	0.205	77.14	**2:04.324**	10
7	**21**	WRR	2	Andy REYNOLDS	Norton -	**10**	21:19.498	**1:33.326**	23.313	75.74	**2:05.954**	8
8	**149**	WRR	3	Pete SWALLOW	Norton -	**10**	21:19.612	**1:33.440**	0.114	75.73	**2:06.342**	8
9	**17**	WRR	4	Stuart TONGE	Norton - Stuart Tonge Engineering	**10**	21:20.676	**1:34.504**	1.064	75.67	**2:06.038**	8
10	**66**	WRR	5	Richard ELLIS	Norton -	**10**	21:29.061	**1:42.889**	8.385	75.18	**2:06.599**	6
11	**13**	WRR	6	Matt KIRBY	Norton -	**10**	21:31.599	**1:45.427**	2.538	75.03	**2:06.486**	10
12	**37**	WRR	7	Clive LING	BSA - Phil Pearson	**10**	21:32.082	**1:45.910**	0.483	75.00	**2:07.338**	8
13	**67**	WRR	8	Gordon RUSSELL	Norton -	**9**	19:57.783	**1 Lap**	1 Lap	72.81	**2:05.832**	3
14	**125**	TCM	1	Mike FARRALL	Rudge -	**9**	20:01.632	**1 Lap**	3.849	72.58	**2:09.770**	9
15	**45**	AVON	1	Sebastian PEREZ	AJS -	**9**	20:01.713	**1 Lap**	0.081	72.58	**2:10.711**	8
16	**3**	AVON	2	Nick BEDFORD	Norton -	**9**	20:06.127	**1 Lap**	4.414	72.31	**2:12.173**	6
17	**6**	BBHGF	5	Chris CLARKE	Norton - Nick Izzard	**9**	21:21.954	**1 Lap**	1:15.827	68.03	**2:19.775**	9
18	**5**	AVON	3	Ian LUCAS	Norton - Jack Gooch	**9**	21:30.054	**1 Lap**	8.100	67.61	**2:19.150**	9
19	**41**		2	Sam RHODES	Velocette -	**8**	20:03.863	**2 Laps**	1 Lap	64.40	**2:27.198**	8
					NOT CLASSIFIED							
DNF	**79**	BBHGF		Keith CLARKE	Norton - Nick Izzard	**6**	12:25.777	**4 Laps**	2 Laps	77.96	**2:00.934**	2
DNF	**52**	TCM		Robin STOKES	BSA - Dale Wilkinson	**4**	9:27.815	**6 Laps**	2 Laps	68.27	**2:14.704**	3
DNF	**4**			Charlie WILLIAMS	Works Norton -	**3**	6:59.361	**7 Laps**	1 Lap	69.32	**2:08.620**	2

FASTEST LAP

68	BBHGF	Michael RUSSELL	Norton - Richard Adams	**7**	1:57.008	82.82 mph	133.29 kph
15	WRR	Peter CREW	Norton -	**10**	2:04.298	77.96 mph	125.47 kph
12		Ian BAIN	Norton -	**10**	2:04.324	77.95 mph	125.45 kph
125	TCM	Mike FARRALL	Rudge -	**9**	2:09.770	74.68 mph	120.18 kph
45	AVON	Sebastian PEREZ	AJS -	**8**	2:10.711	74.14 mph	119.32 kph

Weather / Track : Cloudy / Dry

These results are provisional until the conclusion of any judicial and technical matters.

Oulton Park International
Circuit Length = 2.6920 miles
Start: 14:58 Flag 15:17 End: 15:19

Clerk Of Course :		Timekeeper :

Results can be found at www.tsl-timing.com

Printed - 15:20 Monday, 26 May 2014

BRITISH MOTOR CYCLE RACING CLUB
NATIONAL MOTORCYCLE MUSEUM
The Classic MOTORCYCLE
TSL SPORTS TIMING TIMING SOLUTIONS LTD
AVON TYRES
1793 Bonhams

BMCRC - MRO Championships 2014 - Rnd 4 @ Oulton Park

Bonhams Lansdowne British Historic Championship

RACE 10 - LAP CHART

LAP 1

NO	BEHIND	LAP TIME
121		2:03.764
7	0.475	2:04.239
42	0.701	2:04.465
68	0.812	2:04.576
79	1.471	2:05.235
4	5.832	2:09.596
12	6.209	2:09.973
15	6.556	2:10.320
67	7.264	2:11.028
149	10.233	2:13.997
17	11.769	2:15.533
37	12.324	2:16.088
21	12.414	2:16.178
13	13.893	2:17.657
66	14.178	2:17.942
125	17.660	2:21.424
3	19.155	2:22.919
45	19.814	2:23.578
52	20.627	2:24.391
6	23.971	2:27.735
5	28.312	2:32.076
41	35.351	2:39.115
66	31.583	2:07.126
37	34.027	2:09.269
13	34.674	2:08.436
125	48.355	2:14.184
3	48.675	2:13.796
45	48.892	2:13.136
52	57.512	2:14.704
4	58.145	2:41.145 **P**
6	1:10.495	2:22.472
5	1:22.033	2:27.975
41	1:40.075	2:30.506

LAP 2

NO	BEHIND	LAP TIME
121		1:58.567
7	0.337	1:58.429
42	0.662	1:58.528
68	0.837	1:58.592
79	3.838	2:00.934
12	12.722	2:05.080
15	13.138	2:05.149
67	14.826	2:06.129
4	15.885	2:08.620
17	20.071	2:06.869
149	20.515	2:08.849
21	21.088	2:07.241
66	23.342	2:07.731
37	23.643	2:09.886
13	25.123	2:09.797
125	33.056	2:13.963
3	33.764	2:13.176
45	34.641	2:13.394
52	41.693	2:19.633
6	46.908	2:21.504
5	52.943	2:23.198
41	1:08.454	2:31.670

LAP 3

NO	BEHIND	LAP TIME
121		1:58.885
7	0.359	1:58.907
42	0.532	1:58.755
68	0.732	1:58.780
79	6.165	2:01.212
12	19.029	2:05.192
15	19.475	2:05.222
67	21.773	2:05.832
17	29.560	2:08.374
149	30.219	2:08.589
21	30.551	2:08.348
5	1 Lap	2:22.180
79	29.769	2:15.721 **P**
15	40.358	2:05.886
12	40.479	2:05.378
41	1 Lap	2:28.644
67	48.297	2:07.911
149	56.821	2:06.750
17	57.067	2:06.725
21	57.690	2:07.037
66	59.052	2:06.599
13	1:03.843	2:07.484
37	1:04.683	2:08.735
125	1:31.429	2:12.541
3	1:31.778	2:12.173
45	1:32.172	2:12.196

LAP 4

NO	BEHIND	LAP TIME
121		1:58.039
42	0.122	1:57.629
7	0.439	1:58.119
68	0.539	1:57.846
79	9.091	2:00.965
12	26.011	2:05.021
15	26.292	2:04.856
67	30.021	2:06.287
149	39.315	2:07.135
17	39.693	2:08.172
21	40.158	2:07.646
66	41.118	2:07.574
37	44.277	2:08.289
13	44.328	2:07.693
125	1:03.272	2:12.956
3	1:03.816	2:13.180
45	1:04.449	2:13.596
52	1:28.560	2:29.087
6	1:34.661	2:22.205
5	1:47.224	2:23.230

LAP 5

NO	BEHIND	LAP TIME
121		1:57.420
42	0.075	1:57.373
7	1.765	1:58.746
68	1.959	1:58.840
79	13.381	2:01.710
41	1 Lap	2:30.532
15	33.805	2:04.933
12	34.434	2:05.843
67	39.719	2:07.118
149	49.404	2:07.509
17	49.675	2:07.402
21	49.986	2:07.248
66	51.786	2:08.088
37	55.281	2:08.424
13	55.692	2:08.784
125	1:18.221	2:12.369
3	1:18.938	2:12.542
45	1:19.309	2:12.280
6	1:59.236	2:21.995

LAP 6

NO	BEHIND	LAP TIME
121		1:59.333
42	0.382	1:59.640
68	0.485	1:57.859
7	0.879	1:58.447

LAP 7

NO	BEHIND	LAP TIME
68		1:57.008
42	0.330	1:57.441
121	0.479	1:57.972
7	1.043	1:57.657
6	1 Lap	2:24.564
5	1 Lap	2:21.154
15	47.880	2:05.015
12	48.122	2:05.136
149	1:05.982	2:06.654
17	1:06.573	2:06.999
21	1:06.988	2:06.791
66	1:09.502	2:07.943
13	1:14.723	2:08.373
37	1:15.708	2:08.518
41	1 Lap	2:28.985
67	1:41.405	2:50.601
125	1:45.705	2:11.769
45	1:46.137	2:11.458
3	1:46.846	2:12.561

LAP 8

NO	BEHIND	LAP TIME
121		1:57.215
68	0.125	1:57.819
42	0.217	1:57.581
7	0.927	1:57.578
6	1 Lap	2:21.097
15	55.704	2:05.518
12	55.840	2:05.412
5	1 Lap	2:20.492
149	1:14.630	2:06.342
17	1:14.917	2:06.038
21	1:15.248	2:05.954
66	1:19.779	2:07.971
13	1:25.282	2:08.253
37	1:25.352	2:07.338
41	1 Lap	2:27.213
67	1:54.220	2:10.509

LAP 9

NO	BEHIND	LAP TIME
121		1:57.155
68	0.190	1:57.220
42	0.351	1:57.289
7	1.868	1:58.096
45	1 Lap	2:10.711
125	1 Lap	2:12.656
3	1 Lap	2:12.393
15	1:03.332	2:04.783
12	1:03.511	2:04.826
6	1 Lap	2:20.607
5	1 Lap	2:20.599
149	1:23.969	2:06.494
21	1:24.215	2:06.122
17	1:25.615	2:07.853
66	1:31.424	2:08.800
37	1:36.268	2:08.071
13	1:36.763	2:08.636

LAP 10

NO	BEHIND	LAP TIME
121		1:57.822
68	0.121	1:57.753
42	0.198	1:57.669
7	3.147	1:59.101
67	1 Lap	2:12.368
125	1 Lap	2:09.770
45	1 Lap	2:11.364
41	2 Laps	2:27.198
3	1 Lap	2:13.387
15	1:09.808	2:04.298
12	1:10.013	2:04.324
21	1:33.326	2:06.933
149	1:33.440	2:07.293
17	1:34.504	2:06.711
6	1 Lap	2:19.775
66	1:42.889	2:09.287
5	1 Lap	2:19.150
13	1:45.427	2:06.486
37	1:45.910	2:07.464

Weather / Track : Cloudy / Dry

Oulton Park International
Circuit Length = 2.6920 miles
Start: 14:58 Flag 15:17 End: 15:19

Results can be found at www.tsl-timing.com

Printed - 15:22 Monday, 26 May 2014

BMCRC - MRO Championships 2014 - Rnd 4 @ Oulton Park

Bonhams Lansdowne British Historic Championship

RACE 10 - LAP ANALYSIS

DIFF = Difference To Personal Best Lap

P1 121 Mike EDWARDS

LAP	LAP TIME		DIFF	MPH	TIME OF DAY
1 -	2:03.764		6.609	78.30	15:00:04.379
2 -	1:58.567		1.412	81.73	15:02:02.946
3 -	1:58.885		1.730	81.51	15:04:01.831
4 -	1:58.039		0.884	82.10	15:05:59.870
5 -	1:57.420	(3)	0.265	82.53	15:07:57.290
6 -	1:59.333		2.178	81.21	15:09:56.623
7 -	1:57.972		0.817	82.14	15:11:54.595
8 -	1:57.215	(2)	0.060	82.67	15:13:51.810
9 -	***1:57.155***	**(1)**		***82.72***	***15:15:48.965***
10 -	1:57.822		0.667	82.25	15:17:46.787

P2 68 Michael RUSSELL

LAP	LAP TIME		DIFF	MPH	TIME OF DAY
1 -	2:04.576		7.568	77.79	15:00:05.191
2 -	1:58.592		1.584	81.71	15:02:03.783
3 -	1:58.780		1.772	81.59	15:04:02.563
4 -	1:57.846		0.838	82.23	15:06:00.409
5 -	1:58.840		1.832	81.54	15:07:59.249
6 -	1:57.859		0.851	82.22	15:09:57.108
7 -	***1:57.008***	**(1)**		***82.82***	***15:11:54.116***
8 -	1:57.819		0.811	82.25	15:13:51.935
9 -	1:57.220	(2)	0.212	82.67	15:15:49.155
10 -	1:57.753	(3)	0.745	82.30	15:17:46.908

P3 42 Alex SINCLAIR

LAP	LAP TIME		DIFF	MPH	TIME OF DAY
1 -	2:04.465		7.176	77.86	15:00:05.080
2 -	1:58.528		1.239	81.76	15:02:03.608
3 -	1:58.755		1.466	81.60	15:04:02.363
4 -	1:57.629		0.340	82.38	15:05:59.992
5 -	1:57.373	(2)	0.084	82.56	15:07:57.365
6 -	1:59.640		2.351	81.00	15:09:57.005
7 -	1:57.441	(3)	0.152	82.52	15:11:54.446
8 -	1:57.581		0.292	82.42	15:13:52.027
9 -	***1:57.289***	**(1)**		***82.62***	***15:15:49.316***
10 -	1:57.669		0.380	82.36	15:17:46.985

P4 7 Duncan FITCHETT

LAP	LAP TIME		DIFF	MPH	TIME OF DAY
1 -	2:04.239		6.661	78.00	15:00:04.854
2 -	1:58.429		0.851	81.83	15:02:03.283
3 -	1:58.907		1.329	81.50	15:04:02.190
4 -	1:58.119		0.541	82.04	15:06:00.309
5 -	1:58.746		1.168	81.61	15:07:59.055
6 -	1:58.447		0.869	81.81	15:09:57.502
7 -	1:57.657	(2)	0.079	82.36	15:11:55.159
8 -	***1:57.578***	**(1)**		***82.42***	***15:13:52.737***
9 -	1:58.096	(3)	0.518	82.06	15:15:50.833
10 -	1:59.101		1.523	81.37	15:17:49.934

P5 15 Peter CREW

LAP	LAP TIME		DIFF	MPH	TIME OF DAY
1 -	2:10.320		6.022	74.36	15:00:10.935
2 -	2:05.149		0.851	77.43	15:02:16.084
3 -	2:05.222		0.924	77.39	15:04:21.306
4 -	2:04.856	(3)	0.558	77.61	15:06:26.162
5 -	2:04.933		0.635	77.57	15:08:31.095
6 -	2:05.886		1.588	76.98	15:10:36.981

DIFF = Difference To Personal Best Lap

7 -	2:05.015		0.717	77.52	15:12:41.996
8 -	2:05.518		1.220	77.21	15:14:47.514
9 -	2:04.783	(2)	0.485	77.66	15:16:52.297
10 -	***2:04.298***	**(1)**		***77.96***	***15:18:56.595***

P6 12 Ian BAIN

LAP	LAP TIME		DIFF	MPH	TIME OF DAY
1 -	2:09.973		5.649	74.56	15:00:10.588
2 -	2:05.080		0.756	77.48	15:02:15.668
3 -	2:05.192		0.868	77.41	15:04:20.860
4 -	2:05.021	(3)	0.697	77.51	15:06:25.881
5 -	2:05.843		1.519	77.01	15:08:31.724
6 -	2:05.378		1.054	77.29	15:10:37.102
7 -	2:05.136		0.812	77.44	15:12:42.238
8 -	2:05.412		1.088	77.27	15:14:47.650
9 -	2:04.826	(2)	0.502	77.63	15:16:52.476
10 -	***2:04.324***	**(1)**		***77.95***	***15:18:56.800***

P7 21 Andy REYNOLDS

LAP	LAP TIME		DIFF	MPH	TIME OF DAY
1 -	2:16.178		10.224	71.16	15:00:16.793
2 -	2:07.241		1.287	76.16	15:02:24.034
3 -	2:08.348		2.394	75.50	15:04:32.382
4 -	2:07.646		1.692	75.92	15:06:40.028
5 -	2:07.248		1.294	76.16	15:08:47.276
6 -	2:07.037		1.083	76.28	15:10:54.313
7 -	2:06.791	(3)	0.837	76.43	15:13:01.104
8 -	***2:05.954***	**(1)**		***76.94***	***15:15:07.058***
9 -	2:06.122	(2)	0.168	76.84	15:17:13.180
10 -	2:06.933		0.979	76.34	15:19:20.113

P8 149 Pete SWALLOW

LAP	LAP TIME		DIFF	MPH	TIME OF DAY
1 -	2:13.997		7.655	72.32	15:00:14.612
2 -	2:08.849		2.507	75.21	15:02:23.461
3 -	2:08.589		2.247	75.36	15:04:32.050
4 -	2:07.135		0.793	76.22	15:06:39.185
5 -	2:07.509		1.167	76.00	15:08:46.694
6 -	2:06.750		0.408	76.45	15:10:53.444
7 -	2:06.654	(3)	0.312	76.51	15:13:00.098
8 -	***2:06.342***	**(1)**		***76.70***	***15:15:06.440***
9 -	2:06.494	(2)	0.152	76.61	15:17:12.934
10 -	2:07.293		0.951	76.13	15:19:20.227

P9 17 Stuart TONGE

LAP	LAP TIME		DIFF	MPH	TIME OF DAY
1 -	2:15.533		9.495	71.50	15:00:16.148
2 -	2:06.869		0.831	76.38	15:02:23.017
3 -	2:08.374		2.336	75.49	15:04:31.391
4 -	2:08.172		2.134	75.61	15:06:39.563
5 -	2:07.402		1.364	76.06	15:08:46.965
6 -	2:06.725	(3)	0.687	76.47	15:10:53.690
7 -	2:06.999		0.961	76.31	15:13:00.689
8 -	***2:06.038***	**(1)**		***76.89***	***15:15:06.727***
9 -	2:07.853		1.815	75.80	15:17:14.580
10 -	2:06.711	(2)	0.673	76.48	15:19:21.291

P10 66 Richard ELLIS

LAP	LAP TIME		DIFF	MPH	TIME OF DAY
1 -	2:17.942		11.343	70.25	15:00:18.557

Weather / Track : Cloudy / Dry

Oulton Park International
Circuit Length = 2.6920 miles
Start: 14:58 Flag 15:17 End: 15:19

BMCRC - MRO Championships 2014 - Rnd 4 @ Oulton Park

Bonhams Lansdowne British Historic Championship

RACE 10 - LAP ANALYSIS

DIFF = Difference To Personal Best Lap

2 -	2:07.731	1.132	75.87	15:02:26.288
3 -	2:07.126 **(2)**	0.527	76.23	15:04:33.414
4 -	2:07.574 **(3)**	0.975	75.96	15:06:40.988
5 -	2:08.088	1.489	75.66	15:08:49.076
6 -	***2:06.599*** **(1)**		***76.55***	***15:10:55.675***
7 -	2:07.943	1.344	75.74	15:13:03.618
8 -	2:07.971	1.372	75.73	15:15:11.589
9 -	2:08.800	2.201	75.24	15:17:20.389
10 -	2:09.287	2.688	74.95	15:19:29.676

P11 13 Matt KIRBY

LAP	LAP TIME	DIFF	MPH	TIME OF DAY
1 -	2:17.657	11.171	70.40	15:00:18.272
2 -	2:09.797	3.311	74.66	15:02:28.069
3 -	2:08.436	1.950	75.45	15:04:36.505
4 -	2:07.693 **(3)**	1.207	75.89	15:06:44.198
5 -	2:08.784	2.298	75.25	15:08:52.982
6 -	2:07.484 **(2)**	0.998	76.01	15:11:00.466
7 -	2:08.373	1.887	75.49	15:13:08.839
8 -	2:08.253	1.767	75.56	15:15:17.092
9 -	2:08.636	2.150	75.33	15:17:25.728
10 -	***2:06.486*** **(1)**		***76.61***	***15:19:32.214***

P12 37 Clive LING

LAP	LAP TIME	DIFF	MPH	TIME OF DAY
1 -	2:16.088	8.750	71.21	15:00:16.703
2 -	2:09.886	2.548	74.61	15:02:26.589
3 -	2:09.269	1.931	74.97	15:04:35.858
4 -	2:08.289	0.951	75.54	15:06:44.147
5 -	2:08.424	1.086	75.46	15:08:52.571
6 -	2:08.735	1.397	75.28	15:11:01.306
7 -	2:08.518	1.180	75.40	15:13:09.824
8 -	***2:07.338*** **(1)**		***76.10***	***15:15:17.162***
9 -	2:08.071 **(3)**	0.733	75.67	15:17:25.233
10 -	2:07.464 **(2)**	0.126	76.03	15:19:32.697

P13 67 Gordon RUSSELL

LAP	LAP TIME	DIFF	MPH	TIME OF DAY
1 -	2:11.028	5.196	73.96	15:00:11.643
2 -	2:06.129 **(2)**	0.297	76.83	15:02:17.772
3 -	***2:05.832*** **(1)**		***77.01***	***15:04:23.604***
4 -	2:06.287 **(3)**	0.455	76.74	15:06:29.891
5 -	2:07.118	1.286	76.23	15:08:37.009
6 -	2:07.911	2.079	75.76	15:10:44.920
7 -	2:50.601	44.769	56.80	15:13:35.521
8 -	2:10.509	4.677	74.25	15:15:46.030
9 -	2:12.368	6.536	73.21	15:17:58.398

P14 125 Mike FARRALL

LAP	LAP TIME	DIFF	MPH	TIME OF DAY
1 -	2:21.424	11.654	68.52	15:00:22.039
2 -	2:13.963	4.193	72.34	15:02:36.002
3 -	2:14.184	4.414	72.22	15:04:50.186
4 -	2:12.956	3.186	72.89	15:07:03.142
5 -	2:12.369 **(3)**	2.599	73.21	15:09:15.511
6 -	2:12.541	2.771	73.11	15:11:28.052
7 -	2:11.769 **(2)**	1.999	73.54	15:13:39.821
8 -	2:12.656	2.886	73.05	15:15:52.477
9 -	***2:09.770*** **(1)**		***74.68***	***15:18:02.247***

DIFF = Difference To Personal Best Lap

P15 45 Sebastian PEREZ

LAP	LAP TIME	DIFF	MPH	TIME OF DAY
1 -	2:23.578	12.867	67.49	15:00:24.193
2 -	2:13.394	2.683	72.65	15:02:37.587
3 -	2:13.136	2.425	72.79	15:04:50.723
4 -	2:13.596	2.885	72.54	15:07:04.319
5 -	2:12.280	1.569	73.26	15:09:16.599
6 -	2:12.196	1.485	73.31	15:11:28.795
7 -	2:11.458 **(3)**	0.747	73.72	15:13:40.253
8 -	***2:10.711*** **(1)**		***74.14***	***15:15:50.964***
9 -	2:11.364 **(2)**	0.653	73.77	15:18:02.328

P16 3 Nick BEDFORD

LAP	LAP TIME	DIFF	MPH	TIME OF DAY
1 -	2:22.919	10.746	67.80	15:00:23.534
2 -	2:13.176	1.003	72.77	15:02:36.710
3 -	2:13.796	1.623	72.43	15:04:50.506
4 -	2:13.180	1.007	72.76	15:07:03.686
5 -	2:12.542 **(3)**	0.369	73.11	15:09:16.228
6 -	***2:12.173*** **(1)**		***73.32***	***15:11:28.401***
7 -	2:12.561	0.388	73.10	15:13:40.962
8 -	2:12.393 **(2)**	0.220	73.20	15:15:53.355
9 -	2:13.387	1.214	72.65	15:18:06.742

P17 6 Chris CLARKE

LAP	LAP TIME	DIFF	MPH	TIME OF DAY
1 -	2:27.735	7.960	65.59	15:00:28.350
2 -	2:21.504	1.729	68.48	15:02:49.854
3 -	2:22.472	2.697	68.02	15:05:12.326
4 -	2:22.205	2.430	68.15	15:07:34.531
5 -	2:21.995	2.220	68.25	15:09:56.526
6 -	2:24.564	4.789	67.03	15:12:21.090
7 -	2:21.097 **(3)**	1.322	68.68	15:14:42.187
8 -	2:20.607 **(2)**	0.832	68.92	15:17:02.794
9 -	***2:19.775*** **(1)**		***69.33***	***15:19:22.569***

P18 5 Ian LUCAS

LAP	LAP TIME	DIFF	MPH	TIME OF DAY
1 -	2:32.076	12.926	63.72	15:00:32.691
2 -	2:23.198	4.048	67.67	15:02:55.889
3 -	2:27.975	8.825	65.49	15:05:23.864
4 -	2:23.230	4.080	67.66	15:07:47.094
5 -	2:22.180	3.030	68.16	15:10:09.274
6 -	2:21.154	2.004	68.65	15:12:30.428
7 -	2:20.492 **(2)**	1.342	68.98	15:14:50.920
8 -	2:20.599 **(3)**	1.449	68.92	15:17:11.519
9 -	***2:19.150*** **(1)**		***69.64***	***15:19:30.669***

P19 41 Sam RHODES

LAP	LAP TIME	DIFF	MPH	TIME OF DAY
1 -	2:39.115	11.917	60.90	15:00:39.730
2 -	2:31.670	4.472	63.89	15:03:11.400
3 -	2:30.506	3.308	64.39	15:05:41.906
4 -	2:30.532	3.334	64.38	15:08:12.438
5 -	2:28.644 **(3)**	1.446	65.19	15:10:41.082
6 -	2:28.985	1.787	65.04	15:13:10.067
7 -	2:27.213 **(2)**	0.015	65.83	15:15:37.280
8 -	***2:27.198*** **(1)**		***65.83***	***15:18:04.478***

Weather / Track : Cloudy / Dry

Oulton Park International
Circuit Length = 2.6920 miles
Start: 14:58 Flag 15:17 End: 15:19

BMCRC - MRO Championships 2014 - Rnd 4 @ Oulton Park

Bonhams Lansdowne British Historic Championship

RACE 10 - LAP ANALYSIS

DIFF = Difference To Personal Best Lap

P20 79 Keith CLARKE

LAP	LAP TIME		DIFF	MPH	TIME OF DAY
1 -	2:05.235		4.301	77.38	15:00:05.850
2 -	***2:00.934***	**(1)**		***80.13***	***15:02:06.784***
3 -	2:01.212	**(3)**	0.278	79.95	15:04:07.996
4 -	2:00.965	**(2)**	0.031	80.11	15:06:08.961
5 -	2:01.710		0.776	79.62	15:08:10.671
6 -	2:15.721	**P**	14.787	71.40	15:10:26.392

P21 52 Robin STOKES

LAP	LAP TIME		DIFF	MPH	TIME OF DAY
1 -	2:24.391	**(3)**	9.687	67.11	15:00:25.006
2 -	2:19.633	**(2)**	4.929	69.40	15:02:44.639
3 -	***2:14.704***	**(1)**		***71.94***	***15:04:59.343***
4 -	2:29.087		14.383	65.00	15:07:28.430

P22 4 Charlie WILLIAMS

LAP	LAP TIME		DIFF	MPH	TIME OF DAY
1 -	2:09.596	**(2)**	0.976	74.78	15:00:10.211
2 -	***2:08.620***	**(1)**		***75.34***	***15:02:18.831***
3 -	2:41.145	**P**	32.525	60.14	15:04:59.976

Weather / Track : Cloudy / Dry

Oulton Park International
Circuit Length = 2.6920 miles
Start: 14:58 Flag 15:17 End: 15:19

MRO 600 inc Clubman & Rookie 600

Oulton Park International

24th & 26th May 2014

Results Provided by Timing Solutions Ltd
www.tsl-timing.com

BMCRC - MRO Championships 2014 - Rnd 4 @ Oulton Park

Team Respro MRO 600 inc Clubman & Rookie 600

QUALIFYING - CLASSIFICATION

POS	NO	CL	PIC	NAME	ENTRY	TIME	ON	LAPS	GAP	DIFF	MPH
1	**34**		1	**Chris MORT**	Honda - Crewe Honda Centre	**1:49.052**	4	5			88.86
2	**2**		2	**Jamie DEVINE**	Kawasaki - SP Landscaping	**1:49.086**	7	8	**0.034**	0.034	88.84
3	**8**	R	1	**Grant NEWSTEAD**	Yamaha - Tinklers M/C's	**1:53.188**	7	7	**4.136**	4.102	85.62
4	**85**		3	**Dan HELYER**	Yamaha -	**1:53.445**	7	8	**4.393**	0.257	85.42
5	**66**	C	1	**Joe GOGGINS**	Yamaha - Lexicon Racing	**1:54.505**	3	8	**5.453**	1.060	84.63
6	**17**		4	**Michael SMITH**	Yamaha -	**1:55.196**	3	3	**6.144**	0.691	84.12
7	**173**	R	2	**Stephen DRAPER**	Suzuki - Draper Racing	**1:55.406**	7	7	**6.354**	0.210	83.97
8	**57**	C	2	**James PUTTRELL**	Yamaha -	**1:55.709**	7	7	**6.657**	0.303	83.75
9	**159**	C	3	**Matthew TRUELOVE**	Suzuki -	**1:57.686**	4	4	**8.634**	1.977	82.34
10	**96**		5	**Martin TURNER**	Yamaha - MSS Performance	**1:59.637**	6	7	**10.585**	1.951	81.00
11	**140**		6	**Jamie EDWARDS**	Yamaha - Echo Racing	**1:59.689**	4	5	**10.637**	0.052	80.97
12	**16**	R	3	**Andrew PHILLIPS**	Triumph -	**2:01.155**	6	7	**12.103**	1.466	79.99
13	**40**		7	**Dave SHELVEY**	Suzuki -	**2:02.152**	4	5	**13.100**	0.997	79.33
14	**75**	C	4	**Paul GALLAWAY**	Yamaha - Cornerstone Garage/TSS Racing	**2:02.179**	6	7	**13.127**	0.027	79.32
15	**41**		8	**Luke HARRIS**	Kawasaki - Steve Jordan/Nexx Helmets	**2:02.273**	5	7	**13.221**	0.094	79.25
16	**97**	C	5	**Ben GALLAWAY**	Yamaha - Cornerstone Garage	**2:02.563**	6	7	**13.511**	0.290	79.07
17	**120**	R	4	**David COMBRINCK**	Kawasaki -	**2:02.600**	7	7	**13.548**	0.037	79.04
18	**61**	R	5	**Ben SMITH**	Yamaha - Rising Damp	**2:02.612**	7	7	**13.560**	0.012	79.04
19	**112**	C	6	**James NAGY**	Yamaha - Haybuck Motorcycles	**2:02.798**	7	7	**13.746**	0.186	78.92
20	**39**	R	6	**Emma SELWAY**	Yamaha - Dunstable Car Centre	**2:03.655**	6	7	**14.603**	0.857	78.37
21	**79**	C	7	**David WAKE**	Yamaha -	**2:03.921**	5	5	**14.869**	0.266	78.20
22	**92**	C	8	**Ian NEWBY**	Kawasaki -	**2:06.024**	5	6	**16.972**	2.103	76.90
23	**94**	R	7	**Michael WINDSOR**	Honda -	**2:06.084**	6	6	**17.032**	0.060	76.86
24	**9**	R	8	**Chris LAY**	Yamaha -	**2:06.610**	2	7	**17.558**	0.526	76.54
25	**74**	R	9	**Joe MORPHETT**	Yamaha -	**2:07.940**	6	6	**18.888**	1.330	75.74
26	**31**	C	9	**Ashley FRANCIS**	Yamaha -	**2:08.164**	4	5	**19.112**	0.224	75.61
27	**77**	R	10	**Richard HICKLING**	Honda -	**2:11.149**	2	2	**22.097**	2.985	73.89
28	**22**	R	11	**Paul WILSON**	Yamaha -	**2:23.557**	2	3	**34.505**	12.408	67.50

Weather / Track : Cloudy / Drying

These results are provisional until the conclusion of any judicial and technical matters.

Oulton Park International
Circuit Length = 2.6920 miles
Start: 09:09 Flag 09:23 End: 09:25

Clerk Of Course :		Timekeeper :

Results can be found at www.tsl-timing.com

Printed - 09:25 Saturday, 24 May 2014

TSL SPORTS TIMING
TIMING SOLUTIONS LTD

BMCRC - MRO Championships 2014 - Rnd 4 @ Oulton Park

Team Respro MRO 600 inc Clubman & Rookie 600

QUALIFYING - LAP ANALYSIS

DIFF = Difference To Personal Best Lap

P1 34 Chris MORT

LAP	LAP TIME		DIFF	MPH	TIME OF DAY
1 -	2:02.671		13.619	79.00	09:11:41.649
2 -	1:53.321	(3)	4.269	85.52	09:13:34.970
3 -	1:49.955	(2)	0.903	88.13	09:15:24.925
4 -	***1:49.052***	**(1)**		***88.86***	***09:17:13.977***
5 -	2:00.186	**P**	11.134	80.63	09:19:14.163

P2 2 Jamie DEVINE

LAP	LAP TIME		DIFF	MPH	TIME OF DAY
1 -	2:02.794		13.708	78.92	09:11:40.748
2 -	1:54.317		5.231	84.77	09:13:35.065
3 -	1:50.960	(2)	1.874	87.34	09:15:26.025
4 -	1:51.975		2.889	86.54	09:17:18.000
5 -	1:51.040	(3)	1.954	87.27	09:19:09.040
6 -	1:54.255		5.169	84.82	09:21:03.295
7 -	***1:49.086***	**(1)**		***88.84***	***09:22:52.381***
8 -	2:03.645	**P**	14.559	78.38	09:24:56.026

P3 8 Grant NEWSTEAD

LAP	LAP TIME		DIFF	MPH	TIME OF DAY
1 -	2:10.992		17.804	73.98	09:11:53.309
2 -	1:59.230		6.042	81.28	09:13:52.539
3 -	1:54.443		1.255	84.68	09:15:46.982
4 -	1:56.528		3.340	83.16	09:17:43.510
5 -	1:53.322	(2)	0.134	85.52	09:19:36.832
6 -	1:54.208	(3)	1.020	84.85	09:21:31.040
7 -	***1:53.188***	**(1)**		***85.62***	***09:23:24.228***

P4 85 Dan HELYER

LAP	LAP TIME		DIFF	MPH	TIME OF DAY
1 -	2:07.326		13.881	76.11	09:11:42.530
2 -	1:59.756		6.311	80.92	09:13:42.286
3 -	1:56.108		2.663	83.46	09:15:38.394
4 -	1:56.100		2.655	83.47	09:17:34.494
5 -	1:56.483		3.038	83.19	09:19:30.977
6 -	1:55.280	(3)	1.835	84.06	09:21:26.257
7 -	***1:53.445***	**(1)**		***85.42***	***09:23:19.702***
8 -	1:54.360	(2)	0.915	84.74	09:25:14.062

P5 66 Joe GOGGINS

LAP	LAP TIME		DIFF	MPH	TIME OF DAY
1 -	2:06.997		12.492	76.31	09:11:42.753
2 -	1:57.441		2.936	82.52	09:13:40.194
3 -	***1:54.505***	**(1)**		***84.63***	***09:15:34.699***
4 -	1:54.596	(2)	0.091	84.56	09:17:29.295
5 -	1:55.115		0.610	84.18	09:19:24.410
6 -	1:56.374		1.869	83.27	09:21:20.784
7 -	1:54.645	(3)	0.140	84.53	09:23:15.429
8 -	1:58.227		3.722	81.97	09:25:13.656

P6 17 Michael SMITH

LAP	LAP TIME		DIFF	MPH	TIME OF DAY
1 -	2:13.599	(3)	18.403	72.54	09:11:52.005
2 -	1:59.169	(2)	3.973	81.32	09:13:51.174
3 -	***1:55.196***	**(1)**		***84.12***	***09:15:46.370***

DIFF = Difference To Personal Best Lap

P7 173 Stephen DRAPER

LAP	LAP TIME		DIFF	MPH	TIME OF DAY
1 -	2:16.179		20.773	71.16	09:11:57.707
2 -	2:04.804		9.398	77.65	09:14:02.511
3 -	2:01.845		6.439	79.53	09:16:04.356
4 -	1:59.635		4.229	81.00	09:18:03.991
5 -	1:57.602	(3)	2.196	82.40	09:20:01.593
6 -	1:56.975	(2)	1.569	82.84	09:21:58.568
7 -	***1:55.406***	**(1)**		***83.97***	***09:23:53.974***

P8 57 James PUTTRELL

LAP	LAP TIME		DIFF	MPH	TIME OF DAY
1 -	2:21.914		26.205	68.28	09:12:37.812
2 -	2:06.972		11.263	76.32	09:14:44.784
3 -	2:03.057		7.348	78.75	09:16:47.841
4 -	1:59.153		3.444	81.33	09:18:46.994
5 -	1:58.981	(3)	3.272	81.45	09:20:45.975
6 -	1:57.215	(2)	1.506	82.67	09:22:43.190
7 -	***1:55.709***	**(1)**		***83.75***	***09:24:38.899***

P9 159 Matthew TRUELOVE

LAP	LAP TIME		DIFF	MPH	TIME OF DAY
1 -	2:23.185		25.499	67.68	09:18:34.346
2 -	2:05.424	(3)	7.738	77.26	09:20:39.770
3 -	2:02.088	(2)	4.402	79.37	09:22:41.858
4 -	***1:57.686***	**(1)**		***82.34***	***09:24:39.544***

P10 96 Martin TURNER

LAP	LAP TIME		DIFF	MPH	TIME OF DAY
1 -	2:18.676		19.039	69.88	09:12:31.230
2 -	2:12.217		12.580	73.29	09:14:43.447
3 -	2:04.347		4.710	77.93	09:16:47.794
4 -	2:01.617	(3)	1.980	79.68	09:18:49.411
5 -	2:01.299	(2)	1.662	79.89	09:20:50.710
6 -	***1:59.637***	**(1)**		***81.00***	***09:22:50.347***
7 -	2:11.147		11.510	73.89	09:25:01.494

P11 140 Jamie EDWARDS

LAP	LAP TIME		DIFF	MPH	TIME OF DAY
1 -	2:11.768		12.079	73.54	09:12:04.102
2 -	2:00.163	(2)	0.474	80.65	09:14:04.265
3 -	2:00.252	(3)	0.563	80.59	09:16:04.517
4 -	***1:59.689***	**(1)**		***80.97***	***09:18:04.206***
5 -	2:10.109	**P**	10.420	74.48	09:20:14.315

P12 16 Andrew PHILLIPS

LAP	LAP TIME		DIFF	MPH	TIME OF DAY
1 -	2:24.211		23.056	67.20	09:12:19.189
2 -	2:08.438		7.283	75.45	09:14:27.627
3 -	2:05.416	(3)	4.261	77.27	09:16:33.043
4 -	2:07.844		6.689	75.80	09:18:40.887
5 -	2:02.339	(2)	1.184	79.21	09:20:43.226
6 -	***2:01.155***	**(1)**		***79.99***	***09:22:44.381***
7 -	2:10.421	**P**	9.266	74.30	09:24:54.802

P13 40 Dave SHELVEY

LAP	LAP TIME		DIFF	MPH	TIME OF DAY
1 -	2:24.500		22.348	67.06	09:12:48.714

Weather / Track : Cloudy / Drying

Oulton Park International
Circuit Length = 2.6920 miles
Start: 09:09 Flag 09:23 End: 09:25

BMCRC - MRO Championships 2014 - Rnd 4 @ Oulton Park

Team Respro MRO 600 inc Clubman & Rookie 600

QUALIFYING - LAP ANALYSIS

DIFF = Difference To Personal Best Lap

2 -	2:04.845	**(3)**	2.693	77.62	09:14:53.559
3 -	2:03.877	**(2)**	1.725	78.23	09:16:57.436
4 -	***2:02.152***	**(1)**		***79.33***	***09:18:59.588***
5 -	2:19.144	**P**	16.992	69.64	09:21:18.732

P14 75 Paul GALLAWAY

LAP	LAP TIME		DIFF	MPH	TIME OF DAY
1 -	2:24.686		22.507	66.98	09:12:08.499
2 -	2:14.521		12.342	72.04	09:14:23.020
3 -	2:09.310		7.131	74.94	09:16:32.330
4 -	2:09.514		7.335	74.82	09:18:41.844
5 -	2:05.048	**(3)**	2.869	77.50	09:20:46.892
6 -	***2:02.179***	**(1)**		***79.32***	***09:22:49.071***
7 -	2:04.272	**(2)**	2.093	77.98	09:24:53.343

P15 41 Luke HARRIS

LAP	LAP TIME		DIFF	MPH	TIME OF DAY
1 -	2:14.621		12.348	71.98	09:11:54.829
2 -	2:05.528		3.255	77.20	09:14:00.357
3 -	2:03.751		1.478	78.31	09:16:04.108
4 -	2:02.460	**(2)**	0.187	79.13	09:18:06.568
5 -	***2:02.273***	**(1)**		***79.25***	***09:20:08.841***
6 -	2:02.744	**(3)**	0.471	78.95	09:22:11.585
7 -	2:03.102		0.829	78.72	09:24:14.687

P16 97 Ben GALLAWAY

LAP	LAP TIME		DIFF	MPH	TIME OF DAY
1 -	2:22.388		19.825	68.06	09:12:04.353
2 -	2:15.732		13.169	71.40	09:14:20.085
3 -	2:12.104		9.541	73.36	09:16:32.189
4 -	2:08.305		5.742	75.53	09:18:40.494
5 -	2:07.031	**(3)**	4.468	76.29	09:20:47.525
6 -	***2:02.563***	**(1)**		***79.07***	***09:22:50.088***
7 -	2:03.811	**(2)**	1.248	78.27	09:24:53.899

P17 120 David COMBRINCK

LAP	LAP TIME		DIFF	MPH	TIME OF DAY
1 -	2:33.017		30.417	63.33	09:12:28.065
2 -	2:18.571		15.971	69.93	09:14:46.636
3 -	2:11.666		9.066	73.60	09:16:58.302
4 -	2:06.125	**(3)**	3.525	76.83	09:19:04.427
5 -	2:06.178		3.578	76.80	09:21:10.605
6 -	2:03.588	**(2)**	0.988	78.41	09:23:14.193
7 -	***2:02.600***	**(1)**		***79.04***	***09:25:16.793***

P18 61 Ben SMITH

LAP	LAP TIME		DIFF	MPH	TIME OF DAY
1 -	2:30.974		28.362	64.19	09:12:27.013
2 -	2:17.006		14.394	70.73	09:14:44.019
3 -	2:09.669		7.057	74.73	09:16:53.688
4 -	2:06.601	**(3)**	3.989	76.54	09:19:00.289
5 -	2:07.040		4.428	76.28	09:21:07.329
6 -	2:03.644	**(2)**	1.032	78.38	09:23:10.973
7 -	***2:02.612***	**(1)**		***79.04***	***09:25:13.585***

P19 112 James NAGY

LAP	LAP TIME	DIFF	MPH	TIME OF DAY
1 -	2:31.333	28.535	64.03	09:12:25.260
2 -	2:21.004	18.206	68.73	09:14:46.264

DIFF = Difference To Personal Best Lap

3 -	2:13.835		11.037	72.41	09:17:00.099
4 -	2:07.321		4.523	76.11	09:19:07.420
5 -	2:07.300	**(3)**	4.502	76.12	09:21:14.720
6 -	2:04.927	**(2)**	2.129	77.57	09:23:19.647
7 -	***2:02.798***	**(1)**		***78.92***	***09:25:22.445***

P20 39 Emma SELWAY

LAP	LAP TIME		DIFF	MPH	TIME OF DAY
1 -	2:29.951		26.296	64.62	09:12:27.153
2 -	2:15.515		11.860	71.51	09:14:42.668
3 -	2:11.442		7.787	73.73	09:16:54.110
4 -	2:09.217	**(3)**	5.562	75.00	09:19:03.327
5 -	2:06.434	**(2)**	2.779	76.65	09:21:09.761
6 -	***2:03.655***	**(1)**		***78.37***	***09:23:13.416***
7 -	2:28.966	**P**	25.311	65.05	09:25:42.382

P21 79 David WAKE

LAP	LAP TIME		DIFF	MPH	TIME OF DAY
1 -	2:42.311		38.390	59.70	09:15:14.470
2 -	2:13.249		9.328	72.73	09:17:27.719
3 -	2:07.388	**(3)**	3.467	76.07	09:19:35.107
4 -	2:05.218	**(2)**	1.297	77.39	09:21:40.325
5 -	***2:03.921***	**(1)**		***78.20***	***09:23:44.246***

P22 92 Ian NEWBY

LAP	LAP TIME		DIFF	MPH	TIME OF DAY
1 -	2:15.173		9.149	71.69	09:11:56.056
2 -	2:08.798		2.774	75.24	09:14:04.854
3 -	2:06.160	**(2)**	0.136	76.81	09:16:11.014
4 -	2:06.264	**(3)**	0.240	76.75	09:18:17.278
5 -	***2:06.024***	**(1)**		***76.90***	***09:20:23.302***
6 -	2:22.615	**P**	16.591	67.95	09:22:45.917

P23 94 Michael WINDSOR

LAP	LAP TIME		DIFF	MPH	TIME OF DAY
1 -	2:34.125		28.041	62.87	09:12:29.479
2 -	2:19.057		12.973	69.69	09:14:48.536
3 -	2:14.917		8.833	71.83	09:17:03.453
4 -	2:14.037	**(3)**	7.953	72.30	09:19:17.490
5 -	2:12.009	**(2)**	5.925	73.41	09:21:29.499
6 -	***2:06.084***	**(1)**		***76.86***	***09:23:35.583***

P24 9 Chris LAY

LAP	LAP TIME		DIFF	MPH	TIME OF DAY
1 -	2:13.820		7.210	72.42	09:11:51.638
2 -	***2:06.610***	**(1)**		***76.54***	***09:13:58.248***
3 -	2:14.842		8.232	71.87	09:16:13.090
4 -	2:09.628	**(3)**	3.018	74.76	09:18:22.718
5 -	2:09.616	**(2)**	3.006	74.76	09:20:32.334
6 -	2:09.898		3.288	74.60	09:22:42.232
7 -	2:14.884	**P**	8.274	71.84	09:24:57.116

P25 74 Joe MORPHETT

LAP	LAP TIME		DIFF	MPH	TIME OF DAY
1 -	2:31.521		23.581	63.96	09:12:34.021
2 -	2:19.509		11.569	69.46	09:14:53.530
3 -	2:15.495		7.555	71.52	09:17:09.025
4 -	2:12.172	**(3)**	4.232	73.32	09:19:21.197
5 -	2:09.729	**(2)**	1.789	74.70	09:21:30.926

Weather / Track : Cloudy / Drying

Oulton Park International
Circuit Length = 2.6920 miles
Start: 09:09 Flag 09:23 End: 09:25

BMCRC - MRO Championships 2014 - Rnd 4 @ Oulton Park

Team Respro MRO 600 inc Clubman & Rookie 600

QUALIFYING - LAP ANALYSIS

DIFF = Difference To Personal Best Lap

6 -	***2:07.940*** **(1)**		***75.74***	***09:23:38.866***

P26 31 Ashley FRANCIS

LAP	LAP TIME		DIFF	MPH	TIME OF DAY
1 -	2:25.223		17.059	66.73	09:12:09.508
2 -	2:13.864	**(3)**	5.700	72.39	09:14:23.372
3 -	2:09.370	**(2)**	1.206	74.91	09:16:32.742
4 -	***2:08.164***	**(1)**		***75.61***	***09:18:40.906***
5 -	2:41.426	**P**	33.262	60.03	09:21:22.332

P27 77 Richard HICKLING

LAP	LAP TIME		DIFF	MPH	TIME OF DAY
1 -	2:29.968	**(2)**	18.819	64.62	09:12:25.672
2 -	***2:11.149***	**(1)**		***73.89***	***09:14:36.821***

P28 22 Paul WILSON

LAP	LAP TIME		DIFF	MPH	TIME OF DAY
1 -	2:38.059	**(2)**	14.502	61.31	09:12:36.819
2 -	***2:23.557***	**(1)**		***67.50***	***09:15:00.376***
3 -	2:31.847	**P**	8.290	63.82	09:17:32.223

Weather / Track : Cloudy / Drying

Oulton Park International
Circuit Length = 2.6920 miles
Start: 09:09 Flag 09:23 End: 09:25

BMCRC - MRO Championships 2014 - Rnd 4 @ Oulton Park

Team Respro MRO 600 inc Clubman & Rookie 600

RACE 3 - GRID



Oulton Park International
Circuit Length = 2.6920 miles

These results are provisional until the conclusion of any judicial and technical matters.

Clerk Of Course :		Timekeeper :

Results can be found at www.tsl-timing.com

Printed - 09:28 Saturday, 24 May 2014

BMCRC - MRO Championships 2014 - Rnd 4 @ Oulton Park

Team Respro MRO 600 inc Clubman & Rookie 600

RACE 3 - CLASSIFICATION

POS	NO	CL	PIC	NAME	ENTRY	LAPS	TIME	GAP	DIFF	MPH	BEST	ON
1	**34**		1	Chris MORT	Honda - Crewe Honda Centre	**7**	12:15.424			92.24	**1:43.932**	2
2	**2**		2	Jamie DEVINE	Kawasaki - SP Landscaping	**7**	12:35.397	**19.973**	19.973	89.80	**1:45.472**	6
3	**85**		3	Dan HELYER	Yamaha -	**7**	12:37.677	**22.253**	2.280	89.53	**1:46.614**	6
4	**57**	C	1	James PUTTRELL	Yamaha -	**7**	12:44.120	**28.696**	6.443	88.78	**1:46.289**	7
5	**66**	C	2	Joe GOGGINS	Yamaha - Lexicon Racing	**7**	12:45.641	**30.217**	1.521	88.60	**1:46.643**	7
6	**159**	C	3	Matthew TRUELOVE	Suzuki -	**7**	12:46.339	**30.915**	0.698	88.52	**1:47.198**	6
7	**173**	R	1	Stephen DRAPER	Suzuki - Draper Racing	**7**	12:46.845	**31.421**	0.506	88.46	**1:47.434**	5
8	**96**		4	Martin TURNER	Yamaha - MSS Performance	**7**	12:49.414	**33.990**	2.569	88.16	**1:47.468**	5
9	**75**	C	4	Paul GALLAWAY	Yamaha - Cornerstone Garage/TSS Racing	**7**	13:01.548	**46.124**	12.134	86.80	**1:49.310**	6
10	**41**		5	Luke HARRIS	Kawasaki - Steve Jordan/Nexx Helmets	**7**	13:08.244	**52.820**	6.696	86.06	**1:50.365**	7
11	**40**		6	Dave SHELVEY	Suzuki -	**7**	13:08.726	**53.302**	0.482	86.01	**1:50.985**	7
12	**140**		7	Jamie EDWARDS	Yamaha - Echo Racing	**7**	13:09.802	**54.378**	1.076	85.89	**1:50.311**	7
13	**187**	R	2	Michael HALL	Kawasaki -	**7**	13:10.176	**54.752**	0.374	85.85	**1:50.415**	7
14	**79**	C	5	David WAKE	Yamaha -	**7**	13:10.373	**54.949**	0.197	85.83	**1:50.081**	7
15	**97**	C	6	Ben GALLAWAY	Yamaha - Cornerstone Garage	**7**	13:22.811	**1:07.387**	12.438	84.50	**1:49.545**	6
16	**92**	C	7	Ian NEWBY	Kawasaki -	**7**	13:29.194	**1:13.770**	6.383	83.83	**1:53.131**	7
17	**77**	R	3	Richard HICKLING	Honda -	**7**	13:34.340	**1:18.916**	5.146	83.30	**1:53.502**	7
18	**61**	R	4	Ben SMITH	Yamaha - Rising Damp	**7**	13:34.415	**1:18.991**	0.075	83.29	**1:53.025**	7
19	**112**	C	8	James NAGY	Yamaha - Haybuck Motorcycles	**7**	13:36.176	**1:20.752**	1.761	83.11	**1:53.914**	6
20	**74**	R	5	Joe MORPHETT	Yamaha -	**7**	13:36.353	**1:20.929**	0.177	83.10	**1:52.757**	7
21	**31**	C	9	Ashley FRANCIS	Yamaha -	**7**	13:41.704	**1:26.280**	5.351	82.55	**1:54.910**	3
22	**9**	R	6	Chris LAY	Yamaha -	**7**	13:51.709	**1:36.285**	10.005	81.56	**1:56.264**	2
23	**39**	R	7	Emma SELWAY	Yamaha - Dunstable Car Centre	**6**	12:16.322	**1 Lap**	1 Lap	78.97	**1:59.338**	2
24	**16**	R	8	Andrew PHILLIPS	Triumph -	**6**	12:24.664	**1 Lap**	8.342	78.08	**1:59.121**	6
25	**22**	R	9	Paul WILSON	Yamaha -	**6**	12:42.533	**1 Lap**	17.869	76.25	**2:03.725**	6

NOT CLASSIFIED

DNF	**120**	R		David COMBRINCK	Kawasaki -	**6**	11:47.143	**1 Lap**		82.22	**1:55.535**	5
DNF	**8**	R		Grant NEWSTEAD	Yamaha - Tinklers M/C's	**3**	5:41.103	**4 Laps**	3 Laps	85.23	**1:50.707**	3
DNF	**17**			Michael SMITH	Yamaha -	**1**	1:56.420	**6 Laps**	2 Laps	83.24	**1:56.420**	1
DNF	**94**	R		Michael WINDSOR	Honda -	**1**	2:06.339	**6 Laps**	9.919	76.70	**2:06.339**	1

FASTEST LAP

34		Chris MORT	Honda - Crewe Honda Centre	**2**	1:43.932	93.24 mph	150.06 kph
57	C	James PUTTRELL	Yamaha -	**7**	1:46.289	91.17 mph	146.73 kph
173	R	Stephen DRAPER	Suzuki - Draper Racing	**5**	1:47.434	90.20 mph	145.17 kph

Weather / Track : Cloudy / Dry

These results are provisional until the conclusion of any judicial and technical matters.

Oulton Park International
Circuit Length = 2.6920 miles
Start: 11:50 Flag 12:03 End: 12:06

Clerk Of Course :		Timekeeper :

Results can be found at www.tsl-timing.com

Printed - 12:06 Saturday, 24 May 2014

BMCRC - MRO Championships 2014 - Rnd 4 @ Oulton Park

Team Respro MRO 600 inc Clubman & Rookie 600

RACE 3 - LAP CHART

LAP 1

NO	BEHIND	LAP TIME
34		1:49.838
85	3.692	1:53.530
66	4.523	1:54.361
57	4.703	1:54.541
2	5.127	1:54.965
173	6.182	1:56.020
17	6.582	1:56.420
97	6.774	1:56.612
159	6.826	1:56.664
96	6.958	1:56.796
40	8.103	1:57.941
140	8.588	1:58.426
41	8.863	1:58.701
8	9.096	1:58.934
75	9.168	1:59.006
79	10.249	2:00.087
187	10.585	2:00.423
112	11.972	2:01.810
92	12.580	2:02.418
61	12.725	2:02.563
31	14.776	2:04.614
120	15.526	2:05.364
9	16.110	2:05.948
94	16.501	2:06.339
77	16.858	2:06.696
74	17.037	2:06.875
39	19.086	2:08.924
22	24.380	2:14.218
16	28.426	2:18.264

LAP 2

NO	BEHIND	LAP TIME
34		1:43.932
85	6.685	1:46.925
2	8.795	1:47.600
57	9.181	1:48.410
66	9.557	1:48.966
96	12.294	1:49.268
159	12.356	1:49.462
173	12.476	1:50.226
40	15.723	1:51.552
140	16.336	1:51.680
8	16.626	1:51.462
41	16.846	1:51.915
75	16.944	1:51.708
79	19.872	1:53.555
187	20.095	1:53.442
112	22.496	1:54.456
92	23.065	1:54.417
61	23.151	1:54.358
31	26.402	1:55.558
120	27.421	1:55.827
77	27.945	1:55.019
9	28.442	1:56.264
74	28.692	1:55.587
39	34.492	1:59.338
97	38.063	2:15.221
22	46.294	2:05.846
16	47.282	2:02.788

LAP 3

NO	BEHIND	LAP TIME
34		1:44.721
85	9.912	1:47.948
2	11.395	1:47.321
66	15.036	1:50.200
57	15.331	1:50.871
159	17.399	1:49.764
173	17.729	1:49.974
96	17.877	1:50.304
8	22.612	1:50.707
75	22.712	1:50.489
40	23.431	1:52.429
41	24.027	1:51.902
140	24.300	1:52.685
79	27.790	1:52.639
187	28.052	1:52.678
92	33.841	1:55.497
61	35.980	1:57.550
112	36.382	1:58.607
31	36.591	1:54.910
77	38.148	1:54.924
74	39.456	1:55.485
120	39.760	1:57.060
9	40.519	1:56.798
97	44.735	1:51.393
39	50.915	2:01.144
16	1:04.392	2:01.831
22	1:08.296	2:06.723

LAP 4

NO	BEHIND	LAP TIME
34		1:44.428
85	13.553	1:48.069
2	13.713	1:46.746
66	18.806	1:48.198
57	19.383	1:48.480
159	20.936	1:47.965
173	21.469	1:48.168
96	21.889	1:48.440
75	28.458	1:50.174
41	31.531	1:51.932
40	31.657	1:52.654
140	32.627	1:52.755
187	34.607	1:50.983
79	36.000	1:52.638
92	44.291	1:54.878
61	49.550	1:57.998
77	50.249	1:56.529
97	50.520	1:50.213
112	50.606	1:58.652
31	51.316	1:59.153
74	51.341	1:56.313
120	52.492	1:57.160
9	54.717	1:58.626
39	1:08.988	2:02.501
16	1:22.059	2:02.095
22	1:30.543	2:06.675

LAP 5

NO	BEHIND	LAP TIME
34		1:44.270
2	16.693	1:47.250
85	17.033	1:47.750
57	23.507	1:48.394
66	23.757	1:49.221
159	24.562	1:47.896
173	24.633	1:47.434
96	25.087	1:47.468
75	33.675	1:49.487
41	39.249	1:51.988
40	39.364	1:51.977
140	40.237	1:51.880
187	41.137	1:50.800
79	42.579	1:50.849
92	55.129	1:55.108
97	56.431	1:50.181
77	1:00.070	1:54.091
61	1:00.425	1:55.145
112	1:00.795	1:54.459
74	1:01.943	1:54.872
31	1:02.733	1:55.687
120	1:03.757	1:55.535
9	1:07.755	1:57.308
39	1:25.663	2:00.945
16	1:38.354	2:00.565

LAP 6

NO	BEHIND	LAP TIME
34		1:44.187
22	1 Lap	2:05.346
2	17.978	1:45.472
85	19.460	1:46.614
57	26.455	1:47.135
159	27.573	1:47.198
66	27.622	1:48.052
173	27.964	1:47.518
96	29.210	1:48.310
75	38.798	1:49.310
40	46.365	1:51.188
41	46.503	1:51.441
140	48.115	1:52.065
187	48.385	1:51.435
79	48.916	1:50.524
97	1:01.789	1:49.545
92	1:04.687	1:53.745
77	1:09.462	1:53.579
61	1:10.014	1:53.776
112	1:10.522	1:53.914
74	1:12.220	1:54.464
31	1:14.479	1:55.933
120	1:15.767	1:56.197
9	1:21.258	1:57.690

LAP 7

NO	BEHIND	LAP TIME
34		1:44.048
39	1 Lap	2:03.470
16	1 Lap	1:59.121
2	19.973	1:46.043
85	22.253	1:46.841
22	1 Lap	2:03.725
57	28.696	1:46.289
66	30.217	1:46.643
159	30.915	1:47.390
173	31.421	1:47.505
96	33.990	1:48.828
75	46.124	1:51.374
41	52.820	1:50.365
40	53.302	1:50.985
140	54.378	1:50.311
187	54.752	1:50.415
79	54.949	1:50.081
97	1:07.387	1:49.646
92	1:13.770	1:53.131
77	1:18.916	1:53.502
61	1:18.991	1:53.025
112	1:20.752	1:54.278
74	1:20.929	1:52.757
31	1:26.280	1:55.849
9	1:36.285	1:59.075

Weather / Track : Cloudy / Dry

Oulton Park International
Circuit Length = 2.6920 miles
Start: 11:50 Flag 12:03 End: 12:06

Results can be found at www.tsl-timing.com

Printed - 12:08 Saturday, 24 May 2014

BMCRC - MRO Championships 2014 - Rnd 4 @ Oulton Park

Team Respro MRO 600 inc Clubman & Rookie 600

RACE 3 - LAP ANALYSIS

DIFF = Difference To Personal Best Lap

P1 34 Chris MORT

LAP	LAP TIME		DIFF	MPH	TIME OF DAY
1 -	1:49.838		5.906	88.23	11:52:37.682
2 -	***1:43.932***	**(1)**		***93.24***	***11:54:21.614***
3 -	1:44.721		0.789	92.54	11:56:06.335
4 -	1:44.428		0.496	92.80	11:57:50.763
5 -	1:44.270		0.338	92.94	11:59:35.033
6 -	1:44.187	**(3)**	0.255	93.01	12:01:19.220
7 -	1:44.048	**(2)**	0.116	93.14	12:03:03.268

P2 2 Jamie DEVINE

LAP	LAP TIME		DIFF	MPH	TIME OF DAY
1 -	1:54.965		9.493	84.29	11:52:42.809
2 -	1:47.600		2.128	90.06	11:54:30.409
3 -	1:47.321		1.849	90.30	11:56:17.730
4 -	1:46.746	**(3)**	1.274	90.78	11:58:04.476
5 -	1:47.250		1.778	90.36	11:59:51.726
6 -	***1:45.472***	**(1)**		***91.88***	***12:01:37.198***
7 -	1:46.043	**(2)**	0.571	91.39	12:03:23.241

P3 85 Dan HELYER

LAP	LAP TIME		DIFF	MPH	TIME OF DAY
1 -	1:53.530		6.916	85.36	11:52:41.374
2 -	1:46.925	**(3)**	0.311	90.63	11:54:28.299
3 -	1:47.948		1.334	89.77	11:56:16.247
4 -	1:48.069		1.455	89.67	11:58:04.316
5 -	1:47.750		1.136	89.94	11:59:52.066
6 -	***1:46.614***	**(1)**		***90.90***	***12:01:38.680***
7 -	1:46.841	**(2)**	0.227	90.70	12:03:25.521

P4 57 James PUTTRELL

LAP	LAP TIME		DIFF	MPH	TIME OF DAY
1 -	1:54.541		8.252	84.60	11:52:42.385
2 -	1:48.410		2.121	89.39	11:54:30.795
3 -	1:50.871		4.582	87.41	11:56:21.666
4 -	1:48.480		2.191	89.33	11:58:10.146
5 -	1:48.394	**(3)**	2.105	89.40	11:59:58.540
6 -	1:47.135	**(2)**	0.846	90.45	12:01:45.675
7 -	***1:46.289***	**(1)**		***91.17***	***12:03:31.964***

P5 66 Joe GOGGINS

LAP	LAP TIME		DIFF	MPH	TIME OF DAY
1 -	1:54.361		7.718	84.74	11:52:42.205
2 -	1:48.966		2.323	88.93	11:54:31.171
3 -	1:50.200		3.557	87.94	11:56:21.371
4 -	1:48.198	**(3)**	1.555	89.57	11:58:09.569
5 -	1:49.221		2.578	88.73	11:59:58.790
6 -	1:48.052	**(2)**	1.409	89.69	12:01:46.842
7 -	***1:46.643***	**(1)**		***90.87***	***12:03:33.485***

P6 159 Matthew TRUELOVE

LAP	LAP TIME		DIFF	MPH	TIME OF DAY
1 -	1:56.664		9.466	83.06	11:52:44.508
2 -	1:49.462		2.264	88.53	11:54:33.970
3 -	1:49.764		2.566	88.29	11:56:23.734
4 -	1:47.965		0.767	89.76	11:58:11.699
5 -	1:47.896	**(3)**	0.698	89.82	11:59:59.595
6 -	***1:47.198***	**(1)**		***90.40***	***12:01:46.793***
7 -	1:47.390	**(2)**	0.192	90.24	12:03:34.183

DIFF = Difference To Personal Best Lap

P7 173 Stephen DRAPER

LAP	LAP TIME		DIFF	MPH	TIME OF DAY
1 -	1:56.020		8.586	83.53	11:52:43.864
2 -	1:50.226		2.792	87.92	11:54:34.090
3 -	1:49.974		2.540	88.12	11:56:24.064
4 -	1:48.168		0.734	89.59	11:58:12.232
5 -	***1:47.434***	**(1)**		***90.20***	***11:59:59.666***
6 -	1:47.518	**(3)**	0.084	90.13	12:01:47.184
7 -	1:47.505	**(2)**	0.071	90.14	12:03:34.689

P8 96 Martin TURNER

LAP	LAP TIME		DIFF	MPH	TIME OF DAY
1 -	1:56.796		9.328	82.97	11:52:44.640
2 -	1:49.268		1.800	88.69	11:54:33.908
3 -	1:50.304		2.836	87.85	11:56:24.212
4 -	1:48.440	**(3)**	0.972	89.37	11:58:12.652
5 -	***1:47.468***	**(1)**		***90.17***	***12:00:00.120***
6 -	1:48.310	**(2)**	0.842	89.47	12:01:48.430
7 -	1:48.828		1.360	89.05	12:03:37.258

P9 75 Paul GALLAWAY

LAP	LAP TIME		DIFF	MPH	TIME OF DAY
1 -	1:59.006		9.696	81.43	11:52:46.850
2 -	1:51.708		2.398	86.75	11:54:38.558
3 -	1:50.489		1.179	87.71	11:56:29.047
4 -	1:50.174	**(3)**	0.864	87.96	11:58:19.221
5 -	1:49.487	**(2)**	0.177	88.51	12:00:08.708
6 -	***1:49.310***	**(1)**		***88.65***	***12:01:58.018***
7 -	1:51.374		2.064	87.01	12:03:49.392

P10 41 Luke HARRIS

LAP	LAP TIME		DIFF	MPH	TIME OF DAY
1 -	1:58.701		8.336	81.64	11:52:46.545
2 -	1:51.915		1.550	86.59	11:54:38.460
3 -	1:51.902	**(3)**	1.537	86.60	11:56:30.362
4 -	1:51.932		1.567	86.58	11:58:22.294
5 -	1:51.988		1.623	86.53	12:00:14.282
6 -	1:51.441	**(2)**	1.076	86.96	12:02:05.723
7 -	***1:50.365***	**(1)**		***87.81***	***12:03:56.088***

P11 40 Dave SHELVEY

LAP	LAP TIME		DIFF	MPH	TIME OF DAY
1 -	1:57.941		6.956	82.17	11:52:45.785
2 -	1:51.552	**(3)**	0.567	86.87	11:54:37.337
3 -	1:52.429		1.444	86.19	11:56:29.766
4 -	1:52.654		1.669	86.02	11:58:22.420
5 -	1:51.977		0.992	86.54	12:00:14.397
6 -	1:51.188	**(2)**	0.203	87.16	12:02:05.585
7 -	***1:50.985***	**(1)**		***87.32***	***12:03:56.570***

P12 140 Jamie EDWARDS

LAP	LAP TIME		DIFF	MPH	TIME OF DAY
1 -	1:58.426		8.115	81.83	11:52:46.270
2 -	1:51.680	**(2)**	1.369	86.77	11:54:37.950
3 -	1:52.685		2.374	86.00	11:56:30.635
4 -	1:52.755		2.444	85.95	11:58:23.390
5 -	1:51.880	**(3)**	1.569	86.62	12:00:15.270
6 -	1:52.065		1.754	86.47	12:02:07.335

Weather / Track : Cloudy / Dry

Oulton Park International
Circuit Length = 2.6920 miles
Start: 11:50 Flag 12:03 End: 12:06

BMCRC - MRO Championships 2014 - Rnd 4 @ Oulton Park

Team Respro MRO 600 inc Clubman & Rookie 600

RACE 3 - LAP ANALYSIS

DIFF = Difference To Personal Best Lap

7 -	***1:50.311***	***(1)***		***87.85***	***12:03:57.646***

P13 187 Michael HALL

LAP	LAP TIME		DIFF	MPH	TIME OF DAY
1 -	2:00.423		10.008	80.47	11:52:48.267
2 -	1:53.442		3.027	85.42	11:54:41.709
3 -	1:52.678		2.263	86.00	11:56:34.387
4 -	1:50.983	**(3)**	0.568	87.32	11:58:25.370
5 -	1:50.800	**(2)**	0.385	87.46	12:00:16.170
6 -	1:51.435		1.020	86.96	12:02:07.605
7 -	***1:50.415***	***(1)***		***87.77***	***12:03:58.020***

P14 79 David WAKE

LAP	LAP TIME		DIFF	MPH	TIME OF DAY
1 -	2:00.087		10.006	80.70	11:52:47.931
2 -	1:53.555		3.474	85.34	11:54:41.486
3 -	1:52.639		2.558	86.03	11:56:34.125
4 -	1:52.638		2.557	86.03	11:58:26.763
5 -	1:50.849	**(3)**	0.768	87.42	12:00:17.612
6 -	1:50.524	**(2)**	0.443	87.68	12:02:08.136
7 -	***1:50.081***	***(1)***		***88.03***	***12:03:58.217***

P15 97 Ben GALLAWAY

LAP	LAP TIME		DIFF	MPH	TIME OF DAY
1 -	1:56.612		7.067	83.10	11:52:44.456
2 -	2:15.221		25.676	71.67	11:54:59.677
3 -	1:51.393		1.848	87.00	11:56:51.070
4 -	1:50.213		0.668	87.93	11:58:41.283
5 -	1:50.181	**(3)**	0.636	87.95	12:00:31.464
6 -	***1:49.545***	***(1)***		***88.46***	***12:02:21.009***
7 -	1:49.646	**(2)**	0.101	88.38	12:04:10.655

P16 92 Ian NEWBY

LAP	LAP TIME		DIFF	MPH	TIME OF DAY
1 -	2:02.418		9.287	79.16	11:52:50.262
2 -	1:54.417	**(3)**	1.286	84.70	11:54:44.679
3 -	1:55.497		2.366	83.90	11:56:40.176
4 -	1:54.878		1.747	84.36	11:58:35.054
5 -	1:55.108		1.977	84.19	12:00:30.162
6 -	1:53.745	**(2)**	0.614	85.20	12:02:23.907
7 -	***1:53.131***	***(1)***		***85.66***	***12:04:17.038***

P17 77 Richard HICKLING

LAP	LAP TIME		DIFF	MPH	TIME OF DAY
1 -	2:06.696		13.194	76.49	11:52:54.540
2 -	1:55.019		1.517	84.25	11:54:49.559
3 -	1:54.924		1.422	84.32	11:56:44.483
4 -	1:56.529		3.027	83.16	11:58:41.012
5 -	1:54.091	**(3)**	0.589	84.94	12:00:35.103
6 -	1:53.579	**(2)**	0.077	85.32	12:02:28.682
7 -	***1:53.502***	***(1)***		***85.38***	***12:04:22.184***

P18 61 Ben SMITH

LAP	LAP TIME		DIFF	MPH	TIME OF DAY
1 -	2:02.563		9.538	79.07	11:52:50.407
2 -	1:54.358	**(3)**	1.333	84.74	11:54:44.765
3 -	1:57.550		4.525	82.44	11:56:42.315
4 -	1:57.998		4.973	82.13	11:58:40.313
5 -	1:55.145		2.120	84.16	12:00:35.458

DIFF = Difference To Personal Best Lap

6 -	1:53.776	**(2)**	0.751	85.17	12:02:29.234
7 -	***1:53.025***	***(1)***		***85.74***	***12:04:22.259***

P19 112 James NAGY

LAP	LAP TIME		DIFF	MPH	TIME OF DAY
1 -	2:01.810		7.896	79.56	11:52:49.654
2 -	1:54.456	**(3)**	0.542	84.67	11:54:44.110
3 -	1:58.607		4.693	81.70	11:56:42.717
4 -	1:58.652		4.738	81.67	11:58:41.369
5 -	1:54.459		0.545	84.67	12:00:35.828
6 -	***1:53.914***	***(1)***		***85.07***	***12:02:29.742***
7 -	1:54.278	**(2)**	0.364	84.80	12:04:24.020

P20 74 Joe MORPHETT

LAP	LAP TIME		DIFF	MPH	TIME OF DAY
1 -	2:06.875		14.118	76.38	11:52:54.719
2 -	1:55.587		2.830	83.84	11:54:50.306
3 -	1:55.485		2.728	83.91	11:56:45.791
4 -	1:56.313		3.556	83.32	11:58:42.104
5 -	1:54.872	**(3)**	2.115	84.36	12:00:36.976
6 -	1:54.464	**(2)**	1.707	84.66	12:02:31.440
7 -	***1:52.757***	***(1)***		***85.94***	***12:04:24.197***

P21 31 Ashley FRANCIS

LAP	LAP TIME		DIFF	MPH	TIME OF DAY
1 -	2:04.614		9.704	77.77	11:52:52.458
2 -	1:55.558	**(2)**	0.648	83.86	11:54:48.016
3 -	***1:54.910***	***(1)***		***84.33***	***11:56:42.926***
4 -	1:59.153		4.243	81.33	11:58:42.079
5 -	1:55.687	**(3)**	0.777	83.77	12:00:37.766
6 -	1:55.933		1.023	83.59	12:02:33.699
7 -	1:55.849		0.939	83.65	12:04:29.548

P22 9 Chris LAY

LAP	LAP TIME		DIFF	MPH	TIME OF DAY
1 -	2:05.948		9.684	76.94	11:52:53.792
2 -	***1:56.264***	***(1)***		***83.35***	***11:54:50.056***
3 -	1:56.798	**(2)**	0.534	82.97	11:56:46.854
4 -	1:58.626		2.362	81.69	11:58:45.480
5 -	1:57.308	**(3)**	1.044	82.61	12:00:42.788
6 -	1:57.690		1.426	82.34	12:02:40.478
7 -	1:59.075		2.811	81.38	12:04:39.553

P23 39 Emma SELWAY

LAP	LAP TIME		DIFF	MPH	TIME OF DAY
1 -	2:08.924		9.586	75.17	11:52:56.768
2 -	***1:59.338***	***(1)***		***81.20***	***11:54:56.106***
3 -	2:01.144	**(3)**	1.806	79.99	11:56:57.250
4 -	2:02.501		3.163	79.11	11:58:59.751
5 -	2:00.945	**(2)**	1.607	80.12	12:01:00.696
6 -	2:03.470		4.132	78.49	12:03:04.166

P24 16 Andrew PHILLIPS

LAP	LAP TIME		DIFF	MPH	TIME OF DAY
1 -	2:18.264		19.143	70.09	11:53:06.108
2 -	2:02.788		3.667	78.92	11:55:08.896
3 -	2:01.831	**(3)**	2.710	79.54	11:57:10.727
4 -	2:02.095		2.974	79.37	11:59:12.822
5 -	2:00.565	**(2)**	1.444	80.38	12:01:13.387

Weather / Track : Cloudy / Dry

Oulton Park International
Circuit Length = 2.6920 miles
Start: 11:50 Flag 12:03 End: 12:06

BMCRC - MRO Championships 2014 - Rnd 4 @ Oulton Park

Team Respro MRO 600 inc Clubman & Rookie 600

RACE 3 - LAP ANALYSIS

DIFF = Difference To Personal Best Lap

6 -	***1:59.121*** **(1)**		***81.35***	***12:03:12.508***

P25 22 Paul WILSON

LAP	LAP TIME	DIFF	MPH	TIME OF DAY
1 -	2:14.218	10.493	72.20	11:53:02.062
2 -	2:05.846 **(3)**	2.121	77.00	11:55:07.908
3 -	2:06.723	2.998	76.47	11:57:14.631
4 -	2:06.675	2.950	76.50	11:59:21.306
5 -	2:05.346 **(2)**	1.621	77.31	12:01:26.652
6 -	***2:03.725*** **(1)**		***78.32***	***12:03:30.377***

P26 120 David COMBRINCK

LAP	LAP TIME	DIFF	MPH	TIME OF DAY
1 -	2:05.364	9.829	77.30	11:52:53.208
2 -	1:55.827 **(2)**	0.292	83.67	11:54:49.035
3 -	1:57.060	1.525	82.78	11:56:46.095
4 -	1:57.160	1.625	82.71	11:58:43.255
5 -	***1:55.535*** **(1)**		***83.88***	***12:00:38.790***
6 -	1:56.197 **(3)**	0.662	83.40	12:02:34.987

P27 8 Grant NEWSTEAD

LAP	LAP TIME	DIFF	MPH	TIME OF DAY
1 -	1:58.934 **(3)**	8.227	81.48	11:52:46.778
2 -	1:51.462 **(2)**	0.755	86.94	11:54:38.240
3 -	***1:50.707*** **(1)**		***87.54***	***11:56:28.947***

P28 17 Michael SMITH

LAP	LAP TIME	DIFF	MPH	TIME OF DAY
1 -	***1:56.420*** **(1)**		***83.24***	***11:52:44.264***

P29 94 Michael WINDSOR

LAP	LAP TIME	DIFF	MPH	TIME OF DAY
1 -	***2:06.339*** **(1)**		***76.70***	***11:52:54.183***

Weather / Track : Cloudy / Dry

Oulton Park International
Circuit Length = 2.6920 miles
Start: 11:50 Flag 12:03 End: 12:06

BMCRC - MRO Championships 2014 - Rnd 4 @ Oulton Park

Team Respro MRO 600 inc Clubman & Rookie 600

RACE 11 - GRID

ROW 10	29 94 Michael WINDSOR	28 17 Michael SMITH	
ROW 9	27 8 Grant NEWSTEAD	26 120 David COMBRINCK	25 22 Paul WILSON
ROW 8	24 16 Andrew PHILLIPS	23 39 Emma SELWAY	22 9 Chris LAY
ROW 7	21 31 Ashley FRANCIS	20 74 Joe MORPHETT	19 112 James NAGY
ROW 6	18 61 Ben SMITH	17 77 Richard HICKLING	16 92 Ian NEWBY
ROW 5	15 97 Ben GALLAWAY	14 79 David WAKE	13 187 Michael HALL
ROW 4	12 140 Jamie EDWARDS	11 40 Dave SHELVEY	10 41 Luke HARRIS
ROW 3	9 75 Paul GALLAWAY	8 96 Martin TURNER	7 173 Stephen DRAPER
ROW 2	6 159 Matthew TRUELOVE	5 66 Joe GOGGINS	4 57 James PUTTRELL
ROW 1	3 85 Dan HELYER	2 2 Jamie DEVINE	1 34 Chris MORT **Pole**

Oulton Park International
Circuit Length = 2.6920 miles

These results are provisional until the conclusion of any judicial and technical matters.

Clerk Of Course :		Timekeeper :

Results can be found at www.tsl-timing.com

Printed - 12:09 Saturday, 24 May 2014

BMCRC - MRO Championships 2014 - Rnd 4 @ Oulton Park

Team Respro MRO 600 inc Clubman & Rookie 600

RACE 3 - CLASSIFICATION

POS	NO	CL	PIC	NAME	ENTRY	LAPS	TIME	GAP	DIFF	MPH	BEST	ON
1	**2**		1	Jamie DEVINE	Kawasaki - SP Landscaping	**7**	12:16.570			92.10	**1:43.740**	2
2	**85**		2	Dan HELYER	Yamaha -	**7**	12:17.061	**0.491**	0.491	92.04	**1:44.074**	2
3	**52**		3	Tommy PHILP	Yamaha - Berkshire M/Cycles	**7**	12:17.145	**0.575**	0.084	92.02	**1:43.276**	7
4	**57**	C	1	James PUTTRELL	Yamaha -	**7**	12:32.532	**15.962**	15.387	90.14	**1:45.522**	2
5	**96**		4	Martin TURNER	Yamaha - MSS Performance	**7**	12:34.163	**17.593**	1.631	89.95	**1:46.578**	5
6	**66**	C	2	Joe GOGGINS	Yamaha - Lexicon Racing	**7**	12:34.593	**18.023**	0.430	89.90	**1:46.891**	7
7	**173**	R	1	Stephen DRAPER	Suzuki - Draper Racing	**7**	12:40.704	**24.134**	6.111	89.17	**1:47.347**	4
8	**40**		5	Dave SHELVEY	Suzuki -	**7**	12:46.330	**29.760**	5.626	88.52	**1:47.850**	6
9	**41**		6	Luke HARRIS	Kawasaki - Steve Jordan/Nexx Helmets	**7**	12:46.584	**30.014**	0.254	88.49	**1:48.049**	7
10	**75**	C	3	Paul GALLAWAY	Yamaha - Cornerstone Garage/TSS Racing	**7**	12:46.701	**30.131**	0.117	88.48	**1:47.910**	6
11	**17**		7	Michael SMITH	Yamaha -	**7**	12:47.466	**30.896**	0.765	88.39	**1:47.930**	7
12	**187**	R	2	Michael HALL	Kawasaki -	**7**	12:49.400	**32.830**	1.934	88.17	**1:48.343**	5
13	**140**		8	Jamie EDWARDS	Yamaha - Echo Racing	**7**	12:54.259	**37.689**	4.859	87.61	**1:49.139**	3
14	**8**	R	3	Grant NEWSTEAD	Yamaha - Tinklers M/C's	**7**	12:58.706	**42.136**	4.447	87.11	**1:49.223**	2
15	**77**	R	4	Richard HICKLING	Honda -	**7**	13:06.082	**49.512**	7.376	86.30	**1:50.055**	7
16	**61**	R	5	Ben SMITH	Yamaha - Rising Damp	**7**	13:07.842	**51.272**	1.760	86.10	**1:51.084**	2
17	**74**	R	6	Joe MORPHETT	Yamaha -	**7**	13:13.384	**56.814**	5.542	85.50	**1:51.119**	3
18	**31**	C	4	Ashley FRANCIS	Yamaha -	**7**	13:30.411	**1:13.841**	17.027	83.70	**1:53.272**	3
19	**120**	R	7	David COMBRINCK	Kawasaki -	**7**	13:36.603	**1:20.033**	6.192	83.07	**1:54.782**	6
20	**16**	R	8	Andrew PHILLIPS	Triumph -	**7**	13:36.610	**1:20.040**	0.007	83.07	**1:52.721**	2
21	**9**	R	9	Chris LAY	Yamaha -	**7**	13:41.297	**1:24.727**	4.687	82.59	**1:55.332**	7
22	**22**	R	10	Paul WILSON	Yamaha -	**7**	14:09.921	**1:53.351**	28.624	79.81	**1:59.245**	2
23	**39**	R	11	Emma SELWAY	Yamaha - Dunstable Car Centre	**6**	12:26.853	**1 Lap**	1 Lap	77.85	**1:59.372**	2
					NOT CLASSIFIED							
DNF	**79**	C		David WAKE	Yamaha -	**4**	7:23.884	**3 Laps**	2 Laps	87.33	**1:49.529**	3
DNF	**92**	C		Ian NEWBY	Kawasaki -	**3**	6:15.042	**4 Laps**	1 Lap	77.52	**1:54.538**	2

FASTEST LAP

52		Tommy PHILP	Yamaha - Berkshire M/Cycles	**7**	1:43.276	93.83 mph	151.01 kph
57	C	James PUTTRELL	Yamaha -	**2**	1:45.522	91.84 mph	147.80 kph
173	R	Stephen DRAPER	Suzuki - Draper Racing	**4**	1:47.347	90.28 mph	145.29 kph

Weather / Track : Cloudy / Dry

These results are provisional until the conclusion of any judicial and technical matters.

Oulton Park International
Circuit Length = 2.6920 miles
Start: 10:39 Flag 10:51 End: 10:53

Clerk Of Course :		Timekeeper :

Results can be found at www.tsl-timing.com

Printed - 10:54 Monday, 26 May 2014

BMCRC - MRO Championships 2014 - Rnd 4 @ Oulton Park

Team Respro MRO 600 inc Clubman & Rookie 600

RACE 3 - LAP CHART

LAP 1

NO	BEHIND	LAP TIME
2		1:47.506
85	0.653	1:48.159
57	2.237	1:49.743
66	3.222	1:50.728
173	4.284	1:51.790
75	5.201	1:52.707
52	5.894	1:53.400
41	6.001	1:53.507
96	6.073	1:53.579
187	6.747	1:54.253
40	7.227	1:54.733
79	7.700	1:55.206
140	8.368	1:55.874
17	9.008	1:56.514
61	10.956	1:58.462
8	11.058	1:58.564
92	12.444	1:59.950
31	12.649	2:00.155
77	12.996	2:00.502
74	13.391	2:00.897
16	15.074	2:02.580
120	16.510	2:04.016
9	17.284	2:04.790
22	19.342	2:06.848
39	19.571	2:07.077

LAP 2

NO	BEHIND	LAP TIME
2		1:43.740
85	0.987	1:44.074
57	4.019	1:45.522
52	6.118	1:43.964
66	6.479	1:46.997
173	8.870	1:48.326
96	9.071	1:46.738
41	11.977	1:49.716
187	12.328	1:49.321
40	12.500	1:49.013
75	12.769	1:51.308
79	13.543	1:49.583
17	14.145	1:48.877
140	14.418	1:49.790
8	16.541	1:49.223
61	18.300	1:51.084
77	20.817	1:51.561
74	22.842	1:53.191
92	23.242	1:54.538
31	23.275	1:54.366
16	24.055	1:52.721
120	28.590	1:55.820
9	29.290	1:55.746
22	34.847	1:59.245
39	35.203	1:59.372

LAP 3

NO	BEHIND	LAP TIME
2		1:44.352
85	0.790	1:44.155
57	6.184	1:46.517
52	6.464	1:44.698
66	9.169	1:47.042
96	11.780	1:47.061
173	12.446	1:47.928
41	17.108	1:49.483
40	17.505	1:49.357
187	17.944	1:49.968
75	18.184	1:49.767
79	18.720	1:49.529
17	18.875	1:49.082
140	19.205	1:49.139
8	21.496	1:49.307
61	26.112	1:52.164
77	27.178	1:50.713
74	29.609	1:51.119
31	32.195	1:53.272
16	34.705	1:55.002
120	40.580	1:56.342
9	41.360	1:56.422
22	50.456	1:59.961
39	53.176	2:02.325
92	59.444	2:20.554 **P**

LAP 4

NO	BEHIND	LAP TIME
2		1:44.470
85	0.945	1:44.625
52	6.592	1:44.598
57	8.008	1:46.294
66	11.958	1:47.259
96	13.890	1:46.580
173	15.323	1:47.347
41	21.439	1:48.801
40	21.936	1:48.901
187	22.309	1:48.835
75	22.618	1:48.904
17	23.229	1:48.824
79	23.816	1:49.566
140	24.417	1:49.682
8	27.203	1:50.177
61	33.211	1:51.569
77	33.367	1:50.659
74	37.171	1:52.032
31	42.134	1:54.409
16	46.109	1:55.874
120	51.446	1:55.336
9	52.465	1:55.575
22	1:07.717	2:01.731
39	1:13.628	2:04.922

LAP 5

NO	BEHIND	LAP TIME
2		1:44.910
85	0.559	1:44.524
52	5.442	1:43.760
57	9.810	1:46.712
66	15.091	1:48.043
96	15.558	1:46.578
173	18.624	1:48.211
41	25.021	1:48.492
40	25.442	1:48.416
187	25.742	1:48.343
75	25.778	1:48.070
17	26.459	1:48.140
140	29.601	1:50.094
8	32.357	1:50.064
61	39.599	1:51.298
77	39.649	1:51.192
74	44.959	1:52.698
31	53.825	1:56.601
16	57.733	1:56.534
120	1:01.712	1:55.176
9	1:04.925	1:57.370
22	1:24.132	2:01.325
39	1:33.806	2:05.088

LAP 6

NO	BEHIND	LAP TIME
2		1:45.983
85	0.449	1:45.873
52	2.908	1:43.449
57	11.973	1:48.146
96	16.340	1:46.765
66	16.741	1:47.633
173	21.552	1:48.911
40	27.309	1:47.850
41	27.574	1:48.536
75	27.705	1:47.910
17	28.575	1:48.099
187	28.946	1:49.187
140	33.367	1:49.749
8	36.751	1:50.377
77	45.066	1:51.400
61	45.430	1:51.814
74	51.140	1:52.164
31	1:03.837	1:55.995
16	1:09.511	1:57.761
120	1:10.511	1:54.782
9	1:15.004	1:56.062
22	1:39.197	2:01.048

LAP 7

NO	BEHIND	LAP TIME
2		1:45.609
85	0.491	1:45.651
52	0.575	1:43.276
39	1 Lap	2:08.069
57	15.962	1:49.598
96	17.593	1:46.862
66	18.023	1:46.891
173	24.134	1:48.191
40	29.760	1:48.060
41	30.014	1:48.049
75	30.131	1:48.035
17	30.896	1:47.930
187	32.830	1:49.493
140	37.689	1:49.931
8	42.136	1:50.994
77	49.512	1:50.055
61	51.272	1:51.451
74	56.814	1:51.283
31	1:13.841	1:55.613
120	1:20.033	1:55.131
16	1:20.040	1:56.138
9	1:24.727	1:55.332
22	1:53.351	1:59.763

Weather / Track : Cloudy / Dry

Oulton Park International
Circuit Length = 2.6920 miles
Start: 10:39 Flag 10:51 End: 10:53

Results can be found at www.tsl-timing.com

Printed - 10:58 Monday, 26 May 2014

BMCRC - MRO Championships 2014 - Rnd 4 @ Oulton Park

Team Respro MRO 600 inc Clubman & Rookie 600

RACE 3 - LAP ANALYSIS

DIFF = Difference To Personal Best Lap

P1 2 Jamie DEVINE

LAP	LAP TIME		DIFF	MPH	TIME OF DAY
1 -	1:47.506		3.766	90.14	10:41:12.775
2 -	***1:43.740***	**(1)**		***93.41***	***10:42:56.515***
3 -	1:44.352	**(2)**	0.612	92.87	10:44:40.867
4 -	1:44.470	**(3)**	0.730	92.76	10:46:25.337
5 -	1:44.910		1.170	92.37	10:48:10.247
6 -	1:45.983		2.243	91.44	10:49:56.230
7 -	1:45.609		1.869	91.76	10:51:41.839

P2 85 Dan HELYER

LAP	LAP TIME		DIFF	MPH	TIME OF DAY
1 -	1:48.159		4.085	89.60	10:41:13.428
2 -	***1:44.074***	**(1)**		***93.11***	***10:42:57.502***
3 -	1:44.155	**(2)**	0.081	93.04	10:44:41.657
4 -	1:44.625		0.551	92.62	10:46:26.282
5 -	1:44.524	**(3)**	0.450	92.71	10:48:10.806
6 -	1:45.873		1.799	91.53	10:49:56.679
7 -	1:45.651		1.577	91.72	10:51:42.330

P3 52 Tommy PHILP

LAP	LAP TIME		DIFF	MPH	TIME OF DAY
1 -	1:53.400		10.124	85.46	10:41:18.669
2 -	1:43.964		0.688	93.21	10:43:02.633
3 -	1:44.698		1.422	92.56	10:44:47.331
4 -	1:44.598		1.322	92.65	10:46:31.929
5 -	1:43.760	**(3)**	0.484	93.40	10:48:15.689
6 -	1:43.449	**(2)**	0.173	93.68	10:49:59.138
7 -	***1:43.276***	**(1)**		***93.83***	***10:51:42.414***

P4 57 James PUTTRELL

LAP	LAP TIME		DIFF	MPH	TIME OF DAY
1 -	1:49.743		4.221	88.30	10:41:15.012
2 -	***1:45.522***	**(1)**		***91.84***	***10:43:00.534***
3 -	1:46.517	**(3)**	0.995	90.98	10:44:47.051
4 -	1:46.294	**(2)**	0.772	91.17	10:46:33.345
5 -	1:46.712		1.190	90.81	10:48:20.057
6 -	1:48.146		2.624	89.61	10:50:08.203
7 -	1:49.598		4.076	88.42	10:51:57.801

P5 96 Martin TURNER

LAP	LAP TIME		DIFF	MPH	TIME OF DAY
1 -	1:53.579		7.001	85.32	10:41:18.848
2 -	1:46.738	**(3)**	0.160	90.79	10:43:05.586
3 -	1:47.061		0.483	90.52	10:44:52.647
4 -	1:46.580	**(2)**	0.002	90.92	10:46:39.227
5 -	***1:46.578***	**(1)**		***90.93***	***10:48:25.805***
6 -	1:46.765		0.187	90.77	10:50:12.570
7 -	1:46.862		0.284	90.68	10:51:59.432

P6 66 Joe GOGGINS

LAP	LAP TIME		DIFF	MPH	TIME OF DAY
1 -	1:50.728		3.837	87.52	10:41:15.997
2 -	1:46.997	**(2)**	0.106	90.57	10:43:02.994
3 -	1:47.042	**(3)**	0.151	90.53	10:44:50.036
4 -	1:47.259		0.368	90.35	10:46:37.295
5 -	1:48.043		1.152	89.69	10:48:25.338
6 -	1:47.633		0.742	90.04	10:50:12.971
7 -	***1:46.891***	**(1)**		***90.66***	***10:51:59.862***

DIFF = Difference To Personal Best Lap

P7 173 Stephen DRAPER

LAP	LAP TIME		DIFF	MPH	TIME OF DAY
1 -	1:51.790		4.443	86.69	10:41:17.059
2 -	1:48.326		0.979	89.46	10:43:05.385
3 -	1:47.928	**(2)**	0.581	89.79	10:44:53.313
4 -	***1:47.347***	**(1)**		***90.28***	***10:46:40.660***
5 -	1:48.211		0.864	89.55	10:48:28.871
6 -	1:48.911		1.564	88.98	10:50:17.782
7 -	1:48.191	**(3)**	0.844	89.57	10:52:05.973

P8 40 Dave SHELVEY

LAP	LAP TIME		DIFF	MPH	TIME OF DAY
1 -	1:54.733		6.883	84.46	10:41:20.002
2 -	1:49.013		1.163	88.90	10:43:09.015
3 -	1:49.357		1.507	88.62	10:44:58.372
4 -	1:48.901		1.051	88.99	10:46:47.273
5 -	1:48.416	**(3)**	0.566	89.38	10:48:35.689
6 -	***1:47.850***	**(1)**		***89.85***	***10:50:23.539***
7 -	1:48.060	**(2)**	0.210	89.68	10:52:11.599

P9 41 Luke HARRIS

LAP	LAP TIME		DIFF	MPH	TIME OF DAY
1 -	1:53.507		5.458	85.38	10:41:18.776
2 -	1:49.716		1.667	88.33	10:43:08.492
3 -	1:49.483		1.434	88.51	10:44:57.975
4 -	1:48.801		0.752	89.07	10:46:46.776
5 -	1:48.492	**(2)**	0.443	89.32	10:48:35.268
6 -	1:48.536	**(3)**	0.487	89.29	10:50:23.804
7 -	***1:48.049***	**(1)**		***89.69***	***10:52:11.853***

P10 75 Paul GALLAWAY

LAP	LAP TIME		DIFF	MPH	TIME OF DAY
1 -	1:52.707		4.797	85.98	10:41:17.976
2 -	1:51.308		3.398	87.06	10:43:09.284
3 -	1:49.767		1.857	88.28	10:44:59.051
4 -	1:48.904		0.994	88.98	10:46:47.955
5 -	1:48.070	**(3)**	0.160	89.67	10:48:36.025
6 -	***1:47.910***	**(1)**		***89.80***	***10:50:23.935***
7 -	1:48.035	**(2)**	0.125	89.70	10:52:11.970

P11 17 Michael SMITH

LAP	LAP TIME		DIFF	MPH	TIME OF DAY
1 -	1:56.514		8.584	83.17	10:41:21.783
2 -	1:48.877		0.947	89.01	10:43:10.660
3 -	1:49.082		1.152	88.84	10:44:59.742
4 -	1:48.824		0.894	89.05	10:46:48.566
5 -	1:48.140	**(3)**	0.210	89.61	10:48:36.706
6 -	1:48.099	**(2)**	0.169	89.65	10:50:24.805
7 -	***1:47.930***	**(1)**		***89.79***	***10:52:12.735***

P12 187 Michael HALL

LAP	LAP TIME		DIFF	MPH	TIME OF DAY
1 -	1:54.253		5.910	84.82	10:41:19.522
2 -	1:49.321		0.978	88.64	10:43:08.843
3 -	1:49.968		1.625	88.12	10:44:58.811
4 -	1:48.835	**(2)**	0.492	89.04	10:46:47.646
5 -	***1:48.343***	**(1)**		***89.45***	***10:48:35.989***
6 -	1:49.187	**(3)**	0.844	88.75	10:50:25.176

Weather / Track : Cloudy / Dry

Oulton Park International
Circuit Length = 2.6920 miles
Start: 10:39 Flag 10:51 End: 10:53

BMCRC - MRO Championships 2014 - Rnd 4 @ Oulton Park

Team Respro MRO 600 inc Clubman & Rookie 600

RACE 3 - LAP ANALYSIS

DIFF = Difference To Personal Best Lap

7 -	1:49.493	1.150	88.51	10:52:14.669

P13 140 Jamie EDWARDS

LAP	LAP TIME	DIFF	MPH	TIME OF DAY
1 -	1:55.874	6.735	83.63	10:41:21.143
2 -	1:49.790	0.651	88.27	10:43:10.933
3 -	***1:49.139*** **(1)**		***88.79***	***10:45:00.072***
4 -	1:49.682 **(2)**	0.543	88.35	10:46:49.754
5 -	1:50.094	0.955	88.02	10:48:39.848
6 -	1:49.749 **(3)**	0.610	88.30	10:50:29.597
7 -	1:49.931	0.792	88.15	10:52:19.528

P14 8 Grant NEWSTEAD

LAP	LAP TIME	DIFF	MPH	TIME OF DAY
1 -	1:58.564	9.341	81.73	10:41:23.833
2 -	***1:49.223*** **(1)**		***88.72***	***10:43:13.056***
3 -	1:49.307 **(2)**	0.084	88.66	10:45:02.363
4 -	1:50.177	0.954	87.96	10:46:52.540
5 -	1:50.064 **(3)**	0.841	88.05	10:48:42.604
6 -	1:50.377	1.154	87.80	10:50:32.981
7 -	1:50.994	1.771	87.31	10:52:23.975

P15 77 Richard HICKLING

LAP	LAP TIME	DIFF	MPH	TIME OF DAY
1 -	2:00.502	10.447	80.42	10:41:25.771
2 -	1:51.561	1.506	86.86	10:43:17.332
3 -	1:50.713 **(3)**	0.658	87.53	10:45:08.045
4 -	1:50.659 **(2)**	0.604	87.57	10:46:58.704
5 -	1:51.192	1.137	87.15	10:48:49.896
6 -	1:51.400	1.345	86.99	10:50:41.296
7 -	***1:50.055*** **(1)**		***88.05***	***10:52:31.351***

P16 61 Ben SMITH

LAP	LAP TIME	DIFF	MPH	TIME OF DAY
1 -	1:58.462	7.378	81.80	10:41:23.731
2 -	***1:51.084*** **(1)**		***87.24***	***10:43:14.815***
3 -	1:52.164	1.080	86.40	10:45:06.979
4 -	1:51.569	0.485	86.86	10:46:58.548
5 -	1:51.298 **(2)**	0.214	87.07	10:48:49.846
6 -	1:51.814	0.730	86.67	10:50:41.660
7 -	1:51.451 **(3)**	0.367	86.95	10:52:33.111

P17 74 Joe MORPHETT

LAP	LAP TIME	DIFF	MPH	TIME OF DAY
1 -	2:00.897	9.778	80.16	10:41:26.166
2 -	1:53.191	2.072	85.61	10:43:19.357
3 -	***1:51.119*** **(1)**		***87.21***	***10:45:10.476***
4 -	1:52.032 **(3)**	0.913	86.50	10:47:02.508
5 -	1:52.698	1.579	85.99	10:48:55.206
6 -	1:52.164	1.045	86.40	10:50:47.370
7 -	1:51.283 **(2)**	0.164	87.08	10:52:38.653

P18 31 Ashley FRANCIS

LAP	LAP TIME	DIFF	MPH	TIME OF DAY
1 -	2:00.155	6.883	80.65	10:41:25.424
2 -	1:54.366 **(2)**	1.094	84.73	10:43:19.790
3 -	***1:53.272*** **(1)**		***85.55***	***10:45:13.062***
4 -	1:54.409 **(3)**	1.137	84.70	10:47:07.471
5 -	1:56.601	3.329	83.11	10:49:04.072

DIFF = Difference To Personal Best Lap

6 -	1:55.995	2.723	83.54	10:51:00.067
7 -	1:55.613	2.341	83.82	10:52:55.680

P19 120 David COMBRINCK

LAP	LAP TIME	DIFF	MPH	TIME OF DAY
1 -	2:04.016	9.234	78.14	10:41:29.285
2 -	1:55.820	1.038	83.67	10:43:25.105
3 -	1:56.342	1.560	83.30	10:45:21.447
4 -	1:55.336	0.554	84.02	10:47:16.783
5 -	1:55.176 **(3)**	0.394	84.14	10:49:11.959
6 -	***1:54.782*** **(1)**		***84.43***	***10:51:06.741***
7 -	1:55.131 **(2)**	0.349	84.17	10:53:01.872

P20 16 Andrew PHILLIPS

LAP	LAP TIME	DIFF	MPH	TIME OF DAY
1 -	2:02.580	9.859	79.06	10:41:27.849
2 -	***1:52.721*** **(1)**		***85.97***	***10:43:20.570***
3 -	1:55.002 **(2)**	2.281	84.27	10:45:15.572
4 -	1:55.874 **(3)**	3.153	83.63	10:47:11.446
5 -	1:56.534	3.813	83.16	10:49:07.980
6 -	1:57.761	5.040	82.29	10:51:05.741
7 -	1:56.138	3.417	83.44	10:53:01.879

P21 9 Chris LAY

LAP	LAP TIME	DIFF	MPH	TIME OF DAY
1 -	2:04.790	9.458	77.66	10:41:30.059
2 -	1:55.746 **(3)**	0.414	83.72	10:43:25.805
3 -	1:56.422	1.090	83.24	10:45:22.227
4 -	1:55.575 **(2)**	0.243	83.85	10:47:17.802
5 -	1:57.370	2.038	82.57	10:49:15.172
6 -	1:56.062	0.730	83.50	10:51:11.234
7 -	***1:55.332*** **(1)**		***84.02***	***10:53:06.566***

P22 22 Paul WILSON

LAP	LAP TIME	DIFF	MPH	TIME OF DAY
1 -	2:06.848	7.603	76.40	10:41:32.117
2 -	***1:59.245*** **(1)**		***81.27***	***10:43:31.362***
3 -	1:59.961 **(3)**	0.716	80.78	10:45:31.323
4 -	2:01.731	2.486	79.61	10:47:33.054
5 -	2:01.325	2.080	79.87	10:49:34.379
6 -	2:01.048	1.803	80.06	10:51:35.427
7 -	1:59.763 **(2)**	0.518	80.92	10:53:35.190

P23 39 Emma SELWAY

LAP	LAP TIME	DIFF	MPH	TIME OF DAY
1 -	2:07.077	7.705	76.26	10:41:32.346
2 -	***1:59.372*** **(1)**		***81.18***	***10:43:31.718***
3 -	2:02.325 **(2)**	2.953	79.22	10:45:34.043
4 -	2:04.922 **(3)**	5.550	77.57	10:47:38.965
5 -	2:05.088	5.716	77.47	10:49:44.053
6 -	2:08.069	8.697	75.67	10:51:52.122

P24 79 David WAKE

LAP	LAP TIME	DIFF	MPH	TIME OF DAY
1 -	1:55.206	5.677	84.12	10:41:20.475
2 -	1:49.583 **(3)**	0.054	88.43	10:43:10.058
3 -	***1:49.529*** **(1)**		***88.48***	***10:44:59.587***
4 -	1:49.566 **(2)**	0.037	88.45	10:46:49.153

Weather / Track : Cloudy / Dry

Oulton Park International
Circuit Length = 2.6920 miles
Start: 10:39 Flag 10:51 End: 10:53

BMCRC - MRO Championships 2014 - Rnd 4 @ Oulton Park

Team Respro MRO 600 inc Clubman & Rookie 600

RACE 3 - LAP ANALYSIS

DIFF = Difference To Personal Best Lap

P25	92 Ian NEWBY			
LAP	LAP TIME	DIFF	MPH	TIME OF DAY
1 -	1:59.950 **(2)**	5.412	80.79	10:41:25.219
2 -	***1:54.538*** **(1)**		***84.61***	***10:43:19.757***
3 -	2:20.554 **P**	26.016	68.95	10:45:40.311

Weather / Track : Cloudy / Dry

Oulton Park International
Circuit Length = 2.6920 miles
Start: 10:39 Flag 10:51 End: 10:53

BMCRC - MRO Championships 2014 - Rnd 4 @ Oulton Park

Team Respro MRO 600 inc Clubman & Rookie 600

RACE 11 - GRID



Oulton Park International
Circuit Length = 2.6920 miles

These results are provisional until the conclusion of any judicial and technical matters.

Clerk Of Course :		Timekeeper :

Results can be found at www.tsl-timing.com

Printed - 10:59 Monday, 26 May 2014

BMCRC - MRO Championships 2014 - Rnd 4 @ Oulton Park

Team Respro MRO 600 inc Clubman & Rookie 600

RACE 11 - CLASSIFICATION

POS	NO	CL	PIC	NAME	ENTRY	LAPS	TIME	GAP	DIFF	MPH	BEST	ON
1	**52**		1	Tommy PHILP	Yamaha - Berkshire M/Cycles	**10**	17:26.929			92.56	**1:43.789**	5
2	**85**		2	Dan HELYER	Yamaha -	**10**	17:33.163	**6.234**	6.234	92.02	**1:43.749**	7
3	**2**		3	Jamie DEVINE	Kawasaki - SP Landscaping	**10**	17:33.211	**6.282**	0.048	92.01	**1:44.437**	3
4	**57**	C	1	James PUTTRELL	Yamaha -	**10**	18:00.468	**33.539**	27.257	89.69	**1:46.046**	3
5	**96**		4	Martin TURNER	Yamaha - MSS Performance	**10**	18:05.224	**38.295**	4.756	89.30	**1:47.219**	10
6	**66**	C	2	Joe GOGGINS	Yamaha - Lexicon Racing	**10**	18:06.784	**39.855**	1.560	89.17	**1:47.204**	7
7	**173**	R	1	Stephen DRAPER	Suzuki - Draper Racing	**10**	18:07.367	**40.438**	0.583	89.12	**1:47.485**	9
8	**41**		5	Luke HARRIS	Kawasaki - Steve Jordan/Nexx Helmets	**10**	18:19.301	**52.372**	11.934	88.15	**1:48.416**	10
9	**75**	C	3	Paul GALLAWAY	Yamaha - Cornerstone Garage/TSS Racing	**10**	18:19.369	**52.440**	0.068	88.15	**1:48.524**	3
10	**8**	R	2	Grant NEWSTEAD	Yamaha - Tinklers M/C's	**10**	18:19.623	**52.694**	0.254	88.13	**1:48.413**	9
11	**40**		6	Dave SHELVEY	Suzuki -	**10**	18:24.504	**57.575**	4.881	87.74	**1:49.066**	3
12	**79**	C	4	David WAKE	Yamaha -	**10**	18:34.877	**1:07.948**	10.373	86.92	**1:49.027**	10
13	**140**		7	Jamie EDWARDS	Yamaha - Echo Racing	**10**	18:37.610	**1:10.681**	2.733	86.71	**1:49.957**	2
14	**77**	R	3	Richard HICKLING	Honda -	**10**	18:49.713	**1:22.784**	12.103	85.78	**1:50.931**	9
15	**74**	R	4	Joe MORPHETT	Yamaha -	**10**	18:59.173	**1:32.244**	9.460	85.07	**1:52.076**	2
16	**16**	R	5	Andrew PHILLIPS	Triumph -	**9**	17:28.195	**1 Lap**	1 Lap	83.21	**1:55.122**	2
17	**120**	R	6	David COMBRINCK	Kawasaki -	**9**	17:28.960	**1 Lap**	0.765	83.15	**1:55.067**	5
18	**9**	R	7	Chris LAY	Yamaha -	**9**	17:30.867	**1 Lap**	1.907	82.99	**1:54.879**	9
19	**92**	C	5	Ian NEWBY	Kawasaki -	**9**	17:35.423	**1 Lap**	4.556	82.64	**1:55.620**	8
20	**22**	R	8	Paul WILSON	Yamaha -	**9**	18:16.531	**1 Lap**	41.108	79.54	**1:59.220**	8
21	**39**	R	9	Emma SELWAY	Yamaha - Dunstable Car Centre	**9**	18:17.991	**1 Lap**	1.460	79.43	**1:58.553**	4
					NOT CLASSIFIED							
DNF	**97**	C		Ben GALLAWAY	Yamaha - Cornerstone Garage	**9**	16:17.944	**1 Lap**		89.18	**1:46.828**	7
DNF	**187**	R		Michael HALL	Kawasaki -	**9**	16:33.161	**1 Lap**	15.217	87.82	**1:48.469**	4
DNF	**17**			Michael SMITH	Yamaha -	**7**	12:41.487	**3 Laps**	2 Laps	89.08	**1:46.945**	6
DNF	**31**	C		Ashley FRANCIS	Yamaha -	**6**	11:34.394	**4 Laps**	1 Lap	83.73	**1:53.822**	2
DNF	**61**	R		Ben SMITH	Yamaha - Rising Damp	**2**	3:47.327	**8 Laps**	4 Laps	85.26	**1:49.802**	2
					FASTEST LAP							
	85			Dan HELYER	Yamaha -	**7**	1:43.749		93.41 mph		150.33 kph	
	57	C		James PUTTRELL	Yamaha -	**3**	1:46.046		91.38 mph		147.07 kph	
	173	R		Stephen DRAPER	Suzuki - Draper Racing	**9**	1:47.485		90.16 mph		145.10 kph	

Weather / Track : Cloudy / Dry

These results are provisional until the conclusion of any judicial and technical matters.

Oulton Park International
Circuit Length = 2.6920 miles
Start: 15:23 Flag 15:40 End: 15:43

Clerk Of Course :		Timekeeper :

Results can be found at www.tsl-timing.com

Printed - 15:43 Monday, 26 May 2014

BMCRC - MRO Championships 2014 - Rnd 4 @ Oulton Park

Team Respro MRO 600 inc Clubman & Rookie 600

RACE 11 - LAP CHART

LAP 1

NO	BEHIND	LAP TIME
2		1:48.311
52	0.278	1:48.589
85	1.851	1:50.162
57	1.968	1:50.279
66	4.189	1:52.500
173	4.773	1:53.084
96	5.161	1:53.472
75	5.965	1:54.276
17	6.419	1:54.730
40	7.506	1:55.817
41	7.681	1:55.992
140	8.140	1:56.451
97	8.611	1:56.922
187	8.805	1:57.116
8	8.909	1:57.220
61	9.214	1:57.525
74	10.699	1:59.010
79	11.347	1:59.658
31	12.288	2:00.599
16	13.485	2:01.796
77	14.420	2:02.731
120	15.189	2:03.500
9	15.972	2:04.283
92	16.622	2:04.933
39	18.593	2:06.904
22	21.360	2:09.671

LAP 2

NO	BEHIND	LAP TIME
52		1:43.926
2	0.906	1:45.110
85	3.658	1:46.011
57	4.095	1:46.331
66	8.308	1:48.323
173	9.019	1:48.450
96	9.295	1:48.338
75	10.351	1:48.590
17	10.821	1:48.606
40	12.560	1:49.258
97	12.710	1:48.303
41	12.934	1:49.457
140	13.893	1:49.957
187	14.214	1:49.613
8	14.359	1:49.654
61	14.812	1:49.802
74	18.571	1:52.076
79	18.889	1:51.746
31	21.906	1:53.822
77	24.167	1:53.951
16	24.403	1:55.122
120	26.988	1:56.003
9	27.452	1:55.684
92	28.291	1:55.873
39	35.973	2:01.584
22	38.596	2:01.440

LAP 3

NO	BEHIND	LAP TIME
52		1:44.342
2	1.001	1:44.437
85	4.266	1:44.950
57	5.799	1:46.046
66	12.548	1:48.582
173	13.159	1:48.482
96	13.498	1:48.545
17	14.067	1:47.588
75	14.533	1:48.524
97	15.335	1:46.967
40	17.284	1:49.066
41	18.227	1:49.635
187	19.730	1:49.858
140	19.767	1:50.216
8	20.055	1:50.038
79	25.491	1:50.944
74	26.858	1:52.629
77	32.162	1:52.337
31	32.617	1:55.053
16	36.100	1:56.039
120	39.512	1:56.866
9	40.063	1:56.953
92	40.741	1:56.792
39	53.875	2:02.244
22	56.124	2:01.870

LAP 4

NO	BEHIND	LAP TIME
52		1:44.120
2	1.463	1:44.582
85	4.858	1:44.712
57	8.228	1:46.549
66	17.457	1:49.029
173	17.953	1:48.914
96	18.120	1:48.742
17	18.356	1:48.409
75	19.233	1:48.820
97	19.736	1:48.521
40	22.655	1:49.491
41	23.828	1:49.721
187	24.079	1:48.469
8	24.637	1:48.702
140	26.148	1:50.501
79	32.540	1:51.169
74	36.827	1:54.089
77	39.710	1:51.668
31	43.264	1:54.767
16	47.739	1:55.759
120	50.742	1:55.350
9	51.360	1:55.417
92	52.253	1:55.632
39	1:08.308	1:58.553
22	1:12.455	2:00.451

LAP 5

NO	BEHIND	LAP TIME
52		1:43.789
2	2.888	1:45.214
85	4.962	1:43.893
57	11.383	1:46.944
66	21.703	1:48.035
96	22.076	1:47.745
17	22.176	1:47.609
173	22.935	1:48.771
97	23.643	1:47.696
75	24.171	1:48.727
40	28.317	1:49.451
187	29.561	1:49.271
41	29.591	1:49.552
8	29.733	1:48.885
140	33.375	1:51.016
79	39.321	1:50.570
74	46.647	1:53.609
77	47.710	1:51.789
31	54.609	1:55.134
16	1:00.449	1:56.499
120	1:02.020	1:55.067
9	1:04.290	1:56.719
92	1:04.829	1:56.365
39	1:25.772	2:01.253
22	1:30.484	2:01.818

LAP 6

NO	BEHIND	LAP TIME
52		1:44.417
2	3.464	1:44.993
85	4.930	1:44.385
57	14.707	1:47.741
17	24.704	1:46.945
96	24.911	1:47.252
66	25.756	1:48.470
173	26.045	1:47.527
97	26.448	1:47.222
75	29.112	1:49.358
40	33.400	1:49.500
187	34.150	1:49.006
41	35.033	1:49.859
8	35.231	1:49.915
140	40.523	1:51.565
79	45.373	1:50.469
77	54.993	1:51.700
74	55.290	1:53.060
31	1:05.211	1:55.019
16	1:11.830	1:55.798
120	1:12.814	1:55.211
9	1:15.359	1:55.486
92	1:16.548	1:56.136
39	1:42.766	2:01.411

LAP 7

NO	BEHIND	LAP TIME
52		1:43.929
22	1 Lap	2:01.713
2	4.439	1:44.904
85	4.750	1:43.749
57	19.382	1:48.604
17	28.375	1:47.600
96	28.400	1:47.418
66	29.031	1:47.204
97	29.347	1:46.828
173	29.936	1:47.820
75	37.948	1:52.765
187	39.773	1:49.552
40	39.965	1:50.494
41	40.023	1:48.919
8	40.235	1:48.933
140	48.002	1:51.408
79	51.672	1:50.228
77	1:02.121	1:51.057
74	1:04.280	1:52.919
16	1:23.724	1:55.823
120	1:24.368	1:55.483
9	1:27.270	1:55.840
92	1:28.882	1:56.263

LAP 8

NO	BEHIND	LAP TIME
52		1:44.415
2	5.894	1:45.870
85	6.018	1:45.683
39	1 Lap	2:02.096
22	1 Lap	2:00.267
57	23.574	1:48.607
96	33.245	1:49.260
97	33.438	1:48.506
66	33.722	1:49.106
173	34.044	1:48.523
75	43.303	1:49.770
187	44.226	1:48.868
41	44.430	1:48.822
8	45.081	1:49.261
40	46.672	1:51.122
140	55.715	1:52.128
79	57.815	1:50.558
77	1:09.698	1:51.992
74	1:13.578	1:53.713
16	1:35.329	1:56.020
120	1:36.143	1:56.190
9	1:38.461	1:55.606
92	1:40.087	1:55.620

LAP 9

NO	BEHIND	LAP TIME
52		1:44.304
85	6.130	1:44.416
2	6.468	1:44.878
57	27.789	1:48.519
39	1 Lap	2:02.047
22	1 Lap	1:59.220
97	36.113	1:46.979
96	36.174	1:47.233
66	36.690	1:47.272
173	37.225	1:47.485
75	47.898	1:48.899
41	49.054	1:48.928
8	49.190	1:48.413
187	51.330	1:51.408
40	52.085	1:49.717
79	1:04.019	1:50.508
140	1:04.569	1:53.158
77	1:16.325	1:50.931
74	1:22.449	1:53.175

LAP 10

NO	BEHIND	LAP TIME
52		1:45.098
16	1 Lap	1:55.339
120	1 Lap	1:55.290
9	1 Lap	1:54.879
85	6.234	1:45.202
2	6.282	1:44.912
92	1 Lap	1:57.809
57	33.539	1:50.848
96	38.295	1:47.219
66	39.855	1:48.263
173	40.438	1:48.311
22	1 Lap	2:00.081
39	1 Lap	2:01.899
41	52.372	1:48.416
75	52.440	1:49.640
8	52.694	1:48.602
40	57.575	1:50.588
79	1:07.948	1:49.027
140	1:10.681	1:51.210
77	1:22.784	1:51.557
74	1:32.244	1:54.893

Weather / Track : Cloudy / Dry

Oulton Park International
Circuit Length = 2.6920 miles
Start: 15:23 Flag 15:40 End: 15:43

Results can be found at www.tsl-timing.com

Printed - 15:47 Monday, 26 May 2014

BMCRC - MRO Championships 2014 - Rnd 4 @ Oulton Park

Team Respro MRO 600 inc Clubman & Rookie 600

RACE 11 - LAP ANALYSIS

DIFF = Difference To Personal Best Lap

P1 52 Tommy PHILP

LAP	LAP TIME		DIFF	MPH	TIME OF DAY
1 -	1:48.589		4.800	89.24	15:25:09.714
2 -	1:43.926	(2)	0.137	93.25	15:26:53.640
3 -	1:44.342		0.553	92.88	15:28:37.982
4 -	1:44.120		0.331	93.07	15:30:22.102
5 -	***1:43.789***	**(1)**		***93.37***	***15:32:05.891***
6 -	1:44.417		0.628	92.81	15:33:50.308
7 -	1:43.929	**(3)**	0.140	93.24	15:35:34.237
8 -	1:44.415		0.626	92.81	15:37:18.652
9 -	1:44.304		0.515	92.91	15:39:02.956
10 -	1:45.098		1.309	92.21	15:40:48.054

P2 85 Dan HELYER

LAP	LAP TIME		DIFF	MPH	TIME OF DAY
1 -	1:50.162		6.413	87.97	15:25:11.287
2 -	1:46.011		2.262	91.41	15:26:57.298
3 -	1:44.950		1.201	92.34	15:28:42.248
4 -	1:44.712		0.963	92.55	15:30:26.960
5 -	1:43.893	**(2)**	0.144	93.28	15:32:10.853
6 -	1:44.385	**(3)**	0.636	92.84	15:33:55.238
7 -	***1:43.749***	**(1)**		***93.41***	***15:35:38.987***
8 -	1:45.683		1.934	91.70	15:37:24.670
9 -	1:44.416		0.667	92.81	15:39:09.086
10 -	1:45.202		1.453	92.12	15:40:54.288

P3 2 Jamie DEVINE

LAP	LAP TIME		DIFF	MPH	TIME OF DAY
1 -	1:48.311		3.874	89.47	15:25:09.436
2 -	1:45.110		0.673	92.20	15:26:54.546
3 -	***1:44.437***	**(1)**		***92.79***	***15:28:38.983***
4 -	1:44.582	**(2)**	0.145	92.66	15:30:23.565
5 -	1:45.214		0.777	92.11	15:32:08.779
6 -	1:44.993		0.556	92.30	15:33:53.772
7 -	1:44.904		0.467	92.38	15:35:38.676
8 -	1:45.870		1.433	91.53	15:37:24.546
9 -	1:44.878	**(3)**	0.441	92.40	15:39:09.424
10 -	1:44.912		0.475	92.37	15:40:54.336

P4 57 James PUTTRELL

LAP	LAP TIME		DIFF	MPH	TIME OF DAY
1 -	1:50.279		4.233	87.87	15:25:11.404
2 -	1:46.331	**(2)**	0.285	91.14	15:26:57.735
3 -	***1:46.046***	**(1)**		***91.38***	***15:28:43.781***
4 -	1:46.549	**(3)**	0.503	90.95	15:30:30.330
5 -	1:46.944		0.898	90.62	15:32:17.274
6 -	1:47.741		1.695	89.94	15:34:05.015
7 -	1:48.604		2.558	89.23	15:35:53.619
8 -	1:48.607		2.561	89.23	15:37:42.226
9 -	1:48.519		2.473	89.30	15:39:30.745
10 -	1:50.848		4.802	87.42	15:41:21.593

P5 96 Martin TURNER

LAP	LAP TIME		DIFF	MPH	TIME OF DAY
1 -	1:53.472		6.253	85.40	15:25:14.597
2 -	1:48.338		1.119	89.45	15:27:02.935
3 -	1:48.545		1.326	89.28	15:28:51.480
4 -	1:48.742		1.523	89.12	15:30:40.222
5 -	1:47.745		0.526	89.94	15:32:27.967
6 -	1:47.252	**(3)**	0.033	90.36	15:34:15.219

DIFF = Difference To Personal Best Lap

7 -	1:47.418		0.199	90.22	15:36:02.637
8 -	1:49.260		2.041	88.69	15:37:51.897
9 -	1:47.233	**(2)**	0.014	90.37	15:39:39.130
10 -	***1:47.219***	**(1)**		***90.38***	***15:41:26.349***

P6 66 Joe GOGGINS

LAP	LAP TIME		DIFF	MPH	TIME OF DAY
1 -	1:52.500		5.296	86.14	15:25:13.625
2 -	1:48.323		1.119	89.46	15:27:01.948
3 -	1:48.582		1.378	89.25	15:28:50.530
4 -	1:49.029		1.825	88.88	15:30:39.559
5 -	1:48.035	**(3)**	0.831	89.70	15:32:27.594
6 -	1:48.470		1.266	89.34	15:34:16.064
7 -	***1:47.204***	**(1)**		***90.40***	***15:36:03.268***
8 -	1:49.106		1.902	88.82	15:37:52.374
9 -	1:47.272	**(2)**	0.068	90.34	15:39:39.646
10 -	1:48.263		1.059	89.51	15:41:27.909

P7 173 Stephen DRAPER

LAP	LAP TIME		DIFF	MPH	TIME OF DAY
1 -	1:53.084		5.599	85.69	15:25:14.209
2 -	1:48.450		0.965	89.36	15:27:02.659
3 -	1:48.482		0.997	89.33	15:28:51.141
4 -	1:48.914		1.429	88.98	15:30:40.055
5 -	1:48.771		1.286	89.09	15:32:28.826
6 -	1:47.527	**(2)**	0.042	90.12	15:34:16.353
7 -	1:47.820	**(3)**	0.335	89.88	15:36:04.173
8 -	1:48.523		1.038	89.30	15:37:52.696
9 -	***1:47.485***	**(1)**		***90.16***	***15:39:40.181***
10 -	1:48.311		0.826	89.47	15:41:28.492

P8 41 Luke HARRIS

LAP	LAP TIME		DIFF	MPH	TIME OF DAY
1 -	1:55.992		7.576	83.55	15:25:17.117
2 -	1:49.457		1.041	88.53	15:27:06.574
3 -	1:49.635		1.219	88.39	15:28:56.209
4 -	1:49.721		1.305	88.32	15:30:45.930
5 -	1:49.552		1.136	88.46	15:32:35.482
6 -	1:49.859		1.443	88.21	15:34:25.341
7 -	1:48.919	**(3)**	0.503	88.97	15:36:14.260
8 -	1:48.822	**(2)**	0.406	89.05	15:38:03.082
9 -	1:48.928		0.512	88.96	15:39:52.010
10 -	***1:48.416***	**(1)**		***89.38***	***15:41:40.426***

P9 75 Paul GALLAWAY

LAP	LAP TIME		DIFF	MPH	TIME OF DAY
1 -	1:54.276		5.752	84.80	15:25:15.401
2 -	1:48.590	**(2)**	0.066	89.24	15:27:03.991
3 -	***1:48.524***	**(1)**		***89.30***	***15:28:52.515***
4 -	1:48.820		0.296	89.05	15:30:41.335
5 -	1:48.727	**(3)**	0.203	89.13	15:32:30.062
6 -	1:49.358		0.834	88.61	15:34:19.420
7 -	1:52.765		4.241	85.94	15:36:12.185
8 -	1:49.770		1.246	88.28	15:38:01.955
9 -	1:48.899		0.375	88.99	15:39:50.854
10 -	1:49.640		1.116	88.39	15:41:40.494

P10 8 Grant NEWSTEAD

LAP	LAP TIME		DIFF	MPH	TIME OF DAY
1 -	1:57.220		8.807	82.67	15:25:18.345

Weather / Track : Cloudy / Dry

Oulton Park International
Circuit Length = 2.6920 miles
Start: 15:23 Flag 15:40 End: 15:43

BMCRC - MRO Championships 2014 - Rnd 4 @ Oulton Park

Team Respro MRO 600 inc Clubman & Rookie 600

RACE 11 - LAP ANALYSIS

DIFF = Difference To Personal Best Lap

2 -	1:49.654		1.241	88.38	15:27:07.999
3 -	1:50.038		1.625	88.07	15:28:58.037
4 -	1:48.702	**(3)**	0.289	89.15	15:30:46.739
5 -	1:48.885		0.472	89.00	15:32:35.624
6 -	1:49.915		1.502	88.17	15:34:25.539
7 -	1:48.933		0.520	88.96	15:36:14.472
8 -	1:49.261		0.848	88.69	15:38:03.733
9 -	***1:48.413***	**(1)**		***89.39***	***15:39:52.146***
10 -	1:48.602	**(2)**	0.189	89.23	15:41:40.748

P11 40 Dave SHELVEY

LAP	LAP TIME		DIFF	MPH	TIME OF DAY
1 -	1:55.817		6.751	83.67	15:25:16.942
2 -	1:49.258	**(2)**	0.192	88.70	15:27:06.200
3 -	***1:49.066***	**(1)**		***88.85***	***15:28:55.266***
4 -	1:49.491		0.425	88.51	15:30:44.757
5 -	1:49.451	**(3)**	0.385	88.54	15:32:34.208
6 -	1:49.500		0.434	88.50	15:34:23.708
7 -	1:50.494		1.428	87.70	15:36:14.202
8 -	1:51.122		2.056	87.21	15:38:05.324
9 -	1:49.717		0.651	88.33	15:39:55.041
10 -	1:50.588		1.522	87.63	15:41:45.629

P12 79 David WAKE

LAP	LAP TIME		DIFF	MPH	TIME OF DAY
1 -	1:59.658		10.631	80.99	15:25:20.783
2 -	1:51.746		2.719	86.72	15:27:12.529
3 -	1:50.944		1.917	87.35	15:29:03.473
4 -	1:51.169		2.142	87.17	15:30:54.642
5 -	1:50.570		1.543	87.64	15:32:45.212
6 -	1:50.469	**(3)**	1.442	87.72	15:34:35.681
7 -	1:50.228	**(2)**	1.201	87.92	15:36:25.909
8 -	1:50.558		1.531	87.65	15:38:16.467
9 -	1:50.508		1.481	87.69	15:40:06.975
10 -	***1:49.027***	**(1)**		***88.88***	***15:41:56.002***

P13 140 Jamie EDWARDS

LAP	LAP TIME		DIFF	MPH	TIME OF DAY
1 -	1:56.451		6.494	83.22	15:25:17.576
2 -	***1:49.957***	**(1)**		***88.13***	***15:27:07.533***
3 -	1:50.216	**(2)**	0.259	87.93	15:28:57.749
4 -	1:50.501	**(3)**	0.544	87.70	15:30:48.250
5 -	1:51.016		1.059	87.29	15:32:39.266
6 -	1:51.565		1.608	86.86	15:34:30.831
7 -	1:51.408		1.451	86.98	15:36:22.239
8 -	1:52.128		2.171	86.43	15:38:14.367
9 -	1:53.158		3.201	85.64	15:40:07.525
10 -	1:51.210		1.253	87.14	15:41:58.735

P14 77 Richard HICKLING

LAP	LAP TIME		DIFF	MPH	TIME OF DAY
1 -	2:02.731		11.800	78.96	15:25:23.856
2 -	1:53.951		3.020	85.04	15:27:17.807
3 -	1:52.337		1.406	86.26	15:29:10.144
4 -	1:51.668		0.737	86.78	15:31:01.812
5 -	1:51.789		0.858	86.69	15:32:53.601
6 -	1:51.700		0.769	86.76	15:34:45.301
7 -	1:51.057	**(2)**	0.126	87.26	15:36:36.358
8 -	1:51.992		1.061	86.53	15:38:28.350
9 -	***1:50.931***	**(1)**		***87.36***	***15:40:19.281***
10 -	1:51.557	**(3)**	0.626	86.87	15:42:10.838

DIFF = Difference To Personal Best Lap

P15 74 Joe MORPHETT

LAP	LAP TIME		DIFF	MPH	TIME OF DAY
1 -	1:59.010		6.934	81.43	15:25:20.135
2 -	***1:52.076***	**(1)**		***86.47***	***15:27:12.211***
3 -	1:52.629	**(2)**	0.553	86.04	15:29:04.840
4 -	1:54.089		2.013	84.94	15:30:58.929
5 -	1:53.609		1.533	85.30	15:32:52.538
6 -	1:53.060		0.984	85.71	15:34:45.598
7 -	1:52.919	**(3)**	0.843	85.82	15:36:38.517
8 -	1:53.713		1.637	85.22	15:38:32.230
9 -	1:53.175		1.099	85.63	15:40:25.405
10 -	1:54.893		2.817	84.35	15:42:20.298

P16 16 Andrew PHILLIPS

LAP	LAP TIME		DIFF	MPH	TIME OF DAY
1 -	2:01.796		6.674	79.56	15:25:22.921
2 -	***1:55.122***	**(1)**		***84.18***	***15:27:18.043***
3 -	1:56.039		0.917	83.51	15:29:14.082
4 -	1:55.759	**(3)**	0.637	83.71	15:31:09.841
5 -	1:56.499		1.377	83.18	15:33:06.340
6 -	1:55.798		0.676	83.69	15:35:02.138
7 -	1:55.823		0.701	83.67	15:36:57.961
8 -	1:56.020		0.898	83.53	15:38:53.981
9 -	1:55.339	**(2)**	0.217	84.02	15:40:49.320

P17 120 David COMBRINCK

LAP	LAP TIME		DIFF	MPH	TIME OF DAY
1 -	2:03.500		8.433	78.47	15:25:24.625
2 -	1:56.003		0.936	83.54	15:27:20.628
3 -	1:56.866		1.799	82.92	15:29:17.494
4 -	1:55.350		0.283	84.01	15:31:12.844
5 -	***1:55.067***	**(1)**		***84.22***	***15:33:07.911***
6 -	1:55.211	**(2)**	0.144	84.11	15:35:03.122
7 -	1:55.483		0.416	83.91	15:36:58.605
8 -	1:56.190		1.123	83.40	15:38:54.795
9 -	1:55.290	**(3)**	0.223	84.06	15:40:50.085

P18 9 Chris LAY

LAP	LAP TIME		DIFF	MPH	TIME OF DAY
1 -	2:04.283		9.404	77.97	15:25:25.408
2 -	1:55.684		0.805	83.77	15:27:21.092
3 -	1:56.953		2.074	82.86	15:29:18.045
4 -	1:55.417	**(2)**	0.538	83.96	15:31:13.462
5 -	1:56.719		1.840	83.03	15:33:10.181
6 -	1:55.486	**(3)**	0.607	83.91	15:35:05.667
7 -	1:55.840		0.961	83.66	15:37:01.507
8 -	1:55.606		0.727	83.83	15:38:57.113
9 -	***1:54.879***	**(1)**		***84.36***	***15:40:51.992***

P19 92 Ian NEWBY

LAP	LAP TIME		DIFF	MPH	TIME OF DAY
1 -	2:04.933		9.313	77.57	15:25:26.058
2 -	1:55.873	**(3)**	0.253	83.63	15:27:21.931
3 -	1:56.792		1.172	82.97	15:29:18.723
4 -	1:55.632	**(2)**	0.012	83.81	15:31:14.355
5 -	1:56.365		0.745	83.28	15:33:10.720
6 -	1:56.136		0.516	83.44	15:35:06.856
7 -	1:56.263		0.643	83.35	15:37:03.119
8 -	***1:55.620***	**(1)**		***83.82***	***15:38:58.739***

Weather / Track : Cloudy / Dry

Oulton Park International
Circuit Length = 2.6920 miles
Start: 15:23 Flag 15:40 End: 15:43

BMCRC - MRO Championships 2014 - Rnd 4 @ Oulton Park

Team Respro MRO 600 inc Clubman & Rookie 600

RACE 11 - LAP ANALYSIS

DIFF = Difference To Personal Best Lap

9 -	1:57.809	2.189	82.26	15:40:56.548

P20 22 Paul WILSON

LAP	LAP TIME	DIFF	MPH	TIME OF DAY
1 -	2:09.671	10.451	74.73	15:25:30.796
2 -	2:01.440	2.220	79.80	15:27:32.236
3 -	2:01.870	2.650	79.52	15:29:34.106
4 -	2:00.451	1.231	80.45	15:31:34.557
5 -	2:01.818	2.598	79.55	15:33:36.375
6 -	2:01.713	2.493	79.62	15:35:38.088
7 -	2:00.267 **(3)**	1.047	80.58	15:37:38.355
8 -	***1:59.220*** **(1)**		***81.28***	***15:39:37.575***
9 -	2:00.081 **(2)**	0.861	80.70	15:41:37.656

P21 39 Emma SELWAY

LAP	LAP TIME	DIFF	MPH	TIME OF DAY
1 -	2:06.904	8.351	76.36	15:25:28.029
2 -	2:01.584	3.031	79.70	15:27:29.613
3 -	2:02.244	3.691	79.27	15:29:31.857
4 -	***1:58.553*** **(1)**		***81.74***	***15:31:30.410***
5 -	2:01.253 **(2)**	2.700	79.92	15:33:31.663
6 -	2:01.411 **(3)**	2.858	79.82	15:35:33.074
7 -	2:02.096	3.543	79.37	15:37:35.170
8 -	2:02.047	3.494	79.40	15:39:37.217
9 -	2:01.899	3.346	79.50	15:41:39.116

P22 97 Ben GALLAWAY

LAP	LAP TIME	DIFF	MPH	TIME OF DAY
1 -	1:56.922	10.094	82.88	15:25:18.047
2 -	1:48.303	1.475	89.48	15:27:06.350
3 -	1:46.967 **(2)**	0.139	90.60	15:28:53.317
4 -	1:48.521	1.693	89.30	15:30:41.838
5 -	1:47.696	0.868	89.98	15:32:29.534
6 -	1:47.222	0.394	90.38	15:34:16.756
7 -	***1:46.828*** **(1)**		***90.71***	***15:36:03.584***
8 -	1:48.506	1.678	89.31	15:37:52.090
9 -	1:46.979 **(3)**	0.151	90.59	15:39:39.069

P23 187 Michael HALL

LAP	LAP TIME	DIFF	MPH	TIME OF DAY
1 -	1:57.116	8.647	82.74	15:25:18.241
2 -	1:49.613	1.144	88.41	15:27:07.854
3 -	1:49.858	1.389	88.21	15:28:57.712
4 -	***1:48.469*** **(1)**		***89.34***	***15:30:46.181***
5 -	1:49.271	0.802	88.69	15:32:35.452
6 -	1:49.006 **(3)**	0.537	88.90	15:34:24.458
7 -	1:49.552	1.083	88.46	15:36:14.010
8 -	1:48.868 **(2)**	0.399	89.01	15:38:02.878
9 -	1:51.408	2.939	86.98	15:39:54.286

P24 17 Michael SMITH

LAP	LAP TIME	DIFF	MPH	TIME OF DAY
1 -	1:54.730	7.785	84.47	15:25:15.855
2 -	1:48.606	1.661	89.23	15:27:04.461
3 -	1:47.588 **(2)**	0.643	90.07	15:28:52.049
4 -	1:48.409	1.464	89.39	15:30:40.458
5 -	1:47.609	0.664	90.06	15:32:28.067
6 -	***1:46.945*** **(1)**		***90.61***	***15:34:15.012***
7 -	1:47.600 **(3)**	0.655	90.06	15:36:02.612

DIFF = Difference To Personal Best Lap

P25 31 Ashley FRANCIS

LAP	LAP TIME	DIFF	MPH	TIME OF DAY
1 -	2:00.599	6.777	80.35	15:25:21.724
2 -	***1:53.822*** **(1)**		***85.14***	***15:27:15.546***
3 -	1:55.053	1.231	84.23	15:29:10.599
4 -	1:54.767 **(2)**	0.945	84.44	15:31:05.366
5 -	1:55.134	1.312	84.17	15:33:00.500
6 -	1:55.019 **(3)**	1.197	84.25	15:34:55.519

P26 61 Ben SMITH

LAP	LAP TIME	DIFF	MPH	TIME OF DAY
1 -	1:57.525 **(2)**	7.723	82.46	15:25:18.650
2 -	***1:49.802*** **(1)**		***88.26***	***15:27:08.452***

Weather / Track : Cloudy / Dry

Oulton Park International
Circuit Length = 2.6920 miles
Start: 15:23 Flag 15:40 End: 15:43

MRO Minitwins
inc Juniors & Rookies

Oulton Park International

24th & 26th May 2014

Results Provided by Timing Solutions Ltd
www.tsl-timing.com

BMCRC - MRO Championships 2014 - Rnd 4 @ Oulton Park

MRO Minitwins inc Juniors & Rookies

QUALIFYING - CLASSIFICATION

HOYL INSURANCE

POS	NO	CL	PIC	NAME	ENTRY	TIME	ON	LAPS	GAP	DIFF	MPH
1	59		1	Matthew TRUELOVE	Kawasaki -	1:56.037	6	6			83.51
2	40		2	Paul WILBY	Suzuki - Nutsmoto	1:56.132	6	7	0.095	0.095	83.45
3	95		3	Grant ROBERTSON	Suzuki - NP Motorcycles	1:56.813	7	7	0.776	0.681	82.96
4	115	J	1	Harry TRUELOVE	Suzuki -	1:56.871	6	6	0.834	0.058	82.92
5	30		4	Richard GOODE	Suzuki - WPS Ltd/Geoff Hand Auto	1:57.042	7	7	1.005	0.171	82.80
6	32	J	2	Mark PIPER	Suzuki -	1:57.744	7	7	1.707	0.702	82.30
7	29		5	Rob MOON	Suzuki - SDC Performance	1:57.776	5	7	1.739	0.032	82.28
8	15	J	3	Adam CROSS	Suzuki - G C Haulage/Nexx Helmets	1:58.062	6	7	2.025	0.286	82.08
9	124	J	4	Kurtis BUTLER	Suzuki - PGVM	1:58.736	5	7	2.699	0.674	81.62
10	120	R	1	Ben BODY	Suzuki -	1:59.362	7	7	3.325	0.626	81.19
11	777	R	2	Mason WILLIAMS	Suzuki -	2:00.583	5	6	4.546	1.221	80.37
12	52		6	Paul JOHNSTON	Suzuki - Epayme.co.uk	2:02.246	7	7	6.209	1.663	79.27
13	55	R	3	Stuart HILL	Suzuki - Motobreak/Jap4Performance	2:02.926	7	7	6.889	0.680	78.83
14	112	J	5	James NAGY	Suzuki - Haybuck M/Cycles	2:02.944	5	6	6.907	0.018	78.82
15	122		7	Jake POVAH	Suzuki - www.78plate.com	2:03.713	5	6	7.676	0.769	78.33
16	169		8	Verity MILES	Suzuki - The Bike Shop, Long Eaton	2:04.888	4	7	8.851	1.175	77.59
17	19		9	Kevin LILLEY	Suzuki - TC Repair & Supply	2:05.344	6	7	9.307	0.456	77.31
18	35	J	6	Tyler WALSH	Suzuki - GBR Powerlines	2:05.409	5	7	9.372	0.065	77.27
19	5		10	Barry MANTELL	Suzuki - Streets Installations	2:05.614	5	7	9.577	0.205	77.15
20	27		11	Gabrielle BURNE	Suzuki -	2:05.926	6	7	9.889	0.312	76.96
21	37		12	Stephen WILSON	Suzuki -	2:05.956	6	6	9.919	0.030	76.94
22	118	R	4	James PLUMMER	Suzuki -	2:07.529	4	5	11.492	1.573	75.99
23	28		13	Dominic VEASEY	Suzuki -	2:08.319	5	7	12.282	0.790	75.52
24	11	R	5	Paul TAFFURELLI	Suzuki - Jesfer Technology	2:09.079	5	6	13.042	0.760	75.08
25	20		14	Jose TOUCEDA	Suzuki -	2:11.063	6	6	15.026	1.984	73.94
26	81		15	Malvern MAY	Suzuki -	2:11.354	6	6	15.317	0.291	73.78
27	3	J	7	Marcus NEWALL	Suzuki -	2:11.611	3	4	15.574	0.257	73.63
28	92		16	Matt LAST	Suzuki - Beck & Pollitzer/P5T	2:11.745	4	5	15.708	0.134	73.56
29	72	R	6	Kevin MILLER	Suzuki - Simon Bisson	2:13.568	3	4	17.531	1.823	72.55
30	43		17	Julian ENTICKNAP	Suzuki - Assesstech	2:16.469	3	5	20.432	2.901	71.01
31	138	R	7	Adam PRICE	Suzuki -	2:19.016	5	6	22.979	2.547	69.71
32	87	R	8	Tristan REVELL	Suzuki -			0			

Weather / Track : Cloudy / Drying

These results are provisional until the conclusion of any judicial and technical matters.

Oulton Park International
Circuit Length = 2.6920 miles
Start: 09:44 Flag 09:58 End: 10:00

Clerk Of Course :		Timekeeper :

Results can be found at www.tsl-timing.com

Printed - 10:00 Saturday, 24 May 2014

BRITISH MOTOR CYCLE RACING CLUB

TSL SPORTS TIMING TIMING SOLUTIONS LTD

MRO

BMCRC - MRO Championships 2014 - Rnd 4 @ Oulton Park

MRO Minitwins inc Juniors & Rookies

QUALIFYING - LAP ANALYSIS

DIFF = Difference To Personal Best Lap

P1 59 Matthew TRUELOVE

LAP	LAP TIME		DIFF	MPH	TIME OF DAY
1 -	2:09.512		13.475	74.82	09:48:37.420
2 -	2:00.050		4.013	80.72	09:50:37.470
3 -	1:57.912		1.875	82.19	09:52:35.382
4 -	1:57.892	(3)	1.855	82.20	09:54:33.274
5 -	1:57.318	(2)	1.281	82.60	09:56:30.592
6 -	***1:56.037***	**(1)**		***83.51***	***09:58:26.629***

P2 40 Paul WILBY

LAP	LAP TIME		DIFF	MPH	TIME OF DAY
1 -	2:18.267		22.135	70.09	09:46:53.059
2 -	2:02.826		6.694	78.90	09:48:55.885
3 -	2:00.994		4.862	80.09	09:50:56.879
4 -	2:00.213		4.081	80.61	09:52:57.092
5 -	1:57.650	(3)	1.518	82.37	09:54:54.742
6 -	***1:56.132***	**(1)**		***83.45***	***09:56:50.874***
7 -	1:56.885	(2)	0.753	82.91	09:58:47.759

P3 95 Grant ROBERTSON

LAP	LAP TIME		DIFF	MPH	TIME OF DAY
1 -	2:19.086		22.273	69.67	09:46:53.473
2 -	2:04.785		7.972	77.66	09:48:58.258
3 -	1:59.609		2.796	81.02	09:50:57.867
4 -	1:58.437		1.624	81.82	09:52:56.304
5 -	1:56.944	(2)	0.131	82.87	09:54:53.248
6 -	1:57.433	(3)	0.620	82.52	09:56:50.681
7 -	***1:56.813***	**(1)**		***82.96***	***09:58:47.494***

P4 115 Harry TRUELOVE

LAP	LAP TIME		DIFF	MPH	TIME OF DAY
1 -	2:09.776		12.905	74.67	09:48:38.186
2 -	2:00.269		3.398	80.58	09:50:38.455
3 -	1:57.458	(3)	0.587	82.50	09:52:35.913
4 -	1:57.530		0.659	82.45	09:54:33.443
5 -	1:57.412	(2)	0.541	82.54	09:56:30.855
6 -	***1:56.871***	**(1)**		***82.92***	***09:58:27.726***

P5 30 Richard GOODE

LAP	LAP TIME		DIFF	MPH	TIME OF DAY
1 -	2:18.673		21.631	69.88	09:46:54.364
2 -	2:06.542		9.500	76.58	09:49:00.906
3 -	2:02.701		5.659	78.98	09:51:03.607
4 -	2:02.123		5.081	79.35	09:53:05.730
5 -	2:01.592	(3)	4.550	79.70	09:55:07.322
6 -	1:57.995	(2)	0.953	82.13	09:57:05.317
7 -	***1:57.042***	**(1)**		***82.80***	***09:59:02.359***

P6 32 Mark PIPER

LAP	LAP TIME		DIFF	MPH	TIME OF DAY
1 -	2:17.355		19.611	70.55	09:46:54.529
2 -	2:03.895		6.151	78.22	09:48:58.424
3 -	2:02.892		5.148	78.86	09:51:01.316
4 -	1:59.983	(3)	2.239	80.77	09:53:01.299
5 -	2:00.267		2.523	80.58	09:55:01.566
6 -	1:59.817	(2)	2.073	80.88	09:57:01.383
7 -	***1:57.744***	**(1)**		***82.30***	***09:58:59.127***

DIFF = Difference To Personal Best Lap

P7 29 Rob MOON

LAP	LAP TIME		DIFF	MPH	TIME OF DAY
1 -	2:15.737		17.961	71.39	09:46:51.176
2 -	2:04.027		6.251	78.13	09:48:55.203
3 -	2:01.291		3.515	79.90	09:50:56.494
4 -	2:00.399		2.623	80.49	09:52:56.893
5 -	***1:57.776***	**(1)**		***82.28***	***09:54:54.669***
6 -	1:58.873	(3)	1.097	81.52	09:56:53.542
7 -	1:58.010	(2)	0.234	82.12	09:58:51.552

P8 15 Adam CROSS

LAP	LAP TIME		DIFF	MPH	TIME OF DAY
1 -	2:17.992		19.930	70.23	09:46:52.727
2 -	2:07.303		9.241	76.12	09:49:00.030
3 -	2:02.225		4.163	79.29	09:51:02.255
4 -	1:59.111	(3)	1.049	81.36	09:53:01.366
5 -	1:59.642		1.580	81.00	09:55:01.008
6 -	***1:58.062***	**(1)**		***82.08***	***09:56:59.070***
7 -	1:58.227	(2)	0.165	81.97	09:58:57.297

P9 124 Kurtis BUTLER

LAP	LAP TIME		DIFF	MPH	TIME OF DAY
1 -	2:15.310		16.574	71.62	09:46:51.932
2 -	2:03.099		4.363	78.72	09:48:55.031
3 -	2:01.335		2.599	79.87	09:50:56.366
4 -	2:02.238		3.502	79.28	09:52:58.604
5 -	***1:58.736***	**(1)**		***81.62***	***09:54:57.340***
6 -	2:00.531	(3)	1.795	80.40	09:56:57.871
7 -	1:59.218	(2)	0.482	81.29	09:58:57.089

P10 120 Ben BODY

LAP	LAP TIME		DIFF	MPH	TIME OF DAY
1 -	2:18.598		19.236	69.92	09:46:53.550
2 -	2:05.889		6.527	76.98	09:48:59.439
3 -	2:00.258	(2)	0.896	80.58	09:50:59.697
4 -	2:00.855	(3)	1.493	80.18	09:53:00.552
5 -	2:01.349		1.987	79.86	09:55:01.901
6 -	2:00.868		1.506	80.18	09:57:02.769
7 -	***1:59.362***	**(1)**		***81.19***	***09:59:02.131***

P11 777 Mason WILLIAMS

LAP	LAP TIME		DIFF	MPH	TIME OF DAY
1 -	2:17.140		16.557	70.66	09:46:53.235
2 -	2:04.275		3.692	77.98	09:48:57.510
3 -	2:03.216	(3)	2.633	78.65	09:51:00.726
4 -	2:01.368	(2)	0.785	79.85	09:53:02.094
5 -	***2:00.583***	**(1)**		***80.37***	***09:55:02.677***
6 -	2:13.697	**P**	13.114	72.48	09:57:16.374

P12 52 Paul JOHNSTON

LAP	LAP TIME		DIFF	MPH	TIME OF DAY
1 -	2:25.600		23.354	66.56	09:47:18.284
2 -	2:12.349		10.103	73.22	09:49:30.633
3 -	2:08.290		6.044	75.54	09:51:38.923
4 -	2:06.621		4.375	76.53	09:53:45.544
5 -	2:04.278	(3)	2.032	77.98	09:55:49.822
6 -	2:02.286	(2)	0.040	79.25	09:57:52.108
7 -	***2:02.246***	**(1)**		***79.27***	***09:59:54.354***

Weather / Track : Cloudy / Drying

Oulton Park International
Circuit Length = 2.6920 miles
Start: 09:44 Flag 09:58 End: 10:00

BMCRC - MRO Championships 2014 - Rnd 4 @ Oulton Park

MRO Minitwins inc Juniors & Rookies

QUALIFYING - LAP ANALYSIS

DIFF = Difference To Personal Best Lap

P13 55 Stuart HILL

LAP	LAP TIME		DIFF	MPH	TIME OF DAY
1 -	2:25.367		22.441	66.66	09:47:15.004
2 -	2:14.949		12.023	71.81	09:49:29.953
3 -	2:08.607		5.681	75.35	09:51:38.560
4 -	2:07.602		4.676	75.94	09:53:46.162
5 -	2:04.596	(3)	1.670	77.78	09:55:50.758
6 -	2:03.345	(2)	0.419	78.57	09:57:54.103
7 -	***2:02.926***	**(1)**		***78.83***	***09:59:57.029***

P14 112 James NAGY

LAP	LAP TIME		DIFF	MPH	TIME OF DAY
1 -	2:13.288		10.344	72.70	09:46:48.305
2 -	2:08.870		5.926	75.20	09:48:57.175
3 -	2:04.874	(3)	1.930	77.60	09:51:02.049
4 -	2:03.468	(2)	0.524	78.49	09:53:05.517
5 -	***2:02.944***	**(1)**		***78.82***	***09:55:08.461***
6 -	2:14.785	**P**	11.841	71.90	09:57:23.246

P15 122 Jake POVAH

LAP	LAP TIME		DIFF	MPH	TIME OF DAY
1 -	2:25.766		22.053	66.48	09:47:12.611
2 -	2:14.591		10.878	72.00	09:49:27.202
3 -	2:08.319		4.606	75.52	09:51:35.521
4 -	2:05.626	(3)	1.913	77.14	09:53:41.147
5 -	***2:03.713***	**(1)**		***78.33***	***09:55:44.860***
6 -	2:05.378	(2)	1.665	77.29	09:57:50.238

P16 169 Verity MILES

LAP	LAP TIME		DIFF	MPH	TIME OF DAY
1 -	2:18.749		13.861	69.84	09:46:55.367
2 -	2:06.181		1.293	76.80	09:49:01.548
3 -	2:05.368	(2)	0.480	77.30	09:51:06.916
4 -	***2:04.888***	**(1)**		***77.59***	***09:53:11.804***
5 -	2:06.083	(3)	1.195	76.86	09:55:17.887
6 -	2:06.833		1.945	76.40	09:57:24.720
7 -	2:15.573	**P**	10.685	71.48	09:59:40.293

P17 19 Kevin LILLEY

LAP	LAP TIME		DIFF	MPH	TIME OF DAY
1 -	2:19.293		13.949	69.57	09:47:07.001
2 -	2:10.671		5.327	74.16	09:49:17.672
3 -	2:09.216		3.872	75.00	09:51:26.888
4 -	2:06.857	(3)	1.513	76.39	09:53:33.745
5 -	2:06.492	(2)	1.148	76.61	09:55:40.237
6 -	***2:05.344***	**(1)**		***77.31***	***09:57:45.581***
7 -	2:07.753		2.409	75.85	09:59:53.334

P18 35 Tyler WALSH

LAP	LAP TIME		DIFF	MPH	TIME OF DAY
1 -	2:26.985		21.576	65.93	09:47:19.051
2 -	2:13.579		8.170	72.55	09:49:32.630
3 -	2:10.282		4.873	74.38	09:51:42.912
4 -	2:07.470	(3)	2.061	76.02	09:53:50.382
5 -	***2:05.409***	**(1)**		***77.27***	***09:55:55.791***
6 -	2:06.774	(2)	1.365	76.44	09:58:02.565
7 -	2:25.163	**P**	19.754	66.76	10:00:27.728

DIFF = Difference To Personal Best Lap

P19 5 Barry MANTELL

LAP	LAP TIME		DIFF	MPH	TIME OF DAY
1 -	2:23.731		18.117	67.42	09:47:13.795
2 -	2:17.425		11.811	70.52	09:49:31.220
3 -	2:08.599	(3)	2.985	75.36	09:51:39.819
4 -	2:07.008	(2)	1.394	76.30	09:53:46.827
5 -	***2:05.614***	**(1)**		***77.15***	***09:55:52.441***
6 -	2:10.094		4.480	74.49	09:58:02.535
7 -	2:12.023		6.409	73.40	10:00:14.558

P20 27 Gabrielle BURNE

LAP	LAP TIME		DIFF	MPH	TIME OF DAY
1 -	2:22.560		16.634	67.98	09:47:10.951
2 -	2:06.881		0.955	76.38	09:49:17.832
3 -	2:08.193		2.267	75.59	09:51:26.025
4 -	2:06.439	(3)	0.513	76.64	09:53:32.464
5 -	2:06.667		0.741	76.51	09:55:39.131
6 -	***2:05.926***	**(1)**		***76.96***	***09:57:45.057***
7 -	2:06.072	(2)	0.146	76.87	09:59:51.129

P21 37 Stephen WILSON

LAP	LAP TIME		DIFF	MPH	TIME OF DAY
1 -	2:28.122		22.166	65.42	09:47:30.101
2 -	2:19.657		13.701	69.39	09:49:49.758
3 -	2:15.399		9.443	71.57	09:52:05.157
4 -	2:09.390	(3)	3.434	74.89	09:54:14.547
5 -	2:06.945	(2)	0.989	76.34	09:56:21.492
6 -	***2:05.956***	**(1)**		***76.94***	***09:58:27.448***

P22 118 James PLUMMER

LAP	LAP TIME		DIFF	MPH	TIME OF DAY
1 -	2:24.814		17.285	66.92	09:47:15.228
2 -	2:16.308	(3)	8.779	71.09	09:49:31.536
3 -	2:11.012	(2)	3.483	73.97	09:51:42.548
4 -	***2:07.529***	**(1)**		***75.99***	***09:53:50.077***
5 -	2:26.554	**P**	19.025	66.12	09:56:16.631

P23 28 Dominic VEASEY

LAP	LAP TIME		DIFF	MPH	TIME OF DAY
1 -	2:17.228		8.909	70.62	09:46:54.857
2 -	2:11.305		2.986	73.80	09:49:06.162
3 -	2:10.021		1.702	74.53	09:51:16.183
4 -	2:10.024		1.705	74.53	09:53:26.207
5 -	***2:08.319***	**(1)**		***75.52***	***09:55:34.526***
6 -	2:09.831	(3)	1.512	74.64	09:57:44.357
7 -	2:09.788	(2)	1.469	74.67	09:59:54.145

P24 11 Paul TAFFURELLI

LAP	LAP TIME		DIFF	MPH	TIME OF DAY
1 -	2:28.978		19.899	65.05	09:47:19.616
2 -	2:17.287		8.208	70.59	09:49:36.903
3 -	2:16.391	(3)	7.312	71.05	09:51:53.294
4 -	2:16.431		7.352	71.03	09:54:09.725
5 -	***2:09.079***	**(1)**		***75.08***	***09:56:18.804***
6 -	2:10.951	(2)	1.872	74.00	09:58:29.755

P25 20 Jose TOUCEDA

LAP	LAP TIME		DIFF	MPH	TIME OF DAY

Weather / Track : Cloudy / Drying

Oulton Park International
Circuit Length = 2.6920 miles
Start: 09:44 Flag 09:58 End: 10:00

BMCRC - MRO Championships 2014 - Rnd 4 @ Oulton Park

MRO Minitwins inc Juniors & Rookies

QUALIFYING - LAP ANALYSIS

DIFF = Difference To Personal Best Lap

1 -	2:42.405		31.342	59.67	09:47:36.951
2 -	2:33.528		22.465	63.12	09:50:10.479
3 -	2:24.866		13.803	66.89	09:52:35.345
4 -	2:16.620	**(3)**	5.557	70.93	09:54:51.965
5 -	2:12.290	**(2)**	1.227	73.25	09:57:04.255
6 -	***2:11.063***	**(1)**		***73.94***	***09:59:15.318***

P26 81 Malvern MAY

LAP	LAP TIME		DIFF	MPH	TIME OF DAY
1 -	2:26.791		15.437	66.02	09:47:14.957
2 -	2:18.941		7.587	69.75	09:49:33.898
3 -	2:13.403	**(3)**	2.049	72.64	09:51:47.301
4 -	2:13.489		2.135	72.60	09:54:00.790
5 -	2:11.601	**(2)**	0.247	73.64	09:56:12.391
6 -	***2:11.354***	**(1)**		***73.78***	***09:58:23.745***

P27 3 Marcus NEWALL

LAP	LAP TIME		DIFF	MPH	TIME OF DAY
1 -	2:25.182	**(3)**	13.571	66.75	09:47:12.371
2 -	2:14.398	**(2)**	2.787	72.10	09:49:26.769
3 -	***2:11.611***	**(1)**		***73.63***	***09:51:38.380***
4 -	2:50.587	**P**	38.976	56.81	09:54:28.967

P28 92 Matt LAST

LAP	LAP TIME		DIFF	MPH	TIME OF DAY
1 -	2:33.491		21.746	63.13	09:47:28.802
2 -	2:20.575	**(3)**	8.830	68.94	09:49:49.377
3 -	2:16.443	**(2)**	4.698	71.02	09:52:05.820
4 -	***2:11.745***	**(1)**		***73.56***	***09:54:17.565***
5 -	2:37.696	**P**	25.951	61.45	09:56:55.261

P29 72 Kevin MILLER

LAP	LAP TIME		DIFF	MPH	TIME OF DAY
1 -	2:25.607	**(3)**	12.039	66.55	09:47:13.172
2 -	2:19.210	**(2)**	5.642	69.61	09:49:32.382
3 -	***2:13.568***	**(1)**		***72.55***	***09:51:45.950***
4 -	3:06.785	**P**	53.217	51.88	09:54:52.735

P30 43 Julian ENTICKNAP

LAP	LAP TIME		DIFF	MPH	TIME OF DAY
1 -	2:33.894	**(3)**	17.425	62.97	09:47:12.705
2 -	2:24.022	**(2)**	7.553	67.29	09:49:36.727
3 -	***2:16.469***	**(1)**		***71.01***	***09:51:53.196***
4 -	2:29.890	**P**	13.421	64.65	09:54:23.086
5 -	3:33.834	**P**	1:17.365	45.32	09:57:56.920

P31 138 Adam PRICE

LAP	LAP TIME		DIFF	MPH	TIME OF DAY
1 -	2:34.512		15.496	62.72	09:47:25.861
2 -	2:24.571		5.555	67.03	09:49:50.432
3 -	2:20.618	**(3)**	1.602	68.91	09:52:11.050
4 -	2:19.866	**(2)**	0.850	69.28	09:54:30.916
5 -	***2:19.016***	**(1)**		***69.71***	***09:56:49.932***
6 -	2:29.204	**P**	10.188	64.95	09:59:19.136

Weather / Track : Cloudy / Drying

Oulton Park International
Circuit Length = 2.6920 miles
Start: 09:44 Flag 09:58 End: 10:00

BMCRC - MRO Championships 2014 - Rnd 4 @ Oulton Park

MRO Minitwins inc Juniors & Rookies

RACE 5 - GRID



Oulton Park International
Circuit Length = 2.6920 miles

These results are provisional until the conclusion of any judicial and technical matters.

Clerk Of Course :		Timekeeper :

Results can be found at www.tsl-timing.com

Printed - 10:02 Saturday, 24 May 2014

BMCRC - MRO Championships 2014 - Rnd 4 @ Oulton Park

MRO Minitwins inc Juniors & Rookies

RACE 5 - CLASSIFICATION - AMENDED

HOYL INSURANCE

POS	NO	CL	PIC	NAME	ENTRY	LAPS	TIME	GAP	DIFF	MPH	BEST	ON
1	**40**		1	Paul WILBY	Suzuki - Nutsmoto	**5**	10:44.444			75.19	**2:05.671**	5
2	**124**	J	1	Kurtis BUTLER	Suzuki - PGVM	**5**	10:44.735	**0.291**	0.291	75.15	**2:05.003**	5
3	**95**		2	Grant ROBERTSON	Suzuki - NP Motorcycles	**5**	10:45.043	**0.599**	0.308	75.12	**2:05.718**	5
4	**29**		3	Rob MOON	Suzuki - SDC Performance	**5**	10:47.027	**2.583**	1.984	74.89	**2:07.002**	5
5	**30**		4	Richard GOODE	Suzuki - WPS Ltd/Geoff Hand Auto	**5**	10:52.724	**8.280**	5.697	74.23	**2:08.156**	3
6	**122**		5	Jake POVAH	Suzuki - www.78plate.com	**5**	11:05.928	**21.484**	13.204	72.76	**2:09.911**	5
7	**112**	J	2	James NAGY	Suzuki - Haybuck M/Cycles	**5**	11:06.948	**22.504**	1.020	72.65	**2:10.622**	5
8	**32**	J	3	Mark PIPER	Suzuki -	**5**	11:07.325	**22.881**	0.377	72.61	**2:10.658**	2
9	**19**		6	Kevin LILLEY	Suzuki - TC Repair & Supply	**5**	11:16.122	**31.678**	8.797	71.66	**2:10.282**	5
10	**777**	R	1	Mason WILLIAMS	Suzuki -	**5**	11:16.937	**32.493**	0.815	71.58	**2:10.750**	5
11	**37**		7	Stephen WILSON	Suzuki -	**5**	11:18.433	**33.989**	1.496	71.42	**2:08.463**	5
12	**92**		8	Matt LAST	Suzuki - Beck & Pollitzer/P5T	**5**	11:39.422	**54.978**	20.989	69.28	**2:13.372**	5
13	**115**	J	4	Harry TRUELOVE	Suzuki -	**5**	11:39.757	**55.313**	0.335	69.24	**2:17.051**	2
14	**52**		9	Paul JOHNSTON	Suzuki - Epayme.co.uk	**5**	11:40.699	**56.255**	0.942	69.15	**2:16.695**	4
15	**27**		10	Gabrielle BURNE	Suzuki -	**5**	11:42.806	**58.362**	2.107	68.94	**2:13.710**	5
16	**28**		11	Dominic VEASEY	Suzuki -	**5**	11:56.240	**1:11.796**	13.434	67.65	**2:19.546**	4
17	**81**		12	Malvern MAY	Suzuki -	**5**	11:56.330	**1:11.886**	0.090	67.64	**2:18.621**	4
18	**55**	R	2	Stuart HILL	Suzuki - Motobreak/Jap4Performance	**5**	11:58.124	**1:13.680**	1.794	67.47	**2:20.514**	4
19	**169**		13	Verity MILES	Suzuki - The Bike Shop, Long Eaton	**5**	11:59.245	**1:14.801**	1.121	67.37	**2:20.400**	5
20	**5**		14	Barry MANTELL	Suzuki - Streets Installations	**5**	12:04.174	**1:19.730**	4.929	66.91	**2:22.607**	2
21	**3**	J	5	Marcus NEWALL	Suzuki -	**5**	12:16.011	**1:31.567**	11.837	65.83	**2:20.595**	5
22	**35**	J	6	Tyler WALSH	Suzuki - GBR Powerlines	**5**	12:16.379	**1:31.935**	0.368	65.80	**2:20.603**	5
23	**43**		15	Julian ENTICKNAP	Suzuki - Assesstech	**5**	12:19.854	**1:35.410**	3.475	65.49	**2:21.032**	5
24	**72**	R	3	Kevin MILLER	Suzuki - Simon Bisson	**5**	12:23.373	**1:38.929**	3.519	65.18	**2:22.756**	4
25	**87**	R	4	Tristan REVELL	Suzuki -	**5**	12:49.204	**2:04.760**	25.831	62.99	**2:29.200**	4
26	**138**	R	5	Adam PRICE	Suzuki -	**5**	13:06.012	**2:21.568**	16.808	61.64	**2:30.491**	4

NOT CLASSIFIED

DNF	**15**	J		Adam CROSS	Suzuki - G C Haulage/Nexx Helmets	**5**	11:06.485	**22.041**		72.70	**2:10.873**	5
DNF	**120**	R		Ben BODY	Suzuki -	**5**	11:18.090	**33.646**	11.605	71.46	**2:12.025**	5
DNF	**20**			Jose TOUCEDA	Suzuki -	**1**	2:33.438	**4 Laps**	4 Laps	63.16	**2:33.438**	1
DNF	**118**	R		James PLUMMER	Suzuki -	**1**	2:52.962	**4 Laps**	19.524	56.03	**2:52.962**	1
DNF	**11**	R		Paul TAFFURELLI	Suzuki - Jesfer Technology	**1**	3:02.265	**4 Laps**	9.303	53.17		
DNF	**59**			Matthew TRUELOVE	Kawasaki -	**0**						

FASTEST LAP

	124	J	Kurtis BUTLER	Suzuki - PGVM	**5**	2:05.003	77.52 mph	124.77 kph
	40		Paul WILBY	Suzuki - Nutsmoto	**5**	2:05.671	77.11 mph	124.10 kph
	777	R	Mason WILLIAMS	Suzuki -	**5**	2:10.750	74.12 mph	119.28 kph

Bike 120 - Not running at the time of Red Flag.

Weather / Track : Rain / Wet

These results are provisional until the conclusion of any judicial and technical matters.

Oulton Park International
Circuit Length = 2.6920 miles
Start: 13:14 Flag 13:24 End: 13:28

Clerk Of Course :		Timekeeper :

Results can be found at www.tsl-timing.com

Printed - 07:56 Monday, 26 May 2014

BRITISH MOTOR CYCLE RACING CLUB
TSL SPORTS TIMING TIMING SOLUTIONS LTD
MRO

BMCRC - MRO Championships 2014 - Rnd 4 @ Oulton Park

MRO Minitwins inc Juniors & Rookies

RACE 5 - LAP CHART

LAP 1

NO	BEHIND	LAP TIME	
40		2:14.447	
124	0.655	2:15.102	
95	0.725	2:15.172	
29	1.325	2:15.772	
30	1.706	2:16.153	
15	4.280	2:18.727	
120	5.118	2:19.565	
122	5.624	2:20.071	
112	5.879	2:20.326	
32	8.778	2:23.225	
115	11.934	2:26.381	
777	12.088	2:26.535	
19	12.527	2:26.974	
52	14.016	2:28.463	
5	15.440	2:29.887	
55	15.863	2:30.310	
37	15.983	2:30.430	
28	16.104	2:30.551	
27	16.899	2:31.346	
92	18.288	2:32.735	
20	18.991	2:33.438	
169	20.842	2:35.289	
81	22.581	2:37.028	
3	23.787	2:38.234	
35	25.120	2:39.567	
43	26.295	2:40.742	
72	27.159	2:41.606	
87	31.877	2:46.324	
138	38.301	2:52.748	
118	38.515	2:52.962	
11	47.818	3:02.265	**P**

LAP 2

NO	BEHIND	LAP TIME
40		2:08.099
95	1.116	2:08.490
29	1.195	2:07.969
124	1.543	2:08.987
30	2.254	2:08.647
15	8.665	2:12.484
122	9.503	2:11.978
112	10.214	2:12.434
32	11.337	2:10.658
120	11.763	2:14.744
777	18.317	2:14.328
19	19.182	2:14.754
115	20.886	2:17.051
37	24.816	2:16.932
52	25.815	2:19.898
55	28.807	2:21.043
5	29.948	2:22.607
92	30.034	2:19.845
28	30.637	2:22.632
27	30.728	2:21.928
169	33.834	2:21.091
81	33.979	2:19.497
3	45.852	2:30.164
35	46.684	2:29.663
43	47.750	2:29.554
72	49.722	2:30.662
87	56.748	2:32.970
138	1:08.644	2:38.442

LAP 3

NO	BEHIND	LAP TIME
40		2:09.357
95	0.202	2:08.443
29	0.530	2:08.692
124	0.702	2:08.516
30	1.053	2:08.156
15	11.819	2:12.511
122	12.769	2:12.623
32	13.111	2:11.131
112	13.241	2:12.384
120	19.041	2:16.635
19	21.827	2:12.002
777	21.975	2:13.015
37	28.274	2:12.815
115	29.122	2:17.593
52	35.106	2:18.648
92	37.721	2:17.044
27	40.537	2:19.166
55	42.125	2:22.675
5	43.583	2:22.992
28	43.897	2:22.617
81	44.584	2:19.962
169	45.698	2:21.221
3	1:02.225	2:25.730
35	1:03.110	2:25.783
43	1:04.402	2:26.009
72	1:05.939	2:25.574
87	1:18.312	2:30.921
138	1:32.694	2:33.407

LAP 4

NO	BEHIND	LAP TIME
40		2:06.870
95	0.552	2:07.220
124	0.959	2:07.127
29	1.252	2:07.592
30	3.734	2:09.551
15	16.839	2:11.890
122	17.244	2:11.345
32	17.292	2:11.051
112	17.553	2:11.182
19	27.067	2:12.110
120	27.292	2:15.121
777	27.414	2:12.309
37	31.197	2:09.793
115	41.998	2:19.746
52	44.931	2:16.695
92	47.277	2:16.426
27	50.323	2:16.656
55	55.769	2:20.514
81	56.335	2:18.621
28	56.573	2:19.546
169	1:00.072	2:21.244
5	1:01.170	2:24.457
3	1:16.643	2:21.288
35	1:17.003	2:20.763
43	1:20.049	2:22.517
72	1:21.825	2:22.756
87	1:40.642	2:29.200
138	1:56.315	2:30.491

LAP 5

NO	BEHIND	LAP TIME
40		2:05.671
124	0.291	2:05.003
95	0.599	2:05.718
29	2.583	2:07.002
30	8.280	2:10.217
122	21.484	2:09.911
15	22.041	2:10.873
112	22.504	2:10.622
32	22.881	2:11.260
19	31.678	2:10.282
777	32.493	2:10.750
120	33.646	2:12.025
37	33.989	2:08.463
92	54.978	2:13.372
115	55.313	2:18.986
52	56.255	2:16.995
27	58.362	2:13.710
28	1:11.796	2:20.894
81	1:11.886	2:21.222
55	1:13.680	2:23.582
169	1:14.801	2:20.400
5	1:19.730	2:24.231
3	1:31.567	2:20.595
35	1:31.935	2:20.603
43	1:35.410	2:21.032
72	1:38.929	2:22.775
87	2:04.760	2:29.789
138	2:21.568	2:30.924

Weather / Track : Rain / Wet

Oulton Park International
Circuit Length = 2.6920 miles
Start: 13:14 Flag 13:24 End: 13:28

Results can be found at www.tsl-timing.com

Printed - 13:35 Saturday, 24 May 2014

BMCRC - MRO Championships 2014 - Rnd 4 @ Oulton Park

MRO Minitwins inc Juniors & Rookies

RACE 5 - LAP ANALYSIS

DIFF = Difference To Personal Best Lap

P1 40 Paul WILBY

LAP	LAP TIME		DIFF	MPH	TIME OF DAY
1 -	2:14.447		8.776	72.08	13:16:20.433
2 -	2:08.099	(3)	2.428	75.65	13:18:28.532
3 -	2:09.357		3.686	74.91	13:20:37.889
4 -	2:06.870	(2)	1.199	76.38	13:22:44.759
5 -	***2:05.671***	**(1)**		***77.11***	***13:24:50.430***

P2 124 Kurtis BUTLER

LAP	LAP TIME		DIFF	MPH	TIME OF DAY
1 -	2:15.102		10.099	71.73	13:16:21.088
2 -	2:08.987		3.984	75.13	13:18:30.075
3 -	2:08.516	(3)	3.513	75.40	13:20:38.591
4 -	2:07.127	(2)	2.124	76.23	13:22:45.718
5 -	***2:05.003***	**(1)**		***77.52***	***13:24:50.721***

P3 95 Grant ROBERTSON

LAP	LAP TIME		DIFF	MPH	TIME OF DAY
1 -	2:15.172		9.454	71.69	13:16:21.158
2 -	2:08.490		2.772	75.42	13:18:29.648
3 -	2:08.443	(3)	2.725	75.45	13:20:38.091
4 -	2:07.220	(2)	1.502	76.17	13:22:45.311
5 -	***2:05.718***	**(1)**		***77.08***	***13:24:51.029***

P4 29 Rob MOON

LAP	LAP TIME		DIFF	MPH	TIME OF DAY
1 -	2:15.772		8.770	71.37	13:16:21.758
2 -	2:07.969	(3)	0.967	75.73	13:18:29.727
3 -	2:08.692		1.690	75.30	13:20:38.419
4 -	2:07.592	(2)	0.590	75.95	13:22:46.011
5 -	***2:07.002***	**(1)**		***76.30***	***13:24:53.013***

P5 30 Richard GOODE

LAP	LAP TIME		DIFF	MPH	TIME OF DAY
1 -	2:16.153		7.997	71.17	13:16:22.139
2 -	2:08.647	(2)	0.491	75.33	13:18:30.786
3 -	***2:08.156***	**(1)**		***75.62***	***13:20:38.942***
4 -	2:09.551	(3)	1.395	74.80	13:22:48.493
5 -	2:10.217		2.061	74.42	13:24:58.710

P6 122 Jake POVAH

LAP	LAP TIME		DIFF	MPH	TIME OF DAY
1 -	2:20.071		10.160	69.18	13:16:26.057
2 -	2:11.978	(3)	2.067	73.43	13:18:38.035
3 -	2:12.623		2.712	73.07	13:20:50.658
4 -	2:11.345	(2)	1.434	73.78	13:23:02.003
5 -	***2:09.911***	**(1)**		***74.59***	***13:25:11.914***

P7 112 James NAGY

LAP	LAP TIME		DIFF	MPH	TIME OF DAY
1 -	2:20.326		9.704	69.06	13:16:26.312
2 -	2:12.434		1.812	73.17	13:18:38.746
3 -	2:12.384	(3)	1.762	73.20	13:20:51.130
4 -	2:11.182	(2)	0.560	73.87	13:23:02.312
5 -	***2:10.622***	**(1)**		***74.19***	***13:25:12.934***

DIFF = Difference To Personal Best Lap

P8 32 Mark PIPER

LAP	LAP TIME		DIFF	MPH	TIME OF DAY
1 -	2:23.225		12.567	67.66	13:16:29.211
2 -	***2:10.658***	**(1)**		***74.17***	***13:18:39.869***
3 -	2:11.131	(3)	0.473	73.90	13:20:51.000
4 -	2:11.051	(2)	0.393	73.95	13:23:02.051
5 -	2:11.260		0.602	73.83	13:25:13.311

P9 19 Kevin LILLEY

LAP	LAP TIME		DIFF	MPH	TIME OF DAY
1 -	2:26.974		16.692	65.93	13:16:32.960
2 -	2:14.754		4.472	71.91	13:18:47.714
3 -	2:12.002	(2)	1.720	73.41	13:20:59.716
4 -	2:12.110	(3)	1.828	73.35	13:23:11.826
5 -	***2:10.282***	**(1)**		***74.38***	***13:25:22.108***

P10 777 Mason WILLIAMS

LAP	LAP TIME		DIFF	MPH	TIME OF DAY
1 -	2:26.535		15.785	66.13	13:16:32.521
2 -	2:14.328		3.578	72.14	13:18:46.849
3 -	2:13.015	(3)	2.265	72.85	13:20:59.864
4 -	2:12.309	(2)	1.559	73.24	13:23:12.173
5 -	***2:10.750***	**(1)**		***74.12***	***13:25:22.923***

P11 120 Ben BODY

LAP	LAP TIME		DIFF	MPH	TIME OF DAY
1 -	2:19.565		7.540	69.43	13:16:25.551
2 -	2:14.744	(2)	2.719	71.92	13:18:40.295
3 -	2:16.635		4.610	70.92	13:20:56.930
4 -	2:15.121	(3)	3.096	71.72	13:23:12.051
5 -	***2:12.025***	**(1)**		***73.40***	***13:25:24.076***

P12 37 Stephen WILSON

LAP	LAP TIME		DIFF	MPH	TIME OF DAY
1 -	2:30.430		21.967	64.42	13:16:36.416
2 -	2:16.932		8.469	70.77	13:18:53.348
3 -	2:12.815	(3)	4.352	72.96	13:21:06.163
4 -	2:09.793	(2)	1.330	74.66	13:23:15.956
5 -	***2:08.463***	**(1)**		***75.44***	***13:25:24.419***

P13 92 Matt LAST

LAP	LAP TIME		DIFF	MPH	TIME OF DAY
1 -	2:32.735		19.363	63.45	13:16:38.721
2 -	2:19.845		6.473	69.30	13:18:58.566
3 -	2:17.044	(3)	3.672	70.71	13:21:15.610
4 -	2:16.426	(2)	3.054	71.03	13:23:32.036
5 -	***2:13.372***	**(1)**		***72.66***	***13:25:45.408***

P14 115 Harry TRUELOVE

LAP	LAP TIME		DIFF	MPH	TIME OF DAY
1 -	2:26.381		9.330	66.20	13:16:32.367
2 -	***2:17.051***	**(1)**		***70.71***	***13:18:49.418***
3 -	2:17.593	(2)	0.542	70.43	13:21:07.011
4 -	2:19.746		2.695	69.34	13:23:26.757
5 -	2:18.986	(3)	1.935	69.72	13:25:45.743

Weather / Track : Rain / Wet

Oulton Park International
Circuit Length = 2.6920 miles
Start: 13:14 Flag 13:24 End: 13:28

BMCRC - MRO Championships 2014 - Rnd 4 @ Oulton Park

MRO Minitwins inc Juniors & Rookies

RACE 5 - LAP ANALYSIS

DIFF = Difference To Personal Best Lap

P15 52 Paul JOHNSTON

LAP	LAP TIME		DIFF	MPH	TIME OF DAY
1 -	2:28.463		11.768	65.27	13:16:34.449
2 -	2:19.898		3.203	69.27	13:18:54.347
3 -	2:18.648	(3)	1.953	69.89	13:21:12.995
4 -	***2:16.695***	**(1)**		***70.89***	***13:23:29.690***
5 -	2:16.995	(2)	0.300	70.74	13:25:46.685

P16 27 Gabrielle BURNE

LAP	LAP TIME		DIFF	MPH	TIME OF DAY
1 -	2:31.346		17.636	64.03	13:16:37.332
2 -	2:21.928		8.218	68.28	13:18:59.260
3 -	2:19.166	(3)	5.456	69.63	13:21:18.426
4 -	2:16.656	(2)	2.946	70.91	13:23:35.082
5 -	***2:13.710***	**(1)**		***72.48***	***13:25:48.792***

P17 28 Dominic VEASEY

LAP	LAP TIME		DIFF	MPH	TIME OF DAY
1 -	2:30.551		11.005	64.37	13:16:36.537
2 -	2:22.632		3.086	67.94	13:18:59.169
3 -	2:22.617	(3)	3.071	67.95	13:21:21.786
4 -	***2:19.546***	**(1)**		***69.44***	***13:23:41.332***
5 -	2:20.894	(2)	1.348	68.78	13:26:02.226

P18 81 Malvern MAY

LAP	LAP TIME		DIFF	MPH	TIME OF DAY
1 -	2:37.028		18.407	61.71	13:16:43.014
2 -	2:19.497	(2)	0.876	69.47	13:19:02.511
3 -	2:19.962	(3)	1.341	69.24	13:21:22.473
4 -	***2:18.621***	**(1)**		***69.91***	***13:23:41.094***
5 -	2:21.222		2.601	68.62	13:26:02.316

P19 55 Stuart HILL

LAP	LAP TIME		DIFF	MPH	TIME OF DAY
1 -	2:30.310		9.796	64.47	13:16:36.296
2 -	2:21.043	(2)	0.529	68.71	13:18:57.339
3 -	2:22.675	(3)	2.161	67.92	13:21:20.014
4 -	***2:20.514***	**(1)**		***68.97***	***13:23:40.528***
5 -	2:23.582		3.068	67.49	13:26:04.110

P20 169 Verity MILES

LAP	LAP TIME		DIFF	MPH	TIME OF DAY
1 -	2:35.289		14.889	62.40	13:16:41.275
2 -	2:21.091	(2)	0.691	68.68	13:19:02.366
3 -	2:21.221	(3)	0.821	68.62	13:21:23.587
4 -	2:21.244		0.844	68.61	13:23:44.831
5 -	***2:20.400***	**(1)**		***69.02***	***13:26:05.231***

P21 5 Barry MANTELL

LAP	LAP TIME		DIFF	MPH	TIME OF DAY
1 -	2:29.887		7.280	64.65	13:16:35.873
2 -	***2:22.607***	**(1)**		***67.95***	***13:18:58.480***
3 -	2:22.992	(2)	0.385	67.77	13:21:21.472
4 -	2:24.457		1.850	67.08	13:23:45.929
5 -	2:24.231	(3)	1.624	67.19	13:26:10.160

DIFF = Difference To Personal Best Lap

P22 3 Marcus NEWALL

LAP	LAP TIME		DIFF	MPH	TIME OF DAY
1 -	2:38.234		17.639	61.24	13:16:44.220
2 -	2:30.164		9.569	64.53	13:19:14.384
3 -	2:25.730	(3)	5.135	66.50	13:21:40.114
4 -	2:21.288	(2)	0.693	68.59	13:24:01.402
5 -	***2:20.595***	**(1)**		***68.93***	***13:26:21.997***

P23 35 Tyler WALSH

LAP	LAP TIME		DIFF	MPH	TIME OF DAY
1 -	2:39.567		18.964	60.73	13:16:45.553
2 -	2:29.663		9.060	64.75	13:19:15.216
3 -	2:25.783	(3)	5.180	66.47	13:21:40.999
4 -	2:20.763	(2)	0.160	68.84	13:24:01.762
5 -	***2:20.603***	**(1)**		***68.92***	***13:26:22.365***

P24 43 Julian ENTICKNAP

LAP	LAP TIME		DIFF	MPH	TIME OF DAY
1 -	2:40.742		19.710	60.29	13:16:46.728
2 -	2:29.554		8.522	64.80	13:19:16.282
3 -	2:26.009	(3)	4.977	66.37	13:21:42.291
4 -	2:22.517	(2)	1.485	68.00	13:24:04.808
5 -	***2:21.032***	**(1)**		***68.71***	***13:26:25.840***

P25 72 Kevin MILLER

LAP	LAP TIME		DIFF	MPH	TIME OF DAY
1 -	2:41.606		18.850	59.96	13:16:47.592
2 -	2:30.662		7.906	64.32	13:19:18.254
3 -	2:25.574	(3)	2.818	66.57	13:21:43.828
4 -	***2:22.756***	**(1)**		***67.88***	***13:24:06.584***
5 -	2:22.775	(2)	0.019	67.87	13:26:29.359

P26 87 Tristan REVELL

LAP	LAP TIME		DIFF	MPH	TIME OF DAY
1 -	2:46.324		17.124	58.26	13:16:52.310
2 -	2:32.970		3.770	63.35	13:19:25.280
3 -	2:30.921	(3)	1.721	64.21	13:21:56.201
4 -	***2:29.200***	**(1)**		***64.95***	***13:24:25.401***
5 -	2:29.789	(2)	0.589	64.69	13:26:55.190

P27 138 Adam PRICE

LAP	LAP TIME		DIFF	MPH	TIME OF DAY
1 -	2:52.748		22.257	56.10	13:16:58.734
2 -	2:38.442		7.951	61.16	13:19:37.176
3 -	2:33.407	(3)	2.916	63.17	13:22:10.583
4 -	***2:30.491***	**(1)**		***64.39***	***13:24:41.074***
5 -	2:30.924	(2)	0.433	64.21	13:27:11.998

P28 15 Adam CROSS

LAP	LAP TIME		DIFF	MPH	TIME OF DAY
1 -	2:18.727		7.854	69.85	13:16:24.713
2 -	2:12.484	(3)	1.611	73.15	13:18:37.197
3 -	2:12.511		1.638	73.13	13:20:49.708
4 -	2:11.890	(2)	1.017	73.48	13:23:01.598
5 -	***2:10.873***	**(1)**		***74.05***	***13:25:12.471***

Weather / Track : Rain / Wet

Oulton Park International
Circuit Length = 2.6920 miles
Start: 13:14 Flag 13:24 End: 13:28

BMCRC - MRO Championships 2014 - Rnd 4 @ Oulton Park

MRO Minitwins inc Juniors & Rookies

RACE 5 - LAP ANALYSIS

DIFF = Difference To Personal Best Lap

P29	20	Jose TOUCEDA			
LAP	LAP TIME		DIFF	MPH	TIME OF DAY
1 -	***2:33.438*** **(1)**			***63.16***	***13:16:39.424***

P30	118	James PLUMMER			
LAP	LAP TIME		DIFF	MPH	TIME OF DAY
1 -	***2:52.962*** **(1)**			***56.03***	***13:16:58.948***

P31	11	Paul TAFFURELLI			
LAP	LAP TIME		DIFF	MPH	TIME OF DAY
1 -	3:02.265	**P**		53.17	13:17:08.251

Weather / Track : Rain / Wet

Oulton Park International
Circuit Length = 2.6920 miles
Start: 13:14 Flag 13:24 End: 13:28

BMCRC - MRO Championships 2014 - Rnd 4 @ Oulton Park

MRO Minitwins inc Juniors & Rookies

RACE 13 - GRID

HOYL INSURANCE



Oulton Park International
Circuit Length = 2.6920 miles

These results are provisional until the conclusion of any judicial and technical matters.

Clerk Of Course :		Timekeeper :

Results can be found at www.tsl-timing.com

Printed - 13:38 Saturday, 24 May 2014

TSL SPORTS TIMING
TIMING SOLUTIONS LTD

BMCRC - MRO Championships 2014 - Rnd 4 @ Oulton Park

MRO Minitwins inc Juniors & Rookies

RACE 5 - CLASSIFICATION

HOYL INSURANCE

POS	NO	CL	PIC	NAME	ENTRY	LAPS	TIME	GAP	DIFF	MPH	BEST	ON
1	**95**		1	Grant ROBERTSON	Suzuki - NP Motorcycles	**7**	13:09.617			85.91	**1:51.536**	5
2	**40**		2	Paul WILBY	Suzuki - Nutsmoto	**7**	13:15.280	**5.663**	5.663	85.30	**1:52.402**	4
3	**122**		3	Jake POVAH	Suzuki - www.78plate.com	**7**	13:15.386	**5.769**	0.106	85.29	**1:52.372**	4
4	**124**	J	1	Kurtis BUTLER	Suzuki - PGVM	**7**	13:15.487	**5.870**	0.101	85.27	**1:52.486**	3
5	**30**		4	Richard GOODE	Suzuki - WPS Ltd/Geoff Hand Auto	**7**	13:15.655	**6.038**	0.168	85.26	**1:52.708**	3
6	**29**		5	Rob MOON	Suzuki - SDC Performance	**7**	13:31.117	**21.500**	15.462	83.63	**1:55.063**	2
7	**19**		6	Kevin LILLEY	Suzuki - TC Repair & Supply	**7**	13:33.748	**24.131**	2.631	83.36	**1:55.049**	3
8	**92**		7	Matt LAST	Suzuki - Beck & Pollitzer/P5T	**7**	13:37.086	**27.469**	3.338	83.02	**1:55.316**	4
9	**37**		8	Stephen WILSON	Suzuki -	**7**	13:38.705	**29.088**	1.619	82.86	**1:54.721**	7
10	**32**	J	2	Mark PIPER	Suzuki -	**7**	13:39.305	**29.688**	0.600	82.80	**1:54.768**	7
11	**52**		9	Paul JOHNSTON	Suzuki - Epayme.co.uk	**7**	13:39.545	**29.928**	0.240	82.77	**1:55.486**	3
12	**27**		10	Gabrielle BURNE	Suzuki -	**7**	13:52.352	**42.735**	12.807	81.50	**1:57.231**	2
13	**81**		11	Malvern MAY	Suzuki -	**7**	13:57.398	**47.781**	5.046	81.01	**1:57.568**	2
14	**120**	R	1	Ben BODY	Suzuki -	**7**	13:57.438	**47.821**	0.040	81.00	**1:55.932**	5
15	**118**	R	2	James PLUMMER	Suzuki -	**7**	13:58.457	**48.840**	1.019	80.90	**1:57.102**	4
16	**5**		12	Barry MANTELL	Suzuki - Streets Installations	**7**	13:58.964	**49.347**	0.507	80.86	**1:58.276**	2
17	**55**	R	3	Stuart HILL	Suzuki - Motobreak/Jap4Performance	**7**	13:59.500	**49.883**	0.536	80.80	**1:57.607**	2
18	**35**	J	3	Tyler WALSH	Suzuki - GBR Powerlines	**7**	14:01.384	**51.767**	1.884	80.62	**1:56.961**	2
19	**28**		13	Dominic VEASEY	Suzuki -	**7**	14:14.656	**1:05.039**	13.272	79.37	**1:59.419**	4
20	**169**		14	Verity MILES	Suzuki - The Bike Shop, Long Eaton	**7**	14:15.672	**1:06.055**	1.016	79.28	**2:00.707**	3
21	**138**	R	4	Adam PRICE	Suzuki -	**6**	13:17.451	**1 Lap**	1 Lap	72.91	**2:10.044**	6
					NOT CLASSIFIED							
DNF	**3**	J		Marcus NEWALL	Suzuki -	**5**	10:04.155	**2 Laps**	1 Lap	80.20	**1:58.694**	5
DNF	**777**	R		Mason WILLIAMS	Suzuki -	**0**						

FASTEST LAP

95	Grant ROBERTSON	Suzuki - NP Motorcycles	**5**	1:51.536	86.88 mph	139.83 kph
124	J Kurtis BUTLER	Suzuki - PGVM	**3**	1:52.486	86.15 mph	138.65 kph
120	R Ben BODY	Suzuki -	**5**	1:55.932	83.59 mph	134.53 kph

Weather / Track : Cloudy / Dry

These results are provisional until the conclusion of any judicial and technical matters.

Oulton Park International
Circuit Length = 2.6920 miles
Start: 11:43 Flag 11:56 End: 11:57

Clerk Of Course :		Timekeeper :

Results can be found at www.tsl-timing.com

Printed - 11:57 Monday, 26 May 2014

BRITISH MOTOR CYCLE RACING CLUB

TSL SPORTS TIMING TIMING SOLUTIONS LTD

MRO

BMCRC - MRO Championships 2014 - Rnd 4 @ Oulton Park

MRO Minitwins inc Juniors & Rookies

RACE 5 - LAP CHART

LAP 1

NO	BEHIND	LAP TIME
124		1:56.596
95	0.065	1:56.661
40	0.365	1:56.961
122	0.751	1:57.347
30	1.156	1:57.752
29	2.527	1:59.123
92	3.697	2:00.293
32	4.614	2:01.210
19	4.725	2:01.321
37	5.286	2:01.882
5	5.877	2:02.473
52	6.325	2:02.921
55	7.616	2:04.212
81	7.871	2:04.467
27	8.365	2:04.961
28	9.133	2:05.729
35	9.603	2:06.199
3	10.963	2:07.559
169	11.217	2:07.813
120	11.410	2:08.006
118	14.113	2:10.709
138	19.025	2:15.621

LAP 2

NO	BEHIND	LAP TIME
95		1:52.437
124	0.654	1:53.156
40	1.042	1:53.179
122	1.554	1:53.305
30	1.760	1:53.106
29	5.088	1:55.063
19	7.342	1:55.119
92	7.413	1:56.218
32	8.639	1:56.527
37	9.115	1:56.331
52	9.556	1:55.733
5	11.651	1:58.276
55	12.721	1:57.607
81	12.937	1:57.568
27	13.094	1:57.231
35	14.062	1:56.961
3	18.084	1:59.623
28	18.113	2:01.482
169	19.696	2:00.981
118	19.907	1:58.296
120	19.940	2:01.032
138	38.451	2:11.928

LAP 3

NO	BEHIND	LAP TIME
95		1:52.438
124	0.702	1:52.486
40	1.407	1:52.803
122	1.682	1:52.566
30	2.030	1:52.708
29	8.154	1:55.504
19	9.953	1:55.049
92	10.396	1:55.421
32	12.261	1:56.060
37	12.354	1:55.677
52	12.604	1:55.486
5	18.908	1:59.695
27	19.000	1:58.344
81	19.740	1:59.241
55	19.804	1:59.521
35	20.065	1:58.441
3	25.141	1:59.495
118	25.271	1:57.802
120	26.142	1:58.640
28	26.568	2:00.893
169	27.965	2:00.707
138	59.313	2:13.300

LAP 4

NO	BEHIND	LAP TIME
95		1:52.053
124	1.622	1:52.973
40	1.756	1:52.402
122	2.001	1:52.372
30	3.041	1:53.064
29	11.252	1:55.151
19	13.126	1:55.226
92	13.659	1:55.316
32	16.487	1:56.279
52	16.693	1:56.142
37	17.125	1:56.824
27	24.974	1:58.027
5	26.865	2:00.010
81	27.176	1:59.489
35	27.661	1:59.649
55	27.789	2:00.038
118	30.320	1:57.102
120	31.821	1:57.732
3	31.872	1:58.784
28	33.934	1:59.419
169	36.692	2:00.780
138	1:20.240	2:12.980

LAP 5

NO	BEHIND	LAP TIME
95		1:51.536
122	3.560	1:53.095
124	3.670	1:53.584
40	3.888	1:53.668
30	4.222	1:52.717
29	14.788	1:55.072
19	17.355	1:55.765
92	18.116	1:55.993
52	22.195	1:57.038
32	22.928	1:57.977
37	22.984	1:57.395
27	31.455	1:58.017
81	34.661	1:59.021
5	35.150	1:59.821
55	35.864	1:59.611
35	36.004	1:59.879
118	36.020	1:57.236
120	36.217	1:55.932
3	39.030	1:58.694
28	43.755	2:01.357
169	47.440	2:02.284
138	1:42.282	2:13.578

LAP 6

NO	BEHIND	LAP TIME
95		1:52.010
122	4.264	1:52.714
124	4.802	1:53.142
40	4.885	1:53.007
30	5.326	1:53.114
29	18.212	1:55.434
19	20.872	1:55.527
92	22.526	1:56.420
52	26.322	1:56.137
37	26.849	1:55.875
32	27.402	1:56.484
27	37.407	1:57.962
81	41.494	1:58.843
5	41.827	1:58.687
35	42.308	1:58.314
118	42.400	1:58.390
120	43.460	1:59.253
55	43.863	2:00.009
28	56.455	2:04.710
169	57.763	2:02.333

LAP 7

NO	BEHIND	LAP TIME
95		1:52.482
40	5.663	1:53.260
122	5.769	1:53.987
124	5.870	1:53.550
30	6.038	1:53.194
138	1 Lap	2:10.044
29	21.500	1:55.770
19	24.131	1:55.741
92	27.469	1:57.425
37	29.088	1:54.721
32	29.688	1:54.768
52	29.928	1:56.088
27	42.735	1:57.810
81	47.781	1:58.769
120	47.821	1:56.843
118	48.840	1:58.922
5	49.347	2:00.002
55	49.883	1:58.502
35	51.767	2:01.941
28	1:05.039	2:01.066
169	1:06.055	2:00.774

Weather / Track : Cloudy / Dry

Oulton Park International
Circuit Length = 2.6920 miles
Start: 11:43 Flag 11:56 End: 11:57

Results can be found at www.tsl-timing.com

Printed - 11:59 Monday, 26 May 2014

BMCRC - MRO Championships 2014 - Rnd 4 @ Oulton Park

MRO Minitwins inc Juniors & Rookies

RACE 5 - LAP ANALYSIS

DIFF = Difference To Personal Best Lap

P1 95 Grant ROBERTSON

LAP	LAP TIME		DIFF	MPH	TIME OF DAY
1 -	1:56.661		5.125	83.07	11:45:03.072
2 -	1:52.437		0.901	86.19	11:46:55.509
3 -	1:52.438		0.902	86.19	11:48:47.947
4 -	1:52.053	(3)	0.517	86.48	11:50:40.000
5 -	***1:51.536***	**(1)**		***86.88***	***11:52:31.536***
6 -	1:52.010	(2)	0.474	86.52	11:54:23.546
7 -	1:52.482		0.946	86.15	11:56:16.028

P2 40 Paul WILBY

LAP	LAP TIME		DIFF	MPH	TIME OF DAY
1 -	1:56.961		4.559	82.85	11:45:03.372
2 -	1:53.179		0.777	85.62	11:46:56.551
3 -	1:52.803	(2)	0.401	85.91	11:48:49.354
4 -	***1:52.402***	**(1)**		***86.22***	***11:50:41.756***
5 -	1:53.668		1.266	85.25	11:52:35.424
6 -	1:53.007	(3)	0.605	85.75	11:54:28.431
7 -	1:53.260		0.858	85.56	11:56:21.691

P3 122 Jake POVAH

LAP	LAP TIME		DIFF	MPH	TIME OF DAY
1 -	1:57.347		4.975	82.58	11:45:03.758
2 -	1:53.305		0.933	85.53	11:46:57.063
3 -	1:52.566	(2)	0.194	86.09	11:48:49.629
4 -	***1:52.372***	**(1)**		***86.24***	***11:50:42.001***
5 -	1:53.095		0.723	85.69	11:52:35.096
6 -	1:52.714	(3)	0.342	85.98	11:54:27.810
7 -	1:53.987		1.615	85.02	11:56:21.797

P4 124 Kurtis BUTLER

LAP	LAP TIME		DIFF	MPH	TIME OF DAY
1 -	1:56.596		4.110	83.11	11:45:03.007
2 -	1:53.156		0.670	85.64	11:46:56.163
3 -	***1:52.486***	**(1)**		***86.15***	***11:48:48.649***
4 -	1:52.973	(2)	0.487	85.78	11:50:41.622
5 -	1:53.584		1.098	85.32	11:52:35.206
6 -	1:53.142	(3)	0.656	85.65	11:54:28.348
7 -	1:53.550		1.064	85.34	11:56:21.898

P5 30 Richard GOODE

LAP	LAP TIME		DIFF	MPH	TIME OF DAY
1 -	1:57.752		5.044	82.30	11:45:04.163
2 -	1:53.106		0.398	85.68	11:46:57.269
3 -	***1:52.708***	**(1)**		***85.98***	***11:48:49.977***
4 -	1:53.064	(3)	0.356	85.71	11:50:43.041
5 -	1:52.717	(2)	0.009	85.97	11:52:35.758
6 -	1:53.114		0.406	85.67	11:54:28.872
7 -	1:53.194		0.486	85.61	11:56:22.066

P6 29 Rob MOON

LAP	LAP TIME		DIFF	MPH	TIME OF DAY
1 -	1:59.123		4.060	81.35	11:45:05.534
2 -	***1:55.063***	**(1)**		***84.22***	***11:47:00.597***
3 -	1:55.504		0.441	83.90	11:48:56.101
4 -	1:55.151	(3)	0.088	84.16	11:50:51.252
5 -	1:55.072	(2)	0.009	84.21	11:52:46.324
6 -	1:55.434		0.371	83.95	11:54:41.758
7 -	1:55.770		0.707	83.71	11:56:37.528

DIFF = Difference To Personal Best Lap

P7 19 Kevin LILLEY

LAP	LAP TIME		DIFF	MPH	TIME OF DAY
1 -	2:01.321		6.272	79.88	11:45:07.732
2 -	1:55.119	(2)	0.070	84.18	11:47:02.851
3 -	***1:55.049***	**(1)**		***84.23***	***11:48:57.900***
4 -	1:55.226	(3)	0.177	84.10	11:50:53.126
5 -	1:55.765		0.716	83.71	11:52:48.891
6 -	1:55.527		0.478	83.88	11:54:44.418
7 -	1:55.741		0.692	83.73	11:56:40.159

P8 92 Matt LAST

LAP	LAP TIME		DIFF	MPH	TIME OF DAY
1 -	2:00.293		4.977	80.56	11:45:06.704
2 -	1:56.218		0.902	83.38	11:47:02.922
3 -	1:55.421	(2)	0.105	83.96	11:48:58.343
4 -	***1:55.316***	**(1)**		***84.04***	***11:50:53.659***
5 -	1:55.993	(3)	0.677	83.55	11:52:49.652
6 -	1:56.420		1.104	83.24	11:54:46.072
7 -	1:57.425		2.109	82.53	11:56:43.497

P9 37 Stephen WILSON

LAP	LAP TIME		DIFF	MPH	TIME OF DAY
1 -	2:01.882		7.161	79.51	11:45:08.293
2 -	1:56.331		1.610	83.30	11:47:04.624
3 -	1:55.677	(2)	0.956	83.77	11:49:00.301
4 -	1:56.824		2.103	82.95	11:50:57.125
5 -	1:57.395		2.674	82.55	11:52:54.520
6 -	1:55.875	(3)	1.154	83.63	11:54:50.395
7 -	***1:54.721***	**(1)**		***84.47***	***11:56:45.116***

P10 32 Mark PIPER

LAP	LAP TIME		DIFF	MPH	TIME OF DAY
1 -	2:01.210		6.442	79.95	11:45:07.621
2 -	1:56.527		1.759	83.16	11:47:04.148
3 -	1:56.060	(2)	1.292	83.50	11:49:00.208
4 -	1:56.279	(3)	1.511	83.34	11:50:56.487
5 -	1:57.977		3.209	82.14	11:52:54.464
6 -	1:56.484		1.716	83.19	11:54:50.948
7 -	***1:54.768***	**(1)**		***84.44***	***11:56:45.716***

P11 52 Paul JOHNSTON

LAP	LAP TIME		DIFF	MPH	TIME OF DAY
1 -	2:02.921		7.435	78.84	11:45:09.332
2 -	1:55.733	(2)	0.247	83.73	11:47:05.065
3 -	***1:55.486***	**(1)**		***83.91***	***11:49:00.551***
4 -	1:56.142		0.656	83.44	11:50:56.693
5 -	1:57.038		1.552	82.80	11:52:53.731
6 -	1:56.137		0.651	83.44	11:54:49.868
7 -	1:56.088	(3)	0.602	83.48	11:56:45.956

P12 27 Gabrielle BURNE

LAP	LAP TIME		DIFF	MPH	TIME OF DAY
1 -	2:04.961		7.730	77.55	11:45:11.372
2 -	***1:57.231***	**(1)**		***82.66***	***11:47:08.603***
3 -	1:58.344		1.113	81.89	11:49:06.947
4 -	1:58.027		0.796	82.11	11:51:04.974
5 -	1:58.017		0.786	82.11	11:53:02.991
6 -	1:57.962	(3)	0.731	82.15	11:55:00.953

Weather / Track : Cloudy / Dry

Oulton Park International
Circuit Length = 2.6920 miles
Start: 11:43 Flag 11:56 End: 11:57

BMCRC - MRO Championships 2014 - Rnd 4 @ Oulton Park

MRO Minitwins inc Juniors & Rookies

RACE 5 - LAP ANALYSIS

DIFF = Difference To Personal Best Lap

7 -	1:57.810	**(2)**	0.579	82.26	11:56:58.763

P13 81 Malvern MAY

LAP	LAP TIME		DIFF	MPH	TIME OF DAY
1 -	2:04.467		6.899	77.86	11:45:10.878
2 -	***1:57.568***	**(1)**		***82.43***	***11:47:08.446***
3 -	1:59.241		1.673	81.27	11:49:07.687
4 -	1:59.489		1.921	81.10	11:51:07.176
5 -	1:59.021		1.453	81.42	11:53:06.197
6 -	1:58.843	**(3)**	1.275	81.54	11:55:05.040
7 -	1:58.769	**(2)**	1.201	81.59	11:57:03.809

P14 120 Ben BODY

LAP	LAP TIME		DIFF	MPH	TIME OF DAY
1 -	2:08.006		12.074	75.70	11:45:14.417
2 -	2:01.032		5.100	80.07	11:47:15.449
3 -	1:58.640		2.708	81.68	11:49:14.089
4 -	1:57.732	**(3)**	1.800	82.31	11:51:11.821
5 -	***1:55.932***	**(1)**		***83.59***	***11:53:07.753***
6 -	1:59.253		3.321	81.26	11:55:07.006
7 -	1:56.843	**(2)**	0.911	82.94	11:57:03.849

P15 118 James PLUMMER

LAP	LAP TIME		DIFF	MPH	TIME OF DAY
1 -	2:10.709		13.607	74.14	11:45:17.120
2 -	1:58.296		1.194	81.92	11:47:15.416
3 -	1:57.802	**(3)**	0.700	82.26	11:49:13.218
4 -	***1:57.102***	**(1)**		***82.75***	***11:51:10.320***
5 -	1:57.236	**(2)**	0.134	82.66	11:53:07.556
6 -	1:58.390		1.288	81.85	11:55:05.946
7 -	1:58.922		1.820	81.49	11:57:04.868

P16 5 Barry MANTELL

LAP	LAP TIME		DIFF	MPH	TIME OF DAY
1 -	2:02.473		4.197	79.12	11:45:08.884
2 -	***1:58.276***	**(1)**		***81.93***	***11:47:07.160***
3 -	1:59.695	**(3)**	1.419	80.96	11:49:06.855
4 -	2:00.010		1.734	80.75	11:51:06.865
5 -	1:59.821		1.545	80.88	11:53:06.686
6 -	1:58.687	**(2)**	0.411	81.65	11:55:05.373
7 -	2:00.002		1.726	80.75	11:57:05.375

P17 55 Stuart HILL

LAP	LAP TIME		DIFF	MPH	TIME OF DAY
1 -	2:04.212		6.605	78.02	11:45:10.623
2 -	***1:57.607***	**(1)**		***82.40***	***11:47:08.230***
3 -	1:59.521	**(3)**	1.914	81.08	11:49:07.751
4 -	2:00.038		2.431	80.73	11:51:07.789
5 -	1:59.611		2.004	81.02	11:53:07.400
6 -	2:00.009		2.402	80.75	11:55:07.409
7 -	1:58.502	**(2)**	0.895	81.78	11:57:05.911

P18 35 Tyler WALSH

LAP	LAP TIME		DIFF	MPH	TIME OF DAY
1 -	2:06.199		9.238	76.79	11:45:12.610
2 -	***1:56.961***	**(1)**		***82.85***	***11:47:09.571***
3 -	1:58.441	**(3)**	1.480	81.82	11:49:08.012
4 -	1:59.649		2.688	80.99	11:51:07.661
5 -	1:59.879		2.918	80.84	11:53:07.540

DIFF = Difference To Personal Best Lap

6 -	1:58.314	**(2)**	1.353	81.91	11:55:05.854
7 -	2:01.941		4.980	79.47	11:57:07.795

P19 28 Dominic VEASEY

LAP	LAP TIME		DIFF	MPH	TIME OF DAY
1 -	2:05.729		6.310	77.08	11:45:12.140
2 -	2:01.482		2.063	79.77	11:47:13.622
3 -	2:00.893	**(2)**	1.474	80.16	11:49:14.515
4 -	***1:59.419***	**(1)**		***81.15***	***11:51:13.934***
5 -	2:01.357		1.938	79.85	11:53:15.291
6 -	2:04.710		5.291	77.71	11:55:20.001
7 -	2:01.066	**(3)**	1.647	80.04	11:57:21.067

P20 169 Verity MILES

LAP	LAP TIME		DIFF	MPH	TIME OF DAY
1 -	2:07.813		7.106	75.82	11:45:14.224
2 -	2:00.981		0.274	80.10	11:47:15.205
3 -	***2:00.707***	**(1)**		***80.28***	***11:49:15.912***
4 -	2:00.780	**(3)**	0.073	80.23	11:51:16.692
5 -	2:02.284		1.577	79.25	11:53:18.976
6 -	2:02.333		1.626	79.22	11:55:21.309
7 -	2:00.774	**(2)**	0.067	80.24	11:57:22.083

P21 138 Adam PRICE

LAP	LAP TIME		DIFF	MPH	TIME OF DAY
1 -	2:15.621		5.577	71.45	11:45:22.032
2 -	2:11.928	**(2)**	1.884	73.45	11:47:33.960
3 -	2:13.300		3.256	72.70	11:49:47.260
4 -	2:12.980	**(3)**	2.936	72.87	11:52:00.240
5 -	2:13.578		3.534	72.55	11:54:13.818
6 -	***2:10.044***	**(1)**		***74.52***	***11:56:23.862***

P22 3 Marcus NEWALL

LAP	LAP TIME		DIFF	MPH	TIME OF DAY
1 -	2:07.559		8.865	75.97	11:45:13.970
2 -	1:59.623		0.929	81.01	11:47:13.593
3 -	1:59.495	**(3)**	0.801	81.10	11:49:13.088
4 -	1:58.784	**(2)**	0.090	81.58	11:51:11.872
5 -	***1:58.694***	**(1)**		***81.64***	***11:53:10.566***

Weather / Track : Cloudy / Dry

Oulton Park International
Circuit Length = 2.6920 miles
Start: 11:43 Flag 11:56 End: 11:57

BMCRC - MRO Championships 2014 - Rnd 4 @ Oulton Park

MRO Minitwins inc Juniors & Rookies

RACE 13 - GRID

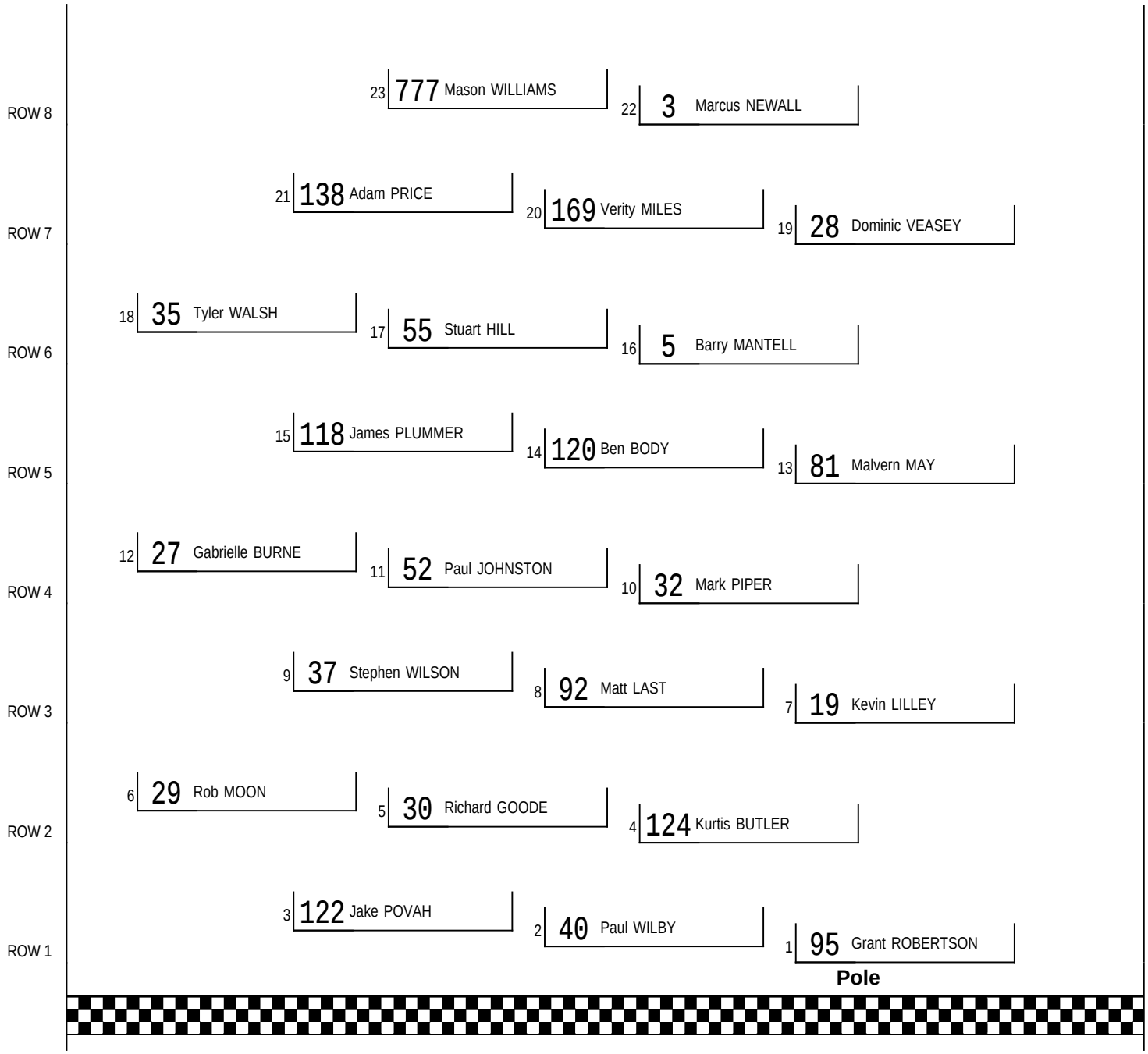

Oulton Park International
Circuit Length = 2.6920 miles

These results are provisional until the conclusion of any judicial and technical matters.

Clerk Of Course :		Timekeeper :

Results can be found at www.tsl-timing.com

Printed - 12:01 Monday, 26 May 2014

BMCRC - MRO Championships 2014 - Rnd 4 @ Oulton Park

MRO Minitwins inc Juniors & Rookies

RACE 13 - CLASSIFICATION

HOYL INSURANCE

POS	NO	CL	PIC	NAME	ENTRY	LAPS	TIME	GAP	DIFF	MPH	BEST	ON
1	**95**		1	Grant ROBERTSON	Suzuki - NP Motorcycles	**10**	18:43.723			86.24	**1:51.042**	10
2	**40**		2	Paul WILBY	Suzuki - Nutsmoto	**10**	18:43.866	**0.143**	0.143	86.23	**1:51.061**	10
3	**30**		3	Richard GOODE	Suzuki - WPS Ltd/Geoff Hand Auto	**10**	18:44.583	**0.860**	0.717	86.17	**1:51.013**	8
4	**122**		4	Jake POVAH	Suzuki - www.78plate.com	**10**	18:59.938	**16.215**	15.355	85.01	**1:52.624**	3
5	**29**		5	Rob MOON	Suzuki - SDC Performance	**10**	19:10.916	**27.193**	10.978	84.20	**1:53.804**	2
6	**92**		6	Matt LAST	Suzuki - Beck & Pollitzer/P5T	**10**	19:25.822	**42.099**	14.906	83.12	**1:54.928**	2
7	**32**	J	1	Mark PIPER	Suzuki -	**10**	19:29.399	**45.676**	3.577	82.87	**1:55.836**	3
8	**52**		7	Paul JOHNSTON	Suzuki - Epayme.co.uk	**10**	19:32.828	**49.105**	3.429	82.63	**1:55.684**	7
9	**37**		8	Stephen WILSON	Suzuki -	**10**	19:32.941	**49.218**	0.113	82.62	**1:55.599**	10
10	**35**	J	2	Tyler WALSH	Suzuki - GBR Powerlines	**10**	19:34.083	**50.360**	1.142	82.54	**1:55.293**	9
11	**120**	R	1	Ben BODY	Suzuki -	**10**	19:34.428	**50.705**	0.345	82.51	**1:54.949**	9
12	**5**		9	Barry MANTELL	Suzuki - Streets Installations	**10**	19:41.552	**57.829**	7.124	82.02	**1:56.547**	5
13	**81**		10	Malvern MAY	Suzuki -	**10**	19:42.479	**58.756**	0.927	81.95	**1:56.172**	6
14	**55**	R	2	Stuart HILL	Suzuki - Motobreak/Jap4Performance	**10**	19:43.229	**59.506**	0.750	81.90	**1:56.417**	6
15	**118**	R	3	James PLUMMER	Suzuki -	**10**	19:55.901	**1:12.178**	12.672	81.03	**1:57.709**	6
16	**19**		11	Kevin LILLEY	Suzuki - TC Repair & Supply	**10**	19:59.989	**1:16.266**	4.088	80.76	**1:56.084**	10
17	**3**	J	3	Marcus NEWALL	Suzuki -	**10**	20:07.867	**1:24.144**	7.878	80.23	**1:59.091**	4
18	**28**		12	Dominic VEASEY	Suzuki -	**10**	20:08.512	**1:24.789**	0.645	80.19	**1:59.281**	9
19	**169**		13	Verity MILES	Suzuki - The Bike Shop, Long Eaton	**10**	20:21.961	**1:38.238**	13.449	79.30	**2:00.621**	2
20	**138**	R	4	Adam PRICE	Suzuki -	**9**	19:46.655	**1 Lap**	1 Lap	73.50	**2:09.438**	7
21	**87**	R	5	Tristan REVELL	Suzuki -	**9**	20:08.003	**1 Lap**	21.348	72.20	**2:11.037**	7
					NOT CLASSIFIED							
DNF	**777**	R		Mason WILLIAMS	Suzuki -	**9**	17:37.752	**1 Lap**		82.45	**1:54.908**	7
DNF	**124**	J		Kurtis BUTLER	Suzuki - PGVM	**0**						

FASTEST LAP

30		Richard GOODE	Suzuki - WPS Ltd/Geoff Hand Auto	**8**	1:51.013	87.29 mph	140.49 kph
777	R	Mason WILLIAMS	Suzuki -	**7**	1:54.908	84.33 mph	135.73 kph
35	J	Tyler WALSH	Suzuki - GBR Powerlines	**9**	1:55.293	84.05 mph	135.27 kph

Weather / Track : Cloudy / Dry

These results are provisional until the conclusion of any judicial and technical matters.

Oulton Park International
Circuit Length = 2.6920 miles
Start: 16:16 Flag 16:34 End: 16:36

Clerk Of Course :		Timekeeper :

Results can be found at www.tsl-timing.com

Printed - 16:37 Monday, 26 May 2014

BRITISH MOTOR CYCLE RACING CLUB

TSL SPORTS TIMING TIMING SOLUTIONS LTD

MRO

BMCRC - MRO Championships 2014 - Rnd 4 @ Oulton Park

MRO Minitwins inc Juniors & Rookies

RACE 13 - LAP CHART

LAP 1			LAP 2			LAP 3			LAP 4			LAP 5		
NO	BEHIND	LAP TIME	NO	BEHIND	LAP TIME	NO	BEHIND	LAP TIME	NO	BEHIND	LAP TIME	NO	BEHIND	LAP TIME
95		1:57.136	**95**		1:52.504	**95**		1:51.856	**95**		1:51.807	**95**		1:51.625
40	0.150	1:57.286	**40**	0.275	1:52.629	**40**	0.162	1:51.743	**40**	0.106	1:51.751	**40**	0.544	1:52.063
30	0.595	1:57.731	**30**	1.312	1:53.221	**30**	2.087	1:52.631	**30**	2.497	1:52.217	**30**	2.579	1:51.707
122	1.055	1:58.191	**122**	2.070	1:53.519	**122**	2.838	1:52.624	**122**	3.738	1:52.707	**122**	4.783	1:52.670
29	2.026	1:59.162	**29**	3.326	1:53.804	**29**	5.709	1:54.239	**29**	7.931	1:54.029	**29**	10.870	1:54.564
92	3.666	2:00.802	**92**	6.090	1:54.928	**92**	9.182	1:54.948	**92**	13.003	1:55.628	**92**	16.760	1:55.382
32	3.858	2:00.994	**32**	7.821	1:56.467	**32**	11.801	1:55.836	**32**	16.303	1:56.309	**32**	21.796	1:57.118
19	5.465	2:02.601	**19**	11.327	1:58.366	**19**	17.140	1:57.669	**19**	22.530	1:57.197	**19**	27.573	1:56.668
37	5.612	2:02.748	**37**	11.439	1:58.331	**37**	17.267	1:57.684	**37**	22.857	1:57.397	**52**	27.759	1:56.330
52	6.013	2:03.149	**52**	11.813	1:58.304	**52**	17.442	1:57.485	**52**	23.054	1:57.419	**37**	28.061	1:56.829
5	6.199	2:03.335	**5**	11.992	1:58.297	**5**	17.840	1:57.704	**5**	23.518	1:57.485	**5**	28.440	1:56.547
120	6.792	2:03.928	**120**	12.203	1:57.915	**120**	18.131	1:57.784	**120**	23.816	1:57.492	**120**	29.279	1:57.088
81	7.908	2:05.044	**81**	13.054	1:57.650	**777**	18.691	1:57.157	**777**	24.073	1:57.189	**777**	29.475	1:57.027
35	8.066	2:05.202	**777**	13.390	1:57.548	**55**	19.595	1:57.040	**35**	24.638	1:56.464	**35**	29.690	1:56.677
777	8.346	2:05.482	**35**	14.234	1:58.672	**81**	19.801	1:58.603	**55**	24.859	1:57.071	**55**	31.090	1:57.856
55	8.779	2:05.915	**55**	14.411	1:58.136	**35**	19.981	1:57.603	**81**	25.310	1:57.316	**81**	31.615	1:57.930
3	9.700	2:06.836	**3**	17.327	2:00.131	**28**	26.345	2:00.283	**118**	32.808	1:58.240	**118**	39.188	1:58.005
28	10.946	2:08.082	**28**	17.918	1:59.476	**118**	26.375	1:58.928	**3**	34.029	1:59.091	**3**	42.143	1:59.739
169	12.716	2:09.852	**118**	19.303	1:58.845	**3**	26.745	2:01.274	**28**	34.725	2:00.187	**28**	42.854	1:59.754
118	12.962	2:10.098	**169**	20.833	2:00.621	**169**	30.328	2:01.351	**169**	39.432	2:00.911	**169**	48.706	2:00.899
138	17.651	2:14.787	**138**	36.736	2:11.589	**138**	58.112	2:13.232	**138**	1:18.551	2:12.246	**138**	1:38.288	2:11.362
87	25.644	2:22.780	**87**	49.243	2:16.103	**87**	1:12.853	2:15.466	**87**	1:34.198	2:13.152			

Weather / Track : Cloudy / Dry

Oulton Park International
Circuit Length = 2.6920 miles
Start: 16:16 Flag 16:34 End: 16:36

BMCRC - MRO Championships 2014 - Rnd 4 @ Oulton Park

MRO Minitwins inc Juniors & Rookies

RACE 13 - LAP CHART

LAP 6		
NO	BEHIND	LAP TIME
95		1:51.801
40	0.376	1:51.633
30	1.848	1:51.070
87	1 Lap	2:12.927
122	6.683	1:53.701
29	13.218	1:54.149
92	21.530	1:56.571
32	26.702	1:56.707
19	32.047	1:56.275
52	32.104	1:56.146
37	32.465	1:56.205
777	33.826	1:56.152
5	33.927	1:57.288
120	34.484	1:57.006
35	34.698	1:56.809
55	35.706	1:56.417
81	35.986	1:56.172
118	45.096	1:57.709
3	49.730	1:59.388
28	50.590	1:59.537
169	57.538	2:00.633

LAP 7		
NO	BEHIND	LAP TIME
95		1:52.556
40	0.272	1:52.452
30	1.199	1:51.907
138	1 Lap	2:12.182
122	8.854	1:54.727
29	15.549	1:54.887
87	1 Lap	2:11.114
92	25.290	1:56.316
32	30.460	1:56.314
52	35.232	1:55.684
37	35.867	1:55.958
777	36.178	1:54.908
35	38.290	1:56.148
5	38.354	1:56.983
120	38.746	1:56.818
55	39.605	1:56.455
81	40.353	1:56.923
118	50.552	1:58.012
3	57.421	2:00.247
28	58.045	2:00.011
19	59.955	2:20.464
169	1:06.196	2:01.214

LAP 8		
NO	BEHIND	LAP TIME
95		1:51.784
40	0.167	1:51.679
30	0.428	1:51.013
122	10.691	1:53.621
29	19.190	1:55.425
138	1 Lap	2:09.438
92	30.628	1:57.122
32	34.984	1:56.308
52	40.106	1:56.658
37	40.335	1:56.252
777	40.980	1:56.586
87	1 Lap	2:11.037
35	42.149	1:55.643
120	42.984	1:56.022
5	44.094	1:57.524
81	45.094	1:56.525
55	45.845	1:58.024
118	57.721	1:58.953
3	1:05.267	1:59.630
19	1:06.038	1:57.867
28	1:06.695	2:00.434
169	1:16.310	2:01.898

LAP 9		
NO	BEHIND	LAP TIME
95		1:51.612
40	0.124	1:51.569
30	0.440	1:51.624
122	12.469	1:53.390
29	23.408	1:55.830
92	35.814	1:56.798
32	40.042	1:56.670
138	1 Lap	2:09.998
52	44.426	1:55.932
37	44.661	1:55.938
777	45.071	1:55.703
35	45.830	1:55.293
120	46.321	1:54.949
5	50.807	1:58.325
55	51.349	1:57.116
81	51.525	1:58.043
87	1 Lap	2:11.482
118	1:04.407	1:58.298
19	1:11.224	1:56.798
3	1:13.216	1:59.561
28	1:14.364	1:59.281
169	1:26.490	2:01.792

LAP 10		
NO	BEHIND	LAP TIME
95		1:51.042
40	0.143	1:51.061
30	0.860	1:51.462
122	16.215	1:54.788
29	27.193	1:54.827
92	42.099	1:57.327
32	45.676	1:56.676
52	49.105	1:55.721
37	49.218	1:55.599
35	50.360	1:55.572
120	50.705	1:55.426
5	57.829	1:58.064
81	58.756	1:58.273
55	59.506	1:59.199
138	1 Lap	2:11.821
118	1:12.178	1:58.813
19	1:16.266	1:56.084
3	1:24.144	2:01.970
87	1 Lap	2:13.942
28	1:24.789	2:01.467
169	1:38.238	2:02.790

Weather / Track : Cloudy / Dry

Oulton Park International
Circuit Length = 2.6920 miles
Start: 16:16 Flag 16:34 End: 16:36

BMCRC - MRO Championships 2014 - Rnd 4 @ Oulton Park

MRO Minitwins inc Juniors & Rookies

RACE 13 - LAP ANALYSIS

DIFF = Difference To Personal Best Lap

P1 95 Grant ROBERTSON

LAP	LAP TIME		DIFF	MPH	TIME OF DAY
1 -	1:57.136		6.094	82.73	16:18:00.892
2 -	1:52.504		1.462	86.14	16:19:53.396
3 -	1:51.856		0.814	86.64	16:21:45.252
4 -	1:51.807		0.765	86.67	16:23:37.059
5 -	1:51.625	(3)	0.583	86.82	16:25:28.684
6 -	1:51.801		0.759	86.68	16:27:20.485
7 -	1:52.556		1.514	86.10	16:29:13.041
8 -	1:51.784		0.742	86.69	16:31:04.825
9 -	1:51.612	(2)	0.570	86.83	16:32:56.437
10 -	***1:51.042***	**(1)**		***87.27***	***16:34:47.479***

P2 40 Paul WILBY

LAP	LAP TIME		DIFF	MPH	TIME OF DAY
1 -	1:57.286		6.225	82.62	16:18:01.042
2 -	1:52.629		1.568	86.04	16:19:53.671
3 -	1:51.743		0.682	86.72	16:21:45.414
4 -	1:51.751		0.690	86.72	16:23:37.165
5 -	1:52.063		1.002	86.48	16:25:29.228
6 -	1:51.633	(3)	0.572	86.81	16:27:20.861
7 -	1:52.452		1.391	86.18	16:29:13.313
8 -	1:51.679		0.618	86.77	16:31:04.992
9 -	1:51.569	(2)	0.508	86.86	16:32:56.561
10 -	***1:51.061***	**(1)**		***87.26***	***16:34:47.622***

P3 30 Richard GOODE

LAP	LAP TIME		DIFF	MPH	TIME OF DAY
1 -	1:57.731		6.718	82.31	16:18:01.487
2 -	1:53.221		2.208	85.59	16:19:54.708
3 -	1:52.631		1.618	86.04	16:21:47.339
4 -	1:52.217		1.204	86.36	16:23:39.556
5 -	1:51.707		0.694	86.75	16:25:31.263
6 -	1:51.070	(2)	0.057	87.25	16:27:22.333
7 -	1:51.907		0.894	86.60	16:29:14.240
8 -	***1:51.013***	**(1)**		***87.29***	***16:31:05.253***
9 -	1:51.624		0.611	86.82	16:32:56.877
10 -	1:51.462	(3)	0.449	86.94	16:34:48.339

P4 122 Jake POVAH

LAP	LAP TIME		DIFF	MPH	TIME OF DAY
1 -	1:58.191		5.567	81.99	16:18:01.947
2 -	1:53.519		0.895	85.37	16:19:55.466
3 -	***1:52.624***	**(1)**		***86.05***	***16:21:48.090***
4 -	1:52.707	(3)	0.083	85.98	16:23:40.797
5 -	1:52.670	(2)	0.046	86.01	16:25:33.467
6 -	1:53.701		1.077	85.23	16:27:27.168
7 -	1:54.727		2.103	84.47	16:29:21.895
8 -	1:53.621		0.997	85.29	16:31:15.516
9 -	1:53.390		0.766	85.46	16:33:08.906
10 -	1:54.788		2.164	84.42	16:35:03.694

P5 29 Rob MOON

LAP	LAP TIME		DIFF	MPH	TIME OF DAY
1 -	1:59.162		5.358	81.32	16:18:02.918
2 -	***1:53.804***	**(1)**		***85.15***	***16:19:56.722***
3 -	1:54.239		0.435	84.83	16:21:50.961
4 -	1:54.029	(2)	0.225	84.98	16:23:44.990
5 -	1:54.564		0.760	84.59	16:25:39.554
6 -	1:54.149	(3)	0.345	84.90	16:27:33.703

DIFF = Difference To Personal Best Lap

7 -	1:54.887	1.083	84.35	16:29:28.590
8 -	1:55.425	1.621	83.96	16:31:24.015
9 -	1:55.830	2.026	83.66	16:33:19.845
10 -	1:54.827	1.023	84.39	16:35:14.672

P6 92 Matt LAST

LAP	LAP TIME		DIFF	MPH	TIME OF DAY
1 -	2:00.802		5.874	80.22	16:18:04.558
2 -	***1:54.928***	**(1)**		***84.32***	***16:19:59.486***
3 -	1:54.948	(2)	0.020	84.31	16:21:54.434
4 -	1:55.628		0.700	83.81	16:23:50.062
5 -	1:55.382	(3)	0.454	83.99	16:25:45.444
6 -	1:56.571		1.643	83.13	16:27:42.015
7 -	1:56.316		1.388	83.31	16:29:38.331
8 -	1:57.122		2.194	82.74	16:31:35.453
9 -	1:56.798		1.870	82.97	16:33:32.251
10 -	1:57.327		2.399	82.60	16:35:29.578

P7 32 Mark PIPER

LAP	LAP TIME		DIFF	MPH	TIME OF DAY
1 -	2:00.994		5.158	80.09	16:18:04.750
2 -	1:56.467		0.631	83.21	16:20:01.217
3 -	***1:55.836***	**(1)**		***83.66***	***16:21:57.053***
4 -	1:56.309	(3)	0.473	83.32	16:23:53.362
5 -	1:57.118		1.282	82.74	16:25:50.480
6 -	1:56.707		0.871	83.03	16:27:47.187
7 -	1:56.314		0.478	83.32	16:29:43.501
8 -	1:56.308	(2)	0.472	83.32	16:31:39.809
9 -	1:56.670		0.834	83.06	16:33:36.479
10 -	1:56.676		0.840	83.06	16:35:33.155

P8 52 Paul JOHNSTON

LAP	LAP TIME		DIFF	MPH	TIME OF DAY
1 -	2:03.149		7.465	78.69	16:18:06.905
2 -	1:58.304		2.620	81.91	16:20:05.209
3 -	1:57.485		1.801	82.48	16:22:02.694
4 -	1:57.419		1.735	82.53	16:24:00.113
5 -	1:56.330		0.646	83.30	16:25:56.443
6 -	1:56.146		0.462	83.44	16:27:52.589
7 -	***1:55.684***	**(1)**		***83.77***	***16:29:48.273***
8 -	1:56.658		0.974	83.07	16:31:44.931
9 -	1:55.932	(3)	0.248	83.59	16:33:40.863
10 -	1:55.721	(2)	0.037	83.74	16:35:36.584

P9 37 Stephen WILSON

LAP	LAP TIME		DIFF	MPH	TIME OF DAY
1 -	2:02.748		7.149	78.95	16:18:06.504
2 -	1:58.331		2.732	81.89	16:20:04.835
3 -	1:57.684		2.085	82.35	16:22:02.519
4 -	1:57.397		1.798	82.55	16:23:59.916
5 -	1:56.829		1.230	82.95	16:25:56.745
6 -	1:56.205		0.606	83.39	16:27:52.950
7 -	1:55.958	(3)	0.359	83.57	16:29:48.908
8 -	1:56.252		0.653	83.36	16:31:45.160
9 -	1:55.938	(2)	0.339	83.59	16:33:41.098
10 -	***1:55.599***	**(1)**		***83.83***	***16:35:36.697***

P10 35 Tyler WALSH

LAP	LAP TIME		DIFF	MPH	TIME OF DAY
1 -	2:05.202		9.909	77.40	16:18:08.958

Weather / Track : Cloudy / Dry

Oulton Park International
Circuit Length = 2.6920 miles
Start: 16:16 Flag 16:34 End: 16:36

BMCRC - MRO Championships 2014 - Rnd 4 @ Oulton Park

MRO Minitwins inc Juniors & Rookies

RACE 13 - LAP ANALYSIS

DIFF = Difference To Personal Best Lap

2 -	1:58.672		3.379	81.66	16:20:07.630
3 -	1:57.603		2.310	82.40	16:22:05.233
4 -	1:56.464		1.171	83.21	16:24:01.697
5 -	1:56.677		1.384	83.06	16:25:58.374
6 -	1:56.809		1.516	82.96	16:27:55.183
7 -	1:56.148		0.855	83.43	16:29:51.331
8 -	1:55.643	**(3)**	0.350	83.80	16:31:46.974
9 -	***1:55.293***	**(1)**		***84.05***	***16:33:42.267***
10 -	1:55.572	**(2)**	0.279	83.85	16:35:37.839

P11 120 Ben BODY

LAP	LAP TIME		DIFF	MPH	TIME OF DAY
1 -	2:03.928		8.979	78.20	16:18:07.684
2 -	1:57.915		2.966	82.18	16:20:05.599
3 -	1:57.784		2.835	82.28	16:22:03.383
4 -	1:57.492		2.543	82.48	16:24:00.875
5 -	1:57.088		2.139	82.76	16:25:57.963
6 -	1:57.006		2.057	82.82	16:27:54.969
7 -	1:56.818		1.869	82.96	16:29:51.787
8 -	1:56.022	**(3)**	1.073	83.52	16:31:47.809
9 -	***1:54.949***	**(1)**		***84.30***	***16:33:42.758***
10 -	1:55.426	**(2)**	0.477	83.96	16:35:38.184

P12 5 Barry MANTELL

LAP	LAP TIME		DIFF	MPH	TIME OF DAY
1 -	2:03.335		6.788	78.57	16:18:07.091
2 -	1:58.297		1.750	81.92	16:20:05.388
3 -	1:57.704		1.157	82.33	16:22:03.092
4 -	1:57.485		0.938	82.48	16:24:00.577
5 -	***1:56.547***	**(1)**		***83.15***	***16:25:57.124***
6 -	1:57.288	**(3)**	0.741	82.62	16:27:54.412
7 -	1:56.983	**(2)**	0.436	82.84	16:29:51.395
8 -	1:57.524		0.977	82.46	16:31:48.919
9 -	1:58.325		1.778	81.90	16:33:47.244
10 -	1:58.064		1.517	82.08	16:35:45.308

P13 81 Malvern MAY

LAP	LAP TIME		DIFF	MPH	TIME OF DAY
1 -	2:05.044		8.872	77.50	16:18:08.800
2 -	1:57.650		1.478	82.37	16:20:06.450
3 -	1:58.603		2.431	81.71	16:22:05.053
4 -	1:57.316		1.144	82.60	16:24:02.369
5 -	1:57.930		1.758	82.17	16:26:00.299
6 -	***1:56.172***	**(1)**		***83.42***	***16:27:56.471***
7 -	1:56.923	**(3)**	0.751	82.88	16:29:53.394
8 -	1:56.525	**(2)**	0.353	83.16	16:31:49.919
9 -	1:58.043		1.871	82.09	16:33:47.962
10 -	1:58.273		2.101	81.94	16:35:46.235

P14 55 Stuart HILL

LAP	LAP TIME		DIFF	MPH	TIME OF DAY
1 -	2:05.915		9.498	76.96	16:18:09.671
2 -	1:58.136		1.719	82.03	16:20:07.807
3 -	1:57.040	**(3)**	0.623	82.80	16:22:04.847
4 -	1:57.071		0.654	82.78	16:24:01.918
5 -	1:57.856		1.439	82.23	16:25:59.774
6 -	***1:56.417***	**(1)**		***83.24***	***16:27:56.191***
7 -	1:56.455	**(2)**	0.038	83.21	16:29:52.646
8 -	1:58.024		1.607	82.11	16:31:50.670
9 -	1:57.116		0.699	82.74	16:33:47.786
10 -	1:59.199		2.782	81.30	16:35:46.985

DIFF = Difference To Personal Best Lap

P15 118 James PLUMMER

LAP	LAP TIME		DIFF	MPH	TIME OF DAY
1 -	2:10.098		12.389	74.49	16:18:13.854
2 -	1:58.845		1.136	81.54	16:20:12.699
3 -	1:58.928		1.219	81.48	16:22:11.627
4 -	1:58.240		0.531	81.96	16:24:09.867
5 -	1:58.005	**(2)**	0.296	82.12	16:26:07.872
6 -	***1:57.709***	**(1)**		***82.33***	***16:28:05.581***
7 -	1:58.012	**(3)**	0.303	82.12	16:30:03.593
8 -	1:58.953		1.244	81.47	16:32:02.546
9 -	1:58.298		0.589	81.92	16:34:00.844
10 -	1:58.813		1.104	81.56	16:35:59.657

P16 19 Kevin LILLEY

LAP	LAP TIME		DIFF	MPH	TIME OF DAY
1 -	2:02.601		6.517	79.04	16:18:06.357
2 -	1:58.366		2.282	81.87	16:20:04.723
3 -	1:57.669		1.585	82.36	16:22:02.392
4 -	1:57.197		1.113	82.69	16:23:59.589
5 -	1:56.668	**(3)**	0.584	83.06	16:25:56.257
6 -	1:56.275	**(2)**	0.191	83.34	16:27:52.532
7 -	2:20.464		24.380	68.99	16:30:12.996
8 -	1:57.867		1.783	82.22	16:32:10.863
9 -	1:56.798		0.714	82.97	16:34:07.661
10 -	***1:56.084***	**(1)**		***83.48***	***16:36:03.745***

P17 3 Marcus NEWALL

LAP	LAP TIME		DIFF	MPH	TIME OF DAY
1 -	2:06.836		7.745	76.40	16:18:10.592
2 -	2:00.131		1.040	80.67	16:20:10.723
3 -	2:01.274		2.183	79.91	16:22:11.997
4 -	***1:59.091***	**(1)**		***81.37***	***16:24:11.088***
5 -	1:59.739		0.648	80.93	16:26:10.827
6 -	1:59.388	**(2)**	0.297	81.17	16:28:10.215
7 -	2:00.247		1.156	80.59	16:30:10.462
8 -	1:59.630		0.539	81.01	16:32:10.092
9 -	1:59.561	**(3)**	0.470	81.05	16:34:09.653
10 -	2:01.970		2.879	79.45	16:36:11.623

P18 28 Dominic VEASEY

LAP	LAP TIME		DIFF	MPH	TIME OF DAY
1 -	2:08.082		8.801	75.66	16:18:11.838
2 -	1:59.476	**(2)**	0.195	81.11	16:20:11.314
3 -	2:00.283		1.002	80.57	16:22:11.597
4 -	2:00.187		0.906	80.63	16:24:11.784
5 -	1:59.754		0.473	80.92	16:26:11.538
6 -	1:59.537	**(3)**	0.256	81.07	16:28:11.075
7 -	2:00.011		0.730	80.75	16:30:11.086
8 -	2:00.434		1.153	80.46	16:32:11.520
9 -	***1:59.281***	**(1)**		***81.24***	***16:34:10.801***
10 -	2:01.467		2.186	79.78	16:36:12.268

P19 169 Verity MILES

LAP	LAP TIME		DIFF	MPH	TIME OF DAY
1 -	2:09.852		9.231	74.63	16:18:13.608
2 -	***2:00.621***	**(1)**		***80.34***	***16:20:14.229***
3 -	2:01.351		0.730	79.86	16:22:15.580
4 -	2:00.911		0.290	80.15	16:24:16.491
5 -	2:00.899	**(3)**	0.278	80.16	16:26:17.390

Weather / Track : Cloudy / Dry

Oulton Park International
Circuit Length = 2.6920 miles
Start: 16:16 Flag 16:34 End: 16:36

BMCRC - MRO Championships 2014 - Rnd 4 @ Oulton Park

MRO Minitwins inc Juniors & Rookies

RACE 13 - LAP ANALYSIS

DIFF = Difference To Personal Best Lap

6 -	2:00.633	**(2)**	0.012	80.33	16:28:18.023
7 -	2:01.214		0.593	79.95	16:30:19.237
8 -	2:01.898		1.277	79.50	16:32:21.135
9 -	2:01.792		1.171	79.57	16:34:22.927
10 -	2:02.790		2.169	78.92	16:36:25.717

P20 138 Adam PRICE

LAP	LAP TIME		DIFF	MPH	TIME OF DAY
1 -	2:14.787		5.349	71.90	16:18:18.543
2 -	2:11.589		2.151	73.64	16:20:30.132
3 -	2:13.232		3.794	72.74	16:22:43.364
4 -	2:12.246		2.808	73.28	16:24:55.610
5 -	2:11.362	**(3)**	1.924	73.77	16:27:06.972
6 -	2:12.182		2.744	73.31	16:29:19.154
7 -	***2:09.438***	**(1)**		***74.87***	***16:31:28.592***
8 -	2:09.998	**(2)**	0.560	74.54	16:33:38.590
9 -	2:11.821		2.383	73.51	16:35:50.411

P21 87 Tristan REVELL

LAP	LAP TIME		DIFF	MPH	TIME OF DAY
1 -	2:22.780		11.743	67.87	16:18:26.536
2 -	2:16.103		5.066	71.20	16:20:42.639
3 -	2:15.466		4.429	71.54	16:22:58.105
4 -	2:13.152		2.115	72.78	16:25:11.257
5 -	2:12.927		1.890	72.90	16:27:24.184
6 -	2:11.114	**(2)**	0.077	73.91	16:29:35.298
7 -	***2:11.037***	**(1)**		***73.95***	***16:31:46.335***
8 -	2:11.482	**(3)**	0.445	73.70	16:33:57.817
9 -	2:13.942		2.905	72.35	16:36:11.759

P22 777 Mason WILLIAMS

LAP	LAP TIME		DIFF	MPH	TIME OF DAY
1 -	2:05.482		10.574	77.23	16:18:09.238
2 -	1:57.548		2.640	82.44	16:20:06.786
3 -	1:57.157		2.249	82.72	16:22:03.943
4 -	1:57.189		2.281	82.69	16:24:01.132
5 -	1:57.027		2.119	82.81	16:25:58.159
6 -	1:56.152	**(3)**	1.244	83.43	16:27:54.311
7 -	***1:54.908***	**(1)**		***84.33***	***16:29:49.219***
8 -	1:56.586		1.678	83.12	16:31:45.805
9 -	1:55.703	**(2)**	0.795	83.76	16:33:41.508

Weather / Track : Cloudy / Dry

Oulton Park International
Circuit Length = 2.6920 miles
Start: 16:16 Flag 16:34 End: 16:36

Kawasaki

DFDS SEAWAYS

National Junior Cup & Senior 300 Series & Yamaha Past Masters

Oulton Park International

24th & 26th May 2014

TSL SPORTS TIMING TIMING SOLUTIONS LTD

Results Provided by Timing Solutions Ltd
www.tsl-timing.com

BMCRC - MRO Championships 2014 - Rnd 4 @ Oulton Park

DFDS Seaways Yamaha Past Masters

QUALIFYING - CLASSIFICATION

POS	NO	CL	PIC	NAME	ENTRY	TIME	ON	LAPS	GAP	DIFF	MPH
1	**6**		1	**Matt BARBER**	Yamaha -	**2:02.991**	7	7			78.79
2	**26**		2	**Simon BRABY**	Yamaha -	**2:03.767**	7	7	**0.776**	0.776	78.30
3	**91**		3	**Andy WHEELER**	Yamaha -	**2:04.952**	4	6	**1.961**	1.185	77.56
4	**50**		4	**Graham HIGLETT**	Yamaha - Face to Face Finance	**2:05.044**	7	7	**2.053**	0.092	77.50
5	**7**		5	**Pete FISHWICK**	Yamaha -	**2:05.720**	4	5	**2.729**	0.676	77.08
6	**61**	C	1	**James SHARPE**	Yamaha - Barnack Group	**2:07.988**	6	6	**4.997**	2.268	75.72
7	**33**	R	1	**Sacha GYTE**	Yamaha -	**2:08.080**	5	7	**5.089**	0.092	75.66
8	**88**	R	2	**Michael STANLEY**	Yamaha -	**2:08.977**	7	7	**5.986**	0.897	75.13
9	**147**		6	**Derek SKINNER**	Yamaha -	**2:09.372**	5	6	**6.381**	0.395	74.91
10	**74**	C	2	**Paul WHITBY**	Yamaha -	**2:09.464**	6	6	**6.473**	0.092	74.85
11	**4**	C	3	**Trevor SHARPE**	Yamaha - Barnack Group	**2:09.940**	6	6	**6.949**	0.476	74.58
12	**52**	R	3	**Tim HALL**	Yamaha -	**2:10.773**	6	6	**7.782**	0.833	74.10
13	**38**		7	**Michael WAKE**	Yamaha - Tony's Big Bikes	**2:11.252**	5	6	**8.261**	0.479	73.83
14	**101**		8	**Andy DAVIES**	Yamaha - Gibson	**2:11.846**	3	4	**8.855**	0.594	73.50
15	**41**	C	4	**Paul BOWLING**	Yamaha - Icewatch	**2:14.139**	4	6	**11.148**	2.293	72.24
16	**68**	C	5	**Kevin MARSHALL**	Yamaha -	**2:16.026**	6	6	**13.035**	1.887	71.24
17	**24**		9	**Nick KENNETT**	Yamaha -	**2:16.498**	6	6	**13.507**	0.472	70.99
18	**36**		10	**Paul DAVIES**	Yamaha - KDS	**2:18.421**	3	3	**15.430**	1.923	70.01
19	**90**	C	6	**Mark ELLERAY**	Yamaha - Abbot Solutions	**2:26.093**	3	4	**23.102**	7.672	66.33
20	**59**		11	**Neil HESMAN**	Yamaha - Farkham Hall Racing	**2:31.494**	5	6	**28.503**	5.401	63.97

Weather / Track : Cloudy / Drying

These results are provisional until the conclusion of any judicial and technical matters.

Oulton Park International
Circuit Length = 2.6920 miles
Start: 09:26 Flag 09:40 End: 09:43

Clerk Of Course :		Timekeeper :

Results can be found at www.tsl-timing.com

Printed - 09:45 Saturday, 24 May 2014

BMCRC - MRO Championships 2014 - Rnd 4 @ Oulton Park

Kawasaki

National Junior Cup/Senior 300 Series

QUALIFYING - CLASSIFICATION

POS	NO	CL	PIC	NAME	ENTRY	TIME	ON	LAPS	GAP	DIFF	MPH
1	**46**	J	1	**Harry ROWLINGS**	Kawasaki - Mum & Dad	**2:07.336**	4	7			76.10
2	**111**	J	2	**Ryan FOLKES**	Kawasaki -	**2:09.130**	4	6	**1.794**	1.794	75.05
3	**20**	J	3	**Joel MARKLUND**	Kawasaki -	**2:09.605**	7	7	**2.269**	0.475	74.77
4	**58**	S	1	**Chris ROSE**	Kawasaki - Rose MOT Centre	**2:10.250**	5	6	**2.914**	0.645	74.40
5	**18**	J	4	**Alex MURLEY**	Kawasaki - Redfern Stevens Ltd	**2:11.254**	5	6	**3.918**	1.004	73.83
6	**39**	J	5	**Luke O'HIGGINS**	Kawasaki -	**2:11.593**	6	6	**4.257**	0.339	73.64
7	**97**	J	6	**Reece GUYETT**	Kawasaki - Rose MOT Centre	**2:16.704**	3	6	**9.368**	5.111	70.89
8	**32**	J	7	**Mark PIPER**	Kawasaki -	**2:18.936**	2	3	**11.600**	2.232	69.75
9	**77**	S	2	**Steve JORDAN**	Kawasaki - Steve Jordan/Bernard Elliott	**2:19.190**	5	5	**11.854**	0.254	69.62
10	**70**	S	3	**Cameron JENNER**	Kawasaki - Audio Energy	**2:31.856**	5	6	**24.520**	12.666	63.81
11	**113**	J	8	**Dean BRADLEY**	Kawasaki -	**2:33.606**	4	6	**26.270**	1.750	63.09

Weather / Track : Cloudy / Drying

These results are provisional until the conclusion of any judicial and technical matters.

Oulton Park International
Circuit Length = 2.6920 miles
Start: 09:26 Flag 09:40 End: 09:43

Clerk Of Course :		Timekeeper :

Results can be found at www.tsl-timing.com

Printed - 09:44 Saturday, 24 May 2014

TSL SPORTS TIMING
TIMING SOLUTIONS LTD

MRO

BMCRC - MRO Championships 2014 - Rnd 4 @ Oulton Park

DFDS Seaways Yamaha Past Masters & National Junior Cup/Senior 300 Series

QUALIFYING - LAP ANALYSIS

DIFF = Difference To Personal Best Lap

P1 6 Matt BARBER

LAP	LAP TIME		DIFF	MPH	TIME OF DAY
1 -	2:24.301		21.310	67.16	09:29:01.621
2 -	2:13.103		10.112	72.81	09:31:14.724
3 -	2:10.324		7.333	74.36	09:33:25.048
4 -	2:07.256		4.265	76.15	09:35:32.304
5 -	2:05.744	(3)	2.753	77.07	09:37:38.048
6 -	2:05.302	(2)	2.311	77.34	09:39:43.350
7 -	***2:02.991***	**(1)**		***78.79***	***09:41:46.341***

P2 26 Simon BRABY

LAP	LAP TIME		DIFF	MPH	TIME OF DAY
1 -	2:30.082		26.315	64.57	09:29:22.252
2 -	2:12.022		8.255	73.40	09:31:34.274
3 -	2:09.604		5.837	74.77	09:33:43.878
4 -	2:09.618		5.851	74.76	09:35:53.496
5 -	2:07.262	(3)	3.495	76.15	09:38:00.758
6 -	2:04.762	(2)	0.995	77.67	09:40:05.520
7 -	***2:03.767***	**(1)**		***78.30***	***09:42:09.287***

P3 91 Andy WHEELER

LAP	LAP TIME		DIFF	MPH	TIME OF DAY
1 -	2:23.854		18.902	67.36	09:29:02.421
2 -	2:07.809	(3)	2.857	75.82	09:31:10.230
3 -	2:06.488	(2)	1.536	76.61	09:33:16.718
4 -	***2:04.952***	**(1)**		***77.56***	***09:35:21.670***
5 -	2:08.387		3.435	75.48	09:37:30.057
6 -	2:15.271	**P**	10.319	71.64	09:39:45.328

P4 50 Graham HIGLETT

LAP	LAP TIME		DIFF	MPH	TIME OF DAY
1 -	2:32.402		27.358	63.59	09:29:22.585
2 -	2:15.365		10.321	71.59	09:31:37.950
3 -	2:10.929		5.885	74.01	09:33:48.879
4 -	2:06.301		1.257	76.73	09:35:55.180
5 -	2:05.861	(3)	0.817	77.00	09:38:01.041
6 -	2:05.193	(2)	0.149	77.41	09:40:06.234
7 -	***2:05.044***	**(1)**		***77.50***	***09:42:11.278***

P5 7 Pete FISHWICK

LAP	LAP TIME		DIFF	MPH	TIME OF DAY
1 -	2:19.079		13.359	69.68	09:28:56.747
2 -	2:08.700	(3)	2.980	75.30	09:31:05.447
3 -	2:08.583	(2)	2.863	75.37	09:33:14.030
4 -	***2:05.720***	**(1)**		***77.08***	***09:35:19.750***
5 -	2:11.076	**P**	5.356	73.93	09:37:30.826

P6 46 Harry ROWLINGS

LAP	LAP TIME		DIFF	MPH	TIME OF DAY
1 -	2:20.320		12.984	69.06	09:28:55.231
2 -	2:10.868		3.532	74.05	09:31:06.099
3 -	2:09.041		1.705	75.10	09:33:15.140
4 -	***2:07.336***	**(1)**		***76.10***	***09:35:22.476***
5 -	2:07.829	(2)	0.493	75.81	09:37:30.305
6 -	2:09.079		1.743	75.08	09:39:39.384
7 -	2:08.909	(3)	1.573	75.17	09:41:48.293

DIFF = Difference To Personal Best Lap

P7 61 James SHARPE

LAP	LAP TIME		DIFF	MPH	TIME OF DAY
1 -	2:26.642		18.654	66.08	09:29:29.196
2 -	2:19.093		11.105	69.67	09:31:48.289
3 -	2:15.226		7.238	71.66	09:34:03.515
4 -	2:10.164	(3)	2.176	74.45	09:36:13.679
5 -	2:09.768	(2)	1.780	74.68	09:38:23.447
6 -	***2:07.988***	**(1)**		***75.72***	***09:40:31.435***

P8 33 Sacha GYTE

LAP	LAP TIME		DIFF	MPH	TIME OF DAY
1 -	2:30.433		22.353	64.42	09:29:21.150
2 -	2:14.087		6.007	72.27	09:31:35.237
3 -	2:11.859		3.779	73.49	09:33:47.096
4 -	2:11.724	(3)	3.644	73.57	09:35:58.820
5 -	***2:08.080***	**(1)**		***75.66***	***09:38:06.900***
6 -	2:09.350	(2)	1.270	74.92	09:40:16.250
7 -	2:12.068		3.988	73.38	09:42:28.318

P9 88 Michael STANLEY

LAP	LAP TIME		DIFF	MPH	TIME OF DAY
1 -	2:30.613		21.636	64.34	09:29:20.980
2 -	2:16.496		7.519	71.00	09:31:37.476
3 -	2:12.663		3.686	73.05	09:33:50.139
4 -	2:11.023		2.046	73.96	09:36:01.162
5 -	2:10.513	(3)	1.536	74.25	09:38:11.675
6 -	2:09.212	(2)	0.235	75.00	09:40:20.887
7 -	***2:08.977***	**(1)**		***75.13***	***09:42:29.864***

P10 111 Ryan FOLKES

LAP	LAP TIME		DIFF	MPH	TIME OF DAY
1 -	2:24.614		15.484	67.01	09:29:31.613
2 -	2:14.615		5.485	71.99	09:31:46.228
3 -	2:11.167	(3)	2.037	73.88	09:33:57.395
4 -	***2:09.130***	**(1)**		***75.05***	***09:36:06.525***
5 -	2:12.074		2.944	73.37	09:38:18.599
6 -	2:10.272	(2)	1.142	74.39	09:40:28.871

P11 147 Derek SKINNER

LAP	LAP TIME		DIFF	MPH	TIME OF DAY
1 -	2:35.435		26.063	62.34	09:29:40.028
2 -	2:19.424		10.052	69.50	09:31:59.452
3 -	2:17.545		8.173	70.45	09:34:16.997
4 -	2:14.738	(3)	5.366	71.92	09:36:31.735
5 -	***2:09.372***	**(1)**		***74.91***	***09:38:41.107***
6 -	2:13.383	(2)	4.011	72.65	09:40:54.490

P12 74 Paul WHITBY

LAP	LAP TIME		DIFF	MPH	TIME OF DAY
1 -	2:34.272		24.808	62.81	09:29:23.870
2 -	2:21.818		12.354	68.33	09:31:45.688
3 -	2:14.638		5.174	71.98	09:34:00.326
4 -	2:11.063	(3)	1.599	73.94	09:36:11.389
5 -	2:09.501	(2)	0.037	74.83	09:38:20.890
6 -	***2:09.464***	**(1)**		***74.85***	***09:40:30.354***

P13 20 Joel MARKLUND

LAP	LAP TIME	DIFF	MPH	TIME OF DAY

Weather / Track : Cloudy / Drying

Oulton Park International
Circuit Length = 2.6920 miles
Start: 09:26 Flag 09:40 End: 09:43

BMCRC - MRO Championships 2014 - Rnd 4 @ Oulton Park

DFDS Seaways Yamaha Past Masters & National Junior Cup/Senior 300 Series

QUALIFYING - LAP ANALYSIS

DIFF = Difference To Personal Best Lap

1 -	2:33.390	23.785	63.18	09:29:11.753
2 -	2:14.308	4.703	72.15	09:31:26.061
3 -	2:15.862	6.257	71.33	09:33:41.923
4 -	2:12.604	2.999	73.08	09:35:54.527
5 -	2:09.616 **(2)**	0.011	74.76	09:38:04.143
6 -	2:09.748 **(3)**	0.143	74.69	09:40:13.891
7 -	***2:09.605*** **(1)**		***74.77***	***09:42:23.496***

P14 4 Trevor SHARPE

LAP	LAP TIME	DIFF	MPH	TIME OF DAY
1 -	2:36.932	26.992	61.75	09:29:30.748
2 -	2:15.050	5.110	71.76	09:31:45.798
3 -	2:13.314	3.374	72.69	09:33:59.112
4 -	2:11.826 **(3)**	1.886	73.51	09:36:10.938
5 -	2:10.355 **(2)**	0.415	74.34	09:38:21.293
6 -	***2:09.940*** **(1)**		***74.58***	***09:40:31.233***

P15 58 Chris ROSE

LAP	LAP TIME	DIFF	MPH	TIME OF DAY
1 -	2:33.639	23.389	63.07	09:29:24.228
2 -	2:20.400	10.150	69.02	09:31:44.628
3 -	2:13.933	3.683	72.35	09:33:58.561
4 -	2:10.674 **(2)**	0.424	74.16	09:36:09.235
5 -	***2:10.250*** **(1)**		***74.40***	***09:38:19.485***
6 -	2:10.744 **(3)**	0.494	74.12	09:40:30.229

P16 52 Tim HALL

LAP	LAP TIME	DIFF	MPH	TIME OF DAY
1 -	2:30.512	19.739	64.38	09:29:07.002
2 -	2:18.725	7.952	69.85	09:31:25.727
3 -	2:13.177 **(3)**	2.404	72.77	09:33:38.904
4 -	2:15.376	4.603	71.58	09:35:54.280
5 -	2:11.087 **(2)**	0.314	73.93	09:38:05.367
6 -	***2:10.773*** **(1)**		***74.10***	***09:40:16.140***

P17 38 Michael WAKE

LAP	LAP TIME	DIFF	MPH	TIME OF DAY
1 -	2:33.839	22.587	62.99	09:29:25.244
2 -	2:22.862	11.610	67.83	09:31:48.106
3 -	2:24.002	12.750	67.29	09:34:12.108
4 -	2:16.941 **(3)**	5.689	70.76	09:36:29.049
5 -	***2:11.252*** **(1)**		***73.83***	***09:38:40.301***
6 -	2:13.698 **(2)**	2.446	72.48	09:40:53.999

P18 18 Alex MURLEY

LAP	LAP TIME	DIFF	MPH	TIME OF DAY
1 -	2:35.332	24.078	62.39	09:29:23.713
2 -	2:29.316 **(3)**	18.062	64.90	09:31:53.029
3 -	2:35.279	24.025	62.41	09:34:28.308
4 -	2:12.935 **(2)**	1.681	72.90	09:36:41.243
5 -	***2:11.254*** **(1)**		***73.83***	***09:38:52.497***
6 -	2:32.601	21.347	63.50	09:41:25.098

P19 39 Luke O'HIGGINS

LAP	LAP TIME	DIFF	MPH	TIME OF DAY
1 -	2:28.529	16.936	65.24	09:29:31.951
2 -	2:21.382	9.789	68.54	09:31:53.333
3 -	2:25.545	13.952	66.58	09:34:18.878
4 -	2:14.360 **(3)**	2.767	72.12	09:36:33.238

DIFF = Difference To Personal Best Lap

5 -	2:11.862 **(2)**	0.269	73.49	09:38:45.100
6 -	***2:11.593*** **(1)**		***73.64***	***09:40:56.693***

P20 101 Andy DAVIES

LAP	LAP TIME	DIFF	MPH	TIME OF DAY
1 -	2:35.949 **(3)**	24.103	62.14	09:29:29.007
2 -	2:20.029 **(2)**	8.183	69.20	09:31:49.036
3 -	***2:11.846*** **(1)**		***73.50***	***09:34:00.882***
4 -	2:22.484 **P**	10.638	68.01	09:36:23.366

P21 41 Paul BOWLING

LAP	LAP TIME	DIFF	MPH	TIME OF DAY
1 -	2:29.444	15.305	64.84	09:29:31.016
2 -	2:19.784	5.645	69.33	09:31:50.800
3 -	2:20.081	5.942	69.18	09:34:10.881
4 -	***2:14.139*** **(1)**		***72.24***	***09:36:25.020***
5 -	2:14.180 **(2)**	0.041	72.22	09:38:39.200
6 -	2:14.636 **(3)**	0.497	71.98	09:40:53.836

P22 68 Kevin MARSHALL

LAP	LAP TIME	DIFF	MPH	TIME OF DAY
1 -	2:41.300	25.274	60.08	09:29:14.951
2 -	2:30.817	14.791	64.25	09:31:45.768
3 -	2:25.966	9.940	66.39	09:34:11.734
4 -	2:21.168 **(3)**	5.142	68.65	09:36:32.902
5 -	2:17.459 **(2)**	1.433	70.50	09:38:50.361
6 -	***2:16.026*** **(1)**		***71.24***	***09:41:06.387***

P23 24 Nick KENNETT

LAP	LAP TIME	DIFF	MPH	TIME OF DAY
1 -	2:40.456	23.958	60.39	09:29:35.368
2 -	2:21.804	5.306	68.34	09:31:57.172
3 -	2:18.792	2.294	69.82	09:34:15.964
4 -	2:18.180 **(3)**	1.682	70.13	09:36:34.144
5 -	2:17.153 **(2)**	0.655	70.66	09:38:51.297
6 -	***2:16.498*** **(1)**		***70.99***	***09:41:07.795***

P24 97 Reece GUYETT

LAP	LAP TIME	DIFF	MPH	TIME OF DAY
1 -	2:24.546	7.842	67.04	09:29:32.206
2 -	2:16.764 **(2)**	0.060	70.86	09:31:48.970
3 -	***2:16.704*** **(1)**		***70.89***	***09:34:05.674***
4 -	2:16.853 **(3)**	0.149	70.81	09:36:22.527
5 -	2:17.263	0.559	70.60	09:38:39.790
6 -	2:19.062	2.358	69.69	09:40:58.852

P25 36 Paul DAVIES

LAP	LAP TIME	DIFF	MPH	TIME OF DAY
1 -	2:29.269 **(3)**	10.848	64.92	09:29:04.750
2 -	2:20.107 **(2)**	1.686	69.17	09:31:24.857
3 -	***2:18.421*** **(1)**		***70.01***	***09:33:43.278***

P26 32 Mark PIPER

LAP	LAP TIME	DIFF	MPH	TIME OF DAY
1 -	2:30.853 **(2)**	11.917	64.24	09:29:06.847
2 -	***2:18.936*** **(1)**		***69.75***	***09:31:25.783***
3 -	2:22.812 **P**	3.876	67.86	09:33:48.595

Weather / Track : Cloudy / Drying

Oulton Park International
Circuit Length = 2.6920 miles
Start: 09:26 Flag 09:40 End: 09:43

BMCRC - MRO Championships 2014 - Rnd 4 @ Oulton Park

DFDS Seaways Yamaha Past Masters & National Junior Cup/Senior 300 Series

QUALIFYING - LAP ANALYSIS

DIFF = Difference To Personal Best Lap

P27 77 Steve JORDAN

LAP	LAP TIME		DIFF	MPH	TIME OF DAY
1 -	2:45.696		26.506	58.48	09:31:05.613
2 -	2:26.694		7.504	66.06	09:33:32.307
3 -	2:23.641	**(3)**	4.451	67.46	09:35:55.948
4 -	2:20.951	**(2)**	1.761	68.75	09:38:16.899
5 -	***2:19.190***	**(1)**		***69.62***	***09:40:36.089***

P28 90 Mark ELLERAY

LAP	LAP TIME		DIFF	MPH	TIME OF DAY
1 -	2:49.191	**(3)**	23.098	57.28	09:29:40.129
2 -	2:36.603	**(2)**	10.510	61.88	09:32:16.732
3 -	***2:26.093***	**(1)**		***66.33***	***09:34:42.825***
4 -	2:41.873	**P**	15.780	59.86	09:37:24.698

P29 59 Neil HESMAN

LAP	LAP TIME		DIFF	MPH	TIME OF DAY
1 -	2:48.380		16.886	57.55	09:29:52.371
2 -	2:37.865		6.371	61.38	09:32:30.236
3 -	2:34.952		3.458	62.54	09:35:05.188
4 -	2:31.878	**(3)**	0.384	63.80	09:37:37.066
5 -	***2:31.494***	**(1)**		***63.97***	***09:40:08.560***
6 -	2:31.826	**(2)**	0.332	63.83	09:42:40.386

P30 70 Cameron JENNER

LAP	LAP TIME		DIFF	MPH	TIME OF DAY
1 -	2:45.313		13.457	58.62	09:29:22.718
2 -	2:35.869		4.013	62.17	09:31:58.587
3 -	2:35.141		3.285	62.46	09:34:33.728
4 -	2:33.935	**(3)**	2.079	62.95	09:37:07.663
5 -	***2:31.856***	**(1)**		***63.81***	***09:39:39.519***
6 -	2:32.548	**(2)**	0.692	63.52	09:42:12.067

P31 113 Dean BRADLEY

LAP	LAP TIME		DIFF	MPH	TIME OF DAY
1 -	2:47.594		13.988	57.82	09:29:53.363
2 -	2:39.191		5.585	60.87	09:32:32.554
3 -	2:34.777	**(2)**	1.171	62.61	09:35:07.331
4 -	***2:33.606***	**(1)**		***63.09***	***09:37:40.937***
5 -	2:39.666		6.060	60.69	09:40:20.603
6 -	2:35.055	**(3)**	1.449	62.50	09:42:55.658

Weather / Track : Cloudy / Drying

Oulton Park International
Circuit Length = 2.6920 miles
Start: 09:26 Flag 09:40 End: 09:43

BMCRC - MRO Championships 2014 - Rnd 4 @ Oulton Park

DFDS Seaways Yamaha Past Masters & National Junior Cup/Senior 300 Series

RACE 4 - GRID



Oulton Park International
Circuit Length = 2.6920 miles

These results are provisional until the conclusion of any judicial and technical matters.

Clerk Of Course :		Timekeeper :

Results can be found at www.tsl-timing.com

Printed - 09:48 Saturday, 24 May 2014

BMCRC - MRO Championships 2014 - Rnd 4 @ Oulton Park

DFDS Seaways Yamaha Past Masters

RACE 4 - CLASSIFICATION

POS	NO	CL	PIC	NAME	ENTRY	LAPS	TIME	GAP	DIFF	MPH	BEST	ON
1	**50**		1	Graham HIGLETT	Yamaha - Face to Face Finance	**7**	14:49.416			76.27	**1:58.802**	2
2	**26**		2	Simon BRABY	Yamaha -	**7**	14:51.658	**2.242**	2.242	76.08	**2:00.198**	2
3	**7**		3	Pete FISHWICK	Yamaha -	**7**	15:07.976	**18.560**	16.318	74.71	**2:02.770**	2
4	**91**		4	Andy WHEELER	Yamaha -	**7**	15:33.321	**43.905**	25.345	72.68	**2:02.090**	2
5	**41**	C	1	Paul BOWLING	Yamaha - Icewatch	**7**	15:35.581	**46.165**	2.260	72.51	**2:07.468**	2
6	**4**	C	2	Trevor SHARPE	Yamaha - Barnack Group	**7**	15:41.983	**52.567**	6.402	72.01	**2:07.885**	2
7	**74**	C	3	Paul WHITBY	Yamaha -	**7**	16:07.850	**1:18.434**	25.867	70.09	**2:08.515**	3
8	**68**	C	4	Kevin MARSHALL	Yamaha -	**7**	16:26.578	**1:37.162**	18.728	68.76	**2:13.058**	3
9	**36**		5	Paul DAVIES	Yamaha - KDS	**7**	16:26.780	**1:37.364**	0.202	68.74	**2:12.345**	2
10	**147**		6	Derek SKINNER	Yamaha -	**7**	16:28.766	**1:39.350**	1.986	68.60	**2:12.555**	3
11	**24**		7	Nick KENNETT	Yamaha -	**7**	17:00.412	**2:10.996**	31.646	66.48	**2:12.745**	2
12	**59**		8	Neil HESMAN	Yamaha - Farkham Hall Racing	**6**	15:22.311	**1 Lap**	1 Lap	63.04	**2:23.532**	2
					NOT CLASSIFIED							
DNF	**6**			Matt BARBER	Yamaha -	**5**	17:58.644	**2 Laps**	1 Lap	44.92	**1:58.679**	2
DNF	**88**	R		Michael STANLEY	Yamaha -	**5**	19:29.726	**2 Laps**	1:31.082	41.42	**2:13.296**	2
DNF	**101**			Andy DAVIES	Yamaha - Gibson	**4**	8:20.633	**3 Laps**	1 Lap	77.43	**2:02.154**	2
DNF	**33**	R		Sacha GYTE	Yamaha -	**4**	8:56.415	**3 Laps**	35.782	72.26	**2:10.967**	4
DNF	**38**			Michael WAKE	Yamaha - Tony's Big Bikes	**3**	6:39.980	**4 Laps**	1 Lap	72.68	**2:07.467**	3
DNF	**52**	R		Tim HALL	Yamaha -	**2**	4:38.662	**5 Laps**	1 Lap	69.55	**2:13.386**	2
DNF	**90**	C		Mark ELLERAY	Yamaha - Abbot Solutions	**0**						
					FASTEST LAP							
	6			Matt BARBER	Yamaha -	**2**	1:58.679		81.65 mph		131.41 kph	
	41	C		Paul BOWLING	Yamaha - Icewatch	**2**	2:07.468		76.02 mph		122.35 kph	
	33	R		Sacha GYTE	Yamaha -	**4**	2:10.967		73.99 mph		119.08 kph	

Weather / Track : Cloudy / Dry

These results are provisional until the conclusion of any judicial and technical matters.

Oulton Park International
Circuit Length = 2.6920 miles
Start: 12:11 Flag 12:26 End: 12:30

Clerk Of Course :		Timekeeper :

Results can be found at www.tsl-timing.com

Printed - 12:33 Saturday, 24 May 2014

BMCRC - MRO Championships 2014 - Rnd 4 @ Oulton Park

Kawasaki

National Junior Cup/Senior 300 Series

RACE 4 - CLASSIFICATION

POS	NO	CL	PIC	NAME	ENTRY	LAPS	TIME	GAP	DIFF	MPH	BEST	ON
1	**111**	J	*1*	Ryan FOLKES	Kawasaki -	**7**	17:06.677			66.07	**2:06.629**	2
2	**77**	S	*1*	Steve JORDAN	Kawasaki - Steve Jordan/Bernard Elliott	**6**	15:02.120	**1 Lap**	1 Lap	64.45	**2:12.025**	2
3	**20**	J	*2*	Joel MARKLUND	Kawasaki -	**6**	15:03.513	**1 Lap**	1.393	64.35	**2:06.593**	2
4	**39**	J	*3*	Luke O'HIGGINS	Kawasaki -	**6**	15:05.354	**1 Lap**	1.841	64.22	**2:12.022**	2
5	**70**	S	*2*	Cameron JENNER	Kawasaki - Audio Energy	**6**	16:42.534	**1 Lap**	1:37.180	58.00	**2:31.866**	2
6	**18**	J	*4*	Alex MURLEY	Kawasaki - Redfern Stevens Ltd	**6**	17:05.181	**1 Lap**	22.647	56.71	**2:09.886**	2
7	**113**	J	*5*	Dean BRADLEY	Kawasaki -	**6**	17:16.608	**1 Lap**	11.427	56.09	**2:31.448**	2
					NOT CLASSIFIED							
DNF	**58**	S		Chris ROSE	Kawasaki - Rose MOT Centre	**4**	9:56.434	**3 Laps**	2 Laps	64.99	**2:09.742**	2
DNF	**97**	J		Reece GUYETT	Kawasaki - Rose MOT Centre	**3**	7:40.588	**4 Laps**	1 Lap	63.12	**2:10.715**	2
DNF	**46**	J		Harry ROWLINGS	Kawasaki - Mum & Dad	**2**	5:17.090	**5 Laps**	1 Lap	61.12	**2:06.468**	2
					FASTEST LAP							
	46	J		Harry ROWLINGS	Kawasaki - Mum & Dad	**2**	2:06.468		76.63 mph		123.32 kph	
	58	S		Chris ROSE	Kawasaki - Rose MOT Centre	**2**	2:09.742		74.69 mph		120.21 kph	

Weather / Track : Cloudy / Dry

These results are provisional until the conclusion of any judicial and technical matters.

Oulton Park International
Circuit Length = 2.6920 miles
Start: 12:11 Flag 12:26 End: 12:30

Clerk Of Course :		Timekeeper :

Results can be found at www.tsl-timing.com

Printed - 12:34 Saturday, 24 May 2014

TSL SPORTS TIMING
TIMING SOLUTIONS LTD

MRO

BMCRC - MRO Championships 2014 - Rnd 4 @ Oulton Park

DFDS Seaways Yamaha Past Masters & National Junior Cup/Senior 300 Series

RACE 4 - LAP CHART

LAP 1

NO	BEHIND	LAP TIME
6		2:04.004
50	0.354	2:04.358
26	1.349	2:05.353
7	2.809	2:06.813
91	3.959	2:07.963
101	4.183	2:08.187
74	8.881	2:12.885
4	9.156	2:13.160
41	11.398	2:15.402
88	15.104	2:19.108
68	15.396	2:19.400
147	16.170	2:20.174
24	16.258	2:20.262
33	16.777	2:20.781
38	16.998	2:21.002
36	17.718	2:21.722
52	21.272	2:25.276
59	25.775	2:29.779
20	1:06.292	3:10.296
111	1:06.518	3:10.522
46	1:06.618	3:10.622
39	1:11.443	3:15.447
18	1:11.650	3:15.654
58	1:12.059	3:16.063
97	1:12.284	3:16.288
77	1:12.902	3:16.906
70	1:33.237	3:37.241
113	1:34.149	3:38.153

LAP 2

NO	BEHIND	LAP TIME
6		1:58.679
50	0.477	1:58.802
26	2.868	2:00.198
7	6.900	2:02.770
91	7.370	2:02.090
101	7.658	2:02.154
4	18.362	2:07.885
74	19.149	2:08.947
41	20.187	2:07.468
88	29.721	2:13.296
38	29.830	2:11.511
24	30.324	2:12.745
33	30.509	2:12.411
68	30.888	2:14.171
36	31.384	2:12.345
147	31.693	2:14.202
52	35.979	2:13.386
59	50.628	2:23.532
20	1:14.206	2:06.593
46	1:14.407	2:06.468
111	1:14.468	2:06.629
18	1:22.857	2:09.886
58	1:23.122	2:09.742
97	1:24.320	2:10.715
39	1:24.786	2:12.022
77	1:26.248	2:12.025

LAP 3

NO	BEHIND	LAP TIME
6		1:58.952
50	1.148	1:59.623
26	4.797	2:00.881
70	1 Lap	2:31.866
113	1 Lap	2:31.448
7	10.822	2:02.874
91	12.338	2:03.920
101	12.742	2:04.036
4	28.316	2:08.906
74	28.712	2:08.515
41	31.108	2:09.873
38	38.345	2:07.467
33	43.813	2:12.256
24	44.306	2:12.934
88	44.516	2:13.747
68	44.994	2:13.058
147	45.296	2:12.555
36	46.917	2:14.485
59	1:18.022	2:26.346
20	1:30.553	2:15.299
111	1:30.914	2:15.398
58	1:38.882	2:14.712
97	1:38.953	2:13.585
39	1:41.265	2:15.431
18	1:43.414	2:19.509
77	1:43.478	2:16.182

LAP 4

NO	BEHIND	LAP TIME
6		1:59.239
50	0.757	1:58.848
26	7.500	2:01.942
7	15.038	2:03.455
101	19.759	2:06.256
91	20.310	2:07.211
74	40.784	2:11.311
4	41.638	2:12.561
70	1 Lap	2:33.821
41	42.362	2:10.493
113	1 Lap	2:34.358
33	55.541	2:10.967
24	59.297	2:14.230
88	59.459	2:14.182
68	59.588	2:13.833
147	59.963	2:13.906
36	1:01.725	2:14.047
59	1:46.263	2:27.480
111	1:51.355	2:19.680
20	1:51.740	2:20.426
58	1:55.560	2:15.917
39	1:55.934	2:13.908
77	2:05.162	2:20.923

LAP 5

NO	BEHIND	LAP TIME
50		2:09.741
26	6.512	2:09.510
7	17.657	2:13.117
18	1 Lap	2:51.371
91	26.242	2:16.430
4	48.732	2:17.592
41	48.751	2:16.887
74	51.076	2:20.790
70	1 Lap	2:37.881
68	1:10.620	2:21.530
113	1 Lap	2:40.919
147	1:13.865	2:24.400
36	1:15.658	2:24.431
24	1:16.127	2:27.328
111	1:58.837	2:17.980
20	2:14.143	2:32.901

LAP 6

NO	BEHIND	LAP TIME
50		2:17.668
39	1 Lap	2:35.073
59	1 Lap	2:44.811
77	1 Lap	2:26.140
26	5.355	2:16.511
7	18.134	2:18.145
91	35.725	2:27.151
41	48.492	2:17.409
4	51.052	2:19.988
74	1:04.620	2:31.212
68	1:22.509	2:29.557
18	1 Lap	3:16.669
147	1:25.952	2:29.755
36	1:26.328	2:28.338
70	1 Lap	2:41.934
24	1:39.949	2:41.490
113	1 Lap	2:54.165
111	2:05.246	2:24.077

LAP 7

NO	BEHIND	LAP TIME
50		2:20.376
26	2.242	2:17.263
77	1 Lap	2:29.944
20	1 Lap	2:37.998
39	1 Lap	2:33.473
7	18.560	2:20.802
59	1 Lap	2:50.363
91	43.905	2:28.556
41	46.165	2:18.049
4	52.567	2:21.891
74	1:18.434	2:34.190
68	1:37.162	2:35.029
36	1:37.364	2:31.412
147	1:39.350	2:33.774
70	1 Lap	2:39.791
24	2:10.996	2:51.423
18	1 Lap	3:12.092
111	2:17.261	2:32.391
113	1 Lap	2:57.565
6	2 Laps	9:57.770 **P**

Weather / Track : Cloudy / Dry

Oulton Park International
Circuit Length = 2.6920 miles
Start: 12:11 Flag 12:26 End: 12:30

Results can be found at www.tsl-timing.com

Printed - 12:30 Saturday, 24 May 2014

BMCRC - MRO Championships 2014 - Rnd 4 @ Oulton Park

DFDS Seaways Yamaha Past Masters & National Junior Cup/Senior 300 Series

RACE 4 - LAP ANALYSIS

DIFF = Difference To Personal Best Lap

P1 50 Graham HIGLETT

LAP	LAP TIME		DIFF	MPH	TIME OF DAY
1 -	2:04.358		5.556	77.93	12:13:22.659
2 -	***1:58.802***	**(1)**		***81.57***	***12:15:21.461***
3 -	1:59.623	**(3)**	0.821	81.01	12:17:21.084
4 -	1:58.848	**(2)**	0.046	81.54	12:19:19.932
5 -	2:09.741		10.939	74.69	12:21:29.673
6 -	2:17.668		18.866	70.39	12:23:47.341
7 -	2:20.376		21.574	69.03	12:26:07.717

P2 26 Simon BRABY

LAP	LAP TIME		DIFF	MPH	TIME OF DAY
1 -	2:05.353		5.155	77.31	12:13:23.654
2 -	***2:00.198***	**(1)**		***80.62***	***12:15:23.852***
3 -	2:00.881	**(2)**	0.683	80.17	12:17:24.733
4 -	2:01.942	**(3)**	1.744	79.47	12:19:26.675
5 -	2:09.510		9.312	74.83	12:21:36.185
6 -	2:16.511		16.313	70.99	12:23:52.696
7 -	2:17.263		17.065	70.60	12:26:09.959

P3 7 Pete FISHWICK

LAP	LAP TIME		DIFF	MPH	TIME OF DAY
1 -	2:06.813		4.043	76.42	12:13:25.114
2 -	***2:02.770***	**(1)**		***78.93***	***12:15:27.884***
3 -	2:02.874	**(2)**	0.104	78.87	12:17:30.758
4 -	2:03.455	**(3)**	0.685	78.50	12:19:34.213
5 -	2:13.117		10.347	72.80	12:21:47.330
6 -	2:18.145		15.375	70.15	12:24:05.475
7 -	2:20.802		18.032	68.82	12:26:26.277

P4 91 Andy WHEELER

LAP	LAP TIME		DIFF	MPH	TIME OF DAY
1 -	2:07.963		5.873	75.73	12:13:26.264
2 -	***2:02.090***	**(1)**		***79.37***	***12:15:28.354***
3 -	2:03.920	**(2)**	1.830	78.20	12:17:32.274
4 -	2:07.211	**(3)**	5.121	76.18	12:19:39.485
5 -	2:16.430		14.340	71.03	12:21:55.915
6 -	2:27.151		25.061	65.85	12:24:23.066
7 -	2:28.556		26.466	65.23	12:26:51.622

P5 41 Paul BOWLING

LAP	LAP TIME		DIFF	MPH	TIME OF DAY
1 -	2:15.402		7.934	71.57	12:13:33.703
2 -	***2:07.468***	**(1)**		***76.02***	***12:15:41.171***
3 -	2:09.873	**(2)**	2.405	74.62	12:17:51.044
4 -	2:10.493	**(3)**	3.025	74.26	12:20:01.537
5 -	2:16.887		9.419	70.79	12:22:18.424
6 -	2:17.409		9.941	70.52	12:24:35.833
7 -	2:18.049		10.581	70.20	12:26:53.882

P6 4 Trevor SHARPE

LAP	LAP TIME		DIFF	MPH	TIME OF DAY
1 -	2:13.160		5.275	72.77	12:13:31.461
2 -	***2:07.885***	**(1)**		***75.78***	***12:15:39.346***
3 -	2:08.906	**(2)**	1.021	75.18	12:17:48.252
4 -	2:12.561	**(3)**	4.676	73.10	12:20:00.813
5 -	2:17.592		9.707	70.43	12:22:18.405
6 -	2:19.988		12.103	69.22	12:24:38.393
7 -	2:21.891		14.006	68.30	12:27:00.284

DIFF = Difference To Personal Best Lap

P7 74 Paul WHITBY

LAP	LAP TIME		DIFF	MPH	TIME OF DAY
1 -	2:12.885		4.370	72.92	12:13:31.186
2 -	2:08.947	**(2)**	0.432	75.15	12:15:40.133
3 -	***2:08.515***	**(1)**		***75.40***	***12:17:48.648***
4 -	2:11.311	**(3)**	2.796	73.80	12:19:59.959
5 -	2:20.790		12.275	68.83	12:22:20.749
6 -	2:31.212		22.697	64.09	12:24:51.961
7 -	2:34.190		25.675	62.85	12:27:26.151

P8 68 Kevin MARSHALL

LAP	LAP TIME		DIFF	MPH	TIME OF DAY
1 -	2:19.400		6.342	69.52	12:13:37.701
2 -	2:14.171	**(3)**	1.113	72.23	12:15:51.872
3 -	***2:13.058***	**(1)**		***72.83***	***12:18:04.930***
4 -	2:13.833	**(2)**	0.775	72.41	12:20:18.763
5 -	2:21.530		8.472	68.47	12:22:40.293
6 -	2:29.557		16.499	64.80	12:25:09.850
7 -	2:35.029		21.971	62.51	12:27:44.879

P9 36 Paul DAVIES

LAP	LAP TIME		DIFF	MPH	TIME OF DAY
1 -	2:21.722		9.377	68.38	12:13:40.023
2 -	***2:12.345***	**(1)**		***73.22***	***12:15:52.368***
3 -	2:14.485	**(3)**	2.140	72.06	12:18:06.853
4 -	2:14.047	**(2)**	1.702	72.29	12:20:20.900
5 -	2:24.431		12.086	67.09	12:22:45.331
6 -	2:28.338		15.993	65.33	12:25:13.669
7 -	2:31.412		19.067	64.00	12:27:45.081

P10 147 Derek SKINNER

LAP	LAP TIME		DIFF	MPH	TIME OF DAY
1 -	2:20.174		7.619	69.13	12:13:38.475
2 -	2:14.202	**(3)**	1.647	72.21	12:15:52.677
3 -	***2:12.555***	**(1)**		***73.11***	***12:18:05.232***
4 -	2:13.906	**(2)**	1.351	72.37	12:20:19.138
5 -	2:24.400		11.845	67.11	12:22:43.538
6 -	2:29.755		17.200	64.71	12:25:13.293
7 -	2:33.774		21.219	63.02	12:27:47.067

P11 24 Nick KENNETT

LAP	LAP TIME		DIFF	MPH	TIME OF DAY
1 -	2:20.262		7.517	69.09	12:13:38.563
2 -	***2:12.745***	**(1)**		***73.00***	***12:15:51.308***
3 -	2:12.934	**(2)**	0.189	72.90	12:18:04.242
4 -	2:14.230	**(3)**	1.485	72.19	12:20:18.472
5 -	2:27.328		14.583	65.78	12:22:45.800
6 -	2:41.490		28.745	60.01	12:25:27.290
7 -	2:51.423		38.678	56.53	12:28:18.713

P12 111 Ryan FOLKES

LAP	LAP TIME		DIFF	MPH	TIME OF DAY
1 -	3:10.522		1:03.893	50.86	12:14:28.823
2 -	***2:06.629***	**(1)**		***76.53***	***12:16:35.452***
3 -	2:15.398	**(2)**	8.769	71.57	12:18:50.850
4 -	2:19.680		13.051	69.38	12:21:10.530
5 -	2:17.980	**(3)**	11.351	70.23	12:23:28.510
6 -	2:24.077		17.448	67.26	12:25:52.587

Weather / Track : Cloudy / Dry

Oulton Park International
Circuit Length = 2.6920 miles
Start: 12:11 Flag 12:26 End: 12:30

BMCRC - MRO Championships 2014 - Rnd 4 @ Oulton Park

DFDS Seaways Yamaha Past Masters & National Junior Cup/Senior 300 Series

RACE 4 - LAP ANALYSIS

DIFF = Difference To Personal Best Lap

7 -	2:32.391	25.762	63.59	12:28:24.978

P13 77 Steve JORDAN

LAP	LAP TIME		DIFF	MPH	TIME OF DAY
1 -	3:16.906		1:04.881	49.21	12:14:35.207
2 -	***2:12.025***	**(1)**		***73.40***	***12:16:47.232***
3 -	2:16.182	**(2)**	4.157	71.16	12:19:03.414
4 -	2:20.923	**(3)**	8.898	68.77	12:21:24.337
5 -	2:26.140		14.115	66.31	12:23:50.477
6 -	2:29.944		17.919	64.63	12:26:20.421

P14 20 Joel MARKLUND

LAP	LAP TIME		DIFF	MPH	TIME OF DAY
1 -	3:10.296		1:03.703	50.92	12:14:28.597
2 -	***2:06.593***	**(1)**		***76.55***	***12:16:35.190***
3 -	2:15.299	**(2)**	8.706	71.62	12:18:50.489
4 -	2:20.426	**(3)**	13.833	69.01	12:21:10.915
5 -	2:32.901		26.308	63.38	12:23:43.816
6 -	2:37.998		31.405	61.33	12:26:21.814

P15 39 Luke O'HIGGINS

LAP	LAP TIME		DIFF	MPH	TIME OF DAY
1 -	3:15.447		1:03.425	49.58	12:14:33.748
2 -	***2:12.022***	**(1)**		***73.40***	***12:16:45.770***
3 -	2:15.431	**(3)**	3.409	71.55	12:19:01.201
4 -	2:13.908	**(2)**	1.886	72.37	12:21:15.109
5 -	2:35.073		23.051	62.49	12:23:50.182
6 -	2:33.473		21.451	63.14	12:26:23.655

P16 59 Neil HESMAN

LAP	LAP TIME		DIFF	MPH	TIME OF DAY
1 -	2:29.779		6.247	64.70	12:13:48.080
2 -	***2:23.532***	**(1)**		***67.52***	***12:16:11.612***
3 -	2:26.346	**(2)**	2.814	66.22	12:18:37.958
4 -	2:27.480	**(3)**	3.948	65.71	12:21:05.438
5 -	2:44.811		21.279	58.80	12:23:50.249
6 -	2:50.363		26.831	56.88	12:26:40.612

P17 70 Cameron JENNER

LAP	LAP TIME		DIFF	MPH	TIME OF DAY
1 -	3:37.241		1:05.375	44.61	12:14:55.542
2 -	***2:31.866***	**(1)**		***63.81***	***12:17:27.408***
3 -	2:33.821	**(2)**	1.955	63.00	12:20:01.229
4 -	2:37.881	**(3)**	6.015	61.38	12:22:39.110
5 -	2:41.934		10.068	59.84	12:25:21.044
6 -	2:39.791		7.925	60.64	12:28:00.835

P18 18 Alex MURLEY

LAP	LAP TIME		DIFF	MPH	TIME OF DAY
1 -	3:15.654		1:05.768	49.53	12:14:33.955
2 -	***2:09.886***	**(1)**		***74.61***	***12:16:43.841***
3 -	2:19.509	**(2)**	9.623	69.46	12:19:03.350
4 -	2:51.371	**(3)**	41.485	56.55	12:21:54.721
5 -	3:16.669		1:06.783	49.27	12:25:11.390
6 -	3:12.092		1:02.206	50.45	12:28:23.482

DIFF = Difference To Personal Best Lap

P19 113 Dean BRADLEY

LAP	LAP TIME		DIFF	MPH	TIME OF DAY
1 -	3:38.153		1:06.705	44.42	12:14:56.454
2 -	***2:31.448***	**(1)**		***63.99***	***12:17:27.902***
3 -	2:34.358	**(2)**	2.910	62.78	12:20:02.260
4 -	2:40.919	**(3)**	9.471	60.22	12:22:43.179
5 -	2:54.165		22.717	55.64	12:25:37.344
6 -	2:57.565		26.117	54.57	12:28:34.909

P20 6 Matt BARBER

LAP	LAP TIME		DIFF	MPH	TIME OF DAY
1 -	2:04.004		5.325	78.15	12:13:22.305
2 -	***1:58.679***	**(1)**		***81.65***	***12:15:20.984***
3 -	1:58.952	**(2)**	0.273	81.47	12:17:19.936
4 -	1:59.239	**(3)**	0.560	81.27	12:19:19.175
5 -	9:57.770	**P**	7:59.091	16.21	12:29:16.945

P21 101 Andy DAVIES

LAP	LAP TIME		DIFF	MPH	TIME OF DAY
1 -	2:08.187		6.033	75.60	12:13:26.488
2 -	***2:02.154***	**(1)**		***79.33***	***12:15:28.642***
3 -	2:04.036	**(2)**	1.882	78.13	12:17:32.678
4 -	2:06.256	**(3)**	4.102	76.75	12:19:38.934

P22 33 Sacha GYTE

LAP	LAP TIME		DIFF	MPH	TIME OF DAY
1 -	2:20.781		9.814	68.83	12:13:39.082
2 -	2:12.411	**(3)**	1.444	73.19	12:15:51.493
3 -	2:12.256	**(2)**	1.289	73.27	12:18:03.749
4 -	***2:10.967***	**(1)**		***73.99***	***12:20:14.716***

P23 88 Michael STANLEY

LAP	LAP TIME		DIFF	MPH	TIME OF DAY
1 -	2:19.108		5.812	69.66	12:13:37.409
2 -	***2:13.296***	**(1)**		***72.70***	***12:15:50.705***
3 -	2:13.747	**(2)**	0.451	72.45	12:18:04.452
4 -	2:14.182	**(3)**	0.886	72.22	12:20:18.634

P24 58 Chris ROSE

LAP	LAP TIME		DIFF	MPH	TIME OF DAY
1 -	3:16.063		1:06.321	49.42	12:14:34.364
2 -	***2:09.742***	**(1)**		***74.69***	***12:16:44.106***
3 -	2:14.712	**(2)**	4.970	71.94	12:18:58.818
4 -	2:15.917	**(3)**	6.175	71.30	12:21:14.735

P25 38 Michael WAKE

LAP	LAP TIME		DIFF	MPH	TIME OF DAY
1 -	2:21.002	**(3)**	13.535	68.73	12:13:39.303
2 -	2:11.511	**(2)**	4.044	73.69	12:15:50.814
3 -	***2:07.467***	**(1)**		***76.02***	***12:17:58.281***

P26 97 Reece GUYETT

LAP	LAP TIME		DIFF	MPH	TIME OF DAY
1 -	3:16.288	**(3)**	1:05.573	49.37	12:14:34.589
2 -	***2:10.715***	**(1)**		***74.14***	***12:16:45.304***
3 -	2:13.585	**(2)**	2.870	72.54	12:18:58.889

Weather / Track : Cloudy / Dry

Oulton Park International
Circuit Length = 2.6920 miles
Start: 12:11 Flag 12:26 End: 12:30

BMCRC - MRO Championships 2014 - Rnd 4 @ Oulton Park

DFDS Seaways Yamaha Past Masters & National Junior Cup/Senior 300 Series

RACE 4 - LAP ANALYSIS

DIFF = Difference To Personal Best Lap

P27	52 Tim HALL			
LAP	LAP TIME	DIFF	MPH	TIME OF DAY
1 -	2:25.276 **(2)**	11.890	66.70	12:13:43.577
2 -	***2:13.386*** **(1)**		***72.65***	***12:15:56.963***

P28	46 Harry ROWLINGS			
LAP	LAP TIME	DIFF	MPH	TIME OF DAY
1 -	3:10.622 **(2)**	1:04.154	50.84	12:14:28.923
2 -	***2:06.468*** **(1)**		***76.63***	***12:16:35.391***

Weather / Track : Cloudy / Dry

Oulton Park International
Circuit Length = 2.6920 miles
Start: 12:11 Flag 12:26 End: 12:30

Kawasaki

DFDS SEAWAYS

BMCRC - MRO Championships 2014 - Rnd 4 @ Oulton Park

DFDS Seaways Yamaha Past Masters & National Junior Cup/Senior 300 Series

RACE 12 - GRID



Oulton Park International
Circuit Length = 2.6920 miles

These results are provisional until the conclusion of any judicial and technical matters.

Clerk Of Course :		Timekeeper :

Results can be found at www.tsl-timing.com

Printed - 12:40 Saturday, 24 May 2014

TSL SPORTS TIMING
TIMING SOLUTIONS LTD

MRO

BMCRC - MRO Championships 2014 - Rnd 4 @ Oulton Park

DFDS Seaways Yamaha Past Masters

RACE 4 - CLASSIFICATION

POS	NO	CL	PIC	NAME	ENTRY	LAPS	TIME	GAP	DIFF	MPH	BEST	ON
1	**50**		1	Graham HIGLETT	Yamaha - Face to Face Finance	**10**	19:51.891			81.31	**1:57.508**	8
2	**26**		2	Simon BRABY	Yamaha -	**10**	19:57.985	**6.094**	6.094	80.89	**1:58.586**	6
3	**6**		3	Matt BARBER	Yamaha -	**10**	20:02.658	**10.767**	4.673	80.58	**1:58.733**	2
4	**101**		4	Andy DAVIES	Yamaha - Gibson	**10**	20:06.514	**14.623**	3.856	80.32	**1:59.454**	9
5	**14**		5	Doug EDMONDSON	Yamaha - Wave Racing	**10**	20:23.359	**31.468**	16.845	79.21	**1:59.813**	8
6	**91**		6	Andy WHEELER	Yamaha -	**10**	20:28.170	**36.279**	4.811	78.90	**2:01.224**	9
7	**4**	C	1	Trevor SHARPE	Yamaha - Barnack Group	**10**	21:11.207	**1:19.316**	43.037	76.23	**2:05.150**	2
8	**33**	R	1	Sacha GYTE	Yamaha -	**10**	21:23.226	**1:31.335**	12.019	75.52	**2:04.970**	7
9	**36**		7	Paul DAVIES	Yamaha - KDS	**10**	21:24.730	**1:32.839**	1.504	75.43	**2:04.347**	10
10	**74**	C	2	Paul WHITBY	Yamaha -	**10**	21:26.269	**1:34.378**	1.539	75.34	**2:06.327**	7
11	**41**	C	3	Paul BOWLING	Yamaha - Icewatch	**10**	21:26.648	**1:34.757**	0.379	75.32	**2:05.822**	2
12	**88**	R	2	Michael STANLEY	Yamaha -	**10**	21:33.246	**1:41.355**	6.598	74.93	**2:07.470**	7
13	**24**		8	Nick KENNETT	Yamaha -	**10**	21:42.954	**1:51.063**	9.708	74.37	**2:07.922**	6
14	**147**		9	Derek SKINNER	Yamaha -	**10**	21:42.977	**1:51.086**	0.023	74.37	**2:07.974**	3
15	**52**	R	3	Tim HALL	Yamaha -	**10**	21:45.536	**1:53.645**	2.559	74.23	**2:06.611**	6
16	**90**	C	4	Mark ELLERAY	Yamaha - Abbot Solutions	**9**	20:48.651	**1 Lap**	1 Lap	69.85	**2:16.143**	9
17	**59**		10	Neil HESMAN	Yamaha - Farkham Hall Racing	**9**	22:01.357	**1 Lap**	1:12.706	66.00	**2:22.996**	2
					NOT CLASSIFIED							
DNF	**68**	C		Kevin MARSHALL	Yamaha -	**1**	2:18.462	**9 Laps**	8 Laps	69.99	**2:18.462**	1
DNF	**61**	C		James SHARPE	Yamaha - Barnack Group	**0**						

FASTEST LAP

50		Graham HIGLETT	Yamaha - Face to Face Finance	**8**	1:57.508	82.47 mph	132.72 kph
33	R	Sacha GYTE	Yamaha -	**7**	2:04.970	77.54 mph	124.80 kph
4	C	Trevor SHARPE	Yamaha - Barnack Group	**2**	2:05.150	77.43 mph	124.62 kph

Weather / Track : Cloudy / Dry

These results are provisional until the conclusion of any judicial and technical matters.

Oulton Park International
Circuit Length = 2.6920 miles
Start: 10:58 Flag 11:18 End: 11:20

Clerk Of Course :		Timekeeper :

Results can be found at www.tsl-timing.com

Printed - 11:20 Monday, 26 May 2014

BMCRC - MRO Championships 2014 - Rnd 4 @ Oulton Park

Kawasaki

National Junior Cup/Senior 300 Series

RACE 4 - CLASSIFICATION

POS	NO	CL	PIC	NAME	ENTRY	LAPS	TIME	GAP	DIFF	MPH	BEST	ON
1	**20**	J	*1*	Joel MARKLUND	Kawasaki -	**9**	19:54.002			73.04	**2:04.557**	8
2	**111**	J	*2*	Ryan FOLKES	Kawasaki -	**9**	19:54.417	**0.415**	0.415	73.02	**2:04.497**	7
3	**77**	S	*1*	Steve JORDAN	Kawasaki - Steve Jordan/Bernard Elliott	**9**	19:57.879	**3.877**	3.462	72.81	**2:04.495**	7
4	**46**	J	*3*	Harry ROWLINGS	Kawasaki - Mum & Dad	**9**	20:05.085	**11.083**	7.206	72.37	**2:05.155**	7
5	**18**	J	*4*	Alex MURLEY	Kawasaki - Redfern Stevens Ltd	**9**	20:49.863	**55.861**	44.778	69.78	**2:06.738**	2
6	**97**	J	*5*	Reece GUYETT	Kawasaki - Rose MOT Centre	**9**	21:24.566	**1:30.564**	34.703	67.89	**2:14.051**	4
7	**39**	J	*6*	Luke O'HIGGINS	Kawasaki -	**9**	21:24.850	**1:30.848**	0.284	67.88	**2:13.965**	8
8	**113**	J	*7*	Dean BRADLEY	Kawasaki -	**8**	21:30.180	**1 Lap**	1 Lap	60.09	**2:31.886**	8
					NOT CLASSIFIED							
DNF	**58**	S		Chris ROSE	Kawasaki - Rose MOT Centre	**2**	5:28.553	**7 Laps**	6 Laps	58.99	**2:10.250**	2
					FASTEST LAP							
	77	S		Steve JORDAN	Kawasaki - Steve Jordan/Bernard Elliott	**7**	2:04.495		77.84 mph		125.27 kph	
	111	J		Ryan FOLKES	Kawasaki -	**7**	2:04.497		77.84 mph		125.27 kph	

Weather / Track : Cloudy / Dry

These results are provisional until the conclusion of any judicial and technical matters.

Oulton Park International
Circuit Length = 2.6920 miles
Start: 10:58 Flag 11:18 End: 11:20

Clerk Of Course :		Timekeeper :

Results can be found at www.tsl-timing.com

Printed - 11:22 Monday, 26 May 2014

TSL SPORTS TIMING
TIMING SOLUTIONS LTD

MRO

BMCRC - MRO Championships 2014 - Rnd 4 @ Oulton Park

DFDS Seaways Yamaha Past Masters & National Junior Cup/Senior 300 Series

RACE 4 - LAP CHART

LAP 1

NO	BEHIND	LAP TIME
50		2:03.384
26	0.523	2:03.907
6	1.764	2:05.148
91	3.247	2:06.631
101	3.284	2:06.668
14	7.120	2:10.504
4	7.556	2:10.940
41	8.903	2:12.287
74	10.280	2:13.664
24	12.801	2:16.185
88	13.225	2:16.609
147	14.490	2:17.874
33	14.721	2:18.105
68	15.078	2:18.462
36	15.380	2:18.764
52	15.930	2:19.314
90	20.977	2:24.361
59	24.685	2:28.069
20	1:08.703	3:12.087
111	1:08.963	3:12.347
77	1:10.164	3:13.548
18	1:10.250	3:13.634
46	1:11.349	3:14.733
58	1:14.919	3:18.303
39	1:19.033	3:22.417
97	1:23.851	3:27.235
113	1:35.410	3:38.794

LAP 2

NO	BEHIND	LAP TIME
50		1:59.021
26	1.046	1:59.544
6	1.476	1:58.733
101	4.380	2:00.117
91	6.762	2:02.536
14	11.007	2:02.908
4	13.685	2:05.150
41	15.704	2:05.822
74	19.660	2:08.401
147	24.039	2:08.570
24	24.696	2:10.916
88	25.230	2:11.026
33	25.421	2:09.721
36	25.854	2:09.495
52	28.293	2:11.384
90	38.790	2:16.834
59	48.660	2:22.996
20	1:15.248	2:05.566
111	1:15.577	2:05.635
77	1:17.249	2:06.106
18	1:17.967	2:06.738
46	1:18.131	2:05.803
58	1:26.148	2:10.250
39	1:37.143	2:17.131
97	1:39.815	2:14.985

LAP 3

NO	BEHIND	LAP TIME
50		1:59.571
26	0.606	1:59.131
6	2.397	2:00.492
101	5.313	2:00.504
91	9.351	2:02.160
113	1 Lap	2:34.531
14	14.148	2:02.712
4	20.326	2:06.212
41	23.481	2:07.348
74	27.762	2:07.673
147	32.442	2:07.974
88	34.236	2:08.577
24	34.969	2:09.844
33	35.049	2:09.199
36	35.737	2:09.454
52	38.696	2:09.974
90	58.137	2:18.918
59	1:14.174	2:25.085
20	1:22.054	2:06.377
111	1:22.246	2:06.240
77	1:22.929	2:05.251
46	1:24.228	2:05.668
18	1:27.351	2:08.955
39	1:52.610	2:15.038
97	1:54.341	2:14.097

LAP 4

NO	BEHIND	LAP TIME
50		1:58.724
26	0.770	1:58.888
6	3.876	2:00.203
101	6.965	2:00.376
91	13.596	2:02.969
14	18.489	2:03.065
4	29.082	2:07.480
41	34.345	2:09.588
74	39.117	2:10.079
147	42.587	2:08.869
88	44.036	2:08.524
33	44.378	2:08.053
24	45.094	2:08.849
36	45.679	2:08.666
113	1 Lap	2:33.349
52	48.877	2:08.905
90	1:18.713	2:19.300
20	1:28.227	2:04.897
111	1:28.847	2:05.325
77	1:30.747	2:06.542
46	1:30.892	2:05.388
18	1:39.247	2:10.620
59	1:42.820	2:27.370

LAP 5

NO	BEHIND	LAP TIME
50		1:59.242
26	0.684	1:59.156
6	3.986	1:59.352
101	7.641	1:59.918
39	1 Lap	2:15.420
97	1 Lap	2:14.051
91	16.768	2:02.414
14	21.312	2:02.065
4	36.370	2:06.530
41	43.841	2:08.738
74	47.521	2:07.646
147	52.644	2:09.299
88	54.220	2:09.426
33	54.713	2:09.577
24	54.990	2:09.138
36	55.109	2:08.672
52	58.655	2:09.020
113	1 Lap	2:33.844
20	1:34.267	2:05.282
111	1:34.413	2:04.808
77	1:37.079	2:05.574
46	1:37.907	2:06.257
90	1:39.570	2:20.099
18	1:52.098	2:12.093

LAP 6

NO	BEHIND	LAP TIME
50		1:59.021
26	0.249	1:58.586
6	4.192	1:59.227
101	8.457	1:59.837
59	1 Lap	2:26.435
91	21.093	2:03.346
14	23.264	2:00.973
39	1 Lap	2:15.080
97	1 Lap	2:15.244
4	43.898	2:06.549
41	53.214	2:08.394
74	56.578	2:08.078
33	1:01.385	2:05.693
88	1:02.715	2:07.516
147	1:03.061	2:09.438
36	1:03.482	2:07.394
24	1:03.891	2:07.922
52	1:06.245	2:06.611
20	1:41.263	2:06.017
111	1:41.606	2:06.214
77	1:43.917	2:05.859
46	1:45.107	2:06.221
113	1 Lap	2:33.319

LAP 7

NO	BEHIND	LAP TIME
50		1:57.677
90	1 Lap	2:17.605
26	2.494	1:59.922
6	5.959	1:59.444
18	1 Lap	2:14.481
101	10.237	1:59.457
91	26.432	2:03.016
14	26.559	2:00.972
59	1 Lap	2:26.356
39	1 Lap	2:15.624
97	1 Lap	2:15.202
4	52.986	2:06.765
41	1:04.486	2:08.949
74	1:05.228	2:06.327
33	1:08.678	2:04.970
88	1:12.508	2:07.470
36	1:13.055	2:07.250
24	1:14.490	2:08.276
147	1:14.615	2:09.231
52	1:17.019	2:08.451
20	1:48.178	2:04.592
111	1:48.426	2:04.497
77	1:50.735	2:04.495
46	1:52.585	2:05.155

LAP 8

NO	BEHIND	LAP TIME
50		1:57.508
26	5.471	2:00.485
6	7.940	1:59.489
101	13.009	2:00.280
90	1 Lap	2:18.963
18	1 Lap	2:15.007
14	28.864	1:59.813
91	31.060	2:02.136
113	2 Laps	2:32.336
39	1 Lap	2:14.770
97	1 Lap	2:15.053
4	1:02.860	2:07.382
59	1 Lap	2:31.658
41	1:15.650	2:08.672
74	1:16.187	2:08.467
33	1:17.100	2:05.930
36	1:20.904	2:05.357
88	1:22.707	2:07.707
147	1:28.133	2:11.026
24	1:29.408	2:12.426
52	1:29.823	2:10.312
20	1:55.227	2:04.557
111	1:55.442	2:04.524
77	1:57.985	2:04.758

LAP 9

NO	BEHIND	LAP TIME
50		1:58.550
46	1 Lap	2:06.972
26	6.202	1:59.281
6	9.296	1:59.906
101	13.913	1:59.454
14	30.835	2:00.521
91	33.734	2:01.224
90	1 Lap	2:16.428
18	1 Lap	2:12.753
113	2 Laps	2:32.121
4	1:10.803	2:06.493
39	1 Lap	2:13.965
97	1 Lap	2:14.238
33	1:24.640	2:06.090
74	1:26.153	2:08.516
41	1:26.387	2:09.287
36	1:27.685	2:05.331
88	1:32.210	2:08.053
24	1:40.852	2:09.994
147	1:40.923	2:11.340
52	1:42.894	2:11.621
59	1 Lap	2:28.095

LAP 10

NO	BEHIND	LAP TIME
50		1:59.193
20	1 Lap	2:04.627
111	1 Lap	2:04.827
77	1 Lap	2:05.746
26	6.094	1:59.085
6	10.767	2:00.664
46	1 Lap	2:08.888
101	14.623	1:59.903
14	31.468	1:59.826
91	36.279	2:01.738
90	1 Lap	2:16.143
18	1 Lap	2:15.582
4	1:19.316	2:07.706
33	1:31.335	2:05.888
97	1 Lap	2:14.461
36	1:32.839	2:04.347
39	1 Lap	2:15.405
74	1:34.378	2:07.418
41	1:34.757	2:07.563
113	2 Laps	2:31.886
88	1:41.355	2:08.338
24	1:51.063	2:09.404
147	1:51.086	2:09.356
52	1:53.645	2:09.944
59	1 Lap	2:25.293

Weather / Track : Cloudy / Dry

Oulton Park International
Circuit Length = 2.6920 miles
Start: 10:58 Flag 11:18 End: 11:20

BMCRC - MRO Championships 2014 - Rnd 4 @ Oulton Park

DFDS Seaways Yamaha Past Masters & National Junior Cup/Senior 300 Series

RACE 4 - LAP ANALYSIS

DIFF = Difference To Personal Best Lap

P1 50 Graham HIGLETT

LAP	LAP TIME		DIFF	MPH	TIME OF DAY
1 -	2:03.384		5.876	78.54	11:00:21.909
2 -	1:59.021		1.513	81.42	11:02:20.930
3 -	1:59.571		2.063	81.05	11:04:20.501
4 -	1:58.724		1.216	81.62	11:06:19.225
5 -	1:59.242		1.734	81.27	11:08:18.467
6 -	1:59.021		1.513	81.42	11:10:17.488
7 -	1:57.677	(2)	0.169	82.35	11:12:15.165
8 -	***1:57.508***	**(1)**		***82.47***	***11:14:12.673***
9 -	1:58.550	(3)	1.042	81.74	11:16:11.223
10 -	1:59.193		1.685	81.30	11:18:10.416

P2 26 Simon BRABY

LAP	LAP TIME		DIFF	MPH	TIME OF DAY
1 -	2:03.907		5.321	78.21	11:00:22.432
2 -	1:59.544		0.958	81.06	11:02:21.976
3 -	1:59.131		0.545	81.34	11:04:21.107
4 -	1:58.888	(2)	0.302	81.51	11:06:19.995
5 -	1:59.156		0.570	81.33	11:08:19.151
6 -	***1:58.586***	**(1)**		***81.72***	***11:10:17.737***
7 -	1:59.922		1.336	80.81	11:12:17.659
8 -	2:00.485		1.899	80.43	11:14:18.144
9 -	1:59.281		0.695	81.24	11:16:17.425
10 -	1:59.085	(3)	0.499	81.38	11:18:16.510

P3 6 Matt BARBER

LAP	LAP TIME		DIFF	MPH	TIME OF DAY
1 -	2:05.148		6.415	77.43	11:00:23.673
2 -	***1:58.733***	**(1)**		***81.62***	***11:02:22.406***
3 -	2:00.492		1.759	80.43	11:04:22.898
4 -	2:00.203		1.470	80.62	11:06:23.101
5 -	1:59.352	(3)	0.619	81.19	11:08:22.453
6 -	1:59.227	(2)	0.494	81.28	11:10:21.680
7 -	1:59.444		0.711	81.13	11:12:21.124
8 -	1:59.489		0.756	81.10	11:14:20.613
9 -	1:59.906		1.173	80.82	11:16:20.519
10 -	2:00.664		1.931	80.31	11:18:21.183

P4 101 Andy DAVIES

LAP	LAP TIME		DIFF	MPH	TIME OF DAY
1 -	2:06.668		7.214	76.50	11:00:25.193
2 -	2:00.117		0.663	80.68	11:02:25.310
3 -	2:00.504		1.050	80.42	11:04:25.814
4 -	2:00.376		0.922	80.50	11:06:26.190
5 -	1:59.918		0.464	80.81	11:08:26.108
6 -	1:59.837	(3)	0.383	80.87	11:10:25.945
7 -	1:59.457	(2)	0.003	81.12	11:12:25.402
8 -	2:00.280		0.826	80.57	11:14:25.682
9 -	***1:59.454***	**(1)**		***81.12***	***11:16:25.136***
10 -	1:59.903		0.449	80.82	11:18:25.039

P5 14 Doug EDMONDSON

LAP	LAP TIME		DIFF	MPH	TIME OF DAY
1 -	2:10.504		10.691	74.26	11:00:29.029
2 -	2:02.908		3.095	78.85	11:02:31.937
3 -	2:02.712		2.899	78.97	11:04:34.649
4 -	2:03.065		3.252	78.74	11:06:37.714
5 -	2:02.065		2.252	79.39	11:08:39.779
6 -	2:00.973		1.160	80.11	11:10:40.752

DIFF = Difference To Personal Best Lap

7 -	2:00.972		1.159	80.11	11:12:41.724
8 -	***1:59.813***	**(1)**		***80.88***	***11:14:41.537***
9 -	2:00.521	(3)	0.708	80.41	11:16:42.058
10 -	1:59.826	(2)	0.013	80.87	11:18:41.884

P6 91 Andy WHEELER

LAP	LAP TIME		DIFF	MPH	TIME OF DAY
1 -	2:06.631		5.407	76.53	11:00:25.156
2 -	2:02.536		1.312	79.08	11:02:27.692
3 -	2:02.160		0.936	79.33	11:04:29.852
4 -	2:02.969		1.745	78.81	11:06:32.821
5 -	2:02.414		1.190	79.16	11:08:35.235
6 -	2:03.346		2.122	78.57	11:10:38.581
7 -	2:03.016		1.792	78.78	11:12:41.597
8 -	2:02.136	(3)	0.912	79.34	11:14:43.733
9 -	***2:01.224***	**(1)**		***79.94***	***11:16:44.957***
10 -	2:01.738	(2)	0.514	79.60	11:18:46.695

P7 4 Trevor SHARPE

LAP	LAP TIME		DIFF	MPH	TIME OF DAY
1 -	2:10.940		5.790	74.01	11:00:29.465
2 -	***2:05.150***	**(1)**		***77.43***	***11:02:34.615***
3 -	2:06.212	(2)	1.062	76.78	11:04:40.827
4 -	2:07.480		2.330	76.02	11:06:48.307
5 -	2:06.530		1.380	76.59	11:08:54.837
6 -	2:06.549		1.399	76.58	11:11:01.386
7 -	2:06.765		1.615	76.45	11:13:08.151
8 -	2:07.382		2.232	76.08	11:15:15.533
9 -	2:06.493	(3)	1.343	76.61	11:17:22.026
10 -	2:07.706		2.556	75.88	11:19:29.732

P8 33 Sacha GYTE

LAP	LAP TIME		DIFF	MPH	TIME OF DAY
1 -	2:18.105		13.135	70.17	11:00:36.630
2 -	2:09.721		4.751	74.70	11:02:46.351
3 -	2:09.199		4.229	75.01	11:04:55.550
4 -	2:08.053		3.083	75.68	11:07:03.603
5 -	2:09.577		4.607	74.79	11:09:13.180
6 -	2:05.693	(2)	0.723	77.10	11:11:18.873
7 -	***2:04.970***	**(1)**		***77.54***	***11:13:23.843***
8 -	2:05.930		0.960	76.95	11:15:29.773
9 -	2:06.090		1.120	76.86	11:17:35.863
10 -	2:05.888	(3)	0.918	76.98	11:19:41.751

P9 36 Paul DAVIES

LAP	LAP TIME		DIFF	MPH	TIME OF DAY
1 -	2:18.764		14.417	69.84	11:00:37.289
2 -	2:09.495		5.148	74.83	11:02:46.784
3 -	2:09.454		5.107	74.86	11:04:56.238
4 -	2:08.666		4.319	75.32	11:07:04.904
5 -	2:08.672		4.325	75.31	11:09:13.576
6 -	2:07.394		3.047	76.07	11:11:20.970
7 -	2:07.250		2.903	76.15	11:13:28.220
8 -	2:05.357	(3)	1.010	77.30	11:15:33.577
9 -	2:05.331	(2)	0.984	77.32	11:17:38.908
10 -	***2:04.347***	**(1)**		***77.93***	***11:19:43.255***

P10 74 Paul WHITBY

LAP	LAP TIME	DIFF	MPH	TIME OF DAY
1 -	2:13.664	7.337	72.50	11:00:32.189

Weather / Track : Cloudy / Dry

Oulton Park International
Circuit Length = 2.6920 miles
Start: 10:58 Flag 11:18 End: 11:20

BMCRC - MRO Championships 2014 - Rnd 4 @ Oulton Park

DFDS Seaways Yamaha Past Masters & National Junior Cup/Senior 300 Series

RACE 4 - LAP ANALYSIS

DIFF = Difference To Personal Best Lap

2 -	2:08.401	2.074	75.47	11:02:40.590
3 -	2:07.673	1.346	75.90	11:04:48.263
4 -	2:10.079	3.752	74.50	11:06:58.342
5 -	2:07.646 **(3)**	1.319	75.92	11:09:05.988
6 -	2:08.078	1.751	75.66	11:11:14.066
7 -	***2:06.327*** **(1)**		***76.71***	***11:13:20.393***
8 -	2:08.467	2.140	75.43	11:15:28.860
9 -	2:08.516	2.189	75.40	11:17:37.376
10 -	2:07.418 **(2)**	1.091	76.05	11:19:44.794

P11 41 Paul BOWLING

LAP	LAP TIME	DIFF	MPH	TIME OF DAY
1 -	2:12.287	6.465	73.25	11:00:30.812
2 -	***2:05.822*** **(1)**		***77.02***	***11:02:36.634***
3 -	2:07.348 **(2)**	1.526	76.10	11:04:43.982
4 -	2:09.588	3.766	74.78	11:06:53.570
5 -	2:08.738	2.916	75.27	11:09:02.308
6 -	2:08.394	2.572	75.48	11:11:10.702
7 -	2:08.949	3.127	75.15	11:13:19.651
8 -	2:08.672	2.850	75.31	11:15:28.323
9 -	2:09.287	3.465	74.95	11:17:37.610
10 -	2:07.563 **(3)**	1.741	75.97	11:19:45.173

P12 88 Michael STANLEY

LAP	LAP TIME	DIFF	MPH	TIME OF DAY
1 -	2:16.609	9.139	70.94	11:00:35.134
2 -	2:11.026	3.556	73.96	11:02:46.160
3 -	2:08.577	1.107	75.37	11:04:54.737
4 -	2:08.524	1.054	75.40	11:07:03.261
5 -	2:09.426	1.956	74.87	11:09:12.687
6 -	2:07.516 **(2)**	0.046	76.00	11:11:20.203
7 -	***2:07.470*** **(1)**		***76.02***	***11:13:27.673***
8 -	2:07.707 **(3)**	0.237	75.88	11:15:35.380
9 -	2:08.053	0.583	75.68	11:17:43.433
10 -	2:08.338	0.868	75.51	11:19:51.771

P13 24 Nick KENNETT

LAP	LAP TIME	DIFF	MPH	TIME OF DAY
1 -	2:16.185	8.263	71.16	11:00:34.710
2 -	2:10.916	2.994	74.02	11:02:45.626
3 -	2:09.844	1.922	74.63	11:04:55.470
4 -	2:08.849 **(3)**	0.927	75.21	11:07:04.319
5 -	2:09.138	1.216	75.04	11:09:13.457
6 -	***2:07.922*** **(1)**		***75.75***	***11:11:21.379***
7 -	2:08.276 **(2)**	0.354	75.55	11:13:29.655
8 -	2:12.426	4.504	73.18	11:15:42.081
9 -	2:09.994	2.072	74.55	11:17:52.075
10 -	2:09.404	1.482	74.89	11:20:01.479

P14 147 Derek SKINNER

LAP	LAP TIME	DIFF	MPH	TIME OF DAY
1 -	2:17.874	9.900	70.29	11:00:36.399
2 -	2:08.570 **(2)**	0.596	75.37	11:02:44.969
3 -	***2:07.974*** **(1)**		***75.72***	***11:04:52.943***
4 -	2:08.869 **(3)**	0.895	75.20	11:07:01.812
5 -	2:09.299	1.325	74.95	11:09:11.111
6 -	2:09.438	1.464	74.87	11:11:20.549
7 -	2:09.231	1.257	74.99	11:13:29.780
8 -	2:11.026	3.052	73.96	11:15:40.806
9 -	2:11.340	3.366	73.78	11:17:52.146
10 -	2:09.356	1.382	74.91	11:20:01.502

DIFF = Difference To Personal Best Lap

P15 52 Tim HALL

LAP	LAP TIME	DIFF	MPH	TIME OF DAY
1 -	2:19.314	12.703	69.56	11:00:37.839
2 -	2:11.384	4.773	73.76	11:02:49.223
3 -	2:09.974	3.363	74.56	11:04:59.197
4 -	2:08.905 **(3)**	2.294	75.18	11:07:08.102
5 -	2:09.020	2.409	75.11	11:09:17.122
6 -	***2:06.611*** **(1)**		***76.54***	***11:11:23.733***
7 -	2:08.451 **(2)**	1.840	75.44	11:13:32.184
8 -	2:10.312	3.701	74.36	11:15:42.496
9 -	2:11.621	5.010	73.63	11:17:54.117
10 -	2:09.944	3.333	74.58	11:20:04.061

P16 20 Joel MARKLUND

LAP	LAP TIME	DIFF	MPH	TIME OF DAY
1 -	3:12.087	1:07.530	50.45	11:01:30.612
2 -	2:05.566	1.009	77.18	11:03:36.178
3 -	2:06.377	1.820	76.68	11:05:42.555
4 -	2:04.897	0.340	77.59	11:07:47.452
5 -	2:05.282	0.725	77.35	11:09:52.734
6 -	2:06.017	1.460	76.90	11:11:58.751
7 -	2:04.592 **(2)**	0.035	77.78	11:14:03.343
8 -	***2:04.557*** **(1)**		***77.80***	***11:16:07.900***
9 -	2:04.627 **(3)**	0.070	77.76	11:18:12.527

P17 111 Ryan FOLKES

LAP	LAP TIME	DIFF	MPH	TIME OF DAY
1 -	3:12.347	1:07.850	50.38	11:01:30.872
2 -	2:05.635	1.138	77.13	11:03:36.507
3 -	2:06.240	1.743	76.76	11:05:42.747
4 -	2:05.325	0.828	77.32	11:07:48.072
5 -	2:04.808 **(3)**	0.311	77.64	11:09:52.880
6 -	2:06.214	1.717	76.78	11:11:59.094
7 -	***2:04.497*** **(1)**		***77.84***	***11:14:03.591***
8 -	2:04.524 **(2)**	0.027	77.82	11:16:08.115
9 -	2:04.827	0.330	77.63	11:18:12.942

P18 77 Steve JORDAN

LAP	LAP TIME	DIFF	MPH	TIME OF DAY
1 -	3:13.548	1:09.053	50.07	11:01:32.073
2 -	2:06.106	1.611	76.85	11:03:38.179
3 -	2:05.251 **(3)**	0.756	77.37	11:05:43.430
4 -	2:06.542	2.047	76.58	11:07:49.972
5 -	2:05.574	1.079	77.17	11:09:55.546
6 -	2:05.859	1.364	77.00	11:12:01.405
7 -	***2:04.495*** **(1)**		***77.84***	***11:14:05.900***
8 -	2:04.758 **(2)**	0.263	77.68	11:16:10.658
9 -	2:05.746	1.251	77.07	11:18:16.404

P19 46 Harry ROWLINGS

LAP	LAP TIME	DIFF	MPH	TIME OF DAY
1 -	3:14.733	1:09.578	49.76	11:01:33.258
2 -	2:05.803	0.648	77.03	11:03:39.061
3 -	2:05.668 **(3)**	0.513	77.11	11:05:44.729
4 -	2:05.388 **(2)**	0.233	77.29	11:07:50.117
5 -	2:06.257	1.102	76.75	11:09:56.374
6 -	2:06.221	1.066	76.78	11:12:02.595
7 -	***2:05.155*** **(1)**		***77.43***	***11:14:07.750***
8 -	2:06.972	1.817	76.32	11:16:14.722

Weather / Track : Cloudy / Dry

Oulton Park International
Circuit Length = 2.6920 miles
Start: 10:58 Flag 11:18 End: 11:20

BMCRC - MRO Championships 2014 - Rnd 4 @ Oulton Park

DFDS Seaways Yamaha Past Masters & National Junior Cup/Senior 300 Series

RACE 4 - LAP ANALYSIS

DIFF = Difference To Personal Best Lap

9 -	2:08.888	3.733	75.19	11:18:23.610

P20 90 Mark ELLERAY

LAP	LAP TIME	DIFF	MPH	TIME OF DAY
1 -	2:24.361	8.218	67.13	11:00:42.886
2 -	2:16.834 **(3)**	0.691	70.82	11:02:59.720
3 -	2:18.918	2.775	69.76	11:05:18.638
4 -	2:19.300	3.157	69.57	11:07:37.938
5 -	2:20.099	3.956	69.17	11:09:58.037
6 -	2:17.605	1.462	70.42	11:12:15.642
7 -	2:18.963	2.820	69.74	11:14:34.605
8 -	2:16.428 **(2)**	0.285	71.03	11:16:51.033
9 -	***2:16.143*** **(1)**		***71.18***	***11:19:07.176***

P21 18 Alex MURLEY

LAP	LAP TIME	DIFF	MPH	TIME OF DAY
1 -	3:13.634	1:06.896	50.04	11:01:32.159
2 -	***2:06.738*** **(1)**		***76.46***	***11:03:38.897***
3 -	2:08.955 **(2)**	2.217	75.15	11:05:47.852
4 -	2:10.620 **(3)**	3.882	74.19	11:07:58.472
5 -	2:12.093	5.355	73.36	11:10:10.565
6 -	2:14.481	7.743	72.06	11:12:25.046
7 -	2:15.007	8.269	71.78	11:14:40.053
8 -	2:12.753	6.015	73.00	11:16:52.806
9 -	2:15.582	8.844	71.47	11:19:08.388

P22 97 Reece GUYETT

LAP	LAP TIME	DIFF	MPH	TIME OF DAY
1 -	3:27.235	1:13.184	46.76	11:01:45.760
2 -	2:14.985	0.934	71.79	11:04:00.745
3 -	2:14.097 **(2)**	0.046	72.27	11:06:14.842
4 -	***2:14.051*** **(1)**		***72.29***	***11:08:28.893***
5 -	2:15.244	1.193	71.65	11:10:44.137
6 -	2:15.202	1.151	71.68	11:12:59.339
7 -	2:15.053	1.002	71.75	11:15:14.392
8 -	2:14.238 **(3)**	0.187	72.19	11:17:28.630
9 -	2:14.461	0.410	72.07	11:19:43.091

P23 39 Luke O'HIGGINS

LAP	LAP TIME	DIFF	MPH	TIME OF DAY
1 -	3:22.417	1:08.452	47.87	11:01:40.942
2 -	2:17.131	3.166	70.67	11:03:58.073
3 -	2:15.038 **(3)**	1.073	71.76	11:06:13.111
4 -	2:15.420	1.455	71.56	11:08:28.531
5 -	2:15.080	1.115	71.74	11:10:43.611
6 -	2:15.624	1.659	71.45	11:12:59.235
7 -	2:14.770 **(2)**	0.805	71.90	11:15:14.005
8 -	***2:13.965*** **(1)**		***72.34***	***11:17:27.970***
9 -	2:15.405	1.440	71.57	11:19:43.375

P24 59 Neil HESMAN

LAP	LAP TIME	DIFF	MPH	TIME OF DAY
1 -	2:28.069	5.073	65.45	11:00:46.594
2 -	***2:22.996*** **(1)**		***67.77***	***11:03:09.590***
3 -	2:25.085 **(2)**	2.089	66.79	11:05:34.675
4 -	2:27.370	4.374	65.76	11:08:02.045
5 -	2:26.435	3.439	66.18	11:10:28.480
6 -	2:26.356	3.360	66.21	11:12:54.836
7 -	2:31.658	8.662	63.90	11:15:26.494
8 -	2:28.095	5.099	65.43	11:17:54.589

DIFF = Difference To Personal Best Lap

9 -	2:25.293 **(3)**	2.297	66.70	11:20:19.882

P25 113 Dean BRADLEY

LAP	LAP TIME	DIFF	MPH	TIME OF DAY
1 -	3:38.794	1:06.908	44.29	11:01:57.319
2 -	2:34.531	2.645	62.71	11:04:31.850
3 -	2:33.349	1.463	63.19	11:07:05.199
4 -	2:33.844	1.958	62.99	11:09:39.043
5 -	2:33.319	1.433	63.21	11:12:12.362
6 -	2:32.336 **(3)**	0.450	63.61	11:14:44.698
7 -	2:32.121 **(2)**	0.235	63.70	11:17:16.819
8 -	***2:31.886*** **(1)**		***63.80***	***11:19:48.705***

P26 58 Chris ROSE

LAP	LAP TIME	DIFF	MPH	TIME OF DAY
1 -	3:18.303 **(2)**	1:08.053	48.87	11:01:36.828
2 -	***2:10.250*** **(1)**		***74.40***	***11:03:47.078***

P27 68 Kevin MARSHALL

LAP	LAP TIME	DIFF	MPH	TIME OF DAY
1 -	***2:18.462*** **(1)**		***69.99***	***11:00:36.987***

Weather / Track : Cloudy / Dry

Oulton Park International
Circuit Length = 2.6920 miles
Start: 10:58 Flag 11:18 End: 11:20

Kawasaki

DFDS SEAWAYS

BMCRC - MRO Championships 2014 - Rnd 4 @ Oulton Park

DFDS Seaways Yamaha Past Masters & National Junior Cup/Senior 300 Series

RACE 12 - GRID



Oulton Park International
Circuit Length = 2.6920 miles

These results are provisional until the conclusion of any judicial and technical matters.

Clerk Of Course :		Timekeeper :

Results can be found at www.tsl-timing.com

Printed - 11:27 Monday, 26 May 2014

TSL SPORTS TIMING
TIMING SOLUTIONS LTD

MRO

BMCRC - MRO Championships 2014 - Rnd 4 @ Oulton Park

DFDS Seaways Yamaha Past Masters

RACE 12 - CLASSIFICATION - AMENDED

POS	NO	CL	PIC	NAME	ENTRY	LAPS	TIME	GAP	DIFF	MPH	BEST	ON
1	**50**		1	Graham HIGLETT	Yamaha - Face to Face Finance	**10**	19:47.270			81.62	**1:57.492**	5
2	**14**		2	Doug EDMONDSON	Yamaha - Wave Racing	**10**	20:00.582	**13.312**	13.312	80.72	**1:58.161**	10
3	**26**		3	Simon BRABY	Yamaha -	**10**	20:01.279	**14.009**	0.697	80.67	**1:58.300**	10
4	**101**		4	Andy DAVIES	Yamaha - Gibson	**10**	20:02.308	**15.038**	1.029	80.60	**1:57.983**	10
5	**6**		5	Matt BARBER	Yamaha -	**10**	20:22.996	**35.726**	20.688	79.24	**2:00.882**	2
6	**33**	R	1	Sacha GYTE	Yamaha -	**10**	21:16.500	**1:29.230**	53.504	75.92	**2:05.752**	7
7	**74**	C	1	Paul WHITBY	Yamaha -	**10**	21:16.611	**1:29.341**	0.111	75.91	**2:06.231**	7
8	**36**		6	Paul DAVIES	Yamaha - KDS	**10**	21:17.269	**1:29.999**	0.658	75.87	**2:05.312**	9
9	**41**	C	2	Paul BOWLING	Yamaha - Icewatch	**10**	21:17.581	**1:30.311**	0.312	75.85	**2:05.890**	9
10	**61**	C	3	James SHARPE	Yamaha - Barnack Group	**10**	21:36.071	**1:48.801**	18.490	74.77	**2:07.335**	6
11	**24**		7	Nick KENNETT	Yamaha -	**10**	21:36.325	**1:49.055**	0.254	74.75	**2:08.017**	9
12	**88**	R	2	Michael STANLEY	Yamaha -	**10**	21:37.001	**1:49.731**	0.676	74.72	**2:07.768**	10
13	**38**		8	Michael WAKE	Yamaha - Tony's Big Bikes	**10**	21:37.411	**1:50.141**	0.410	74.69	**2:07.128**	4
14	**68**	C	4	Kevin MARSHALL	Yamaha -	**10**	21:38.806	**1:51.536**	1.395	74.61	**2:06.765**	7
15	**52**	R	3	Tim HALL	Yamaha -	**10**	21:39.651	**1:52.381**	0.845	74.56	**2:06.819**	6
16	**90**	C	5	Mark ELLERAY	Yamaha - Abbot Solutions	**9**	20:49.712	**1 Lap**	1 Lap	69.79	**2:16.754**	7
17	**59**		9	Neil HESMAN	Yamaha - Farkham Hall Racing	**9**	21:27.780	**1 Lap**	38.068	67.73	**2:21.135**	9
					NOT CLASSIFIED							
DNF	**4**	C		Trevor SHARPE	Yamaha - Barnack Group	**7**	14:54.410	**3 Laps**	2 Laps	75.84	**2:05.697**	7
DNF	**58**	S		Chris ROSE	Yamaha - Rose MOT Centre	**5**	10:35.461	**5 Laps**	2 Laps	76.25	**2:02.203**	2
DNF	**147**			Derek SKINNER	Yamaha -	**5**	11:07.206	**5 Laps**	31.745	72.62	**2:11.119**	4
					FASTEST LAP							
	50			Graham HIGLETT	Yamaha - Face to Face Finance	**5**	1:57.492	82.48 mph		132.74 kph		
	4	C		Trevor SHARPE	Yamaha - Barnack Group	**7**	2:05.697	77.10 mph		124.08 kph		
	33	R		Sacha GYTE	Yamaha -	**7**	2:05.752	77.06 mph		124.02 kph		

Weather / Track : Cloudy / Dry

These results are provisional until the conclusion of any judicial and technical matters.

Oulton Park International
Circuit Length = 2.6920 miles
Start: 15:49 Flag 16:09 End: 16:11

Clerk Of Course :		Timekeeper :

Results can be found at www.tsl-timing.com

Printed - 16:40 Monday, 26 May 2014

BMCRC - MRO Championships 2014 - Rnd 4 @ Oulton Park

Kawasaki

National Junior Cup/Senior 300 Series

RACE 12 - CLASSIFICATION - AMENDED

POS	NO	CL	PIC	NAME	ENTRY	LAPS	TIME	GAP	DIFF	MPH	BEST	ON
1	**111**	J	*1*	Ryan FOLKES	Kawasaki -	**10**	21:37.865			74.67	**2:01.938**	5
2	**20**	J	*2*	Joel MARKLUND	Kawasaki -	**10**	21:44.638	**6.773**	6.773	74.28	**2:03.372**	3
3	**77**	S	*1*	Steve JORDAN	Kawasaki - Steve Jordan/Bernard Elliott	**9**	20:01.749	**1 Lap**	1 Lap	72.57	**2:05.401**	2
4	**46**	J	*3*	Harry ROWLINGS	Kawasaki - Mum & Dad	**9**	20:17.896	**1 Lap**	16.147	71.61	**2:07.100**	2
5	**18**	J	*4*	Alex MURLEY	Kawasaki - Redfern Stevens Ltd	**9**	20:25.236	**1 Lap**	7.340	71.18	**2:08.061**	9
6	**39**	J	*5*	Luke O'HIGGINS	Kawasaki -	**9**	20:58.909	**1 Lap**	33.673	69.28	**2:11.646**	4
7	**97**	J	*6*	Reece GUYETT	Kawasaki - Rose MOT Centre	**9**	20:58.950	**1 Lap**	0.041	69.28	**2:11.056**	9
8	**113**	J	*7*	Dean BRADLEY	Kawasaki -	**8**	21:13.030	**2 Laps**	1 Lap	60.90	**2:30.543**	8

FASTEST LAP

111	J	Ryan FOLKES	Kawasaki -	**5**	2:01.938	79.47 mph	127.90 kph
77	S	Steve JORDAN	Kawasaki - Steve Jordan/Bernard Elliott	**2**	2:05.401	77.28 mph	124.37 kph

Weather / Track : Cloudy / Dry

These results are provisional until the conclusion of any judicial and technical matters.

Oulton Park International
Circuit Length = 2.6920 miles
Start: 15:49 Flag 16:09 End: 16:11

Clerk Of Course :		Timekeeper :

Results can be found at www.tsl-timing.com

Printed - 16:44 Monday, 26 May 2014

BRITISH MOTOR CYCLE RACING CLUB

TSL SPORTS TIMING TIMING SOLUTIONS LTD

MRO

BMCRC - MRO Championships 2014 - Rnd 4 @ Oulton Park

DFDS Seaways Yamaha Past Masters & National Junior Cup/Senior 300 Series

RACE 12 - LAP CHART

LAP 1

NO	BEHIND	LAP TIME
50		2:03.517
6	1.162	2:04.679
101	1.662	2:05.179
26	1.913	2:05.430
14	2.121	2:05.638
58	7.919	2:11.436
4	8.653	2:12.170
74	9.170	2:12.687
33	10.309	2:13.826
41	10.736	2:14.253
88	11.965	2:15.482
36	13.889	2:17.406
24	14.101	2:17.618
61	14.681	2:18.198
38	15.199	2:18.716
52	15.544	2:19.061
68	16.725	2:20.242
147	17.237	2:20.754
90	22.335	2:25.852
59	24.416	2:27.933
20	1:00.919	3:04.436
111	1:01.099	3:04.616
77	1:02.853	3:06.370
46	1:07.787	3:11.304
18	1:08.183	3:11.700
39	1:09.824	3:13.341
97	1:11.829	3:15.346
113	1:25.993	3:29.510

LAP 2

NO	BEHIND	LAP TIME
50		1:57.892
101	3.839	2:00.069
6	4.152	2:00.882
26	4.180	2:00.159
14	5.460	2:01.231
58	12.230	2:02.203
74	18.886	2:07.608
4	19.194	2:08.433
33	19.835	2:07.418
41	21.394	2:08.550
88	22.638	2:08.565
36	23.082	2:07.085
24	26.156	2:09.947
61	26.518	2:09.729
38	26.893	2:09.586
52	27.767	2:10.115
68	28.606	2:09.773
147	30.793	2:11.448
90	42.941	2:18.498
59	47.838	2:21.314
111	1:06.278	2:03.071
20	1:07.127	2:04.100
77	1:10.362	2:05.401
46	1:16.995	2:07.100
18	1:18.500	2:08.209
39	1:24.591	2:12.659
97	1:25.825	2:11.888

LAP 3

NO	BEHIND	LAP TIME
50		1:57.645
113	1 Lap	2:31.498
26	6.747	2:00.212
101	7.157	2:00.963
14	7.696	1:59.881
6	9.099	2:02.592
58	18.326	2:03.741
4	29.236	2:07.687
33	29.593	2:07.403
74	29.932	2:08.691
41	31.416	2:07.667
36	32.499	2:07.062
88	34.132	2:09.139
24	37.596	2:09.085
38	37.834	2:08.586
61	38.358	2:09.485
52	40.248	2:10.126
68	41.186	2:10.225
147	44.480	2:11.332
90	1:03.430	2:18.134
111	1:10.677	2:02.044
59	1:12.782	2:22.589
20	1:12.854	2:03.372
77	1:19.207	2:06.490
46	1:26.701	2:07.351
18	1:30.590	2:09.735
39	1:39.091	2:12.145
97	1:40.129	2:11.949

LAP 4

NO	BEHIND	LAP TIME
50		1:57.832
101	8.959	1:59.634
26	9.153	2:00.238
14	10.494	2:00.630
6	12.596	2:01.329
58	23.477	2:02.983
113	1 Lap	2:33.566
4	38.660	2:07.256
33	38.884	2:07.123
74	39.298	2:07.198
41	40.148	2:06.564
36	41.285	2:06.618
88	45.190	2:08.890
38	47.130	2:07.128
24	48.614	2:08.850
61	48.951	2:08.425
52	52.213	2:09.797
68	52.661	2:09.307
147	57.767	2:11.119
111	1:14.960	2:02.115
20	1:18.987	2:03.965
90	1:26.066	2:20.468
77	1:28.435	2:07.060
46	1:36.808	2:07.939
59	1:38.352	2:23.402
18	1:42.592	2:09.834
39	1:52.905	2:11.646
97	1:53.754	2:11.457

LAP 5

NO	BEHIND	LAP TIME
50		1:57.492
101	10.872	1:59.405
26	11.298	1:59.637
14	11.423	1:58.421
6	16.224	2:01.120
58	41.083	2:15.098 **P**
33	48.138	2:06.746
4	48.221	2:07.053
74	48.918	2:07.112
41	50.487	2:07.831
36	50.834	2:07.041
88	57.702	2:10.004
38	57.862	2:08.224
24	59.705	2:08.583
61	1:00.014	2:08.555
68	1:03.340	2:08.171
52	1:04.319	2:09.598
147	1:12.828	2:12.553
113	1 Lap	2:33.043
111	1:19.406	2:01.938
20	1:25.902	2:04.407
77	1:38.054	2:07.111
90	1:46.847	2:18.273
46	1:47.793	2:08.477
18	1:55.757	2:10.657

LAP 6

NO	BEHIND	LAP TIME
50		1:59.075
59	1 Lap	2:21.624
39	1 Lap	2:13.039
97	1 Lap	2:12.275
101	10.993	1:59.196
26	11.230	1:59.007
14	11.362	1:59.014
6	18.847	2:01.698
4	55.260	2:06.114
33	55.998	2:06.935
74	56.110	2:06.267
41	58.000	2:06.588
36	58.316	2:06.557
88	1:07.443	2:08.816
38	1:07.640	2:08.853
61	1:08.274	2:07.335
24	1:08.958	2:08.328
68	1:11.381	2:07.116
52	1:12.063	2:06.819
111	1:23.382	2:03.051
20	1:31.580	2:04.753
113	1 Lap	2:31.584
77	1:46.143	2:07.164
46	1:57.498	2:08.780

LAP 7

NO	BEHIND	LAP TIME
50		1:58.644
90	1 Lap	2:17.154
18	1 Lap	2:08.463
101	12.323	1:59.974
26	12.471	1:59.885
14	12.709	1:59.991
6	22.743	2:02.540
97	1 Lap	2:14.971
39	1 Lap	2:15.445
59	1 Lap	2:25.772
4	1:02.313	2:05.697
33	1:03.106	2:05.752
74	1:03.697	2:06.231
41	1:05.449	2:06.093
36	1:06.216	2:06.544
88	1:17.633	2:08.834
61	1:18.006	2:08.376
38	1:18.760	2:09.764
24	1:19.057	2:08.743
68	1:19.502	2:06.765
52	1:21.649	2:08.230
111	1:27.715	2:02.977
20	1:37.647	2:04.711
77	1:55.053	2:07.554

LAP 8

NO	BEHIND	LAP TIME
50		1:58.957
46	1 Lap	2:08.620
26	12.382	1:58.868
14	12.615	1:58.863
101	14.281	2:00.915
18	1 Lap	2:09.569
113	2 Laps	2:31.021
90	1 Lap	2:16.754
6	26.528	2:02.742
97	1 Lap	2:13.975
39	1 Lap	2:13.691
59	1 Lap	2:22.528
33	1:10.887	2:06.738
74	1:11.535	2:06.795
36	1:13.582	2:06.323
41	1:13.868	2:07.376
61	1:26.830	2:07.781
88	1:28.252	2:09.576
24	1:28.421	2:08.321
38	1:28.873	2:09.070
68	1:29.150	2:08.605
52	1:30.029	2:07.337
111	1:31.454	2:02.696
20	1:43.560	2:04.870

LAP 9

NO	BEHIND	LAP TIME
50		1:58.012
77	1 Lap	2:06.978
14	13.355	1:58.752
26	13.913	1:59.543
101	15.259	1:58.990
46	1 Lap	2:08.556
18	1 Lap	2:09.008
6	30.515	2:01.999
90	1 Lap	2:17.273
113	2 Laps	2:32.265
39	1 Lap	2:15.230
97	1 Lap	2:16.033
59	1 Lap	2:21.483
33	1:20.032	2:07.157
74	1:20.284	2:06.761
36	1:20.882	2:05.312
41	1:21.746	2:05.890
61	1:38.038	2:09.220
24	1:38.426	2:08.017
88	1:40.167	2:09.927
38	1:40.645	2:09.784
111	1:40.997	2:07.555
68	1:41.031	2:09.893
52	1:42.128	2:10.111
20	1:50.877	2:05.329

LAP 10

NO	BEHIND	LAP TIME
50		1:58.204
14	13.312	1:58.161
26	14.009	1:58.300
77	1 Lap	2:07.621
101	15.038	1:57.983
46	1 Lap	2:09.769
6	35.726	2:03.415
18	1 Lap	2:08.061
90	1 Lap	2:17.306
39	1 Lap	2:11.713
97	1 Lap	2:11.056
113	2 Laps	2:30.543
33	1:29.230	2:07.402
74	1:29.341	2:07.261
36	1:29.999	2:07.321
41	1:30.311	2:06.769
59	1 Lap	2:21.135
61	1:48.801	2:08.967
24	1:49.055	2:08.833
88	1:49.731	2:07.768
38	1:50.141	2:07.700
111	1:50.595	2:07.802
68	1:51.536	2:08.709
52	1:52.381	2:08.457
20	1:57.368	2:04.695

Weather / Track : Cloudy / Dry

Oulton Park International
Circuit Length = 2.6920 miles
Start: 15:49 Flag 16:09 End: 16:11

Results can be found at www.tsl-timing.com

Printed - 16:13 Monday, 26 May 2014

BMCRC - MRO Championships 2014 - Rnd 4 @ Oulton Park

DFDS Seaways Yamaha Past Masters & National Junior Cup/Senior 300 Series

RACE 12 - LAP ANALYSIS

DIFF = Difference To Personal Best Lap

P1 50 Graham HIGLETT

LAP	LAP TIME		DIFF	MPH	TIME OF DAY
1 -	2:03.517		6.025	78.46	15:51:46.872
2 -	1:57.892		0.400	82.20	15:53:44.764
3 -	1:57.645	(2)	0.153	82.37	15:55:42.409
4 -	1:57.832	(3)	0.340	82.24	15:57:40.241
5 -	***1:57.492***	**(1)**		***82.48***	***15:59:37.733***
6 -	1:59.075		1.583	81.38	16:01:36.808
7 -	1:58.644		1.152	81.68	16:03:35.452
8 -	1:58.957		1.465	81.46	16:05:34.409
9 -	1:58.012		0.520	82.12	16:07:32.421
10 -	1:58.204		0.712	81.98	16:09:30.625

P2 14 Doug EDMONDSON

LAP	LAP TIME		DIFF	MPH	TIME OF DAY
1 -	2:05.638		7.477	77.13	15:51:48.993
2 -	2:01.231		3.070	79.94	15:53:50.224
3 -	1:59.881		1.720	80.84	15:55:50.105
4 -	2:00.630		2.469	80.33	15:57:50.735
5 -	1:58.421	(2)	0.260	81.83	15:59:49.156
6 -	1:59.014		0.853	81.42	16:01:48.170
7 -	1:59.991		1.830	80.76	16:03:48.161
8 -	1:58.863		0.702	81.53	16:05:47.024
9 -	1:58.752	(3)	0.591	81.60	16:07:45.776
10 -	***1:58.161***	**(1)**		***82.01***	***16:09:43.937***

P3 26 Simon BRABY

LAP	LAP TIME		DIFF	MPH	TIME OF DAY
1 -	2:05.430		7.130	77.26	15:51:48.785
2 -	2:00.159		1.859	80.65	15:53:48.944
3 -	2:00.212		1.912	80.61	15:55:49.156
4 -	2:00.238		1.938	80.60	15:57:49.394
5 -	1:59.637		1.337	81.00	15:59:49.031
6 -	1:59.007	(3)	0.707	81.43	16:01:48.038
7 -	1:59.885		1.585	80.83	16:03:47.923
8 -	1:58.868	(2)	0.568	81.52	16:05:46.791
9 -	1:59.543		1.243	81.06	16:07:46.334
10 -	***1:58.300***	**(1)**		***81.92***	***16:09:44.634***

P4 101 Andy DAVIES

LAP	LAP TIME		DIFF	MPH	TIME OF DAY
1 -	2:05.179		7.196	77.41	15:51:48.534
2 -	2:00.069		2.086	80.71	15:53:48.603
3 -	2:00.963		2.980	80.11	15:55:49.566
4 -	1:59.634		1.651	81.00	15:57:49.200
5 -	1:59.405		1.422	81.16	15:59:48.605
6 -	1:59.196	(3)	1.213	81.30	16:01:47.801
7 -	1:59.974		1.991	80.77	16:03:47.775
8 -	2:00.915		2.932	80.14	16:05:48.690
9 -	1:58.990	(2)	1.007	81.44	16:07:47.680
10 -	***1:57.983***	**(1)**		***82.14***	***16:09:45.663***

P5 6 Matt BARBER

LAP	LAP TIME		DIFF	MPH	TIME OF DAY
1 -	2:04.679		3.797	77.72	15:51:48.034
2 -	***2:00.882***	**(1)**		***80.17***	***15:53:48.916***
3 -	2:02.592		1.710	79.05	15:55:51.508
4 -	2:01.329	(3)	0.447	79.87	15:57:52.837
5 -	2:01.120	(2)	0.238	80.01	15:59:53.957
6 -	2:01.698		0.816	79.63	16:01:55.655

DIFF = Difference To Personal Best Lap

7 -	2:02.540	1.658	79.08	16:03:58.195
8 -	2:02.742	1.860	78.95	16:06:00.937
9 -	2:01.999	1.117	79.43	16:08:02.936
10 -	2:03.415	2.533	78.52	16:10:06.351

P6 33 Sacha GYTE

LAP	LAP TIME		DIFF	MPH	TIME OF DAY
1 -	2:13.826		8.074	72.41	15:51:57.181
2 -	2:07.418		1.666	76.05	15:54:04.599
3 -	2:07.403		1.651	76.06	15:56:12.002
4 -	2:07.123		1.371	76.23	15:58:19.125
5 -	2:06.746	(3)	0.994	76.46	16:00:25.871
6 -	2:06.935		1.183	76.34	16:02:32.806
7 -	***2:05.752***	**(1)**		***77.06***	***16:04:38.558***
8 -	2:06.738	(2)	0.986	76.46	16:06:45.296
9 -	2:07.157		1.405	76.21	16:08:52.453
10 -	2:07.402		1.650	76.06	16:10:59.855

P7 74 Paul WHITBY

LAP	LAP TIME		DIFF	MPH	TIME OF DAY
1 -	2:12.687		6.456	73.03	15:51:56.042
2 -	2:07.608		1.377	75.94	15:54:03.650
3 -	2:08.691		2.460	75.30	15:56:12.341
4 -	2:07.198		0.967	76.19	15:58:19.539
5 -	2:07.112		0.881	76.24	16:00:26.651
6 -	2:06.267	(2)	0.036	76.75	16:02:32.918
7 -	***2:06.231***	**(1)**		***76.77***	***16:04:39.149***
8 -	2:06.795		0.564	76.43	16:06:45.944
9 -	2:06.761	(3)	0.530	76.45	16:08:52.705
10 -	2:07.261		1.030	76.15	16:10:59.966

P8 36 Paul DAVIES

LAP	LAP TIME		DIFF	MPH	TIME OF DAY
1 -	2:17.406		12.094	70.53	15:52:00.761
2 -	2:07.085		1.773	76.25	15:54:07.846
3 -	2:07.062		1.750	76.27	15:56:14.908
4 -	2:06.618		1.306	76.53	15:58:21.526
5 -	2:07.041		1.729	76.28	16:00:28.567
6 -	2:06.557		1.245	76.57	16:02:35.124
7 -	2:06.544	(3)	1.232	76.58	16:04:41.668
8 -	2:06.323	(2)	1.011	76.71	16:06:47.991
9 -	***2:05.312***	**(1)**		***77.33***	***16:08:53.303***
10 -	2:07.321		2.009	76.11	16:11:00.624

P9 41 Paul BOWLING

LAP	LAP TIME		DIFF	MPH	TIME OF DAY
1 -	2:14.253		8.363	72.18	15:51:57.608
2 -	2:08.550		2.660	75.38	15:54:06.158
3 -	2:07.667		1.777	75.91	15:56:13.825
4 -	2:06.564	(3)	0.674	76.57	15:58:20.389
5 -	2:07.831		1.941	75.81	16:00:28.220
6 -	2:06.588		0.698	76.55	16:02:34.808
7 -	2:06.093	(2)	0.203	76.85	16:04:40.901
8 -	2:07.376		1.486	76.08	16:06:48.277
9 -	***2:05.890***	**(1)**		***76.98***	***16:08:54.167***
10 -	2:06.769		0.879	76.44	16:11:00.936

P10 61 James SHARPE

LAP	LAP TIME		DIFF	MPH	TIME OF DAY
1 -	2:18.198		10.863	70.12	15:52:01.553

Weather / Track : Cloudy / Dry

Oulton Park International
Circuit Length = 2.6920 miles
Start: 15:49 Flag 16:09 End: 16:11

BMCRC - MRO Championships 2014 - Rnd 4 @ Oulton Park

DFDS Seaways Yamaha Past Masters & National Junior Cup/Senior 300 Series

RACE 12 - LAP ANALYSIS

DIFF = Difference To Personal Best Lap

2 -	2:09.729	2.394	74.70	15:54:11.282
3 -	2:09.485	2.150	74.84	15:56:20.767
4 -	2:08.425	1.090	75.46	15:58:29.192
5 -	2:08.555	1.220	75.38	16:00:37.747
6 -	***2:07.335*** **(1)**		***76.10***	***16:02:45.082***
7 -	2:08.376 **(3)**	1.041	75.49	16:04:53.458
8 -	2:07.781 **(2)**	0.446	75.84	16:07:01.239
9 -	2:09.220	1.885	74.99	16:09:10.459
10 -	2:08.967	1.632	75.14	16:11:19.426

P11 24 Nick KENNETT

LAP	LAP TIME	DIFF	MPH	TIME OF DAY
1 -	2:17.618	9.601	70.42	15:52:00.973
2 -	2:09.947	1.930	74.57	15:54:10.920
3 -	2:09.085	1.068	75.07	15:56:20.005
4 -	2:08.850	0.833	75.21	15:58:28.855
5 -	2:08.583	0.566	75.37	16:00:37.438
6 -	2:08.328 **(3)**	0.311	75.51	16:02:45.766
7 -	2:08.743	0.726	75.27	16:04:54.509
8 -	2:08.321 **(2)**	0.304	75.52	16:07:02.830
9 -	***2:08.017*** **(1)**		***75.70***	***16:09:10.847***
10 -	2:08.833	0.816	75.22	16:11:19.680

P12 88 Michael STANLEY

LAP	LAP TIME	DIFF	MPH	TIME OF DAY
1 -	2:15.482	7.714	71.53	15:51:58.837
2 -	2:08.565 **(2)**	0.797	75.38	15:54:07.402
3 -	2:09.139	1.371	75.04	15:56:16.541
4 -	2:08.890	1.122	75.19	15:58:25.431
5 -	2:10.004	2.236	74.54	16:00:35.435
6 -	2:08.816 **(3)**	1.048	75.23	16:02:44.251
7 -	2:08.834	1.066	75.22	16:04:53.085
8 -	2:09.576	1.808	74.79	16:07:02.661
9 -	2:09.927	2.159	74.59	16:09:12.588
10 -	***2:07.768*** **(1)**		***75.85***	***16:11:20.356***

P13 38 Michael WAKE

LAP	LAP TIME	DIFF	MPH	TIME OF DAY
1 -	2:18.716	11.588	69.86	15:52:02.071
2 -	2:09.586	2.458	74.78	15:54:11.657
3 -	2:08.586	1.458	75.36	15:56:20.243
4 -	***2:07.128*** **(1)**		***76.23***	***15:58:27.371***
5 -	2:08.224 **(3)**	1.096	75.58	16:00:35.595
6 -	2:08.853	1.725	75.21	16:02:44.448
7 -	2:09.764	2.636	74.68	16:04:54.212
8 -	2:09.070	1.942	75.08	16:07:03.282
9 -	2:09.784	2.656	74.67	16:09:13.066
10 -	2:07.700 **(2)**	0.572	75.89	16:11:20.766

P14 111 Ryan FOLKES

LAP	LAP TIME	DIFF	MPH	TIME OF DAY
1 -	3:04.616	1:02.678	52.49	15:52:47.971
2 -	2:03.071	1.133	78.74	15:54:51.042
3 -	2:02.044 **(2)**	0.106	79.40	15:56:53.086
4 -	2:02.115 **(3)**	0.177	79.36	15:58:55.201
5 -	***2:01.938*** **(1)**		***79.47***	***16:00:57.139***
6 -	2:03.051	1.113	78.75	16:03:00.190
7 -	2:02.977	1.039	78.80	16:05:03.167
8 -	2:02.696	0.758	78.98	16:07:05.863
9 -	2:07.555	5.617	75.97	16:09:13.418
10 -	2:07.802	5.864	75.83	16:11:21.220

DIFF = Difference To Personal Best Lap

P15 68 Kevin MARSHALL

LAP	LAP TIME	DIFF	MPH	TIME OF DAY
1 -	2:20.242	13.477	69.10	15:52:03.597
2 -	2:09.773	3.008	74.67	15:54:13.370
3 -	2:10.225	3.460	74.41	15:56:23.595
4 -	2:09.307	2.542	74.94	15:58:32.902
5 -	2:08.171 **(3)**	1.406	75.61	16:00:41.073
6 -	2:07.116 **(2)**	0.351	76.23	16:02:48.189
7 -	***2:06.765*** **(1)**		***76.45***	***16:04:54.954***
8 -	2:08.605	1.840	75.35	16:07:03.559
9 -	2:09.893	3.128	74.60	16:09:13.452
10 -	2:08.709	1.944	75.29	16:11:22.161

P16 52 Tim HALL

LAP	LAP TIME	DIFF	MPH	TIME OF DAY
1 -	2:19.061	12.242	69.69	15:52:02.416
2 -	2:10.115	3.296	74.48	15:54:12.531
3 -	2:10.126	3.307	74.47	15:56:22.657
4 -	2:09.797	2.978	74.66	15:58:32.454
5 -	2:09.598	2.779	74.77	16:00:42.052
6 -	***2:06.819*** **(1)**		***76.41***	***16:02:48.871***
7 -	2:08.230 **(3)**	1.411	75.57	16:04:57.101
8 -	2:07.337 **(2)**	0.518	76.10	16:07:04.438
9 -	2:10.111	3.292	74.48	16:09:14.549
10 -	2:08.457	1.638	75.44	16:11:23.006

P17 20 Joel MARKLUND

LAP	LAP TIME	DIFF	MPH	TIME OF DAY
1 -	3:04.436	1:01.064	52.54	15:52:47.791
2 -	2:04.100 **(3)**	0.728	78.09	15:54:51.891
3 -	***2:03.372*** **(1)**		***78.55***	***15:56:55.263***
4 -	2:03.965 **(2)**	0.593	78.17	15:58:59.228
5 -	2:04.407	1.035	77.89	16:01:03.635
6 -	2:04.753	1.381	77.68	16:03:08.388
7 -	2:04.711	1.339	77.71	16:05:13.099
8 -	2:04.870	1.498	77.61	16:07:17.969
9 -	2:05.329	1.957	77.32	16:09:23.298
10 -	2:04.695	1.323	77.72	16:11:27.993

P18 77 Steve JORDAN

LAP	LAP TIME	DIFF	MPH	TIME OF DAY
1 -	3:06.370	1:00.969	52.00	15:52:49.725
2 -	***2:05.401*** **(1)**		***77.28***	***15:54:55.126***
3 -	2:06.490 **(2)**	1.089	76.61	15:57:01.616
4 -	2:07.060	1.659	76.27	15:59:08.676
5 -	2:07.111	1.710	76.24	16:01:15.787
6 -	2:07.164	1.763	76.21	16:03:22.951
7 -	2:07.554	2.153	75.97	16:05:30.505
8 -	2:06.978 **(3)**	1.577	76.32	16:07:37.483
9 -	2:07.621	2.220	75.93	16:09:45.104

P19 46 Harry ROWLINGS

LAP	LAP TIME	DIFF	MPH	TIME OF DAY
1 -	3:11.304	1:04.204	50.65	15:52:54.659
2 -	***2:07.100*** **(1)**		***76.24***	***15:55:01.759***
3 -	2:07.351 **(2)**	0.251	76.09	15:57:09.110
4 -	2:07.939 **(3)**	0.839	75.74	15:59:17.049
5 -	2:08.477	1.377	75.43	16:01:25.526
6 -	2:08.780	1.680	75.25	16:03:34.306

Weather / Track : Cloudy / Dry

Oulton Park International
Circuit Length = 2.6920 miles
Start: 15:49 Flag 16:09 End: 16:11

BMCRC - MRO Championships 2014 - Rnd 4 @ Oulton Park

DFDS Seaways Yamaha Past Masters & National Junior Cup/Senior 300 Series

RACE 12 - LAP ANALYSIS

DIFF = Difference To Personal Best Lap

7 -	2:08.620	1.520	75.34	16:05:42.926
8 -	2:08.556	1.456	75.38	16:07:51.482
9 -	2:09.769	2.669	74.68	16:10:01.251

P20 18 Alex MURLEY

LAP	LAP TIME	DIFF	MPH	TIME OF DAY
1 -	3:11.700	1:03.639	50.55	15:52:55.055
2 -	2:08.209 **(2)**	0.148	75.58	15:55:03.264
3 -	2:09.735	1.674	74.70	15:57:12.999
4 -	2:09.834	1.773	74.64	15:59:22.833
5 -	2:10.657	2.596	74.17	16:01:33.490
6 -	2:08.463 **(3)**	0.402	75.44	16:03:41.953
7 -	2:09.569	1.508	74.79	16:05:51.522
8 -	2:09.008	0.947	75.12	16:08:00.530
9 -	***2:08.061*** **(1)**		***75.67***	***16:10:08.591***

P21 90 Mark ELLERAY

LAP	LAP TIME	DIFF	MPH	TIME OF DAY
1 -	2:25.852	9.098	66.44	15:52:09.207
2 -	2:18.498	1.744	69.97	15:54:27.705
3 -	2:18.134	1.380	70.15	15:56:45.839
4 -	2:20.468	3.714	68.99	15:59:06.307
5 -	2:18.273	1.519	70.08	16:01:24.580
6 -	2:17.154 **(2)**	0.400	70.66	16:03:41.734
7 -	***2:16.754*** **(1)**		***70.86***	***16:05:58.488***
8 -	2:17.273 **(3)**	0.519	70.59	16:08:15.761
9 -	2:17.306	0.552	70.58	16:10:33.067

P22 39 Luke O'HIGGINS

LAP	LAP TIME	DIFF	MPH	TIME OF DAY
1 -	3:13.341	1:01.695	50.12	15:52:56.696
2 -	2:12.659	1.013	73.05	15:55:09.355
3 -	2:12.145 **(3)**	0.499	73.33	15:57:21.500
4 -	***2:11.646*** **(1)**		***73.61***	***15:59:33.146***
5 -	2:13.039	1.393	72.84	16:01:46.185
6 -	2:15.445	3.799	71.55	16:04:01.630
7 -	2:13.691	2.045	72.49	16:06:15.321
8 -	2:15.230	3.584	71.66	16:08:30.551
9 -	2:11.713 **(2)**	0.067	73.57	16:10:42.264

P23 97 Reece GUYETT

LAP	LAP TIME	DIFF	MPH	TIME OF DAY
1 -	3:15.346	1:04.290	49.61	15:52:58.701
2 -	2:11.888 **(3)**	0.832	73.48	15:55:10.589
3 -	2:11.949	0.893	73.44	15:57:22.538
4 -	2:11.457 **(2)**	0.401	73.72	15:59:33.995
5 -	2:12.275	1.219	73.26	16:01:46.270
6 -	2:14.971	3.915	71.80	16:04:01.241
7 -	2:13.975	2.919	72.33	16:06:15.216
8 -	2:16.033	4.977	71.24	16:08:31.249
9 -	***2:11.056*** **(1)**		***73.94***	***16:10:42.305***

P24 59 Neil HESMAN

LAP	LAP TIME	DIFF	MPH	TIME OF DAY
1 -	2:27.933	6.798	65.51	15:52:11.288
2 -	2:21.314 **(2)**	0.179	68.57	15:54:32.602
3 -	2:22.589	1.454	67.96	15:56:55.191
4 -	2:23.402	2.267	67.58	15:59:18.593
5 -	2:21.624	0.489	68.42	16:01:40.217
6 -	2:25.772	4.637	66.48	16:04:05.989

DIFF = Difference To Personal Best Lap

7 -	2:22.528	1.393	67.99	16:06:28.517
8 -	2:21.483 **(3)**	0.348	68.49	16:08:50.000
9 -	***2:21.135*** **(1)**		***68.66***	***16:11:11.135***

P25 113 Dean BRADLEY

LAP	LAP TIME	DIFF	MPH	TIME OF DAY
1 -	3:29.510	58.967	46.25	15:53:12.865
2 -	2:31.498 **(3)**	0.955	63.96	15:55:44.363
3 -	2:33.566	3.023	63.10	15:58:17.929
4 -	2:33.043	2.500	63.32	16:00:50.972
5 -	2:31.584	1.041	63.93	16:03:22.556
6 -	2:31.021 **(2)**	0.478	64.17	16:05:53.577
7 -	2:32.265	1.722	63.64	16:08:25.842
8 -	***2:30.543*** **(1)**		***64.37***	***16:10:56.385***

P26 4 Trevor SHARPE

LAP	LAP TIME	DIFF	MPH	TIME OF DAY
1 -	2:12.170	6.473	73.32	15:51:55.525
2 -	2:08.433	2.736	75.45	15:54:03.958
3 -	2:07.687	1.990	75.89	15:56:11.645
4 -	2:07.256	1.559	76.15	15:58:18.901
5 -	2:07.053 **(3)**	1.356	76.27	16:00:25.954
6 -	2:06.114 **(2)**	0.417	76.84	16:02:32.068
7 -	***2:05.697*** **(1)**		***77.10***	***16:04:37.765***

P27 58 Chris ROSE

LAP	LAP TIME	DIFF	MPH	TIME OF DAY
1 -	2:11.436	9.233	73.73	15:51:54.791
2 -	***2:02.203*** **(1)**		***79.30***	***15:53:56.994***
3 -	2:03.741 **(3)**	1.538	78.31	15:56:00.735
4 -	2:02.983 **(2)**	0.780	78.80	15:58:03.718
5 -	2:15.098 **P**	12.895	71.73	16:00:18.816

P28 147 Derek SKINNER

LAP	LAP TIME	DIFF	MPH	TIME OF DAY
1 -	2:20.754	9.635	68.85	15:52:04.109
2 -	2:11.448 **(3)**	0.329	73.72	15:54:15.557
3 -	2:11.332 **(2)**	0.213	73.79	15:56:26.889
4 -	***2:11.119*** **(1)**		***73.91***	***15:58:38.008***
5 -	2:12.553	1.434	73.11	16:00:50.561

Weather / Track : Cloudy / Dry

Oulton Park International
Circuit Length = 2.6920 miles
Start: 15:49 Flag 16:09 End: 16:11

MRO Powerbikes inc Clubman & Rookie 1000

Oulton Park International

24th & 26th May 2014

Results Provided by Timing Solutions Ltd
www.tsl-timing.com

BMCRC - MRO Championships 2014 - Rnd 4 @ Oulton Park

Morello Services MRO Powerbikes inc Clubman & Rookie 1000

QUALIFYING - CLASSIFICATION

POS	NO	CL	PIC	NAME	ENTRY	TIME	ON	LAPS	GAP	DIFF	MPH
1	**21**		1	**Tom TUNSTALL**	Kawasaki - Doodson Motorsport	**1:51.869**	5	6			86.63
2	**3**		2	**Colin PARKER**	Kawasaki - Global Robots	**1:54.345**	7	7	**2.476**	2.476	84.75
3	**110**		3	**Steve MURPHY**	Kawasaki -	**1:55.256**	6	7	**3.387**	0.911	84.08
4	**18**		4	**Mark PARBURY**	Kawasaki -	**1:55.739**	6	7	**3.870**	0.483	83.73
5	**30**	C	1	**Michael HONEY**	Suzuki - Digital Barriers	**1:55.915**	4	7	**4.046**	0.176	83.60
6	**99**		5	**Barry CHAPMAN**	BMW - Morello	**1:56.747**	6	7	**4.878**	0.832	83.01
7	**121**	C	2	**Roger MARSH**	Kawasaki - RM Cycles	**1:56.806**	6	7	**4.937**	0.059	82.96
8	**23**	C	3	**Mark FINCHAM**	BMW - Eurotech/Bikesure	**1:57.449**	4	6	**5.580**	0.643	82.51
9	**31**	R	1	**Jack CROUCHER**	Kawasaki -	**1:59.107**	6	6	**7.238**	1.658	81.36
10	**92**	R	2	**Mark SYKES**	Suzuki - Sykes Roofing/Tech 3	**2:00.044**	6	6	**8.175**	0.937	80.73
11	**101**	C	4	**Richard PAYNE**	Suzuki -	**2:00.561**	6	6	**8.692**	0.517	80.38
12	**84**	R	3	**Mark RUSTED**	Yamaha - MSV-T	**2:00.983**	3	4	**9.114**	0.422	80.10
13	**8**	C	5	**John COUGHLAN**	Aprilia - Bikersworld	**2:02.294**	4	5	**10.425**	1.311	79.24
14	**36**	C	6	**Joe MUNCEY**	BMW - Eastern Garage/Continental	**2:02.726**	5	6	**10.857**	0.432	78.96
15	**14**	C	7	**Bryan PARISH**	Kawasaki - Allcool/Genstar	**2:05.617**	6	6	**13.748**	2.891	77.14
16	**692**	R	4	**David MURPHY**	Suzuki - TKWF	**2:05.694**	6	6	**13.825**	0.077	77.10
17	**361**		6	**Dean BROWN**	Kawasaki - NP Motorcycles	**2:09.503**	3	3	**17.634**	3.809	74.83
18	**64**	R	5	**Mitchell BROOKES**	Ducati -	**2:13.836**	6	6	**21.967**	4.333	72.41
19	**58**	C	8	**Vince BUTLER**	Yamaha - 3VK	**2:16.959**	5	5	**25.090**	3.123	70.76
20	**55**	R	6	**Michael COPLEY**	Yamaha -	**2:23.420**	2	3	**31.551**	6.461	67.57

Weather / Track : Cloudy / Damp

These results are provisional until the conclusion of any judicial and technical matters.

Oulton Park International
Circuit Length = 2.6920 miles
Start: 08:31 Flag 08:44 End: 08:46

Clerk Of Course :		Timekeeper :

Results can be found at www.tsl-timing.com

Printed - 08:47 Saturday, 24 May 2014

BMCRC - MRO Championships 2014 - Rnd 4 @ Oulton Park

Morello Services MRO Powerbikes inc Clubman & Rookie 1000

QUALIFYING - LAP ANALYSIS

DIFF = Difference To Personal Best Lap

P1 21 Tom TUNSTALL

LAP	LAP TIME		DIFF	MPH	TIME OF DAY
1 -	2:06.325		14.456	76.71	08:34:19.565
2 -	1:56.144		4.275	83.44	08:36:15.709
3 -	1:53.371	(2)	1.502	85.48	08:38:09.080
4 -	1:53.531	(3)	1.662	85.36	08:40:02.611
5 -	***1:51.869***	**(1)**		***86.63***	***08:41:54.480***
6 -	2:25.399	**P**	33.530	66.65	08:44:19.879

P2 3 Colin PARKER

LAP	LAP TIME		DIFF	MPH	TIME OF DAY
1 -	2:10.658		16.313	74.17	08:34:10.010
2 -	2:00.442		6.097	80.46	08:36:10.452
3 -	1:58.392		4.047	81.85	08:38:08.844
4 -	1:56.288		1.943	83.33	08:40:05.132
5 -	1:54.424	(2)	0.079	84.69	08:41:59.556
6 -	1:54.936	(3)	0.591	84.31	08:43:54.492
7 -	***1:54.345***	**(1)**		***84.75***	***08:45:48.837***

P3 110 Steve MURPHY

LAP	LAP TIME		DIFF	MPH	TIME OF DAY
1 -	2:14.469		19.213	72.07	08:34:15.120
2 -	2:01.168		5.912	79.98	08:36:16.288
3 -	1:59.274		4.018	81.25	08:38:15.562
4 -	1:57.021	(3)	1.765	82.81	08:40:12.583
5 -	1:56.889	(2)	1.633	82.91	08:42:09.472
6 -	***1:55.256***	**(1)**		***84.08***	***08:44:04.728***
7 -	2:37.882	**P**	42.626	61.38	08:46:42.610

P4 18 Mark PARBURY

LAP	LAP TIME		DIFF	MPH	TIME OF DAY
1 -	2:09.958		14.219	74.57	08:34:07.846
2 -	2:00.516		4.777	80.41	08:36:08.362
3 -	1:58.033		2.294	82.10	08:38:06.395
4 -	1:56.761	(3)	1.022	83.00	08:40:03.156
5 -	1:56.046	(2)	0.307	83.51	08:41:59.202
6 -	***1:55.739***	**(1)**		***83.73***	***08:43:54.941***
7 -	2:25.346	**P**	29.607	66.67	08:46:20.287

P5 30 Michael HONEY

LAP	LAP TIME		DIFF	MPH	TIME OF DAY
1 -	2:10.415		14.500	74.31	08:34:10.655
2 -	2:02.661		6.746	79.00	08:36:13.316
3 -	1:58.181	(2)	2.266	82.00	08:38:11.497
4 -	***1:55.915***	**(1)**		***83.60***	***08:40:07.412***
5 -	2:00.880		4.965	80.17	08:42:08.292
6 -	1:58.342	(3)	2.427	81.89	08:44:06.634
7 -	1:59.139		3.224	81.34	08:46:05.773

P6 99 Barry CHAPMAN

LAP	LAP TIME		DIFF	MPH	TIME OF DAY
1 -	2:09.800		13.053	74.66	08:34:08.425
2 -	2:01.086		4.339	80.03	08:36:09.511
3 -	1:58.777		2.030	81.59	08:38:08.288
4 -	1:57.443		0.696	82.51	08:40:05.731
5 -	1:56.969	(3)	0.222	82.85	08:42:02.700
6 -	***1:56.747***	**(1)**		***83.01***	***08:43:59.447***
7 -	1:56.789	(2)	0.042	82.98	08:45:56.236

DIFF = Difference To Personal Best Lap

P7 121 Roger MARSH

LAP	LAP TIME		DIFF	MPH	TIME OF DAY
1 -	2:09.802		12.996	74.66	08:34:08.838
2 -	2:01.186		4.380	79.97	08:36:10.024
3 -	1:58.691		1.885	81.65	08:38:08.715
4 -	1:58.519	(3)	1.713	81.77	08:40:07.234
5 -	1:59.475		2.669	81.11	08:42:06.709
6 -	***1:56.806***	**(1)**		***82.96***	***08:44:03.515***
7 -	1:56.858	(2)	0.052	82.93	08:46:00.373

P8 23 Mark FINCHAM

LAP	LAP TIME		DIFF	MPH	TIME OF DAY
1 -	2:09.999		12.550	74.54	08:34:09.244
2 -	2:00.819		3.370	80.21	08:36:10.063
3 -	1:59.696	(3)	2.247	80.96	08:38:09.759
4 -	***1:57.449***	**(1)**		***82.51***	***08:40:07.208***
5 -	1:57.502	(2)	0.053	82.47	08:42:04.710
6 -	2:10.405	**P**	12.956	74.31	08:44:15.115

P9 31 Jack CROUCHER

LAP	LAP TIME		DIFF	MPH	TIME OF DAY
1 -	2:17.292		18.185	70.58	08:34:27.618
2 -	2:05.324		6.217	77.32	08:36:32.942
3 -	2:02.519		3.412	79.10	08:38:35.461
4 -	2:00.787	(3)	1.680	80.23	08:40:36.248
5 -	2:00.122	(2)	1.015	80.67	08:42:36.370
6 -	***1:59.107***	**(1)**		***81.36***	***08:44:35.477***

P10 92 Mark SYKES

LAP	LAP TIME		DIFF	MPH	TIME OF DAY
1 -	2:16.552		16.508	70.97	08:34:27.974
2 -	2:05.153		5.109	77.43	08:36:33.127
3 -	2:01.274		1.230	79.91	08:38:34.401
4 -	2:00.638	(3)	0.594	80.33	08:40:35.039
5 -	2:00.594	(2)	0.550	80.36	08:42:35.633
6 -	***2:00.044***	**(1)**		***80.73***	***08:44:35.677***

P11 101 Richard PAYNE

LAP	LAP TIME		DIFF	MPH	TIME OF DAY
1 -	2:14.824		14.263	71.88	08:34:24.708
2 -	2:06.085		5.524	76.86	08:36:30.793
3 -	2:02.523		1.962	79.09	08:38:33.316
4 -	2:00.669	(2)	0.108	80.31	08:40:33.985
5 -	2:02.327	(3)	1.766	79.22	08:42:36.312
6 -	***2:00.561***	**(1)**		***80.38***	***08:44:36.873***

P12 84 Mark RUSTED

LAP	LAP TIME		DIFF	MPH	TIME OF DAY
1 -	2:02.560	(3)	1.577	79.07	08:36:29.795
2 -	2:02.344	(2)	1.361	79.21	08:38:32.139
3 -	***2:00.983***	**(1)**		***80.10***	***08:40:33.122***
4 -	2:17.233	**P**	16.250	70.61	08:42:50.355

P13 8 John COUGHLAN

LAP	LAP TIME		DIFF	MPH	TIME OF DAY
1 -	2:15.136		12.842	71.71	08:34:16.008
2 -	2:04.910	(3)	2.616	77.58	08:36:20.918
3 -	2:04.196	(2)	1.902	78.03	08:38:25.114

Weather / Track : Cloudy / Damp

Oulton Park International
Circuit Length = 2.6920 miles
Start: 08:31 Flag 08:44 End: 08:46

BMCRC - MRO Championships 2014 - Rnd 4 @ Oulton Park

Morello Services MRO Powerbikes inc Clubman & Rookie 1000

QUALIFYING - LAP ANALYSIS

DIFF = Difference To Personal Best Lap

4 -	***2:02.294*** **(1)**			***79.24***	***08:40:27.408***
5 -	2:13.528 **P**		11.234	72.57	08:42:40.936

P14 36 Joe MUNCEY

LAP	LAP TIME	DIFF	MPH	TIME OF DAY
1 -	2:16.191	13.465	71.15	08:34:17.562
2 -	2:04.321	1.595	77.95	08:36:21.883
3 -	2:03.964	1.238	78.17	08:38:25.847
4 -	2:03.851 **(3)**	1.125	78.24	08:40:29.698
5 -	***2:02.726*** **(1)**		***78.96***	***08:42:32.424***
6 -	2:02.923 **(2)**	0.197	78.84	08:44:35.347

P15 14 Bryan PARISH

LAP	LAP TIME	DIFF	MPH	TIME OF DAY
1 -	2:18.394	12.777	70.02	08:35:04.242
2 -	2:11.315	5.698	73.80	08:37:15.557
3 -	2:08.514	2.897	75.41	08:39:24.071
4 -	2:07.367 **(2)**	1.750	76.08	08:41:31.438
5 -	2:07.539 **(3)**	1.922	75.98	08:43:38.977
6 -	***2:05.617*** **(1)**		***77.14***	***08:45:44.594***

P16 692 David MURPHY

LAP	LAP TIME	DIFF	MPH	TIME OF DAY
1 -	2:24.845	19.151	66.90	08:34:38.909
2 -	2:12.879	7.185	72.93	08:36:51.788
3 -	2:10.964	5.270	73.99	08:39:02.752
4 -	2:09.072 **(3)**	3.378	75.08	08:41:11.824
5 -	2:06.689 **(2)**	0.995	76.49	08:43:18.513
6 -	***2:05.694*** **(1)**		***77.10***	***08:45:24.207***

P17 361 Dean BROWN

LAP	LAP TIME	DIFF	MPH	TIME OF DAY
1 -	2:30.254	20.751	64.49	08:41:44.110
2 -	2:12.737 **(2)**	3.234	73.01	08:43:56.847
3 -	***2:09.503*** **(1)**		***74.83***	***08:46:06.350***

P18 64 Mitchell BROOKES

LAP	LAP TIME	DIFF	MPH	TIME OF DAY
1 -	2:23.783	9.947	67.40	08:34:36.189
2 -	2:18.876	5.040	69.78	08:36:55.065
3 -	2:16.981	3.145	70.74	08:39:12.046
4 -	2:16.406 **(3)**	2.570	71.04	08:41:28.452
5 -	2:15.560 **(2)**	1.724	71.49	08:43:44.012
6 -	***2:13.836*** **(1)**		***72.41***	***08:45:57.848***

P19 58 Vince BUTLER

LAP	LAP TIME	DIFF	MPH	TIME OF DAY
1 -	2:38.078	21.119	61.30	08:34:54.480
2 -	2:28.690	11.731	65.17	08:37:23.170
3 -	2:25.493 **(3)**	8.534	66.61	08:39:48.663
4 -	2:21.874 **(2)**	4.915	68.30	08:42:10.537
5 -	***2:16.959*** **(1)**		***70.76***	***08:44:27.496***

P20 55 Michael COPLEY

LAP	LAP TIME	DIFF	MPH	TIME OF DAY
1 -	2:33.582 **(2)**	10.162	63.10	08:34:48.039
2 -	***2:23.420*** **(1)**		***67.57***	***08:37:11.459***
3 -	2:37.928 **P**	14.508	61.36	08:39:49.387

DIFF = Difference To Personal Best Lap

Weather / Track : Cloudy / Damp

Oulton Park International
Circuit Length = 2.6920 miles
Start: 08:31 Flag 08:44 End: 08:46

BMCRC - MRO Championships 2014 - Rnd 4 @ Oulton Park

Morello Services MRO Powerbikes inc Clubman & Rookie 1000

RACE 1 - GRID

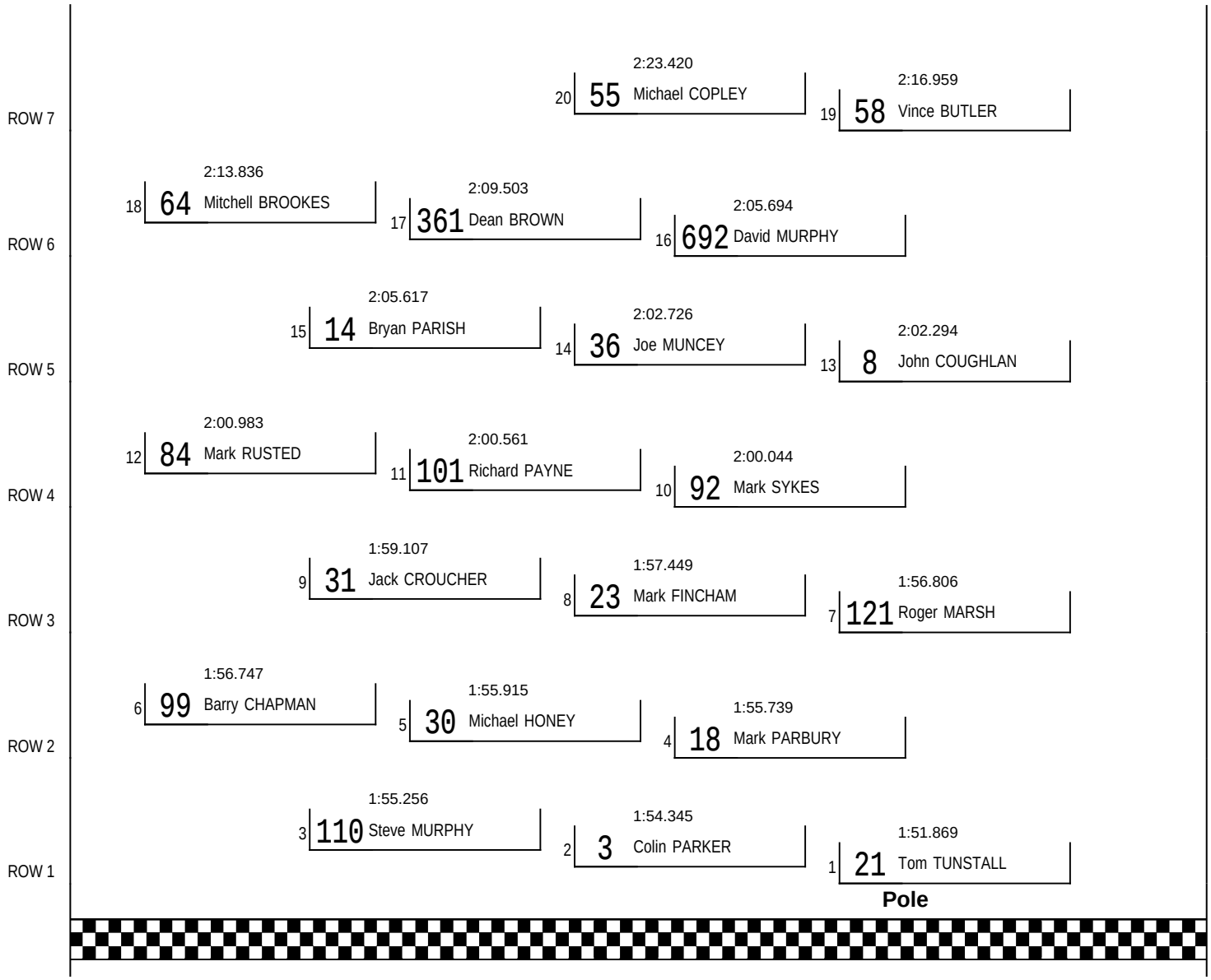

Oulton Park International
Circuit Length = 2.6920 miles

These results are provisional until the conclusion of any judicial and technical matters.

Clerk Of Course :		Timekeeper :

Results can be found at www.tsl-timing.com

Printed - 08:49 Saturday, 24 May 2014

BMCRC - MRO Championships 2014 - Rnd 4 @ Oulton Park

Morello Services MRO Powerbikes inc Clubman & Rookie 1000

RACE 1 - CLASSIFICATION

POS	NO	CL	PIC	NAME	ENTRY	LAPS	TIME	GAP	DIFF	MPH	BEST	ON
1	**99**		1	Barry CHAPMAN	BMW - Morello	**5**	8:56.561			90.30	**1:45.024**	4
2	**110**		2	Steve MURPHY	Kawasaki -	**5**	8:56.827	**0.266**	0.266	90.26	**1:45.128**	4
3	**361**		3	Dean BROWN	Kawasaki - NP Motorcycles	**5**	8:57.013	**0.452**	0.186	90.23	**1:43.773**	3
4	**23**	C	1	Mark FINCHAM	BMW - Eurotech/Bikesure	**5**	9:11.982	**15.421**	14.969	87.78	**1:48.489**	3
5	**84**	R	1	Mark RUSTED	Yamaha - MSV-T	**5**	9:16.401	**19.840**	4.419	87.08	**1:49.807**	3
6	**31**	R	2	Jack CROUCHER	Kawasaki -	**5**	9:16.841	**20.280**	0.440	87.02	**1:49.567**	3
7	**36**	C	2	Joe MUNCEY	BMW - Eastern Garage/Continental	**5**	9:17.680	**21.119**	0.839	86.88	**1:49.515**	4
8	**92**	R	3	Mark SYKES	Suzuki - Sykes Roofing/Tech 3	**5**	9:29.350	**32.789**	11.670	85.10	**1:51.659**	2
9	**121**	C	3	Roger MARSH	Kawasaki - RM Cycles	**5**	9:39.440	**42.879**	10.090	83.62	**1:48.009**	3
10	**14**	C	4	Bryan PARISH	Kawasaki - Allcool/Genstar	**5**	9:42.213	**45.652**	2.773	83.22	**1:53.932**	3
11	**101**	C	5	Richard PAYNE	Suzuki -	**5**	9:47.871	**51.310**	5.658	82.42	**1:54.228**	5
12	**692**	R	4	David MURPHY	Suzuki - TKWF	**5**	9:48.219	**51.658**	0.348	82.37	**1:54.896**	5
13	**58**	C	6	Vince BUTLER	Yamaha - 3VK	**5**	10:21.785	**1:25.224**	33.566	77.93	**2:00.805**	5
14	**55**	R	5	Michael COPLEY	Yamaha -	**5**	10:26.811	**1:30.250**	5.026	77.30	**2:02.224**	3
15	**76**	R	6	Jonathan SHEPPARD	Kawasaki - Genstar	**5**	10:51.617	**1:55.056**	24.806	74.36	**2:08.333**	2
16	**64**	R	7	Mitchell BROOKES	Ducati -	**4**	9:24.155	**1 Lap**	1 Lap	68.71	**2:06.293**	3
					NOT CLASSIFIED							
DNF	**8**	C		John COUGHLAN	Aprilia - Bikersworld	**5**	9:15.037	**18.476**	0.000	87.30	**1:48.661**	3
DNF	**3**			Colin PARKER	Kawasaki - Global Robots	**3**	5:25.804	**2 Laps**	2 Laps	89.23	**1:45.843**	3
DNF	**18**			Mark PARBURY	Kawasaki -	**3**	5:31.672	**2 Laps**	5.868	87.65	**1:48.005**	3
DNF	**30**	C		Michael HONEY	Suzuki - Digital Barriers	**3**	5:32.514	**2 Laps**	0.842	87.43	**1:46.943**	3
DNF	**21**			Tom TUNSTALL	Kawasaki - Doodson Motorsport	**1**	1:53.829	**4 Laps**	2 Laps	85.13	**1:53.829**	1

FASTEST LAP

361		Dean BROWN	Kawasaki - NP Motorcycles	**3**	1:43.773	93.38 mph	150.29 kph
30	C	Michael HONEY	Suzuki - Digital Barriers	**3**	1:46.943	90.62 mph	145.84 kph
31	R	Jack CROUCHER	Kawasaki -	**3**	1:49.567	88.45 mph	142.34 kph

Weather / Track : Cloudy / Dry

These results are provisional until the conclusion of any judicial and technical matters.

Oulton Park International
Circuit Length = 2.6920 miles
Start: 11:01 Flag 11:10 End: 11:16

Clerk Of Course :		Timekeeper :

Results can be found at www.tsl-timing.com

Printed - 11:17 Saturday, 24 May 2014

BMCRC - MRO Championships 2014 - Rnd 4 @ Oulton Park

Morello Services MRO Powerbikes inc Clubman & Rookie 1000

RACE 1 - LAP CHART

LAP 1

NO	BEHIND	LAP TIME
110		1:51.943
21	1.886	1:53.829
3	1.972	1:53.915
18	2.382	1:54.325
99	2.505	1:54.448
121	2.702	1:54.645
23	3.207	1:55.150
84	3.896	1:55.839
30	4.538	1:56.481
361	5.192	1:57.135
31	5.486	1:57.429
36	5.871	1:57.814
8	5.966	1:57.909
92	8.153	2:00.096
14	9.093	2:01.036
692	13.066	2:05.009
101	14.085	2:06.028
58	19.064	2:11.007
64	20.428	2:12.371
76	22.200	2:14.143
55	23.214	2:15.157

LAP 2

NO	BEHIND	LAP TIME
110		1:47.410
99	0.122	1:45.027
3	0.608	1:46.046
361	4.105	1:46.323
18	4.314	1:49.342
23	5.285	1:49.488
30	6.218	1:49.090
84	6.910	1:50.424
8	7.737	1:49.181
31	7.901	1:49.825
36	8.644	1:50.183
92	12.402	1:51.659
14	16.153	1:54.470
692	20.894	1:55.238
101	21.857	1:55.182
121	33.560	2:18.268
58	35.695	2:04.041
55	38.258	2:02.454
76	43.123	2:08.333
64	1:25.814	2:52.796

LAP 3

NO	BEHIND	LAP TIME
99		1:45.643
110	0.397	1:46.162
3	0.686	1:45.843
361	2.113	1:43.773
18	6.554	1:48.005
30	7.396	1:46.943
23	8.009	1:48.489
8	10.633	1:48.661
84	10.952	1:49.807
31	11.703	1:49.567
36	12.610	1:49.731
92	18.310	1:51.673
14	24.320	1:53.932
101	30.737	1:54.645
692	31.003	1:55.874
121	35.804	1:48.009
58	53.434	2:03.504
55	54.717	2:02.224
76	1:06.523	2:09.165

LAP 4

NO	BEHIND	LAP TIME
99		1:45.024
110	0.501	1:45.128
64	1 Lap	2:06.293
361	1.810	1:44.721
23	12.129	1:49.144
8	14.658	1:49.049
84	16.362	1:50.434
31	16.807	1:50.128
36	17.101	1:49.515
92	25.521	1:52.235
14	36.837	1:57.541
121	40.813	1:50.033
692	43.181	1:57.202
101	43.501	1:57.788
58	1:10.838	2:02.428
55	1:13.579	2:03.886
76	1:32.709	2:11.210

LAP 5

NO	BEHIND	LAP TIME
99		1:46.419
110	0.266	1:46.184
361	0.452	1:45.061
23	15.421	1:49.711
8	18.476	1:50.237
84	19.840	1:49.897
31	20.280	1:49.892
36	21.119	1:50.437
64	1 Lap	2:12.695
92	32.789	1:53.687
121	42.879	1:48.485
14	45.652	1:55.234
101	51.310	1:54.228
692	51.658	1:54.896
58	1:25.224	2:00.805
55	1:30.250	2:03.090
76	1:55.056	2:08.766

Weather / Track : Cloudy / Dry

Oulton Park International
Circuit Length = 2.6920 miles
Start: 11:01 Flag 11:10 End: 11:16

Results can be found at www.tsl-timing.com

Printed - 11:17 Saturday, 24 May 2014

BMCRC - MRO Championships 2014 - Rnd 4 @ Oulton Park

Morello Services MRO Powerbikes inc Clubman & Rookie 1000

RACE 1 - LAP ANALYSIS

DIFF = Difference To Personal Best Lap

P1 99 Barry CHAPMAN

LAP	LAP TIME		DIFF	MPH	TIME OF DAY
1 -	1:54.448		9.424	84.67	11:03:20.777
2 -	1:45.027	(2)	0.003	92.27	11:05:05.804
3 -	1:45.643	(3)	0.619	91.73	11:06:51.447
4 -	***1:45.024***	**(1)**		***92.27***	***11:08:36.471***
5 -	1:46.419		1.395	91.06	11:10:22.890

P2 110 Steve MURPHY

LAP	LAP TIME		DIFF	MPH	TIME OF DAY
1 -	1:51.943		6.815	86.57	11:03:18.272
2 -	1:47.410		2.282	90.22	11:05:05.682
3 -	1:46.162	(2)	1.034	91.28	11:06:51.844
4 -	***1:45.128***	**(1)**		***92.18***	***11:08:36.972***
5 -	1:46.184	(3)	1.056	91.26	11:10:23.156

P3 361 Dean BROWN

LAP	LAP TIME		DIFF	MPH	TIME OF DAY
1 -	1:57.135		13.362	82.73	11:03:23.464
2 -	1:46.323		2.550	91.14	11:05:09.787
3 -	***1:43.773***	**(1)**		***93.38***	***11:06:53.560***
4 -	1:44.721	(2)	0.948	92.54	11:08:38.281
5 -	1:45.061	(3)	1.288	92.24	11:10:23.342

P4 23 Mark FINCHAM

LAP	LAP TIME		DIFF	MPH	TIME OF DAY
1 -	1:55.150		6.661	84.16	11:03:21.479
2 -	1:49.488	(3)	0.999	88.51	11:05:10.967
3 -	***1:48.489***	**(1)**		***89.32***	***11:06:59.456***
4 -	1:49.144	(2)	0.655	88.79	11:08:48.600
5 -	1:49.711		1.222	88.33	11:10:38.311

P5 84 Mark RUSTED

LAP	LAP TIME		DIFF	MPH	TIME OF DAY
1 -	1:55.839		6.032	83.66	11:03:22.168
2 -	1:50.424	(3)	0.617	87.76	11:05:12.592
3 -	***1:49.807***	**(1)**		***88.25***	***11:07:02.399***
4 -	1:50.434		0.627	87.75	11:08:52.833
5 -	1:49.897	(2)	0.090	88.18	11:10:42.730

P6 31 Jack CROUCHER

LAP	LAP TIME		DIFF	MPH	TIME OF DAY
1 -	1:57.429		7.862	82.52	11:03:23.758
2 -	1:49.825	(2)	0.258	88.24	11:05:13.583
3 -	***1:49.567***	**(1)**		***88.45***	***11:07:03.150***
4 -	1:50.128		0.561	88.00	11:08:53.278
5 -	1:49.892	(3)	0.325	88.18	11:10:43.170

P7 36 Joe MUNCEY

LAP	LAP TIME		DIFF	MPH	TIME OF DAY
1 -	1:57.814		8.299	82.25	11:03:24.143
2 -	1:50.183	(3)	0.668	87.95	11:05:14.326
3 -	1:49.731	(2)	0.216	88.31	11:07:04.057
4 -	***1:49.515***	**(1)**		***88.49***	***11:08:53.572***
5 -	1:50.437		0.922	87.75	11:10:44.009

DIFF = Difference To Personal Best Lap

P8 92 Mark SYKES

LAP	LAP TIME		DIFF	MPH	TIME OF DAY
1 -	2:00.096		8.437	80.69	11:03:26.425
2 -	***1:51.659***	**(1)**		***86.79***	***11:05:18.084***
3 -	1:51.673	(2)	0.014	86.78	11:07:09.757
4 -	1:52.235	(3)	0.576	86.34	11:09:01.992
5 -	1:53.687		2.028	85.24	11:10:55.679

P9 121 Roger MARSH

LAP	LAP TIME		DIFF	MPH	TIME OF DAY
1 -	1:54.645		6.636	84.53	11:03:20.974
2 -	2:18.268		30.259	70.09	11:05:39.242
3 -	***1:48.009***	**(1)**		***89.72***	***11:07:27.251***
4 -	1:50.033	(3)	2.024	88.07	11:09:17.284
5 -	1:48.485	(2)	0.476	89.33	11:11:05.769

P10 14 Bryan PARISH

LAP	LAP TIME		DIFF	MPH	TIME OF DAY
1 -	2:01.036		7.104	80.06	11:03:27.365
2 -	1:54.470	(2)	0.538	84.66	11:05:21.835
3 -	***1:53.932***	**(1)**		***85.06***	***11:07:15.767***
4 -	1:57.541		3.609	82.45	11:09:13.308
5 -	1:55.234	(3)	1.302	84.10	11:11:08.542

P11 101 Richard PAYNE

LAP	LAP TIME		DIFF	MPH	TIME OF DAY
1 -	2:06.028		11.800	76.89	11:03:32.357
2 -	1:55.182	(3)	0.954	84.13	11:05:27.539
3 -	1:54.645	(2)	0.417	84.53	11:07:22.184
4 -	1:57.788		3.560	82.27	11:09:19.972
5 -	***1:54.228***	**(1)**		***84.84***	***11:11:14.200***

P12 692 David MURPHY

LAP	LAP TIME		DIFF	MPH	TIME OF DAY
1 -	2:05.009		10.113	77.52	11:03:31.338
2 -	1:55.238	(2)	0.342	84.09	11:05:26.576
3 -	1:55.874	(3)	0.978	83.63	11:07:22.450
4 -	1:57.202		2.306	82.68	11:09:19.652
5 -	***1:54.896***	**(1)**		***84.34***	***11:11:14.548***

P13 58 Vince BUTLER

LAP	LAP TIME		DIFF	MPH	TIME OF DAY
1 -	2:11.007		10.202	73.97	11:03:37.336
2 -	2:04.041		3.236	78.12	11:05:41.377
3 -	2:03.504	(3)	2.699	78.46	11:07:44.881
4 -	2:02.428	(2)	1.623	79.15	11:09:47.309
5 -	***2:00.805***	**(1)**		***80.22***	***11:11:48.114***

P14 55 Michael COPLEY

LAP	LAP TIME		DIFF	MPH	TIME OF DAY
1 -	2:15.157		12.933	71.70	11:03:41.486
2 -	2:02.454	(2)	0.230	79.14	11:05:43.940
3 -	***2:02.224***	**(1)**		***79.29***	***11:07:46.164***
4 -	2:03.886		1.662	78.22	11:09:50.050
5 -	2:03.090	(3)	0.866	78.73	11:11:53.140

Weather / Track : Cloudy / Dry

Oulton Park International
Circuit Length = 2.6920 miles
Start: 11:01 Flag 11:10 End: 11:16

BMCRC - MRO Championships 2014 - Rnd 4 @ Oulton Park

Morello Services MRO Powerbikes inc Clubman & Rookie 1000

RACE 1 - LAP ANALYSIS

DIFF = Difference To Personal Best Lap

P15 76 Jonathan SHEPPARD

LAP	LAP TIME	DIFF	MPH	TIME OF DAY
1 -	2:14.143	5.810	72.24	11:03:40.472
2 -	***2:08.333*** **(1)**		***75.51***	***11:05:48.805***
3 -	2:09.165 **(3)**	0.832	75.03	11:07:57.970
4 -	2:11.210	2.877	73.86	11:10:09.180
5 -	2:08.766 **(2)**	0.433	75.26	11:12:17.946

P16 64 Mitchell BROOKES

LAP	LAP TIME	DIFF	MPH	TIME OF DAY
1 -	2:12.371 **(2)**	6.078	73.21	11:03:38.700
2 -	2:52.796	46.503	56.08	11:06:31.496
3 -	***2:06.293*** **(1)**		***76.73***	***11:08:37.789***
4 -	2:12.695 **(3)**	6.402	73.03	11:10:50.484

P17 8 John COUGHLAN

LAP	LAP TIME	DIFF	MPH	TIME OF DAY
1 -	1:57.909	9.248	82.19	11:03:24.238
2 -	1:49.181 **(3)**	0.520	88.76	11:05:13.419
3 -	***1:48.661*** **(1)**		***89.18***	***11:07:02.080***
4 -	1:49.049 **(2)**	0.388	88.87	11:08:51.129
5 -	1:50.237	1.576	87.91	11:10:41.366

P18 3 Colin PARKER

LAP	LAP TIME	DIFF	MPH	TIME OF DAY
1 -	1:53.915 **(3)**	8.072	85.07	11:03:20.244
2 -	1:46.046 **(2)**	0.203	91.38	11:05:06.290
3 -	***1:45.843*** **(1)**		***91.56***	***11:06:52.133***

P19 18 Mark PARBURY

LAP	LAP TIME	DIFF	MPH	TIME OF DAY
1 -	1:54.325 **(3)**	6.320	84.76	11:03:20.654
2 -	1:49.342 **(2)**	1.337	88.63	11:05:09.996
3 -	***1:48.005*** **(1)**		***89.73***	***11:06:58.001***

P20 30 Michael HONEY

LAP	LAP TIME	DIFF	MPH	TIME OF DAY
1 -	1:56.481 **(3)**	9.538	83.20	11:03:22.810
2 -	1:49.090 **(2)**	2.147	88.83	11:05:11.900
3 -	***1:46.943*** **(1)**		***90.62***	***11:06:58.843***

P21 21 Tom TUNSTALL

LAP	LAP TIME	DIFF	MPH	TIME OF DAY
1 -	***1:53.829*** **(1)**		***85.13***	***11:03:20.158***

Weather / Track : Cloudy / Dry

Oulton Park International
Circuit Length = 2.6920 miles
Start: 11:01 Flag 11:10 End: 11:16

BMCRC - MRO Championships 2014 - Rnd 4 @ Oulton Park

Morello Services MRO Powerbikes inc Clubman & Rookie 1000

RACE 9 - GRID



Oulton Park International
Circuit Length = 2.6920 miles

These results are provisional until the conclusion of any judicial and technical matters.

Clerk Of Course :		Timekeeper :

Results can be found at www.tsl-timing.com

Printed - 11:23 Saturday, 24 May 2014

TSL SPORTS TIMING
TIMING SOLUTIONS LTD

BMCRC - MRO Championships 2014 - Rnd 4 @ Oulton Park

Morello Services MRO Powerbikes inc Clubman & Rookie 1000

RACE 1 - CLASSIFICATION

POS	NO	CL	PIC	NAME	ENTRY	LAPS	TIME	GAP	DIFF	MPH	BEST	ON
1	**21**		*1*	Tom TUNSTALL	Kawasaki - Doodson Motorsport	**10**	17:06.365			94.42	**1:40.995**	7
2	**110**		*2*	Steve MURPHY	Kawasaki -	**10**	17:40.364	**33.999**	33.999	91.39	**1:44.620**	2
3	**121**	C	*1*	Roger MARSH	Kawasaki - RM Cycles	**10**	17:42.783	**36.418**	2.419	91.18	**1:44.818**	2
4	**30**	C	*2*	Michael HONEY	Suzuki - Digital Barriers	**10**	17:46.616	**40.251**	3.833	90.86	**1:45.021**	10
5	**23**	C	*3*	Mark FINCHAM	BMW - Eurotech/Bikesure	**10**	17:48.803	**42.438**	2.187	90.67	**1:44.517**	6
6	**31**	R	*1*	Jack CROUCHER	Kawasaki -	**10**	17:58.932	**52.567**	10.129	89.82	**1:46.490**	8
7	**84**	R	*2*	Mark RUSTED	Yamaha - MSV-T	**10**	18:38.712	**1:32.347**	39.780	86.62	**1:50.245**	2
8	**14**	C	*4*	Bryan PARISH	Kawasaki - Allcool/Genstar	**10**	18:56.406	**1:50.041**	17.694	85.28	**1:52.335**	7
9	**692**	R	*3*	David MURPHY	Suzuki - TKWF	**9**	17:14.836	**1 Lap**	1 Lap	84.28	**1:53.287**	8
10	**58**	C	*5*	Vince BUTLER	Yamaha - 3VK	**9**	17:16.731	**1 Lap**	1.895	84.13	**1:53.541**	3
11	**55**	R	*4*	Michael COPLEY	Yamaha -	**9**	18:24.822	**1 Lap**	1:08.091	78.94	**2:01.462**	2
12	**76**	R	*5*	Jonathan SHEPPARD	Kawasaki - Genstar	**9**	18:50.597	**1 Lap**	25.775	77.14	**2:03.004**	5
					NOT CLASSIFIED							
DNF	**101**	C		Richard PAYNE	Suzuki -	**8**	17:13.347	**2 Laps**	1 Lap	75.02	**1:50.371**	5
DNF	**64**	R		Mitchell BROOKES	Ducati -	**4**	8:50.055	**6 Laps**	4 Laps	73.13	**2:06.565**	3
DNF	**36**	C		Joe MUNCEY	BMW - Eastern Garage/Continental	**3**	5:53.317	**7 Laps**	1 Lap	82.28	**1:47.599**	2
DNF	**92**	R		Mark SYKES	Suzuki - Sykes Roofing/Tech 3	**1**	2:15.973	**9 Laps**	2 Laps	71.27		

FASTEST LAP

21		Tom TUNSTALL	Kawasaki - Doodson Motorsport	**7**	1:40.995	95.95 mph	154.42 kph
23	C	Mark FINCHAM	BMW - Eurotech/Bikesure	**6**	1:44.517	92.72 mph	149.22 kph
31	R	Jack CROUCHER	Kawasaki -	**8**	1:46.490	91.00 mph	146.46 kph

Weather / Track : Cloudy / Dry

These results are provisional until the conclusion of any judicial and technical matters.

Oulton Park International
Circuit Length = 2.6920 miles
Start: 09:37 Flag 09:55 End: 09:57

Clerk Of Course :		Timekeeper :

Results can be found at www.tsl-timing.com

Printed - 09:57 Monday, 26 May 2014

TSL SPORTS TIMING
TIMING SOLUTIONS LTD

BMCRC - MRO Championships 2014 - Rnd 4 @ Oulton Park

Morello Services MRO Powerbikes inc Clubman & Rookie 1000

RACE 1 - LAP CHART

LAP 1

NO	BEHIND	LAP TIME
110		1:50.412
21	0.074	1:50.486
121	0.763	1:51.175
30	0.922	1:51.334
23	1.422	1:51.834
31	2.451	1:52.863
84	3.691	1:54.103
36	3.843	1:54.255
14	8.577	1:58.989
58	9.134	1:59.546
101	9.796	2:00.208
692	12.230	2:02.642
55	13.852	2:04.264
76	20.041	2:10.453
64	23.560	2:13.972
92	25.561	2:15.973 **P**

LAP 2

NO	BEHIND	LAP TIME
21		1:42.260
110	2.286	1:44.620
121	3.247	1:44.818
30	4.211	1:45.623
23	4.623	1:45.535
31	7.127	1:47.010
36	9.108	1:47.599
84	11.602	1:50.245
14	19.343	1:53.100
101	19.632	1:52.170
58	20.612	1:53.812
692	24.774	1:54.878
55	32.980	2:01.462
76	43.376	2:05.669
64	48.402	2:07.176

LAP 3

NO	BEHIND	LAP TIME
21		1:42.247
110	4.898	1:44.859
121	6.142	1:45.142
23	7.683	1:45.307
30	8.218	1:46.254
31	12.535	1:47.655
84	21.274	1:51.919
14	29.991	1:52.895
101	30.289	1:52.904
58	31.906	1:53.541
692	36.632	1:54.105
36	38.324	2:11.463 **P**
55	53.668	2:02.935
76	1:06.428	2:05.299
64	1:12.720	2:06.565

LAP 4

NO	BEHIND	LAP TIME
21		1:41.935
110	9.281	1:46.318
121	9.542	1:45.335
23	12.093	1:46.345
30	12.331	1:46.048
31	18.652	1:48.052
84	30.564	1:51.225
14	40.923	1:52.867
101	41.154	1:52.800
58	44.036	1:54.065
692	49.327	1:54.630
55	1:15.479	2:03.746
76	1:29.167	2:04.674

LAP 5

NO	BEHIND	LAP TIME
21		1:41.579
64	1 Lap	2:22.342 **P**
110	13.413	1:45.711
121	13.636	1:45.673
23	15.889	1:45.375
30	17.121	1:46.369
31	25.137	1:48.064
84	39.817	1:50.832
101	49.946	1:50.371
14	51.748	1:52.404
58	58.351	1:55.894
692	1:01.314	1:53.566
55	1:36.838	2:02.938

LAP 6

NO	BEHIND	LAP TIME
21		1:41.868
76	1 Lap	2:03.004
110	16.918	1:45.373
121	17.428	1:45.660
23	18.538	1:44.517
30	21.928	1:46.675
31	30.980	1:47.711
84	49.586	1:51.637
101	1:00.140	1:52.062
14	1:02.388	1:52.508
58	1:10.908	1:54.425
692	1:13.316	1:53.870

LAP 7

NO	BEHIND	LAP TIME
21		1:40.995
55	1 Lap	2:02.227
110	21.418	1:45.495
121	22.518	1:46.085
23	25.514	1:47.971
30	27.399	1:46.466
76	1 Lap	2:08.499
31	36.593	1:46.608
84	1:01.489	1:52.898
101	1:11.368	1:52.223
14	1:13.728	1:52.335
58	1:24.470	1:54.557
692	1:26.089	1:53.768

LAP 8

NO	BEHIND	LAP TIME
21		1:41.304
110	25.735	1:45.621
121	28.020	1:46.806
23	31.951	1:47.741
30	32.870	1:46.775
55	1 Lap	2:01.917
31	41.779	1:46.490
76	1 Lap	2:04.301
84	1:12.250	1:52.065
14	1:26.114	1:53.690
692	1:38.072	1:53.287
58	1:40.406	1:57.240

LAP 9

NO	BEHIND	LAP TIME
21		1:41.070
110	29.827	1:45.162
121	33.360	1:46.410
30	37.851	1:46.051
23	37.980	1:47.099
31	48.056	1:47.347
55	1 Lap	2:02.609
76	1 Lap	2:04.615
84	1:23.061	1:51.881
14	1:37.843	1:52.799

LAP 10

NO	BEHIND	LAP TIME
21		1:42.621
101	2 Laps	4:00.609 **P**
692	1 Lap	1:54.090
58	1 Lap	1:53.651
110	33.999	1:46.793
121	36.418	1:45.679
30	40.251	1:45.021
23	42.438	1:47.079
31	52.567	1:47.132
55	1 Lap	2:02.724
84	1:32.347	1:51.907
76	1 Lap	2:04.083
14	1:50.041	1:54.819

Weather / Track : Cloudy / Dry

Oulton Park International
Circuit Length = 2.6920 miles
Start: 09:37 Flag 09:55 End: 09:57

Results can be found at www.tsl-timing.com

Printed - 09:58 Monday, 26 May 2014

BMCRC - MRO Championships 2014 - Rnd 4 @ Oulton Park

Morello Services MRO Powerbikes inc Clubman & Rookie 1000

RACE 1 - LAP ANALYSIS

DIFF = Difference To Personal Best Lap

P1 21 Tom TUNSTALL

LAP	LAP TIME		DIFF	MPH	TIME OF DAY
1 -	1:50.486		9.491	87.71	09:39:46.244
2 -	1:42.260		1.265	94.77	09:41:28.504
3 -	1:42.247		1.252	94.78	09:43:10.751
4 -	1:41.935		0.940	95.07	09:44:52.686
5 -	1:41.579		0.584	95.40	09:46:34.265
6 -	1:41.868		0.873	95.13	09:48:16.133
7 -	***1:40.995***	**(1)**		***95.95***	***09:49:57.128***
8 -	1:41.304	**(3)**	0.309	95.66	09:51:38.432
9 -	1:41.070	**(2)**	0.075	95.88	09:53:19.502
10 -	1:42.621		1.626	94.43	09:55:02.123

P2 110 Steve MURPHY

LAP	LAP TIME		DIFF	MPH	TIME OF DAY
1 -	1:50.412		5.792	87.77	09:39:46.170
2 -	***1:44.620***	**(1)**		***92.63***	***09:41:30.790***
3 -	1:44.859	**(2)**	0.239	92.42	09:43:15.649
4 -	1:46.318		1.698	91.15	09:45:01.967
5 -	1:45.711		1.091	91.67	09:46:47.678
6 -	1:45.373		0.753	91.97	09:48:33.051
7 -	1:45.495		0.875	91.86	09:50:18.546
8 -	1:45.621		1.001	91.75	09:52:04.167
9 -	1:45.162	**(3)**	0.542	92.15	09:53:49.329
10 -	1:46.793		2.173	90.74	09:55:36.122

P3 121 Roger MARSH

LAP	LAP TIME		DIFF	MPH	TIME OF DAY
1 -	1:51.175		6.357	87.17	09:39:46.933
2 -	***1:44.818***	**(1)**		***92.45***	***09:41:31.751***
3 -	1:45.142	**(2)**	0.324	92.17	09:43:16.893
4 -	1:45.335	**(3)**	0.517	92.00	09:45:02.228
5 -	1:45.673		0.855	91.71	09:46:47.901
6 -	1:45.660		0.842	91.72	09:48:33.561
7 -	1:46.085		1.267	91.35	09:50:19.646
8 -	1:46.806		1.988	90.73	09:52:06.452
9 -	1:46.410		1.592	91.07	09:53:52.862
10 -	1:45.679		0.861	91.70	09:55:38.541

P4 30 Michael HONEY

LAP	LAP TIME		DIFF	MPH	TIME OF DAY
1 -	1:51.334		6.313	87.04	09:39:47.092
2 -	1:45.623	**(2)**	0.602	91.75	09:41:32.715
3 -	1:46.254		1.233	91.20	09:43:18.969
4 -	1:46.048	**(3)**	1.027	91.38	09:45:05.017
5 -	1:46.369		1.348	91.11	09:46:51.386
6 -	1:46.675		1.654	90.84	09:48:38.061
7 -	1:46.466		1.445	91.02	09:50:24.527
8 -	1:46.775		1.754	90.76	09:52:11.302
9 -	1:46.051		1.030	91.38	09:53:57.353
10 -	***1:45.021***	**(1)**		***92.27***	***09:55:42.374***

P5 23 Mark FINCHAM

LAP	LAP TIME		DIFF	MPH	TIME OF DAY
1 -	1:51.834		7.317	86.65	09:39:47.592
2 -	1:45.535		1.018	91.83	09:41:33.127
3 -	1:45.307	**(2)**	0.790	92.02	09:43:18.434
4 -	1:46.345		1.828	91.13	09:45:04.779
5 -	1:45.375	**(3)**	0.858	91.96	09:46:50.154
6 -	***1:44.517***	**(1)**		***92.72***	***09:48:34.671***

DIFF = Difference To Personal Best Lap

7 -	1:47.971	3.454	89.75	09:50:22.642
8 -	1:47.741	3.224	89.94	09:52:10.383
9 -	1:47.099	2.582	90.48	09:53:57.482
10 -	1:47.079	2.562	90.50	09:55:44.561

P6 31 Jack CROUCHER

LAP	LAP TIME		DIFF	MPH	TIME OF DAY
1 -	1:52.863		6.373	85.86	09:39:48.621
2 -	1:47.010	**(3)**	0.520	90.56	09:41:35.631
3 -	1:47.655		1.165	90.02	09:43:23.286
4 -	1:48.052		1.562	89.69	09:45:11.338
5 -	1:48.064		1.574	89.68	09:46:59.402
6 -	1:47.711		1.221	89.97	09:48:47.113
7 -	1:46.608	**(2)**	0.118	90.90	09:50:33.721
8 -	***1:46.490***	**(1)**		***91.00***	***09:52:20.211***
9 -	1:47.347		0.857	90.28	09:54:07.558
10 -	1:47.132		0.642	90.46	09:55:54.690

P7 84 Mark RUSTED

LAP	LAP TIME		DIFF	MPH	TIME OF DAY
1 -	1:54.103		3.858	84.93	09:39:49.861
2 -	***1:50.245***	**(1)**		***87.90***	***09:41:40.106***
3 -	1:51.919		1.674	86.59	09:43:32.025
4 -	1:51.225	**(3)**	0.980	87.13	09:45:23.250
5 -	1:50.832	**(2)**	0.587	87.44	09:47:14.082
6 -	1:51.637		1.392	86.81	09:49:05.719
7 -	1:52.898		2.653	85.84	09:50:58.617
8 -	1:52.065		1.820	86.47	09:52:50.682
9 -	1:51.881		1.636	86.62	09:54:42.563
10 -	1:51.907		1.662	86.60	09:56:34.470

P8 14 Bryan PARISH

LAP	LAP TIME		DIFF	MPH	TIME OF DAY
1 -	1:58.989		6.654	81.44	09:39:54.747
2 -	1:53.100		0.765	85.68	09:41:47.847
3 -	1:52.895		0.560	85.84	09:43:40.742
4 -	1:52.867		0.532	85.86	09:45:33.609
5 -	1:52.404	**(2)**	0.069	86.21	09:47:26.013
6 -	1:52.508	**(3)**	0.173	86.13	09:49:18.521
7 -	***1:52.335***	**(1)**		***86.27***	***09:51:10.856***
8 -	1:53.690		1.355	85.24	09:53:04.546
9 -	1:52.799		0.464	85.91	09:54:57.345
10 -	1:54.819		2.484	84.40	09:56:52.164

P9 692 David MURPHY

LAP	LAP TIME		DIFF	MPH	TIME OF DAY
1 -	2:02.642		9.355	79.02	09:39:58.400
2 -	1:54.878		1.591	84.36	09:41:53.278
3 -	1:54.105		0.818	84.93	09:43:47.383
4 -	1:54.630		1.343	84.54	09:45:42.013
5 -	1:53.566	**(2)**	0.279	85.33	09:47:35.579
6 -	1:53.870		0.583	85.10	09:49:29.449
7 -	1:53.768	**(3)**	0.481	85.18	09:51:23.217
8 -	***1:53.287***	**(1)**		***85.54***	***09:53:16.504***
9 -	1:54.090		0.803	84.94	09:55:10.594

P10 58 Vince BUTLER

LAP	LAP TIME		DIFF	MPH	TIME OF DAY
1 -	1:59.546		6.005	81.06	09:39:55.304
2 -	1:53.812	**(3)**	0.271	85.15	09:41:49.116

Weather / Track : Cloudy / Dry

Oulton Park International
Circuit Length = 2.6920 miles
Start: 09:37 Flag 09:55 End: 09:57

BMCRC - MRO Championships 2014 - Rnd 4 @ Oulton Park

Morello Services MRO Powerbikes inc Clubman & Rookie 1000

RACE 1 - LAP ANALYSIS

DIFF = Difference To Personal Best Lap

3 -	***1:53.541***	**(1)**		***85.35***	***09:43:42.657***
4 -	1:54.065		0.524	84.96	09:45:36.722
5 -	1:55.894		2.353	83.62	09:47:32.616
6 -	1:54.425		0.884	84.69	09:49:27.041
7 -	1:54.557		1.016	84.59	09:51:21.598
8 -	1:57.240		3.699	82.66	09:53:18.838
9 -	1:53.651	**(2)**	0.110	85.27	09:55:12.489

P11 55 Michael COPLEY

LAP	LAP TIME		DIFF	MPH	TIME OF DAY
1 -	2:04.264		2.802	77.98	09:40:00.022
2 -	***2:01.462***	**(1)**		***79.78***	***09:42:01.484***
3 -	2:02.935		1.473	78.83	09:44:04.419
4 -	2:03.746		2.284	78.31	09:46:08.165
5 -	2:02.938		1.476	78.83	09:48:11.103
6 -	2:02.227	**(3)**	0.765	79.28	09:50:13.330
7 -	2:01.917	**(2)**	0.455	79.49	09:52:15.247
8 -	2:02.609		1.147	79.04	09:54:17.856
9 -	2:02.724		1.262	78.96	09:56:20.580

P12 76 Jonathan SHEPPARD

LAP	LAP TIME		DIFF	MPH	TIME OF DAY
1 -	2:10.453		7.449	74.28	09:40:06.211
2 -	2:05.669		2.665	77.11	09:42:11.880
3 -	2:05.299		2.295	77.34	09:44:17.179
4 -	2:04.674		1.670	77.73	09:46:21.853
5 -	***2:03.004***	**(1)**		***78.78***	***09:48:24.857***
6 -	2:08.499		5.495	75.41	09:50:33.356
7 -	2:04.301	**(3)**	1.297	77.96	09:52:37.657
8 -	2:04.615		1.611	77.76	09:54:42.272
9 -	2:04.083	**(2)**	1.079	78.10	09:56:46.355

P13 101 Richard PAYNE

LAP	LAP TIME		DIFF	MPH	TIME OF DAY
1 -	2:00.208		9.837	80.62	09:39:55.966
2 -	1:52.170	**(3)**	1.799	86.39	09:41:48.136
3 -	1:52.904		2.533	85.83	09:43:41.040
4 -	1:52.800		2.429	85.91	09:45:33.840
5 -	***1:50.371***	**(1)**		***87.80***	***09:47:24.211***
6 -	1:52.062	**(2)**	1.691	86.48	09:49:16.273
7 -	1:52.223		1.852	86.35	09:51:08.496
8 -	4:00.609	**P**	2:10.238	40.27	09:55:09.105

P14 64 Mitchell BROOKES

LAP	LAP TIME		DIFF	MPH	TIME OF DAY
1 -	2:13.972	**(3)**	7.407	72.33	09:40:09.730
2 -	2:07.176	**(2)**	0.611	76.20	09:42:16.906
3 -	***2:06.565***	**(1)**		***76.57***	***09:44:23.471***
4 -	2:22.342	**P**	15.777	68.08	09:46:45.813

P15 36 Joe MUNCEY

LAP	LAP TIME		DIFF	MPH	TIME OF DAY
1 -	1:54.255	**(2)**	6.656	84.82	09:39:50.013
2 -	***1:47.599***	**(1)**		***90.06***	***09:41:37.612***
3 -	2:11.463	**P**	23.864	73.71	09:43:49.075

P16 92 Mark SYKES

LAP	LAP TIME		DIFF	MPH	TIME OF DAY
1 -	2:15.973	**P**		71.27	09:40:11.731

DIFF = Difference To Personal Best Lap

Weather / Track : Cloudy / Dry

Oulton Park International
Circuit Length = 2.6920 miles
Start: 09:37 Flag 09:55 End: 09:57

BMCRC - MRO Championships 2014 - Rnd 4 @ Oulton Park

Morello Services MRO Powerbikes inc Clubman & Rookie 1000

RACE 9 - GRID

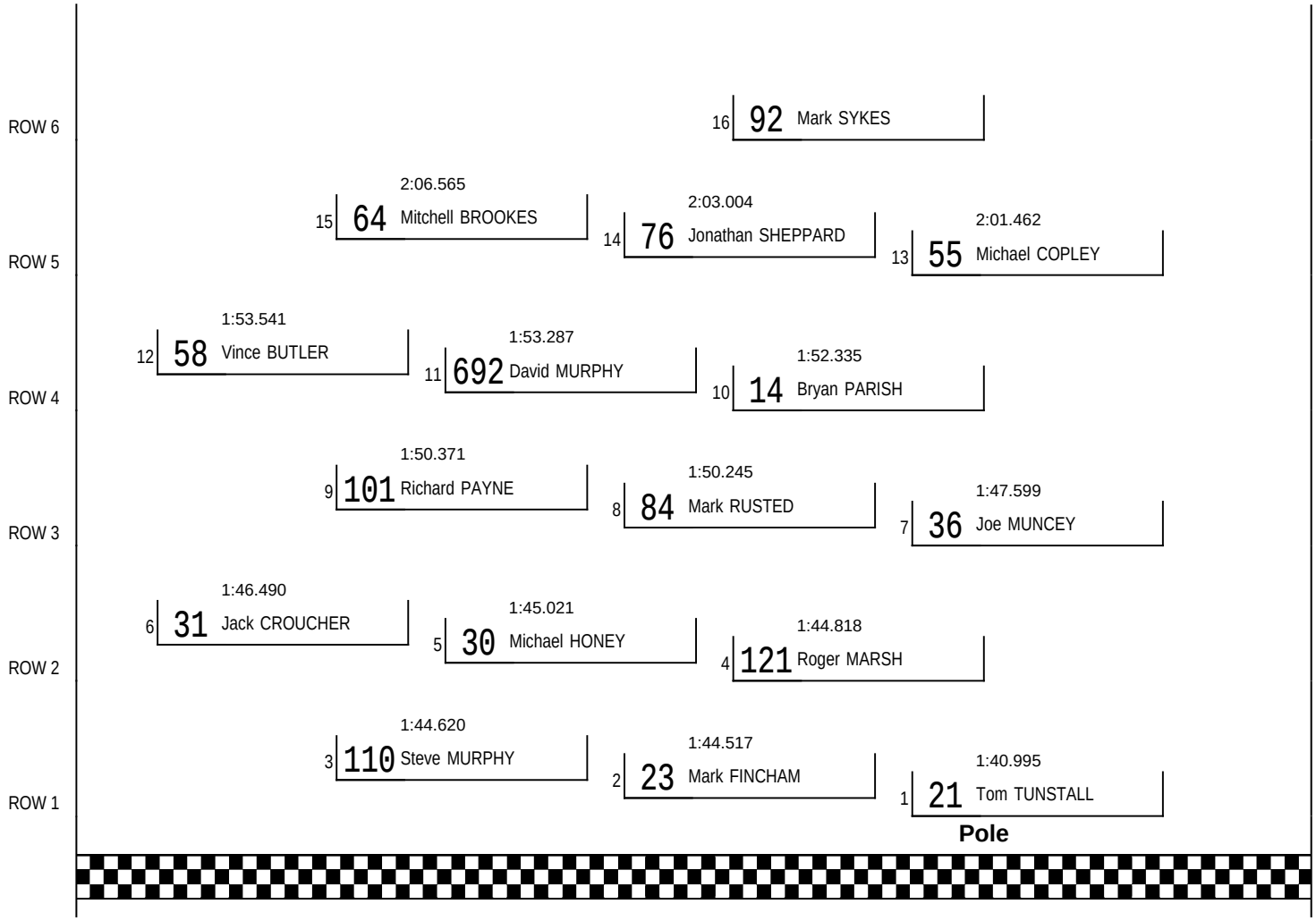

Oulton Park International
Circuit Length = 2.6920 miles

These results are provisional until the conclusion of any judicial and technical matters.

Clerk Of Course :		Timekeeper :

Results can be found at www.tsl-timing.com

Printed - 10:00 Monday, 26 May 2014

BMCRC - MRO Championships 2014 - Rnd 4 @ Oulton Park

Morello Services MRO Powerbikes inc Clubman & Rookie 1000

RACE 9 - CLASSIFICATION

POS	NO	CL	PIC	NAME	ENTRY	LAPS	TIME	GAP	DIFF	MPH	BEST	ON
1	**21**		1	Tom TUNSTALL	Kawasaki - Doodson Motorsport	**5**	8:25.789			95.80	**1:39.942**	5
2	**99**		2	Barry CHAPMAN	BMW - Morello	**5**	8:46.311	**20.522**	20.522	92.06	**1:43.151**	3
3	**30**	C	1	Michael HONEY	Suzuki - Digital Barriers	**5**	8:46.549	**20.760**	0.238	92.02	**1:43.460**	3
4	**121**	C	2	Roger MARSH	Kawasaki - RM Cycles	**5**	8:49.267	**23.478**	2.718	91.55	**1:44.583**	2
5	**110** *		3	Steve MURPHY	Kawasaki -	**5**	8:57.432	**31.643**	8.165	90.16	**1:43.579**	3
6	**31**	R	1	Jack CROUCHER	Kawasaki -	**5**	9:01.529	**35.740**	4.097	89.48	**1:46.931**	2
7	**84**	R	2	Mark RUSTED	Yamaha - MSV-T	**5**	9:19.864	**54.075**	18.335	86.55	**1:49.530**	2
8	**101**	C	3	Richard PAYNE	Suzuki -	**5**	9:26.845	**1:01.056**	6.981	85.48	**1:51.680**	2
9	**14**	C	4	Bryan PARISH	Kawasaki - Allcool/Genstar	**5**	9:27.197	**1:01.408**	0.352	85.43	**1:52.056**	3
10	**692**	R	3	David MURPHY	Suzuki - TKWF	**5**	9:38.491	**1:12.702**	11.294	83.76	**1:54.295**	2
11	**58**	C	5	Vince BUTLER	Yamaha - 3VK	**5**	9:39.376	**1:13.587**	0.885	83.63	**1:53.027**	2
12	**64**	R	4	Mitchell BROOKES	Ducati -	**5**	10:21.820	**1:56.031**	42.444	77.92	**2:02.650**	2
13	**76**	R	5	Jonathan SHEPPARD	Kawasaki - Genstar	**4**	8:25.881	**1 Lap**	1 Lap	76.62	**2:04.094**	2

FASTEST LAP

21		Tom TUNSTALL	Kawasaki - Doodson Motorsport	**5**	1:39.942	96.96 mph	156.05 kph
30	C	Michael HONEY	Suzuki - Digital Barriers	**3**	1:43.460	93.67 mph	150.75 kph
31	R	Jack CROUCHER	Kawasaki -	**2**	1:46.931	90.63 mph	145.85 kph

*** Bike 110 - 10 Second penalty, jump start.**

Weather / Track : Cloudy / Dry

These results are provisional until the conclusion of any judicial and technical matters.

Oulton Park International
Circuit Length = 2.6920 miles
Start: 14:43 Flag 14:51 End: 14:54

Clerk Of Course :		Timekeeper :

Results can be found at www.tsl-timing.com

Printed - 14:54 Monday, 26 May 2014

BMCRC - MRO Championships 2014 - Rnd 4 @ Oulton Park

Morello Services MRO Powerbikes inc Clubman & Rookie 1000

RACE 9 - LAP CHART

LAP 1

NO	BEHIND	LAP TIME
21		1:45.308
121	2.004	1:47.312
110	4.180	1:49.488
99	4.272	1:49.580
30	4.466	1:49.774
84	7.488	1:52.796
31	7.539	1:52.847
58	10.189	1:55.497
14	11.237	1:56.545
101	12.094	1:57.402
692	14.160	1:59.468
64	24.329	2:09.637
76	25.250	2:10.558

LAP 2

NO	BEHIND	LAP TIME
21		1:40.478
121	6.109	1:44.583
99	7.924	1:44.130
30	8.450	1:44.462
110	9.750	1:46.048
31	13.992	1:46.931
84	16.540	1:49.530
58	22.738	1:53.027
101	23.296	1:51.680
14	23.814	1:53.055
692	27.977	1:54.295
64	46.501	2:02.650
76	48.866	2:04.094

LAP 3

NO	BEHIND	LAP TIME
21		1:39.958
121	11.030	1:44.879
99	11.117	1:43.151
30	11.952	1:43.460
110	13.371	1:43.579
31	21.023	1:46.989
84	28.827	1:52.245
101	35.137	1:51.799
14	35.912	1:52.056
692	43.260	1:55.241
58	46.982	2:04.202
64	1:09.662	2:03.119
76	1:14.339	2:05.431

LAP 4

NO	BEHIND	LAP TIME
21		1:40.103
99	15.707	1:44.693
30	16.685	1:44.836
121	17.208	1:46.281
110	17.399	1:44.131
31	28.487	1:47.567
84	41.223	1:52.499
101	48.495	1:53.461
14	48.826	1:53.017
692	58.206	1:55.049
58	1:00.325	1:53.446
64	1:32.653	2:03.094

LAP 5

NO	BEHIND	LAP TIME
21		1:39.942
76	1 Lap	2:05.798
99	20.522	1:44.757
30	20.760	1:44.017
110	21.643	1:44.186
121	23.478	1:46.212
31	35.740	1:47.195
84	54.075	1:52.794
101	1:01.056	1:52.503
14	1:01.408	1:52.524
692	1:12.702	1:54.438
58	1:13.587	1:53.204
64	1:56.031	2:03.320

Weather / Track : Cloudy / Dry

Oulton Park International
Circuit Length = 2.6920 miles
Start: 14:43 Flag 14:51 End: 14:54

Results can be found at www.tsl-timing.com

Printed - 14:56 Monday, 26 May 2014

BMCRC - MRO Championships 2014 - Rnd 4 @ Oulton Park

Morello Services MRO Powerbikes inc Clubman & Rookie 1000

RACE 9 - LAP ANALYSIS

DIFF = Difference To Personal Best Lap

P1 21 Tom TUNSTALL

LAP	LAP TIME		DIFF	MPH	TIME OF DAY
1 -	1:45.308		5.366	92.02	14:45:23.025
2 -	1:40.478		0.536	96.45	14:47:03.503
3 -	1:39.958	(2)	0.016	96.95	14:48:43.461
4 -	1:40.103	(3)	0.161	96.81	14:50:23.564
5 -	***1:39.942***	**(1)**		***96.96***	***14:52:03.506***

P2 99 Barry CHAPMAN

LAP	LAP TIME		DIFF	MPH	TIME OF DAY
1 -	1:49.580		6.429	88.43	14:45:27.297
2 -	1:44.130	(2)	0.979	93.06	14:47:11.427
3 -	***1:43.151***	**(1)**		***93.95***	***14:48:54.578***
4 -	1:44.693	(3)	1.542	92.56	14:50:39.271
5 -	1:44.757		1.606	92.51	14:52:24.028

P3 30 Michael HONEY

LAP	LAP TIME		DIFF	MPH	TIME OF DAY
1 -	1:49.774		6.314	88.28	14:45:27.491
2 -	1:44.462	(3)	1.002	92.77	14:47:11.953
3 -	***1:43.460***	**(1)**		***93.67***	***14:48:55.413***
4 -	1:44.836		1.376	92.44	14:50:40.249
5 -	1:44.017	(2)	0.557	93.17	14:52:24.266

P4 121 Roger MARSH

LAP	LAP TIME		DIFF	MPH	TIME OF DAY
1 -	1:47.312		2.729	90.30	14:45:25.029
2 -	***1:44.583***	**(1)**		***92.66***	***14:47:09.612***
3 -	1:44.879	(2)	0.296	92.40	14:48:54.491
4 -	1:46.281		1.698	91.18	14:50:40.772
5 -	1:46.212	(3)	1.629	91.24	14:52:26.984

P5 110 Steve MURPHY

LAP	LAP TIME		DIFF	MPH	TIME OF DAY
1 -	1:49.488		5.909	88.51	14:45:27.205
2 -	1:46.048		2.469	91.38	14:47:13.253
3 -	***1:43.579***	**(1)**		***93.56***	***14:48:56.832***
4 -	1:44.131	(2)	0.552	93.06	14:50:40.963
5 -	1:44.186	(3)	0.607	93.01	14:52:25.149

P6 31 Jack CROUCHER

LAP	LAP TIME		DIFF	MPH	TIME OF DAY
1 -	1:52.847		5.916	85.87	14:45:30.564
2 -	***1:46.931***	**(1)**		***90.63***	***14:47:17.495***
3 -	1:46.989	(2)	0.058	90.58	14:49:04.484
4 -	1:47.567		0.636	90.09	14:50:52.051
5 -	1:47.195	(3)	0.264	90.40	14:52:39.246

P7 84 Mark RUSTED

LAP	LAP TIME		DIFF	MPH	TIME OF DAY
1 -	1:52.796		3.266	85.91	14:45:30.513
2 -	***1:49.530***	**(1)**		***88.48***	***14:47:20.043***
3 -	1:52.245	(2)	2.715	86.34	14:49:12.288
4 -	1:52.499	(3)	2.969	86.14	14:51:04.787
5 -	1:52.794		3.264	85.92	14:52:57.581

DIFF = Difference To Personal Best Lap

P8 101 Richard PAYNE

LAP	LAP TIME		DIFF	MPH	TIME OF DAY
1 -	1:57.402		5.722	82.54	14:45:35.119
2 -	***1:51.680***	**(1)**		***86.77***	***14:47:26.799***
3 -	1:51.799	(2)	0.119	86.68	14:49:18.598
4 -	1:53.461		1.781	85.41	14:51:12.059
5 -	1:52.503	(3)	0.823	86.14	14:53:04.562

P9 14 Bryan PARISH

LAP	LAP TIME		DIFF	MPH	TIME OF DAY
1 -	1:56.545		4.489	83.15	14:45:34.262
2 -	1:53.055		0.999	85.72	14:47:27.317
3 -	***1:52.056***	**(1)**		***86.48***	***14:49:19.373***
4 -	1:53.017	(3)	0.961	85.75	14:51:12.390
5 -	1:52.524	(2)	0.468	86.12	14:53:04.914

P10 692 David MURPHY

LAP	LAP TIME		DIFF	MPH	TIME OF DAY
1 -	1:59.468		5.173	81.12	14:45:37.185
2 -	***1:54.295***	**(1)**		***84.79***	***14:47:31.480***
3 -	1:55.241		0.946	84.09	14:49:26.721
4 -	1:55.049	(3)	0.754	84.23	14:51:21.770
5 -	1:54.438	(2)	0.143	84.68	14:53:16.208

P11 58 Vince BUTLER

LAP	LAP TIME		DIFF	MPH	TIME OF DAY
1 -	1:55.497		2.470	83.90	14:45:33.214
2 -	***1:53.027***	**(1)**		***85.74***	***14:47:26.241***
3 -	2:04.202		11.175	78.02	14:49:30.443
4 -	1:53.446	(3)	0.419	85.42	14:51:23.889
5 -	1:53.204	(2)	0.177	85.60	14:53:17.093

P12 64 Mitchell BROOKES

LAP	LAP TIME		DIFF	MPH	TIME OF DAY
1 -	2:09.637		6.987	74.75	14:45:47.354
2 -	***2:02.650***	**(1)**		***79.01***	***14:47:50.004***
3 -	2:03.119	(3)	0.469	78.71	14:49:53.123
4 -	2:03.094	(2)	0.444	78.73	14:51:56.217
5 -	2:03.320		0.670	78.58	14:53:59.537

P13 76 Jonathan SHEPPARD

LAP	LAP TIME		DIFF	MPH	TIME OF DAY
1 -	2:10.558		6.464	74.22	14:45:48.275
2 -	***2:04.094***	**(1)**		***78.09***	***14:47:52.369***
3 -	2:05.431	(2)	1.337	77.26	14:49:57.800
4 -	2:05.798	(3)	1.704	77.03	14:52:03.598

Weather / Track : Cloudy / Dry

Oulton Park International
Circuit Length = 2.6920 miles
Start: 14:43 Flag 14:51 End: 14:54

Results can be found at www.tsl-timing.com

Printed - 14:55 Monday, 26 May 2014

BMCRC ThunderbikeUK & Thunderbike Extreme

Oulton Park International

24th & 26th May 2014

Results Provided by Timing Solutions Ltd
www.tsl-timing.com

BMCRC - MRO Championships 2014 - Rnd 4 @ Oulton Park

BMCRC ThunderbikeUK & Thunderbike Extreme

QUALIFYING - CLASSIFICATION

POS	NO	CL		NAME		ENTRY	TIME	PIC	ON	LAPS	GAP	DIFF	MPH
1	97		1	Ben GALLAWAY		Yamaha - Cornerstone Garage	1:51.050		3	4			87.26
2	41		2	Luke HARRIS		Suzuki - Madebyracers/Nexx/Steve Jordan	1:53.570		7	7	2.520	2.520	85.33
3	77		3	David MAY		Ducati -	1:53.579		7	7	2.529	0.009	85.32
4	44	E	1	Denzil DAVIES		Yamaha - Red Scorpion Racing	1:53.817		7	7	2.767	0.238	85.14
5	1		4	Adam NELSON		Ducati - Desmowerx	1:54.616		4	7	3.566	0.799	84.55
6	173	E	2	Sarah JORDAN		Ducati - Steve Jordan M/C	1:55.787		7	7	4.737	1.171	83.69
7	3		5	Steve PALMER		Kawasaki - www.moorespeedracing.co.uk	1:56.191		7	7	5.141	0.404	83.40
8	122		6	Jake POVAH		Suzuki - www.78plate.com	1:56.628		4	5	5.578	0.437	83.09
9	81		7	Malvern MAY		Ducati -	1:56.693		7	7	5.643	0.065	83.04
10	91		8	Steve PARROTT		Tigcraft - Stoneways Insurance	1:57.008		7	7	5.958	0.315	82.82
11	61		9	Oliver FOOKS		Ducati - Made by Racers.com	1:57.189		4	5	6.139	0.181	82.69
12	115		10	Harry TRUELOVE		Suzuki -	1:57.287		4	5	6.237	0.098	82.62
13	29		11	Rob MOON		Suzuki - SDC Performance	1:57.568		4	7	6.518	0.281	82.43
14	151		12	Steve SPEED		Ducati -	1:57.584		3	6	6.534	0.016	82.42
15	16		13	Matt BARBER		Yamaha -	1:57.903		5	7	6.853	0.319	82.19
16	4	E	3	David ABRAHAM		Aprilia - Cambridge M/C	1:58.085		5	7	7.035	0.182	82.07
17	19		14	Kevin LILLEY		Suzuki - TC Repair & Supply	1:58.666		3	5	7.616	0.581	81.66
18	78		15	Keith POVAH		Honda - www.78plate.com	1:59.156		5	7	8.106	0.490	81.33
19	6		16	Martin COOPER		Ducati -	1:59.441		2	4	8.391	0.285	81.13
20	37		17	Stephen WILSON		Suzuki -	2:00.333		7	7	9.283	0.892	80.53
21	35		18	Tyler WALSH		Suzuki - GBR Powerlines	2:00.411		6	7	9.361	0.078	80.48
22	140	E	4	Dave SHELVEY		Suzuki -	2:00.460		3	5	9.410	0.049	80.45
23	170		19	Peter THORNTON		Yamaha - Cadmatic	2:00.588		3	4	9.538	0.128	80.36
24	74	E	5	Joe MORPHETT	R	Yamaha -	2:00.817		5	7	9.767	0.229	80.21
25	254	E	6	Rick WINDAS		Ducati - Army Medical Services	2:00.845		6	7	9.795	0.028	80.19
26	27		20	Gabrielle BURNE		Suzuki -	2:02.475		7	7	11.425	1.630	79.12
27	86	E	7	Giles OLLEY		Suzuki - Webreality	2:03.065		6	7	12.015	0.590	78.74
28	22		21	Dave HARVIEK		Ducati - SW Roofing	2:03.788		4	6	12.738	0.723	78.28
29	20		22	Jose TOUCEDA		Suzuki -	2:04.275		6	7	13.225	0.487	77.98
30	169		23	Verity MILES		Suzuki - The Bike Shop-Long Eaton	2:04.330		7	7	13.280	0.055	77.94
31	55	E	8	Michael COPLEY	R	Yamaha -	2:05.153		6	7	14.103	0.823	77.43
32	64	E	9	Mitchell BROOKES	R	Ducati -	2:05.940		5	7	14.890	0.787	76.95
33	32		24	Thomas WILLIAMS		Honda -	2:06.090		7	7	15.040	0.150	76.86
34	40		25	Simon SNOWDEN		Ducati -	2:06.298		6	7	15.248	0.208	76.73
35	31		26	Marcus NEWALL		Suzuki -	2:06.666		2	4	15.616	0.368	76.51
36	143		27	Julian ENTICKNAP		Suzuki - Assesstech	2:07.506		3	5	16.456	0.840	76.00
37	72		28	Kevin MILLER	R	Suzuki - Simon Bisson	2:09.413		7	7	18.363	1.907	74.88
38	25		29	Grant WALDER		Kawasaki - Fins M/Cycles	2:10.826		6	7	19.776	1.413	74.07
39	58		30	Steve YOUNG		Kawasaki - Cadmatic	2:11.672		4	5	20.622	0.846	73.60
40	63		31	Dan HARDY		Kawasaki - Such Design.com	2:12.276		3	5	21.226	0.604	73.26
41	82		32	Paul BEAVIS	R	Yamaha -	2:14.089		6	6	23.039	1.813	72.27
42	85		33	Andrew KITE	R	Ducati -	2:15.478		6	6	24.428	1.389	71.53
43	59		34	Danielle COOPER		Kawasaki - ePayMe.co.uk	2:21.657		5	6	30.607	6.179	68.41
44	93		35	Monica ISAAC	R	Kawasaki - Fins Motorcycles	2:27.730		1	2	36.680	6.073	65.60

Weather / Track : Cloudy / Dry

These results are provisional until the conclusion of any judicial and technical matters.

Oulton Park International
Circuit Length = 2.6920 miles
Start: 10:39 Flag 10:53 End: 10:55

Clerk Of Course :		Timekeeper :

Results can be found at www.tsl-timing.com

Printed - 10:55 Saturday, 24 May 2014

TSL SPORTS TIMING
TIMING SOLUTIONS LTD

BMCRC - MRO Championships 2014 - Rnd 4 @ Oulton Park

BMCRC ThunderbikeUK & Thunderbike Extreme

QUALIFYING - LAP ANALYSIS

DIFF = Difference To Personal Best Lap

P1 97 Ben GALLAWAY

LAP	LAP TIME	DIFF	MPH	TIME OF DAY
1 -	2:07.277 (3)	16.227	76.14	10:41:48.011
2 -	1:55.295 (2)	4.245	84.05	10:43:43.306
3 -	***1:51.050 (1)***		***87.26***	***10:45:34.356***
4 -	1:59.234 P	8.184	81.27	10:47:33.590

P2 41 Luke HARRIS

LAP	LAP TIME	DIFF	MPH	TIME OF DAY
1 -	2:07.378	13.808	76.08	10:41:47.934
2 -	1:58.959	5.389	81.46	10:43:46.893
3 -	2:00.035	6.465	80.73	10:45:46.928
4 -	1:57.085	3.515	82.77	10:47:44.013
5 -	1:55.777 (2)	2.207	83.70	10:49:39.790
6 -	1:56.479 (3)	2.909	83.20	10:51:36.269
7 -	***1:53.570 (1)***		***85.33***	***10:53:29.839***

P3 77 David MAY

LAP	LAP TIME	DIFF	MPH	TIME OF DAY
1 -	2:10.417	16.838	74.31	10:41:33.048
2 -	1:59.245	5.666	81.27	10:43:32.293
3 -	1:56.737	3.158	83.01	10:45:29.030
4 -	1:56.285	2.706	83.34	10:47:25.315
5 -	1:55.355 (2)	1.776	84.01	10:49:20.670
6 -	1:56.079 (3)	2.500	83.48	10:51:16.749
7 -	***1:53.579 (1)***		***85.32***	***10:53:10.328***

P4 44 Denzil DAVIES

LAP	LAP TIME	DIFF	MPH	TIME OF DAY
1 -	2:12.595	18.778	73.08	10:41:38.496
2 -	2:02.067	8.250	79.39	10:43:40.563
3 -	1:58.475	4.658	81.80	10:45:39.038
4 -	1:57.024 (3)	3.207	82.81	10:47:36.062
5 -	1:56.768 (2)	2.951	82.99	10:49:32.830
6 -	1:58.296	4.479	81.92	10:51:31.126
7 -	***1:53.817 (1)***		***85.14***	***10:53:24.943***

P5 1 Adam NELSON

LAP	LAP TIME	DIFF	MPH	TIME OF DAY
1 -	2:10.294	15.678	74.38	10:41:33.478
2 -	1:57.970	3.354	82.15	10:43:31.448
3 -	1:56.398	1.782	83.26	10:45:27.846
4 -	***1:54.616 (1)***		***84.55***	***10:47:22.462***
5 -	1:55.167 (2)	0.551	84.14	10:49:17.629
6 -	1:55.671	1.055	83.78	10:51:13.300
7 -	1:55.183 (3)	0.567	84.13	10:53:08.483

P6 173 Sarah JORDAN

LAP	LAP TIME	DIFF	MPH	TIME OF DAY
1 -	2:10.334	14.547	74.35	10:41:32.362
2 -	1:58.703	2.916	81.64	10:43:31.065
3 -	1:57.557	1.770	82.43	10:45:28.622
4 -	1:57.479 (3)	1.692	82.49	10:47:26.101
5 -	1:56.692 (2)	0.905	83.05	10:49:22.793
6 -	1:58.220	2.433	81.97	10:51:21.013
7 -	***1:55.787 (1)***		***83.69***	***10:53:16.800***

DIFF = Difference To Personal Best Lap

P7 3 Steve PALMER

LAP	LAP TIME	DIFF	MPH	TIME OF DAY
1 -	2:12.242	16.051	73.28	10:41:56.666
2 -	1:59.631	3.440	81.00	10:43:56.297
3 -	2:01.576	5.385	79.71	10:45:57.873
4 -	1:58.487 (3)	2.296	81.79	10:47:56.360
5 -	1:56.261 (2)	0.070	83.35	10:49:52.621
6 -	1:58.784	2.593	81.58	10:51:51.405
7 -	***1:56.191 (1)***		***83.40***	***10:53:47.596***

P8 122 Jake POVAH

LAP	LAP TIME	DIFF	MPH	TIME OF DAY
1 -	2:07.500	10.872	76.01	10:43:29.433
2 -	1:58.770 (3)	2.142	81.59	10:45:28.203
3 -	1:57.727 (2)	1.099	82.32	10:47:25.930
4 -	***1:56.628 (1)***		***83.09***	***10:49:22.558***
5 -	2:16.578 P	19.950	70.95	10:51:39.136

P9 81 Malvern MAY

LAP	LAP TIME	DIFF	MPH	TIME OF DAY
1 -	2:13.563	16.870	72.55	10:41:55.218
2 -	2:04.237	7.544	78.00	10:43:59.455
3 -	2:01.020	4.327	80.08	10:46:00.475
4 -	2:00.499 (3)	3.806	80.42	10:48:00.974
5 -	1:57.196 (2)	0.503	82.69	10:49:58.170
6 -	2:08.085	11.392	75.66	10:52:06.255
7 -	***1:56.693 (1)***		***83.04***	***10:54:02.948***

P10 91 Steve PARROTT

LAP	LAP TIME	DIFF	MPH	TIME OF DAY
1 -	2:16.624	19.616	70.93	10:41:43.660
2 -	2:02.990	5.982	78.79	10:43:46.650
3 -	2:00.661	3.653	80.31	10:45:47.311
4 -	1:58.909 (3)	1.901	81.50	10:47:46.220
5 -	1:59.207	2.199	81.29	10:49:45.427
6 -	1:58.723 (2)	1.715	81.62	10:51:44.150
7 -	***1:57.008 (1)***		***82.82***	***10:53:41.158***

P11 61 Oliver FOOKS

LAP	LAP TIME	DIFF	MPH	TIME OF DAY
1 -	2:10.017	12.828	74.53	10:41:34.045
2 -	1:58.817 (2)	1.628	81.56	10:43:32.862
3 -	1:58.935 (3)	1.746	81.48	10:45:31.797
4 -	***1:57.189 (1)***		***82.69***	***10:47:28.986***
5 -	2:07.849 P	10.660	75.80	10:49:36.835

P12 115 Harry TRUELOVE

LAP	LAP TIME	DIFF	MPH	TIME OF DAY
1 -	2:06.927	9.640	76.35	10:41:57.474
2 -	1:59.473 (2)	2.186	81.11	10:43:56.947
3 -	1:59.629 (3)	2.342	81.01	10:45:56.576
4 -	***1:57.287 (1)***		***82.62***	***10:47:53.863***
5 -	2:02.700 P	5.413	78.98	10:49:56.563

P13 29 Rob MOON

LAP	LAP TIME	DIFF	MPH	TIME OF DAY
1 -	2:08.332	10.764	75.51	10:41:36.125
2 -	1:59.751	2.183	80.92	10:43:35.876

Weather / Track : Cloudy / Dry

Oulton Park International
Circuit Length = 2.6920 miles
Start: 10:39 Flag 10:53 End: 10:55

BMCRC - MRO Championships 2014 - Rnd 4 @ Oulton Park

BMCRC ThunderbikeUK & Thunderbike Extreme

QUALIFYING - LAP ANALYSIS

DIFF = Difference To Personal Best Lap

3 -	1:58.745	1.177	81.61	10:45:34.621
4 -	***1:57.568*** **(1)**		***82.43***	***10:47:32.189***
5 -	1:58.438	0.870	81.82	10:49:30.627
6 -	1:57.756 **(2)**	0.188	82.29	10:51:28.383
7 -	1:57.977 **(3)**	0.409	82.14	10:53:26.360

P14 151 Steve SPEED

LAP	LAP TIME	DIFF	MPH	TIME OF DAY
1 -	2:08.984	11.400	75.13	10:42:00.053
2 -	2:02.887	5.303	78.86	10:44:02.940
3 -	***1:57.584*** **(1)**		***82.42***	***10:46:00.524***
4 -	1:57.626 **(2)**	0.042	82.39	10:47:58.150
5 -	2:02.502 **(3)**	4.918	79.11	10:50:00.652
6 -	2:24.544 **P**	26.960	67.04	10:52:25.196

P15 16 Matt BARBER

LAP	LAP TIME	DIFF	MPH	TIME OF DAY
1 -	2:09.310	11.407	74.94	10:41:53.348
2 -	2:03.490	5.587	78.47	10:43:56.838
3 -	2:01.055	3.152	80.05	10:45:57.893
4 -	1:58.966 **(3)**	1.063	81.46	10:47:56.859
5 -	***1:57.903*** **(1)**		***82.19***	***10:49:54.762***
6 -	1:58.597 **(2)**	0.694	81.71	10:51:53.359
7 -	2:16.266 **P**	18.363	71.12	10:54:09.625

P16 4 David ABRAHAM

LAP	LAP TIME	DIFF	MPH	TIME OF DAY
1 -	2:07.404	9.319	76.06	10:42:00.577
2 -	2:03.177	5.092	78.67	10:44:03.754
3 -	1:59.947 **(3)**	1.862	80.79	10:46:03.701
4 -	2:00.055	1.970	80.72	10:48:03.756
5 -	***1:58.085*** **(1)**		***82.07***	***10:50:01.841***
6 -	2:01.085	3.000	80.03	10:52:02.926
7 -	1:59.670 **(2)**	1.585	80.98	10:54:02.596

P17 19 Kevin LILLEY

LAP	LAP TIME	DIFF	MPH	TIME OF DAY
1 -	2:07.820	9.154	75.81	10:41:34.024
2 -	1:59.728 **(3)**	1.062	80.94	10:43:33.752
3 -	***1:58.666*** **(1)**		***81.66***	***10:45:32.418***
4 -	1:59.571 **(2)**	0.905	81.05	10:47:31.989
5 -	2:07.437 **P**	8.771	76.04	10:49:39.426

P18 78 Keith POVAH

LAP	LAP TIME	DIFF	MPH	TIME OF DAY
1 -	2:09.051	9.895	75.09	10:41:53.306
2 -	2:02.709	3.553	78.97	10:43:56.015
3 -	2:02.062	2.906	79.39	10:45:58.077
4 -	2:00.236 **(2)**	1.080	80.60	10:47:58.313
5 -	***1:59.156*** **(1)**		***81.33***	***10:49:57.469***
6 -	2:02.212	3.056	79.29	10:51:59.681
7 -	2:00.573 **(3)**	1.417	80.37	10:54:00.254

P19 6 Martin COOPER

LAP	LAP TIME	DIFF	MPH	TIME OF DAY
1 -	2:08.846 **(3)**	9.405	75.21	10:41:35.020
2 -	***1:59.441*** **(1)**		***81.13***	***10:43:34.461***
3 -	1:59.799 **(2)**	0.358	80.89	10:45:34.260
4 -	2:10.688 **P**	11.247	74.15	10:47:44.948

DIFF = Difference To Personal Best Lap

P20 37 Stephen WILSON

LAP	LAP TIME	DIFF	MPH	TIME OF DAY
1 -	2:12.177	11.844	73.32	10:41:41.948
2 -	2:04.027	3.694	78.13	10:43:45.975
3 -	2:03.162	2.829	78.68	10:45:49.137
4 -	2:00.814 **(3)**	0.481	80.21	10:47:49.951
5 -	2:03.765	3.432	78.30	10:49:53.716
6 -	2:00.488 **(2)**	0.155	80.43	10:51:54.204
7 -	***2:00.333*** **(1)**		***80.53***	***10:53:54.537***

P21 35 Tyler WALSH

LAP	LAP TIME	DIFF	MPH	TIME OF DAY
1 -	2:17.712	17.301	70.37	10:42:14.642
2 -	2:05.448	5.037	77.25	10:44:20.090
3 -	2:07.374	6.963	76.08	10:46:27.464
4 -	2:03.517 **(3)**	3.106	78.46	10:48:30.981
5 -	2:05.151	4.740	77.43	10:50:36.132
6 -	***2:00.411*** **(1)**		***80.48***	***10:52:36.543***
7 -	2:00.492 **(2)**	0.081	80.43	10:54:37.035

P22 140 Dave SHELVEY

LAP	LAP TIME	DIFF	MPH	TIME OF DAY
1 -	2:24.529	24.069	67.05	10:42:42.414
2 -	2:03.939 **(3)**	3.479	78.19	10:44:46.353
3 -	***2:00.460*** **(1)**		***80.45***	***10:46:46.813***
4 -	2:00.783 **(2)**	0.323	80.23	10:48:47.596
5 -	2:04.099 **P**	3.639	78.09	10:50:51.695

P23 170 Peter THORNTON

LAP	LAP TIME	DIFF	MPH	TIME OF DAY
1 -	2:14.414 **(3)**	13.826	72.10	10:41:44.586
2 -	2:05.006 **(2)**	4.418	77.52	10:43:49.592
3 -	***2:00.588*** **(1)**		***80.36***	***10:45:50.180***
4 -	2:20.225 **P**	19.637	69.11	10:48:10.405

P24 74 Joe MORPHETT

LAP	LAP TIME	DIFF	MPH	TIME OF DAY
1 -	2:17.915	17.098	70.27	10:41:59.075
2 -	2:06.838	6.021	76.40	10:44:05.913
3 -	2:07.148	6.331	76.22	10:46:13.061
4 -	2:02.655 **(3)**	1.838	79.01	10:48:15.716
5 -	***2:00.817*** **(1)**		***80.21***	***10:50:16.533***
6 -	2:00.850 **(2)**	0.033	80.19	10:52:17.383
7 -	2:05.211	4.394	77.39	10:54:22.594

P25 254 Rick WINDAS

LAP	LAP TIME	DIFF	MPH	TIME OF DAY
1 -	2:15.815	14.970	71.35	10:41:59.473
2 -	2:05.606	4.761	77.15	10:44:05.079
3 -	2:07.059	6.214	76.27	10:46:12.138
4 -	2:02.884	2.039	78.86	10:48:15.022
5 -	2:01.147 **(2)**	0.302	79.99	10:50:16.169
6 -	***2:00.845*** **(1)**		***80.19***	***10:52:17.014***
7 -	2:02.609 **(3)**	1.764	79.04	10:54:19.623

Weather / Track : Cloudy / Dry

Oulton Park International
Circuit Length = 2.6920 miles
Start: 10:39 Flag 10:53 End: 10:55

BMCRC - MRO Championships 2014 - Rnd 4 @ Oulton Park

BMCRC ThunderbikeUK & Thunderbike Extreme

QUALIFYING - LAP ANALYSIS

DIFF = Difference To Personal Best Lap

P26 27 Gabrielle BURNE

LAP	LAP TIME		DIFF	MPH	TIME OF DAY
1 -	2:13.769		11.294	72.44	10:41:51.473
2 -	2:05.413		2.938	77.27	10:43:56.886
3 -	2:03.220	(2)	0.745	78.65	10:46:00.106
4 -	2:06.260		3.785	76.75	10:48:06.366
5 -	2:03.230	(3)	0.755	78.64	10:50:09.596
6 -	2:03.300		0.825	78.59	10:52:12.896
7 -	***2:02.475***	**(1)**		***79.12***	***10:54:15.371***

P27 86 Giles OLLEY

LAP	LAP TIME		DIFF	MPH	TIME OF DAY
1 -	2:17.096		14.031	70.68	10:41:42.894
2 -	2:08.523		5.458	75.40	10:43:51.417
3 -	2:08.240		5.175	75.57	10:45:59.657
4 -	2:07.870	(3)	4.805	75.79	10:48:07.527
5 -	2:05.532	(2)	2.467	77.20	10:50:13.059
6 -	***2:03.065***	**(1)**		***78.74***	***10:52:16.124***
7 -	2:19.565	**P**	16.500	69.43	10:54:35.689

P28 22 Dave HARVIEK

LAP	LAP TIME		DIFF	MPH	TIME OF DAY
1 -	2:10.869		7.081	74.05	10:41:35.578
2 -	2:03.899	(2)	0.111	78.21	10:43:39.477
3 -	2:05.674		1.886	77.11	10:45:45.151
4 -	***2:03.788***	**(1)**		***78.28***	***10:47:48.939***
5 -	2:04.198	(3)	0.410	78.03	10:49:53.137
6 -	2:04.207		0.419	78.02	10:51:57.344

P29 20 Jose TOUCEDA

LAP	LAP TIME		DIFF	MPH	TIME OF DAY
1 -	2:20.326		16.051	69.06	10:42:02.412
2 -	2:13.282		9.007	72.71	10:44:15.694
3 -	2:08.934		4.659	75.16	10:46:24.628
4 -	2:07.831		3.556	75.81	10:48:32.459
5 -	2:06.332	(3)	2.057	76.71	10:50:38.791
6 -	***2:04.275***	**(1)**		***77.98***	***10:52:43.066***
7 -	2:04.796	(2)	0.521	77.65	10:54:47.862

P30 169 Verity MILES

LAP	LAP TIME		DIFF	MPH	TIME OF DAY
1 -	2:12.736		8.406	73.01	10:41:38.111
2 -	2:06.407		2.077	76.66	10:43:44.518
3 -	2:06.469		2.139	76.62	10:45:50.987
4 -	2:06.031	(3)	1.701	76.89	10:47:57.018
5 -	2:04.373	(2)	0.043	77.92	10:50:01.391
6 -	2:06.231		1.901	76.77	10:52:07.622
7 -	***2:04.330***	**(1)**		***77.94***	***10:54:11.952***

P31 55 Michael COPLEY

LAP	LAP TIME		DIFF	MPH	TIME OF DAY
1 -	2:15.694		10.541	71.42	10:41:59.255
2 -	2:09.665		4.512	74.74	10:44:08.920
3 -	2:05.921		0.768	76.96	10:46:14.841
4 -	2:05.416	(3)	0.263	77.27	10:48:20.257
5 -	2:06.266		1.113	76.75	10:50:26.523
6 -	***2:05.153***	**(1)**		***77.43***	***10:52:31.676***
7 -	2:05.164	(2)	0.011	77.42	10:54:36.840

DIFF = Difference To Personal Best Lap

P32 64 Mitchell BROOKES

LAP	LAP TIME		DIFF	MPH	TIME OF DAY
1 -	2:11.609		5.669	73.63	10:42:04.196
2 -	2:15.197		9.257	71.68	10:44:19.393
3 -	2:08.890	(3)	2.950	75.19	10:46:28.283
4 -	2:07.434	(2)	1.494	76.04	10:48:35.717
5 -	***2:05.940***	**(1)**		***76.95***	***10:50:41.657***
6 -	2:10.444		4.504	74.29	10:52:52.101
7 -	2:14.377		8.437	72.12	10:55:06.478

P33 32 Thomas WILLIAMS

LAP	LAP TIME		DIFF	MPH	TIME OF DAY
1 -	2:21.721		15.631	68.38	10:41:51.818
2 -	2:09.555		3.465	74.80	10:44:01.373
3 -	2:11.578		5.488	73.65	10:46:12.951
4 -	2:09.770		3.680	74.68	10:48:22.721
5 -	2:09.305	(3)	3.215	74.94	10:50:32.026
6 -	2:06.217	(2)	0.127	76.78	10:52:38.243
7 -	***2:06.090***	**(1)**		***76.86***	***10:54:44.333***

P34 40 Simon SNOWDEN

LAP	LAP TIME		DIFF	MPH	TIME OF DAY
1 -	2:19.756		13.458	69.34	10:42:03.727
2 -	2:09.439		3.141	74.87	10:44:13.166
3 -	2:08.896		2.598	75.18	10:46:22.062
4 -	2:07.254	(3)	0.956	76.15	10:48:29.316
5 -	2:06.667	(2)	0.369	76.51	10:50:35.983
6 -	***2:06.298***	**(1)**		***76.73***	***10:52:42.281***
7 -	2:07.382		1.084	76.08	10:54:49.663

P35 31 Marcus NEWALL

LAP	LAP TIME		DIFF	MPH	TIME OF DAY
1 -	2:17.833	(3)	11.167	70.31	10:41:56.905
2 -	***2:06.666***	**(1)**		***76.51***	***10:44:03.571***
3 -	2:10.657	(2)	3.991	74.17	10:46:14.228
4 -	2:19.085	**P**	12.419	69.67	10:48:33.313

P36 143 Julian ENTICKNAP

LAP	LAP TIME		DIFF	MPH	TIME OF DAY
1 -	2:13.354		5.848	72.67	10:41:40.883
2 -	2:09.376	(2)	1.870	74.90	10:43:50.259
3 -	***2:07.506***	**(1)**		***76.00***	***10:45:57.765***
4 -	2:09.592	(3)	2.086	74.78	10:48:07.357
5 -	2:14.437	**P**	6.931	72.08	10:50:21.794

P37 72 Kevin MILLER

LAP	LAP TIME		DIFF	MPH	TIME OF DAY
1 -	2:18.488		9.075	69.97	10:41:58.724
2 -	2:09.595	(2)	0.182	74.78	10:44:08.319
3 -	2:10.307	(3)	0.894	74.37	10:46:18.626
4 -	2:11.111		1.698	73.91	10:48:29.737
5 -	2:11.006		1.593	73.97	10:50:40.743
6 -	2:11.074		1.661	73.93	10:52:51.817
7 -	***2:09.413***	**(1)**		***74.88***	***10:55:01.230***

P38 25 Grant WALDER

LAP	LAP TIME		DIFF	MPH	TIME OF DAY
1 -	2:20.229		9.403	69.11	10:41:47.670

Weather / Track : Cloudy / Dry

Oulton Park International
Circuit Length = 2.6920 miles
Start: 10:39 Flag 10:53 End: 10:55

BMCRC - MRO Championships 2014 - Rnd 4 @ Oulton Park

BMCRC ThunderbikeUK & Thunderbike Extreme

QUALIFYING - LAP ANALYSIS

DIFF = Difference To Personal Best Lap

2 -	2:13.294	**(3)**	2.468	72.70	10:44:00.964
3 -	2:14.257		3.431	72.18	10:46:15.221
4 -	2:13.470		2.644	72.61	10:48:28.691
5 -	2:11.858	**(2)**	1.032	73.49	10:50:40.549
6 -	***2:10.826***	**(1)**		***74.07***	***10:52:51.375***
7 -	2:19.366	**P**	8.540	69.53	10:55:10.741

P39 58 Steve YOUNG

LAP	LAP TIME		DIFF	MPH	TIME OF DAY
1 -	2:21.384		9.712	68.54	10:42:33.918
2 -	2:15.107	**(3)**	3.435	71.73	10:44:49.025
3 -	2:14.880	**(2)**	3.208	71.85	10:47:03.905
4 -	***2:11.672***	**(1)**		***73.60***	***10:49:15.577***
5 -	2:17.321	**P**	5.649	70.57	10:51:32.898

P40 63 Dan HARDY

LAP	LAP TIME		DIFF	MPH	TIME OF DAY
1 -	2:29.962		17.686	64.62	10:42:23.266
2 -	2:18.221	**(3)**	5.945	70.11	10:44:41.487
3 -	***2:12.276***	**(1)**		***73.26***	***10:46:53.763***
4 -	2:14.406	**(2)**	2.130	72.10	10:49:08.169
5 -	2:20.378	**P**	8.102	69.03	10:51:28.547

P41 82 Paul BEAVIS

LAP	LAP TIME		DIFF	MPH	TIME OF DAY
1 -	2:30.897		16.808	64.22	10:41:59.326
2 -	2:20.055		5.966	69.19	10:44:19.381
3 -	2:18.222	**(3)**	4.133	70.11	10:46:37.603
4 -	2:18.300		4.211	70.07	10:48:55.903
5 -	2:16.488	**(2)**	2.399	71.00	10:51:12.391
6 -	***2:14.089***	**(1)**		***72.27***	***10:53:26.480***

P42 85 Andrew KITE

LAP	LAP TIME		DIFF	MPH	TIME OF DAY
1 -	2:28.165		12.687	65.40	10:42:22.494
2 -	2:19.058	**(3)**	3.580	69.69	10:44:41.552
3 -	2:21.978		6.500	68.25	10:47:03.530
4 -	2:19.618		4.140	69.41	10:49:23.148
5 -	2:16.913	**(2)**	1.435	70.78	10:51:40.061
6 -	***2:15.478***	**(1)**		***71.53***	***10:53:55.539***

P43 59 Danielle COOPER

LAP	LAP TIME		DIFF	MPH	TIME OF DAY
1 -	2:30.781		9.124	64.27	10:42:28.480
2 -	2:26.361		4.704	66.21	10:44:54.841
3 -	2:27.292		5.635	65.79	10:47:22.133
4 -	2:22.557	**(2)**	0.900	67.98	10:49:44.690
5 -	***2:21.657***	**(1)**		***68.41***	***10:52:06.347***
6 -	2:25.981	**(3)**	4.324	66.38	10:54:32.328

P44 93 Monica ISAAC

LAP	LAP TIME		DIFF	MPH	TIME OF DAY
1 -	***2:27.730***	**(1)**		***65.60***	***10:42:23.014***
2 -	2:26.525	**P**		66.14	10:44:49.539

Weather / Track : Cloudy / Dry

Oulton Park International
Circuit Length = 2.6920 miles
Start: 10:39 Flag 10:53 End: 10:55

BMCRC - MRO Championships 2014 - Rnd 4 @ Oulton Park

BMCRC ThunderbikeUK & Thunderbike Extreme

RACE 8 - GRID



Oulton Park International
Circuit Length = 2.6920 miles

These results are provisional until the conclusion of any judicial and technical matters.

Clerk Of Course :		Timekeeper :

Results can be found at www.tsl-timing.com

Printed - 12:18 Saturday, 24 May 2014

BMCRC - MRO Championships 2014 - Rnd 4 @ Oulton Park

BMCRC ThunderbikeUK & Thunderbike Extreme

RACE 8 - CLASSIFICATION

POS	NO	CL	PIC	NAME	R	ENTRY	LAPS	TIME	GAP	DIFF	MPH	BEST	ON
1	**97**	E	1	Ben GALLAWAY		Yamaha - Cornerstone Garage	**7**	15:29.969			72.94	**2:09.719**	7
2	**151**		1	Steve SPEED		Ducati -	**7**	15:30.465	**0.496**	0.496	72.90	**2:10.308**	6
3	**122**		2	Jake POVAH		Suzuki - www.78plate.com	**7**	15:33.111	**3.142**	2.646	72.70	**2:10.714**	5
4	**140**	E	2	Dave SHELVEY		Suzuki -	**7**	15:48.183	**18.214**	15.072	71.54	**2:10.970**	6
5	**37**		3	Stephen WILSON		Suzuki -	**7**	15:55.192	**25.223**	7.009	71.02	**2:09.955**	7
6	**19**		4	Kevin LILLEY		Suzuki - TC Repair & Supply	**7**	16:11.381	**41.412**	16.189	69.83	**2:13.046**	5
7	**4**	E	3	David ABRAHAM		Aprilia - Cambridge M/C	**7**	16:11.659	**41.690**	0.278	69.81	**2:16.032**	7
8	**170**		5	Peter THORNTON		Yamaha - Cadmatic	**7**	16:14.443	**44.474**	2.784	69.61	**2:14.313**	3
9	**3**		6	Steve PALMER		Kawasaki - www.moorespeedracing.co.uk	**7**	16:15.031	**45.062**	0.588	69.57	**2:15.294**	4
10	**1**		7	Adam NELSON		Ducati - Desmowerx	**7**	16:15.091	**45.122**	0.060	69.57	**2:15.795**	7
11	**81**		8	Malvern MAY		Ducati -	**7**	16:17.473	**47.504**	2.382	69.40	**2:17.009**	6
12	**22**		9	Dave HARVIEK		Ducati - SW Roofing	**7**	16:23.368	**53.399**	5.895	68.98	**2:14.237**	4
13	**91**		10	Steve PARROTT		Tigcraft - Stoneways Insurance	**7**	16:29.008	**59.039**	5.640	68.59	**2:15.528**	5
14	**41**		11	Luke HARRIS		Suzuki - Madebyracers/Nexx/Steve Jordan	**7**	16:29.705	**59.736**	0.697	68.54	**2:16.814**	7
15	**31**		12	Marcus NEWALL		Suzuki -	**7**	16:29.783	**59.814**	0.078	68.53	**2:16.752**	7
16	**61**		13	Oliver FOOKS		Ducati - Made by Racers.com	**7**	16:33.978	**1:04.009**	4.195	68.25	**2:13.997**	5
17	**27**		14	Gabrielle BURNE		Suzuki -	**7**	16:37.489	**1:07.520**	3.511	68.00	**2:19.805**	5
18	**86**	E	4	Giles OLLEY		Suzuki - Webreality	**7**	16:41.547	**1:11.578**	4.058	67.73	**2:14.968**	7
19	**173**	E	5	Sarah JORDAN		Ducati - Steve Jordan M/C	**7**	16:53.859	**1:23.890**	12.312	66.91	**2:21.840**	5
20	**32**		15	Thomas WILLIAMS		Honda -	**7**	16:53.939	**1:23.970**	0.080	66.90	**2:17.285**	7
21	**35**		16	Tyler WALSH		Suzuki - GBR Powerlines	**7**	16:55.236	**1:25.267**	1.297	66.82	**2:16.411**	7
22	**74**	E	6	Joe MORPHETT	R	Yamaha -	**7**	17:07.622	**1:37.653**	12.386	66.01	**2:22.523**	7
23	**55**	E	7	Michael COPLEY	R	Yamaha -	**7**	17:08.245	**1:38.276**	0.623	65.97	**2:22.937**	7
24	**40**		17	Simon SNOWDEN		Ducati -	**7**	17:24.168	**1:54.199**	15.923	64.96	**2:24.284**	7
25	**169**		18	Verity MILES		Suzuki - The Bike Shop-Long Eaton	**7**	17:25.317	**1:55.348**	1.149	64.89	**2:24.411**	7
26	**64**	E	8	Mitchell BROOKES	R	Ducati -	**6**	15:43.689	**1 Lap**	1 Lap	61.61	**2:27.235**	6
27	**82**		19	Paul BEAVIS	R	Yamaha -	**6**	16:01.660	**1 Lap**	17.971	60.46	**2:35.662**	6
28	**59**		20	Danielle COOPER		Kawasaki - ePayMe.co.uk	**6**	16:17.395	**1 Lap**	15.735	59.49	**2:39.655**	4
29	**85**		21	Andrew KITE	R	Ducati -	**6**	16:54.077	**1 Lap**	36.682	57.34	**2:44.254**	4
						NOT CLASSIFIED							
DNF	**6**			Martin COOPER		Ducati -	**5**	11:49.871	**2 Laps**	1 Lap	68.26	**2:13.327**	4
DNF	**254**	E		Rick WINDAS		Ducati - Army Medical Services	**5**	12:06.683	**2 Laps**	16.812	66.68	**2:18.125**	4
DNF	**72**			Kevin MILLER	R	Suzuki - Simon Bisson	**4**	10:09.039	**3 Laps**	1 Lap	63.64	**2:27.634**	4
DNF	**77**			David MAY		Ducati -	**3**	6:47.373	**4 Laps**	1 Lap	71.36	**2:13.077**	2
DNF	**44**	E		Denzil DAVIES		Yamaha - Red Scorpion Racing	**0**						
						FASTEST LAP							
	97	E		Ben GALLAWAY		Yamaha - Cornerstone Garage	**7**	2:09.719		74.70 mph		120.23 kph	
	37			Stephen WILSON		Suzuki -	**7**	2:09.955		74.57 mph		120.01 kph	

Weather / Track : Rain / Wet

These results are provisional until the conclusion of any judicial and technical matters.

Oulton Park International
Circuit Length = 2.6920 miles
Start: 14:36 Flag 14:51 End: 14:53

Clerk Of Course :		Timekeeper :

Results can be found at www.tsl-timing.com

Printed - 14:54 Saturday, 24 May 2014

BMCRC - MRO Championships 2014 - Rnd 4 @ Oulton Park

BMCRC ThunderbikeUK & Thunderbike Extreme

RACE 8 - LAP CHART

LAP 1

NO	BEHIND	LAP TIME
151		2:19.469
97	0.316	2:19.785
77	1.006	2:20.475
122	1.648	2:21.117
41	4.828	2:24.297
3	5.707	2:25.176
6	7.054	2:26.523
4	7.700	2:27.169
140	8.244	2:27.713
81	8.849	2:28.318
19	9.961	2:29.430
170	10.626	2:30.095
1	10.709	2:30.178
37	12.781	2:32.250
27	13.117	2:32.586
31	13.570	2:33.039
173	15.366	2:34.835
55	17.077	2:36.546
74	17.752	2:37.221
91	19.088	2:38.557
254	21.352	2:40.821
86	21.504	2:40.973
61	21.793	2:41.262
22	22.155	2:41.624
40	22.573	2:42.042
32	23.083	2:42.552
35	24.021	2:43.490
72	25.475	2:44.944
169	26.329	2:45.798
59	31.566	2:51.035
82	33.532	2:53.001
64	35.128	2:54.597
85	43.718	3:03.187

LAP 2

NO	BEHIND	LAP TIME
151		2:13.841
77	0.242	2:13.077
97	0.732	2:14.257
122	1.575	2:13.768
140	11.248	2:16.845
6	12.057	2:18.844
3	12.144	2:20.278
4	13.304	2:19.445
170	14.103	2:17.318
81	16.258	2:21.250
1	16.381	2:19.513
19	16.917	2:20.797
41	17.686	2:26.699
37	17.763	2:18.823
27	19.711	2:20.435
31	19.767	2:20.038
173	26.984	2:25.459
91	27.590	2:22.343
55	29.234	2:25.998
22	30.320	2:22.006
74	31.590	2:27.679
254	32.341	2:24.830
86	32.783	2:25.120
35	37.797	2:27.617
40	39.135	2:30.403
32	39.200	2:29.958
61	39.725	2:31.773
72	40.327	2:28.693
169	43.063	2:30.575
59	58.238	2:40.513
82	1:00.717	2:41.026
64	1:02.028	2:40.741
85	1:20.699	2:50.822

LAP 3

NO	BEHIND	LAP TIME
97		2:12.135
151	0.599	2:13.466
122	1.138	2:12.430
77	1.196	2:13.821
140	13.536	2:15.155
6	14.072	2:14.882
170	15.549	2:14.313
3	17.727	2:18.450
4	18.126	2:17.689
1	20.947	2:17.433
37	21.950	2:17.054
81	22.077	2:18.686
19	22.771	2:18.721
41	26.970	2:22.151
31	26.997	2:20.097
27	28.464	2:21.620
91	35.929	2:21.206
22	36.318	2:18.865
173	37.721	2:23.604
254	42.983	2:23.509
55	43.118	2:26.751
74	43.479	2:24.756
86	43.752	2:23.836
35	46.134	2:21.204
61	46.619	2:19.761
32	49.902	2:23.569
40	54.443	2:28.175
72	55.228	2:27.768
169	56.627	2:26.431
82	1:25.060	2:37.210
64	1:27.039	2:37.878
59	1:27.240	2:41.869
85	1:54.386	2:46.554

LAP 4

NO	BEHIND	LAP TIME
97		2:12.037
151	0.373	2:11.811
122	0.865	2:11.764
140	14.765	2:13.266
6	15.362	2:13.327
170	20.655	2:17.143
3	20.984	2:15.294
4	22.900	2:16.811
37	23.111	2:13.198
1	26.809	2:17.899
19	27.782	2:17.048
81	27.871	2:17.831
41	35.273	2:20.340
31	35.341	2:20.381
27	36.432	2:20.005
22	38.518	2:14.237
91	39.988	2:16.096
173	48.841	2:23.157
254	49.071	2:18.125
61	52.555	2:17.973
74	54.671	2:23.229
86	55.360	2:23.645
35	56.657	2:22.560
32	57.838	2:19.973
55	58.290	2:27.209
40	1:09.882	2:27.476
72	1:10.825	2:27.634
169	1:12.093	2:27.503
64	1:50.684	2:35.682
82	1:51.588	2:38.565
59	1:54.858	2:39.655

LAP 5

NO	BEHIND	LAP TIME
97		2:10.654
151	0.216	2:10.497
122	0.925	2:10.714
140	15.885	2:11.774
85	1 Lap	2:44.254
37	25.555	2:13.098
170	26.733	2:16.732
3	27.774	2:17.444
4	28.842	2:16.596
19	30.174	2:13.046
1	32.149	2:15.994
81	34.314	2:17.097
6	41.003	2:36.295 **P**
41	44.040	2:19.421
31	44.179	2:19.492
22	44.549	2:16.685
91	44.862	2:15.528
27	45.583	2:19.805
61	55.898	2:13.997
254	57.815	2:19.398
173	1:00.027	2:21.840
86	1:01.201	2:16.495
32	1:08.208	2:21.024
74	1:09.467	2:25.450
35	1:09.669	2:23.666
55	1:12.360	2:24.724
40	1:24.999	2:25.771
169	1:25.934	2:24.495
64	2:07.586	2:27.556

LAP 6

NO	BEHIND	LAP TIME
151		2:10.308
97	0.858	2:11.382
122	2.033	2:11.632
82	1 Lap	2:36.196
59	1 Lap	2:40.022
140	16.331	2:10.970
37	25.845	2:10.814
170	35.345	2:19.136
4	36.235	2:17.917
19	36.852	2:17.202
3	37.762	2:20.512
1	39.904	2:18.279
81	40.799	2:17.009
22	49.113	2:15.088
85	1 Lap	2:44.329
91	53.375	2:19.037
41	53.499	2:19.983
31	53.639	2:19.984
27	56.187	2:21.128
61	1:00.016	2:14.642
86	1:07.187	2:16.510
173	1:12.000	2:22.497
32	1:17.262	2:19.578
35	1:19.433	2:20.288
74	1:25.707	2:26.764
55	1:25.916	2:24.080
40	1:40.492	2:26.017
169	1:41.514	2:26.104

LAP 7

NO	BEHIND	LAP TIME
97		2:09.719
151	0.496	2:11.073
122	3.142	2:11.686
64	1 Lap	2:27.235
140	18.214	2:12.460
37	25.223	2:09.955
82	1 Lap	2:35.662
19	41.412	2:15.137
4	41.690	2:16.032
170	44.474	2:19.706
3	45.062	2:17.877
1	45.122	2:15.795
59	1 Lap	2:44.301
81	47.504	2:17.282
22	53.399	2:14.863
91	59.039	2:16.241
41	59.736	2:16.814
31	59.814	2:16.752
61	1:04.009	2:14.570
27	1:07.520	2:21.910
86	1:11.578	2:14.968
173	1:23.890	2:22.467
32	1:23.970	2:17.285
85	1 Lap	2:44.931
35	1:25.267	2:16.411
74	1:37.653	2:22.523
55	1:38.276	2:22.937
40	1:54.199	2:24.284
169	1:55.348	2:24.411

Weather / Track : Rain / Wet

Oulton Park International
Circuit Length = 2.6920 miles
Start: 14:36 Flag 14:51 End: 14:53

Results can be found at www.tsl-timing.com

Printed - 14:55 Saturday, 24 May 2014

BMCRC - MRO Championships 2014 - Rnd 4 @ Oulton Park

BMCRC ThunderbikeUK & Thunderbike Extreme

RACE 8 - LAP ANALYSIS

DIFF = Difference To Personal Best Lap

P1 97 Ben GALLAWAY

LAP	LAP TIME	DIFF	MPH	TIME OF DAY
1 -	2:19.785	10.066	69.32	14:38:28.965
2 -	2:14.257	4.538	72.18	14:40:43.222
3 -	2:12.135	2.416	73.34	14:42:55.357
4 -	2:12.037	2.318	73.39	14:45:07.394
5 -	2:10.654 (2)	0.935	74.17	14:47:18.048
6 -	2:11.382 (3)	1.663	73.76	14:49:29.430
7 -	***2:09.719*** **(1)**		***74.70***	***14:51:39.149***

P2 151 Steve SPEED

LAP	LAP TIME	DIFF	MPH	TIME OF DAY
1 -	2:19.469	9.161	69.48	14:38:28.649
2 -	2:13.841	3.533	72.40	14:40:42.490
3 -	2:13.466	3.158	72.61	14:42:55.956
4 -	2:11.811	1.503	73.52	14:45:07.767
5 -	2:10.497 (2)	0.189	74.26	14:47:18.264
6 -	***2:10.308*** **(1)**		***74.37***	***14:49:28.572***
7 -	2:11.073 (3)	0.765	73.93	14:51:39.645

P3 122 Jake POVAH

LAP	LAP TIME	DIFF	MPH	TIME OF DAY
1 -	2:21.117	10.403	68.67	14:38:30.297
2 -	2:13.768	3.054	72.44	14:40:44.065
3 -	2:12.430	1.716	73.18	14:42:56.495
4 -	2:11.764	1.050	73.55	14:45:08.259
5 -	***2:10.714*** **(1)**		***74.14***	***14:47:18.973***
6 -	2:11.632 (2)	0.918	73.62	14:49:30.605
7 -	2:11.686 (3)	0.972	73.59	14:51:42.291

P4 140 Dave SHELVEY

LAP	LAP TIME	DIFF	MPH	TIME OF DAY
1 -	2:27.713	16.743	65.60	14:38:36.893
2 -	2:16.845	5.875	70.81	14:40:53.738
3 -	2:15.155	4.185	71.70	14:43:08.893
4 -	2:13.266	2.296	72.72	14:45:22.159
5 -	2:11.774 (2)	0.804	73.54	14:47:33.933
6 -	***2:10.970*** **(1)**		***73.99***	***14:49:44.903***
7 -	2:12.460 (3)	1.490	73.16	14:51:57.363

P5 37 Stephen WILSON

LAP	LAP TIME	DIFF	MPH	TIME OF DAY
1 -	2:32.250	22.295	63.65	14:38:41.430
2 -	2:18.823	8.868	69.81	14:41:00.253
3 -	2:17.054	7.099	70.71	14:43:17.307
4 -	2:13.198	3.243	72.75	14:45:30.505
5 -	2:13.098 (3)	3.143	72.81	14:47:43.603
6 -	2:10.814 (2)	0.859	74.08	14:49:54.417
7 -	***2:09.955*** **(1)**		***74.57***	***14:52:04.372***

P6 19 Kevin LILLEY

LAP	LAP TIME	DIFF	MPH	TIME OF DAY
1 -	2:29.430	16.384	64.85	14:38:38.610
2 -	2:20.797	7.751	68.83	14:40:59.407
3 -	2:18.721	5.675	69.86	14:43:18.128
4 -	2:17.048 (3)	4.002	70.71	14:45:35.176
5 -	***2:13.046*** **(1)**		***72.84***	***14:47:48.222***
6 -	2:17.202	4.156	70.63	14:50:05.424
7 -	2:15.137 (2)	2.091	71.71	14:52:20.561

DIFF = Difference To Personal Best Lap

P7 4 David ABRAHAM

LAP	LAP TIME	DIFF	MPH	TIME OF DAY
1 -	2:27.169	11.137	65.85	14:38:36.349
2 -	2:19.445	3.413	69.49	14:40:55.794
3 -	2:17.689	1.657	70.38	14:43:13.483
4 -	2:16.811 (3)	0.779	70.83	14:45:30.294
5 -	2:16.596 (2)	0.564	70.94	14:47:46.890
6 -	2:17.917	1.885	70.26	14:50:04.807
7 -	***2:16.032*** **(1)**		***71.24***	***14:52:20.839***

P8 170 Peter THORNTON

LAP	LAP TIME	DIFF	MPH	TIME OF DAY
1 -	2:30.095	15.782	64.56	14:38:39.275
2 -	2:17.318	3.005	70.57	14:40:56.593
3 -	***2:14.313*** **(1)**		***72.15***	***14:43:10.906***
4 -	2:17.143 (3)	2.830	70.66	14:45:28.049
5 -	2:16.732 (2)	2.419	70.87	14:47:44.781
6 -	2:19.136	4.823	69.65	14:50:03.917
7 -	2:19.706	5.393	69.36	14:52:23.623

P9 3 Steve PALMER

LAP	LAP TIME	DIFF	MPH	TIME OF DAY
1 -	2:25.176	9.882	66.75	14:38:34.356
2 -	2:20.278	4.984	69.08	14:40:54.634
3 -	2:18.450	3.156	69.99	14:43:13.084
4 -	***2:15.294*** **(1)**		***71.63***	***14:45:28.378***
5 -	2:17.444 (2)	2.150	70.51	14:47:45.822
6 -	2:20.512	5.218	68.97	14:50:06.334
7 -	2:17.877 (3)	2.583	70.28	14:52:24.211

P10 1 Adam NELSON

LAP	LAP TIME	DIFF	MPH	TIME OF DAY
1 -	2:30.178	14.383	64.53	14:38:39.358
2 -	2:19.513	3.718	69.46	14:40:58.871
3 -	2:17.433 (3)	1.638	70.51	14:43:16.304
4 -	2:17.899	2.104	70.27	14:45:34.203
5 -	2:15.994 (2)	0.199	71.26	14:47:50.197
6 -	2:18.279	2.484	70.08	14:50:08.476
7 -	***2:15.795*** **(1)**		***71.36***	***14:52:24.271***

P11 81 Malvern MAY

LAP	LAP TIME	DIFF	MPH	TIME OF DAY
1 -	2:28.318	11.309	65.34	14:38:37.498
2 -	2:21.250	4.241	68.61	14:40:58.748
3 -	2:18.686	1.677	69.87	14:43:17.434
4 -	2:17.831	0.822	70.31	14:45:35.265
5 -	2:17.097 (2)	0.088	70.68	14:47:52.362
6 -	***2:17.009*** **(1)**		***70.73***	***14:50:09.371***
7 -	2:17.282 (3)	0.273	70.59	14:52:26.653

P12 22 Dave HARVIEK

LAP	LAP TIME	DIFF	MPH	TIME OF DAY
1 -	2:41.624	27.387	59.96	14:38:50.804
2 -	2:22.006	7.769	68.24	14:41:12.810
3 -	2:18.865	4.628	69.78	14:43:31.675
4 -	***2:14.237*** **(1)**		***72.19***	***14:45:45.912***
5 -	2:16.685	2.448	70.90	14:48:02.597
6 -	2:15.088 (3)	0.851	71.74	14:50:17.685

Weather / Track : Rain / Wet

Oulton Park International
Circuit Length = 2.6920 miles
Start: 14:36 Flag 14:51 End: 14:53

BMCRC - MRO Championships 2014 - Rnd 4 @ Oulton Park

BMCRC ThunderbikeUK & Thunderbike Extreme

RACE 8 - LAP ANALYSIS

DIFF = Difference To Personal Best Lap

7 -	2:14.863 **(2)**	0.626	71.86	14:52:32.548

P13 91 Steve PARROTT

LAP	LAP TIME	DIFF	MPH	TIME OF DAY
1 -	2:38.557	23.029	61.12	14:38:47.737
2 -	2:22.343	6.815	68.08	14:41:10.080
3 -	2:21.206	5.678	68.63	14:43:31.286
4 -	2:16.096 **(2)**	0.568	71.20	14:45:47.382
5 -	***2:15.528*** **(1)**		***71.50***	***14:48:02.910***
6 -	2:19.037	3.509	69.70	14:50:21.947
7 -	2:16.241 **(3)**	0.713	71.13	14:52:38.188

P14 41 Luke HARRIS

LAP	LAP TIME	DIFF	MPH	TIME OF DAY
1 -	2:24.297	7.483	67.16	14:38:33.477
2 -	2:26.699	9.885	66.06	14:41:00.176
3 -	2:22.151	5.337	68.17	14:43:22.327
4 -	2:20.340	3.526	69.05	14:45:42.667
5 -	2:19.421 **(2)**	2.607	69.51	14:48:02.088
6 -	2:19.983 **(3)**	3.169	69.23	14:50:22.071
7 -	***2:16.814*** **(1)**		***70.83***	***14:52:38.885***

P15 31 Marcus NEWALL

LAP	LAP TIME	DIFF	MPH	TIME OF DAY
1 -	2:33.039	16.287	63.32	14:38:42.219
2 -	2:20.038	3.286	69.20	14:41:02.257
3 -	2:20.097	3.345	69.17	14:43:22.354
4 -	2:20.381	3.629	69.03	14:45:42.735
5 -	2:19.492 **(2)**	2.740	69.47	14:48:02.227
6 -	2:19.984 **(3)**	3.232	69.23	14:50:22.211
7 -	***2:16.752*** **(1)**		***70.86***	***14:52:38.963***

P16 61 Oliver FOOKS

LAP	LAP TIME	DIFF	MPH	TIME OF DAY
1 -	2:41.262	27.265	60.09	14:38:50.442
2 -	2:31.773	17.776	63.85	14:41:22.215
3 -	2:19.761	5.764	69.34	14:43:41.976
4 -	2:17.973	3.976	70.24	14:45:59.949
5 -	***2:13.997*** **(1)**		***72.32***	***14:48:13.946***
6 -	2:14.642 **(3)**	0.645	71.97	14:50:28.588
7 -	2:14.570 **(2)**	0.573	72.01	14:52:43.158

P17 27 Gabrielle BURNE

LAP	LAP TIME	DIFF	MPH	TIME OF DAY
1 -	2:32.586	12.781	63.51	14:38:41.766
2 -	2:20.435 **(3)**	0.630	69.00	14:41:02.201
3 -	2:21.620	1.815	68.43	14:43:23.821
4 -	2:20.005 **(2)**	0.200	69.22	14:45:43.826
5 -	***2:19.805*** **(1)**		***69.32***	***14:48:03.631***
6 -	2:21.128	1.323	68.67	14:50:24.759
7 -	2:21.910	2.105	68.29	14:52:46.669

P18 86 Giles OLLEY

LAP	LAP TIME	DIFF	MPH	TIME OF DAY
1 -	2:40.973	26.005	60.20	14:38:50.153
2 -	2:25.120	10.152	66.78	14:41:15.273
3 -	2:23.836	8.868	67.37	14:43:39.109
4 -	2:23.645	8.677	67.46	14:46:02.754
5 -	2:16.495 **(2)**	1.527	71.00	14:48:19.249

DIFF = Difference To Personal Best Lap

6 -	2:16.510 **(3)**	1.542	70.99	14:50:35.759
7 -	***2:14.968*** **(1)**		***71.80***	***14:52:50.727***

P19 173 Sarah JORDAN

LAP	LAP TIME	DIFF	MPH	TIME OF DAY
1 -	2:34.835	12.995	62.59	14:38:44.015
2 -	2:25.459	3.619	66.62	14:41:09.474
3 -	2:23.604	1.764	67.48	14:43:33.078
4 -	2:23.157	1.317	67.69	14:45:56.235
5 -	***2:21.840*** **(1)**		***68.32***	***14:48:18.075***
6 -	2:22.497 **(3)**	0.657	68.01	14:50:40.572
7 -	2:22.467 **(2)**	0.627	68.02	14:53:03.039

P20 32 Thomas WILLIAMS

LAP	LAP TIME	DIFF	MPH	TIME OF DAY
1 -	2:42.552	25.267	59.61	14:38:51.732
2 -	2:29.958	12.673	64.62	14:41:21.690
3 -	2:23.569	6.284	67.50	14:43:45.259
4 -	2:19.973 **(3)**	2.688	69.23	14:46:05.232
5 -	2:21.024	3.739	68.72	14:48:26.256
6 -	2:19.578 **(2)**	2.293	69.43	14:50:45.834
7 -	***2:17.285*** **(1)**		***70.59***	***14:53:03.119***

P21 35 Tyler WALSH

LAP	LAP TIME	DIFF	MPH	TIME OF DAY
1 -	2:43.490	27.079	59.27	14:38:52.670
2 -	2:27.617	11.206	65.65	14:41:20.287
3 -	2:21.204 **(3)**	4.793	68.63	14:43:41.491
4 -	2:22.560	6.149	67.98	14:46:04.051
5 -	2:23.666	7.255	67.45	14:48:27.717
6 -	2:20.288 **(2)**	3.877	69.08	14:50:48.005
7 -	***2:16.411*** **(1)**		***71.04***	***14:53:04.416***

P22 74 Joe MORPHETT

LAP	LAP TIME	DIFF	MPH	TIME OF DAY
1 -	2:37.221	14.698	61.64	14:38:46.401
2 -	2:27.679	5.156	65.62	14:41:14.080
3 -	2:24.756 **(3)**	2.233	66.94	14:43:38.836
4 -	2:23.229 **(2)**	0.706	67.66	14:46:02.065
5 -	2:25.450	2.927	66.62	14:48:27.515
6 -	2:26.764	4.241	66.03	14:50:54.279
7 -	***2:22.523*** **(1)**		***67.99***	***14:53:16.802***

P23 55 Michael COPLEY

LAP	LAP TIME	DIFF	MPH	TIME OF DAY
1 -	2:36.546	13.609	61.90	14:38:45.726
2 -	2:25.998	3.061	66.37	14:41:11.724
3 -	2:26.751	3.814	66.03	14:43:38.475
4 -	2:27.209	4.272	65.83	14:46:05.684
5 -	2:24.724 **(3)**	1.787	66.96	14:48:30.408
6 -	2:24.080 **(2)**	1.143	67.26	14:50:54.488
7 -	***2:22.937*** **(1)**		***67.80***	***14:53:17.425***

P24 40 Simon SNOWDEN

LAP	LAP TIME	DIFF	MPH	TIME OF DAY
1 -	2:42.042	17.758	59.80	14:38:51.222
2 -	2:30.403	6.119	64.43	14:41:21.625
3 -	2:28.175	3.891	65.40	14:43:49.800
4 -	2:27.476	3.192	65.71	14:46:17.276

Weather / Track : Rain / Wet

Oulton Park International
Circuit Length = 2.6920 miles
Start: 14:36 Flag 14:51 End: 14:53

BMCRC - MRO Championships 2014 - Rnd 4 @ Oulton Park

BMCRC ThunderbikeUK & Thunderbike Extreme

RACE 8 - LAP ANALYSIS

DIFF = Difference To Personal Best Lap

5 -	2:25.771	**(2)**	1.487	66.48	14:48:43.047
6 -	2:26.017	**(3)**	1.733	66.37	14:51:09.064
7 -	***2:24.284***	**(1)**		***67.16***	***14:53:33.348***

P25 169 Verity MILES

LAP	LAP TIME		DIFF	MPH	TIME OF DAY
1 -	2:45.798		21.387	58.45	14:38:54.978
2 -	2:30.575		6.164	64.36	14:41:25.553
3 -	2:26.431		2.020	66.18	14:43:51.984
4 -	2:27.503		3.092	65.70	14:46:19.487
5 -	2:24.495	**(2)**	0.084	67.07	14:48:43.982
6 -	2:26.104	**(3)**	1.693	66.33	14:51:10.086
7 -	***2:24.411***	**(1)**		***67.10***	***14:53:34.497***

P26 64 Mitchell BROOKES

LAP	LAP TIME		DIFF	MPH	TIME OF DAY
1 -	2:54.597		27.362	55.50	14:39:03.777
2 -	2:40.741		13.506	60.29	14:41:44.518
3 -	2:37.878		10.643	61.38	14:44:22.396
4 -	2:35.682	**(3)**	8.447	62.25	14:46:58.078
5 -	2:27.556	**(2)**	0.321	65.67	14:49:25.634
6 -	***2:27.235***	**(1)**		***65.82***	***14:51:52.869***

P27 82 Paul BEAVIS

LAP	LAP TIME		DIFF	MPH	TIME OF DAY
1 -	2:53.001		17.339	56.01	14:39:02.181
2 -	2:41.026		5.364	60.18	14:41:43.207
3 -	2:37.210	**(3)**	1.548	61.64	14:44:20.417
4 -	2:38.565		2.903	61.11	14:46:58.982
5 -	2:36.196	**(2)**	0.534	62.04	14:49:35.178
6 -	***2:35.662***	**(1)**		***62.25***	***14:52:10.840***

P28 59 Danielle COOPER

LAP	LAP TIME		DIFF	MPH	TIME OF DAY
1 -	2:51.035		11.380	56.66	14:39:00.215
2 -	2:40.513	**(3)**	0.858	60.37	14:41:40.728
3 -	2:41.869		2.214	59.87	14:44:22.597
4 -	***2:39.655***	**(1)**		***60.70***	***14:47:02.252***
5 -	2:40.022	**(2)**	0.367	60.56	14:49:42.274
6 -	2:44.301		4.646	58.98	14:52:26.575

P29 85 Andrew KITE

LAP	LAP TIME		DIFF	MPH	TIME OF DAY
1 -	3:03.187		18.933	52.90	14:39:12.367
2 -	2:50.822		6.568	56.73	14:42:03.189
3 -	2:46.554		2.300	58.18	14:44:49.743
4 -	***2:44.254***	**(1)**		***59.00***	***14:47:33.997***
5 -	2:44.329	**(2)**	0.075	58.97	14:50:18.326
6 -	2:44.931	**(3)**	0.677	58.75	14:53:03.257

P30 6 Martin COOPER

LAP	LAP TIME		DIFF	MPH	TIME OF DAY
1 -	2:26.523		13.196	66.14	14:38:35.703
2 -	2:18.844	**(3)**	5.517	69.79	14:40:54.547
3 -	2:14.882	**(2)**	1.555	71.85	14:43:09.429
4 -	***2:13.327***	**(1)**		***72.68***	***14:45:22.756***
5 -	2:36.295	**P**	22.968	62.00	14:47:59.051

DIFF = Difference To Personal Best Lap

P31 254 Rick WINDAS

LAP	LAP TIME		DIFF	MPH	TIME OF DAY
1 -	2:40.821		22.696	60.26	14:38:50.001
2 -	2:24.830		6.705	66.91	14:41:14.831
3 -	2:23.509	**(3)**	5.384	67.53	14:43:38.340
4 -	***2:18.125***	**(1)**		***70.16***	***14:45:56.465***
5 -	2:19.398	**(2)**	1.273	69.52	14:48:15.863

P32 72 Kevin MILLER

LAP	LAP TIME		DIFF	MPH	TIME OF DAY
1 -	2:44.944		17.310	58.75	14:38:54.124
2 -	2:28.693	**(3)**	1.059	65.17	14:41:22.817
3 -	2:27.768	**(2)**	0.134	65.58	14:43:50.585
4 -	***2:27.634***	**(1)**		***65.64***	***14:46:18.219***

P33 77 David MAY

LAP	LAP TIME		DIFF	MPH	TIME OF DAY
1 -	2:20.475	**(3)**	7.398	68.98	14:38:29.655
2 -	***2:13.077***	**(1)**		***72.82***	***14:40:42.732***
3 -	2:13.821	**(2)**	0.744	72.41	14:42:56.553

Weather / Track : Rain / Wet

Oulton Park International
Circuit Length = 2.6920 miles
Start: 14:36 Flag 14:51 End: 14:53

BMCRC - MRO Championships 2014 - Rnd 4 @ Oulton Park

BMCRC ThunderbikeUK & Thunderbike Extreme

RACE 16 - GRID



Oulton Park International
Circuit Length = 2.6920 miles

These results are provisional until the conclusion of any judicial and technical matters.

Clerk Of Course :		Timekeeper :

Results can be found at www.tsl-timing.com

Printed - 14:56 Saturday, 24 May 2014

BMCRC - MRO Championships 2014 - Rnd 4 @ Oulton Park

BMCRC ThunderbikeUK & Thunderbike Extreme

RACE 8 - CLASSIFICATION

POS	NO	CL	PIC	NAME	NAT	ENTRY	LAPS	TIME	GAP	DIFF	MPH	BEST	ON
1	**97**	E	1	Ben GALLAWAY		Yamaha - Cornerstone Garage	**10**	18:20.925			88.02	**1:48.813**	8
2	**140**	E	2	Dave SHELVEY		Suzuki -	**10**	18:26.727	**5.802**	5.802	87.56	**1:48.943**	5
3	**41**		1	Luke HARRIS		Suzuki - Madebyracers/Nexx/Steve Jordan	**10**	18:51.010	**30.085**	24.283	85.68	**1:51.342**	10
4	**1**		2	Adam NELSON		Ducati - Desmowerx	**10**	18:51.437	**30.512**	0.427	85.65	**1:51.535**	10
5	**44**	E	3	Denzil DAVIES		Yamaha - Red Scorpion Racing	**10**	18:55.003	**34.078**	3.566	85.38	**1:50.151**	10
6	**77**		3	David MAY		Ducati -	**10**	18:55.149	**34.224**	0.146	85.37	**1:50.916**	5
7	**61**		4	Oliver FOOKS		Ducati - Made by Racers.com	**10**	19:04.161	**43.236**	9.012	84.70	**1:52.751**	5
8	**122**		5	Jake POVAH		Suzuki - www.78plate.com	**10**	19:04.317	**43.392**	0.156	84.69	**1:52.693**	4
9	**3**		6	Steve PALMER		Kawasaki - www.moorespeedracing.co.uk	**10**	19:04.757	**43.832**	0.440	84.65	**1:52.479**	5
10	**151**		7	Steve SPEED		Ducati -	**10**	19:15.387	**54.462**	10.630	83.87	**1:54.044**	5
11	**4**	E	4	David ABRAHAM		Aprilia - Cambridge M/C	**10**	19:15.595	**54.670**	0.208	83.86	**1:54.413**	6
12	**29**		8	Rob MOON		Suzuki - SDC Performance	**10**	19:22.362	**1:01.437**	6.767	83.37	**1:53.872**	7
13	**19**		9	Kevin LILLEY		Suzuki - TC Repair & Supply	**10**	19:24.914	**1:03.989**	2.552	83.19	**1:54.640**	5
14	**173**	E	5	Sarah JORDAN		Ducati - Steve Jordan M/C	**10**	19:25.713	**1:04.788**	0.799	83.13	**1:54.245**	6
15	**37**		10	Stephen WILSON		Suzuki -	**10**	19:31.836	**1:10.911**	6.123	82.70	**1:55.603**	9
16	**74**	E	6	Joe MORPHETT	R	Yamaha -	**10**	19:38.154	**1:17.229**	6.318	82.25	**1:54.031**	10
17	**22**		11	Dave HARVIEK		Ducati - SW Roofing	**10**	19:42.952	**1:22.027**	4.798	81.92	**1:56.518**	3
18	**86**	E	7	Giles OLLEY		Suzuki - Webreality	**10**	19:55.727	**1:34.802**	12.775	81.04	**1:57.872**	4
19	**35**		12	Tyler WALSH		Suzuki - GBR Powerlines	**10**	19:59.179	**1:38.254**	3.452	80.81	**1:57.296**	4
20	**254**	E	8	Rick WINDAS		Ducati - Army Medical Services	**9**	18:25.552	**1 Lap**	1 Lap	78.89	**2:00.730**	8
21	**40**		13	Simon SNOWDEN		Ducati -	**9**	18:39.893	**1 Lap**	14.341	77.88	**2:01.893**	8
22	**169**		14	Verity MILES		Suzuki - The Bike Shop-Long Eaton	**9**	18:40.071	**1 Lap**	0.178	77.87	**2:01.704**	7
23	**82**		15	Paul BEAVIS	R	Yamaha -	**9**	19:07.327	**1 Lap**	27.256	76.02	**2:05.343**	4
24	**85**		16	Andrew KITE	R	Ducati -	**9**	20:00.578	**1 Lap**	53.251	72.64	**2:09.985**	7
25	**59**		17	Danielle COOPER		Kawasaki - ePayMe.co.uk	**9**	20:14.535	**1 Lap**	13.957	71.81	**2:11.239**	5
26	**93**		18	Monica ISAAC	R	Kawasaki - Fins Motorcycles	**9**	20:19.547	**1 Lap**	5.012	71.51	**2:11.215**	5
						NOT CLASSIFIED							
DNF	**81**			Malvern MAY		Ducati -	**8**	15:31.843	**2 Laps**	1 Lap	83.20	**1:54.591**	4
DNF	**27**			Gabrielle BURNE		Suzuki -	**8**	15:51.819	**2 Laps**	19.976	81.45	**1:57.072**	6
DNF	**63**			Dan HARDY		Kawasaki - Such Design.com	**8**	16:50.309	**2 Laps**	58.490	76.73	**2:02.158**	7
DNF	**58**			Steve YOUNG		Kawasaki - Cadmatic	**7**	14:34.141	**3 Laps**	1 Lap	77.60	**2:02.101**	7
DNF	**55**	E		Michael COPLEY	R	Yamaha -	**5**	10:00.580	**5 Laps**	2 Laps	80.68	**1:57.222**	4
DNF	**78**			Keith POVAH		Honda - www.78plate.com	**4**	8:06.916	**6 Laps**	1 Lap	79.61	**1:58.297**	2
DNF	**143**			Julian ENTICKNAP		Suzuki - Assesstech	**4**	8:29.247	**6 Laps**	22.331	76.12	**2:04.404**	4
DNF	**91**			Steve PARROTT		Tigcraft - Stoneways Insurance	**2**	4:17.817	**8 Laps**	2 Laps	75.17	**2:05.021**	2
DNF	**32**			Thomas WILLIAMS		Honda -	**2**	5:11.321	**8 Laps**	53.504	62.25	**2:11.203**	1
DNF	**64**	E		Mitchell BROOKES	R	Ducati -	**0**						
						FASTEST LAP							
	97	E		Ben GALLAWAY		Yamaha - Cornerstone Garage	**8**	1:48.813		89.06 mph		143.33 kph	
	77			David MAY		Ducati -	**5**	1:50.916		87.37 mph		140.61 kph	

Weather / Track : Cloudy / Dry

These results are provisional until the conclusion of any judicial and technical matters.

Oulton Park International
Circuit Length = 2.6920 miles
Start: 13:19 Flag 13:38 End: 13:40

Clerk Of Course :		Timekeeper :

Results can be found at www.tsl-timing.com

Printed - 13:41 Monday, 26 May 2014

BMCRC - MRO Championships 2014 - Rnd 4 @ Oulton Park

BMCRC ThunderbikeUK & Thunderbike Extreme

RACE 8 - LAP CHART

LAP 1

NO	BEHIND	LAP TIME
97		1:54.658
140	1.053	1:55.711
122	4.721	1:59.379
151	5.130	1:59.788
4	5.337	1:59.995
1	5.489	2:00.147
41	5.573	2:00.231
19	6.711	2:01.369
3	6.828	2:01.486
61	7.328	2:01.986
81	7.569	2:02.227
37	8.140	2:02.798
44	8.540	2:03.198
77	8.850	2:03.508
22	9.391	2:04.049
86	10.577	2:05.235
173	11.070	2:05.728
29	11.688	2:06.346
27	12.705	2:07.363
74	13.143	2:07.801
78	13.980	2:08.638
55	14.280	2:08.938
35	15.034	2:09.692
32	16.545	2:11.203
91	18.138	2:12.796
254	18.765	2:13.423
40	19.208	2:13.866
82	19.815	2:14.473
143	20.329	2:14.987
58	21.346	2:16.004
169	21.598	2:16.256
63	21.668	2:16.326
59	26.380	2:21.038
85	29.764	2:24.422
93	30.201	2:24.859

LAP 2

NO	BEHIND	LAP TIME
97		1:50.538
140	0.236	1:49.721
1	7.881	1:52.930
41	8.273	1:53.238
122	8.334	1:54.151
151	9.944	1:55.352
61	10.658	1:53.868
3	10.931	1:54.641
4	11.096	1:56.297
19	12.442	1:56.269
81	12.475	1:55.444
44	12.772	1:54.770
77	12.849	1:54.537
37	15.106	1:57.504
22	15.554	1:56.701
29	17.184	1:56.034
86	18.287	1:58.248
173	18.825	1:58.293
27	19.720	1:57.553
74	19.910	1:57.305
78	21.739	1:58.297
55	21.888	1:58.146
35	22.144	1:57.648
254	31.234	2:03.007
91	32.621	2:05.021
40	33.670	2:05.000
143	34.224	2:04.433
58	34.843	2:04.035
82	36.241	2:06.964
169	36.662	2:05.602
63	37.261	2:06.131
59	54.652	2:18.810
85	55.249	2:16.023
93	55.513	2:15.850
32	1:26.125	3:00.118 P

LAP 3

NO	BEHIND	LAP TIME
97		1:49.488
140	0.369	1:49.621
41	11.397	1:52.612
1	11.569	1:53.176
122	12.532	1:53.686
3	15.015	1:53.572
61	15.379	1:54.209
151	15.465	1:55.009
4	17.039	1:55.431
44	17.437	1:54.153
77	17.568	1:54.207
81	18.351	1:55.364
19	19.391	1:56.437
37	21.441	1:55.823
29	22.240	1:54.544
22	22.584	1:56.518
173	26.194	1:56.857
86	28.031	1:59.232
27	29.774	1:59.542
74	29.897	1:59.475
55	30.591	1:58.191
35	31.320	1:58.664
78	32.414	2:00.163
254	42.854	2:01.108
58	48.888	2:03.533
40	49.085	2:04.903
143	50.159	2:05.423
169	50.771	2:03.597
82	53.367	2:06.614
63	53.545	2:05.772
85	1:18.465	2:12.704
59	1:20.780	2:15.616
93	1:21.045	2:15.020

LAP 4

NO	BEHIND	LAP TIME
97		1:49.715
140	0.622	1:49.968
41	14.597	1:52.915
1	14.718	1:52.864
122	15.510	1:52.693
3	18.018	1:52.718
61	19.666	1:54.002
77	19.701	1:51.848
151	20.749	1:54.999
44	20.818	1:53.096
4	22.144	1:54.820
81	23.227	1:54.591
19	24.477	1:54.801
29	27.381	1:54.856
37	27.608	1:55.882
22	30.433	1:57.564
173	31.391	1:54.912
86	36.188	1:57.872
27	37.327	1:57.268
74	37.554	1:57.372
55	38.098	1:57.222
35	38.901	1:57.296
78	42.517	1:59.818
254	55.095	2:01.956
58	1:01.843	2:02.670
40	1:02.870	2:03.500
143	1:04.848	2:04.404
169	1:05.108	2:04.052
63	1:06.533	2:02.703
82	1:08.995	2:05.343
85	1:39.911	2:11.161
93	1:44.789	2:13.459
59	1:45.221	2:14.156

LAP 5

NO	BEHIND	LAP TIME
97		1:48.889
140	0.676	1:48.943
41	17.989	1:52.281
1	18.465	1:52.636
122	20.671	1:54.050
3	21.608	1:52.479
77	21.728	1:50.916
61	23.528	1:52.751
44	23.710	1:51.781
151	25.904	1:54.044
4	27.866	1:54.611
81	29.027	1:54.689
19	30.228	1:54.640
29	33.517	1:55.025
37	35.040	1:56.321
173	37.510	1:55.008
22	38.453	1:56.909
27	46.013	1:57.575
86	46.555	1:59.256
74	46.853	1:58.188
55	47.292	1:58.083
35	47.942	1:57.930
254	1:07.027	2:00.821
58	1:15.423	2:02.469
40	1:16.493	2:02.512
169	1:18.564	2:02.345
63	1:21.111	2:03.467
82	1:26.906	2:06.800

LAP 6

NO	BEHIND	LAP TIME
97		1:50.245
140	0.985	1:50.554
85	1 Lap	2:11.621
93	1 Lap	2:11.215
59	1 Lap	2:11.239
1	20.039	1:51.819
41	20.181	1:52.437
77	23.196	1:51.713
122	24.490	1:54.064
3	24.590	1:53.227
44	25.444	1:51.979
61	27.128	1:53.845
151	30.528	1:54.869
4	32.034	1:54.413
81	34.797	1:56.015
19	35.346	1:55.363
29	37.759	1:54.487
37	41.089	1:56.294
173	41.510	1:54.245
22	45.780	1:57.572
27	52.840	1:57.072
74	53.659	1:57.051
86	56.764	2:00.454
35	57.660	1:59.963
254	1:17.726	2:00.944
58	1:28.507	2:03.329
40	1:29.010	2:02.762
169	1:30.184	2:01.865
63	1:33.179	2:02.313
82	1:43.569	2:06.908

LAP 7

NO	BEHIND	LAP TIME
97		1:50.193
140	0.396	1:49.604
1	22.338	1:52.492
41	22.439	1:52.451
77	24.421	1:51.418
44	28.124	1:52.873
122	30.164	1:55.867
3	31.355	1:56.958
61	31.458	1:54.523
85	1 Lap	2:11.249
151	36.196	1:55.861
4	37.285	1:55.444
59	1 Lap	2:13.389
81	41.082	1:56.478
29	41.438	1:53.872
93	1 Lap	2:15.152
19	41.876	1:56.723
173	46.008	1:54.691
37	47.882	1:56.986
22	53.389	1:57.802
74	1:00.383	1:56.917
27	1:00.417	1:57.770
86	1:05.281	1:58.710
35	1:06.431	1:58.964
254	1:28.994	2:01.461
58	1:40.415	2:02.101
40	1:41.023	2:02.206
169	1:41.695	2:01.704
63	1:45.144	2:02.158

LAP 8

NO	BEHIND	LAP TIME
97		1:48.813
140	0.973	1:49.390
82	1 Lap	2:06.576
1	25.534	1:52.009
41	25.627	1:52.001
77	28.097	1:52.489
44	30.785	1:51.474
122	34.844	1:53.493
3	35.125	1:52.583
61	35.780	1:53.135
151	42.656	1:55.273
4	43.263	1:54.791
29	48.008	1:55.383
81	49.304	1:57.035
19	49.331	1:56.268
173	52.737	1:55.542
85	1 Lap	2:09.985
37	56.599	1:57.530
22	1:03.312	1:58.736
59	1 Lap	2:11.732
74	1:05.647	1:54.077
93	1 Lap	2:15.148
27	1:09.280	1:57.676
86	1:14.710	1:58.242
35	1:16.140	1:58.522
254	1:40.911	2:00.730

LAP 9

NO	BEHIND	LAP TIME
97		1:49.529
140	2.817	1:51.373
40	1 Lap	2:01.893
169	1 Lap	2:02.493
63	1 Lap	2:11.439 P
41	27.600	1:51.502
1	27.834	1:51.829
82	1 Lap	2:06.421
77	29.862	1:51.294
44	32.784	1:51.528
122	38.870	1:53.555
3	39.059	1:53.463
61	39.288	1:53.037
151	48.380	1:55.253
4	48.467	1:54.733
29	53.468	1:54.989
19	57.337	1:57.535
173	58.249	1:55.041
37	1:02.673	1:55.603
74	1:12.055	1:55.937
22	1:12.782	1:58.999
85	1 Lap	2:11.152
86	1:24.625	1:59.444
35	1:27.355	2:00.744
59	1 Lap	2:13.547
93	1 Lap	2:14.885

LAP 10

NO	BEHIND	LAP TIME
97		1:48.857
254	1 Lap	2:02.102
140	5.802	1:51.842
40	1 Lap	2:03.251
169	1 Lap	2:02.157
41	30.085	1:51.342
1	30.512	1:51.535
44	34.078	1:50.151
77	34.224	1:53.219
61	43.236	1:52.805
122	43.392	1:53.379
3	43.832	1:53.630
82	1 Lap	2:07.228
151	54.462	1:54.939
4	54.670	1:55.060
29	1:01.437	1:56.826

Weather / Track : Cloudy / Dry

Oulton Park International
Circuit Length = 2.6920 miles
Start: 13:19 Flag 13:38 End: 13:40

BMCRC - MRO Championships 2014 - Rnd 4 @ Oulton Park

BMCRC ThunderbikeUK & Thunderbike Extreme

RACE 8 - LAP CHART

19	1:03.989	1:55.509
173	1:04.788	1:55.396
37	1:10.911	1:57.095
74	1:17.229	1:54.031
22	1:22.027	1:58.102
86	1:34.802	1:59.034
35	1:38.254	1:59.756
85	1 Lap	2:12.261
59	1 Lap	2:15.008
93	1 Lap	2:13.959

Weather / Track : Cloudy / Dry

Oulton Park International
Circuit Length = 2.6920 miles
Start: 13:19 Flag 13:38 End: 13:40

BMCRC - MRO Championships 2014 - Rnd 4 @ Oulton Park

BMCRC ThunderbikeUK & Thunderbike Extreme

RACE 8 - LAP ANALYSIS

DIFF = Difference To Personal Best Lap

P1 97 Ben GALLAWAY

LAP	LAP TIME		DIFF	MPH	TIME OF DAY
1 -	1:54.658		5.845	84.52	13:21:47.071
2 -	1:50.538		1.725	87.67	13:23:37.609
3 -	1:49.488		0.675	88.51	13:25:27.097
4 -	1:49.715		0.902	88.33	13:27:16.812
5 -	1:48.889	(3)	0.076	89.00	13:29:05.701
6 -	1:50.245		1.432	87.90	13:30:55.946
7 -	1:50.193		1.380	87.94	13:32:46.139
8 -	***1:48.813***	**(1)**		***89.06***	***13:34:34.952***
9 -	1:49.529		0.716	88.48	13:36:24.481
10 -	1:48.857	**(2)**	0.044	89.02	13:38:13.338

P2 140 Dave SHELVEY

LAP	LAP TIME		DIFF	MPH	TIME OF DAY
1 -	1:55.711		6.768	83.75	13:21:48.124
2 -	1:49.721		0.778	88.32	13:23:37.845
3 -	1:49.621		0.678	88.40	13:25:27.466
4 -	1:49.968		1.025	88.12	13:27:17.434
5 -	***1:48.943***	**(1)**		***88.95***	***13:29:06.377***
6 -	1:50.554		1.611	87.66	13:30:56.931
7 -	1:49.604	**(3)**	0.661	88.42	13:32:46.535
8 -	1:49.390	**(2)**	0.447	88.59	13:34:35.925
9 -	1:51.373		2.430	87.01	13:36:27.298
10 -	1:51.842		2.899	86.65	13:38:19.140

P3 41 Luke HARRIS

LAP	LAP TIME		DIFF	MPH	TIME OF DAY
1 -	2:00.231		8.889	80.60	13:21:52.644
2 -	1:53.238		1.896	85.58	13:23:45.882
3 -	1:52.612		1.270	86.05	13:25:38.494
4 -	1:52.915		1.573	85.82	13:27:31.409
5 -	1:52.281		0.939	86.31	13:29:23.690
6 -	1:52.437		1.095	86.19	13:31:16.127
7 -	1:52.451		1.109	86.18	13:33:08.578
8 -	1:52.001	**(3)**	0.659	86.52	13:35:00.579
9 -	1:51.502	**(2)**	0.160	86.91	13:36:52.081
10 -	***1:51.342***	**(1)**		***87.04***	***13:38:43.423***

P4 1 Adam NELSON

LAP	LAP TIME		DIFF	MPH	TIME OF DAY
1 -	2:00.147		8.612	80.66	13:21:52.560
2 -	1:52.930		1.395	85.81	13:23:45.490
3 -	1:53.176		1.641	85.63	13:25:38.666
4 -	1:52.864		1.329	85.86	13:27:31.530
5 -	1:52.636		1.101	86.04	13:29:24.166
6 -	1:51.819	**(2)**	0.284	86.66	13:31:15.985
7 -	1:52.492		0.957	86.15	13:33:08.477
8 -	1:52.009		0.474	86.52	13:35:00.486
9 -	1:51.829	**(3)**	0.294	86.66	13:36:52.315
10 -	***1:51.535***	**(1)**		***86.89***	***13:38:43.850***

P5 44 Denzil DAVIES

LAP	LAP TIME		DIFF	MPH	TIME OF DAY
1 -	2:03.198		13.047	78.66	13:21:55.611
2 -	1:54.770		4.619	84.44	13:23:50.381
3 -	1:54.153		4.002	84.89	13:25:44.534
4 -	1:53.096		2.945	85.69	13:27:37.630
5 -	1:51.781		1.630	86.69	13:29:29.411
6 -	1:51.979		1.828	86.54	13:31:21.390

DIFF = Difference To Personal Best Lap

7 -	1:52.873		2.722	85.86	13:33:14.263
8 -	1:51.474	**(2)**	1.323	86.93	13:35:05.737
9 -	1:51.528	**(3)**	1.377	86.89	13:36:57.265
10 -	***1:50.151***	**(1)**		***87.98***	***13:38:47.416***

P6 77 David MAY

LAP	LAP TIME		DIFF	MPH	TIME OF DAY
1 -	2:03.508		12.592	78.46	13:21:55.921
2 -	1:54.537		3.621	84.61	13:23:50.458
3 -	1:54.207		3.291	84.85	13:25:44.665
4 -	1:51.848		0.932	86.64	13:27:36.513
5 -	***1:50.916***	**(1)**		***87.37***	***13:29:27.429***
6 -	1:51.713		0.797	86.75	13:31:19.142
7 -	1:51.418	**(3)**	0.502	86.98	13:33:10.560
8 -	1:52.489		1.573	86.15	13:35:03.049
9 -	1:51.294	**(2)**	0.378	87.07	13:36:54.343
10 -	1:53.219		2.303	85.59	13:38:47.562

P7 61 Oliver FOOKS

LAP	LAP TIME		DIFF	MPH	TIME OF DAY
1 -	2:01.986		9.235	79.44	13:21:54.399
2 -	1:53.868		1.117	85.10	13:23:48.267
3 -	1:54.209		1.458	84.85	13:25:42.476
4 -	1:54.002		1.251	85.00	13:27:36.478
5 -	***1:52.751***	**(1)**		***85.95***	***13:29:29.229***
6 -	1:53.845		1.094	85.12	13:31:23.074
7 -	1:54.523		1.772	84.62	13:33:17.597
8 -	1:53.135		0.384	85.66	13:35:10.732
9 -	1:53.037	**(3)**	0.286	85.73	13:37:03.769
10 -	1:52.805	**(2)**	0.054	85.91	13:38:56.574

P8 122 Jake POVAH

LAP	LAP TIME		DIFF	MPH	TIME OF DAY
1 -	1:59.379		6.686	81.18	13:21:51.792
2 -	1:54.151		1.458	84.89	13:23:45.943
3 -	1:53.686		0.993	85.24	13:25:39.629
4 -	***1:52.693***	**(1)**		***85.99***	***13:27:32.322***
5 -	1:54.050		1.357	84.97	13:29:26.372
6 -	1:54.064		1.371	84.96	13:31:20.436
7 -	1:55.867		3.174	83.64	13:33:16.303
8 -	1:53.493	**(3)**	0.800	85.39	13:35:09.796
9 -	1:53.555		0.862	85.34	13:37:03.351
10 -	1:53.379	**(2)**	0.686	85.47	13:38:56.730

P9 3 Steve PALMER

LAP	LAP TIME		DIFF	MPH	TIME OF DAY
1 -	2:01.486		9.007	79.77	13:21:53.899
2 -	1:54.641		2.162	84.53	13:23:48.540
3 -	1:53.572		1.093	85.33	13:25:42.112
4 -	1:52.718	**(3)**	0.239	85.97	13:27:34.830
5 -	***1:52.479***	**(1)**		***86.16***	***13:29:27.309***
6 -	1:53.227		0.748	85.59	13:31:20.536
7 -	1:56.958		4.479	82.86	13:33:17.494
8 -	1:52.583	**(2)**	0.104	86.08	13:35:10.077
9 -	1:53.463		0.984	85.41	13:37:03.540
10 -	1:53.630		1.151	85.28	13:38:57.170

P10 151 Steve SPEED

LAP	LAP TIME	DIFF	MPH	TIME OF DAY
1 -	1:59.788	5.744	80.90	13:21:52.201

Weather / Track : Cloudy / Dry

Oulton Park International
Circuit Length = 2.6920 miles
Start: 13:19 Flag 13:38 End: 13:40

BMCRC - MRO Championships 2014 - Rnd 4 @ Oulton Park

BMCRC ThunderbikeUK & Thunderbike Extreme

RACE 8 - LAP ANALYSIS

DIFF = Difference To Personal Best Lap

2 -	1:55.352		1.308	84.01	13:23:47.553
3 -	1:55.009		0.965	84.26	13:25:42.562
4 -	1:54.999		0.955	84.27	13:27:37.561
5 -	***1:54.044***	***(1)***		***84.97***	***13:29:31.605***
6 -	1:54.869	**(2)**	0.825	84.36	13:31:26.474
7 -	1:55.861		1.817	83.64	13:33:22.335
8 -	1:55.273		1.229	84.07	13:35:17.608
9 -	1:55.253		1.209	84.08	13:37:12.861
10 -	1:54.939	**(3)**	0.895	84.31	13:39:07.800

P11 4 David ABRAHAM

LAP	LAP TIME		DIFF	MPH	TIME OF DAY
1 -	1:59.995		5.582	80.76	13:21:52.408
2 -	1:56.297		1.884	83.33	13:23:48.705
3 -	1:55.431		1.018	83.95	13:25:44.136
4 -	1:54.820		0.407	84.40	13:27:38.956
5 -	1:54.611	**(2)**	0.198	84.55	13:29:33.567
6 -	***1:54.413***	***(1)***		***84.70***	***13:31:27.980***
7 -	1:55.444		1.031	83.94	13:33:23.424
8 -	1:54.791		0.378	84.42	13:35:18.215
9 -	1:54.733	**(3)**	0.320	84.46	13:37:12.948
10 -	1:55.060		0.647	84.22	13:39:08.008

P12 29 Rob MOON

LAP	LAP TIME		DIFF	MPH	TIME OF DAY
1 -	2:06.346		12.474	76.70	13:21:58.759
2 -	1:56.034		2.162	83.52	13:23:54.793
3 -	1:54.544	**(3)**	0.672	84.60	13:25:49.337
4 -	1:54.856		0.984	84.37	13:27:44.193
5 -	1:55.025		1.153	84.25	13:29:39.218
6 -	1:54.487	**(2)**	0.615	84.64	13:31:33.705
7 -	***1:53.872***	***(1)***		***85.10***	***13:33:27.577***
8 -	1:55.383		1.511	83.99	13:35:22.960
9 -	1:54.989		1.117	84.28	13:37:17.949
10 -	1:56.826		2.954	82.95	13:39:14.775

P13 19 Kevin LILLEY

LAP	LAP TIME		DIFF	MPH	TIME OF DAY
1 -	2:01.369		6.729	79.84	13:21:53.782
2 -	1:56.269		1.629	83.35	13:23:50.051
3 -	1:56.437		1.797	83.23	13:25:46.488
4 -	1:54.801	**(2)**	0.161	84.41	13:27:41.289
5 -	***1:54.640***	***(1)***		***84.53***	***13:29:35.929***
6 -	1:55.363	**(3)**	0.723	84.00	13:31:31.292
7 -	1:56.723		2.083	83.02	13:33:28.015
8 -	1:56.268		1.628	83.35	13:35:24.283
9 -	1:57.535		2.895	82.45	13:37:21.818
10 -	1:55.509		0.869	83.90	13:39:17.327

P14 173 Sarah JORDAN

LAP	LAP TIME		DIFF	MPH	TIME OF DAY
1 -	2:05.728		11.483	77.08	13:21:58.141
2 -	1:58.293		4.048	81.92	13:23:56.434
3 -	1:56.857		2.612	82.93	13:25:53.291
4 -	1:54.912	**(3)**	0.667	84.33	13:27:48.203
5 -	1:55.008		0.763	84.26	13:29:43.211
6 -	***1:54.245***	***(1)***		***84.82***	***13:31:37.456***
7 -	1:54.691	**(2)**	0.446	84.49	13:33:32.147
8 -	1:55.542		1.297	83.87	13:35:27.689
9 -	1:55.041		0.796	84.24	13:37:22.730
10 -	1:55.396		1.151	83.98	13:39:18.126

DIFF = Difference To Personal Best Lap

P15 37 Stephen WILSON

LAP	LAP TIME		DIFF	MPH	TIME OF DAY
1 -	2:02.798		7.195	78.92	13:21:55.211
2 -	1:57.504		1.901	82.47	13:23:52.715
3 -	1:55.823	**(2)**	0.220	83.67	13:25:48.538
4 -	1:55.882	**(3)**	0.279	83.63	13:27:44.420
5 -	1:56.321		0.718	83.31	13:29:40.741
6 -	1:56.294		0.691	83.33	13:31:37.035
7 -	1:56.986		1.383	82.84	13:33:34.021
8 -	1:57.530		1.927	82.45	13:35:31.551
9 -	***1:55.603***	***(1)***		***83.83***	***13:37:27.154***
10 -	1:57.095		1.492	82.76	13:39:24.249

P16 74 Joe MORPHETT

LAP	LAP TIME		DIFF	MPH	TIME OF DAY
1 -	2:07.801		13.770	75.83	13:22:00.214
2 -	1:57.305		3.274	82.61	13:23:57.519
3 -	1:59.475		5.444	81.11	13:25:56.994
4 -	1:57.372		3.341	82.56	13:27:54.366
5 -	1:58.188		4.157	81.99	13:29:52.554
6 -	1:57.051		3.020	82.79	13:31:49.605
7 -	1:56.917		2.886	82.89	13:33:46.522
8 -	1:54.077	**(2)**	0.046	84.95	13:35:40.599
9 -	1:55.937	**(3)**	1.906	83.59	13:37:36.536
10 -	***1:54.031***	***(1)***		***84.98***	***13:39:30.567***

P17 22 Dave HARVIEK

LAP	LAP TIME		DIFF	MPH	TIME OF DAY
1 -	2:04.049		7.531	78.12	13:21:56.462
2 -	1:56.701	**(2)**	0.183	83.04	13:23:53.163
3 -	***1:56.518***	***(1)***		***83.17***	***13:25:49.681***
4 -	1:57.564		1.046	82.43	13:27:47.245
5 -	1:56.909	**(3)**	0.391	82.89	13:29:44.154
6 -	1:57.572		1.054	82.42	13:31:41.726
7 -	1:57.802		1.284	82.26	13:33:39.528
8 -	1:58.736		2.218	81.62	13:35:38.264
9 -	1:58.999		2.481	81.44	13:37:37.263
10 -	1:58.102		1.584	82.05	13:39:35.365

P18 86 Giles OLLEY

LAP	LAP TIME		DIFF	MPH	TIME OF DAY
1 -	2:05.235		7.363	77.38	13:21:57.648
2 -	1:58.248	**(3)**	0.376	81.95	13:23:55.896
3 -	1:59.232		1.360	81.28	13:25:55.128
4 -	***1:57.872***	***(1)***		***82.21***	***13:27:53.000***
5 -	1:59.256		1.384	81.26	13:29:52.256
6 -	2:00.454		2.582	80.45	13:31:52.710
7 -	1:58.710		0.838	81.63	13:33:51.420
8 -	1:58.242	**(2)**	0.370	81.96	13:35:49.662
9 -	1:59.444		1.572	81.13	13:37:49.106
10 -	1:59.034		1.162	81.41	13:39:48.140

P19 35 Tyler WALSH

LAP	LAP TIME		DIFF	MPH	TIME OF DAY
1 -	2:09.692		12.396	74.72	13:22:02.105
2 -	1:57.648	**(2)**	0.352	82.37	13:23:59.753
3 -	1:58.664		1.368	81.67	13:25:58.417
4 -	***1:57.296***	***(1)***		***82.62***	***13:27:55.713***
5 -	1:57.930	**(3)**	0.634	82.17	13:29:53.643

Weather / Track : Cloudy / Dry

Oulton Park International
Circuit Length = 2.6920 miles
Start: 13:19 Flag 13:38 End: 13:40

DIFF = Difference To Personal Best Lap

6 -	1:59.963	2.667	80.78	13:31:53.606
7 -	1:58.964	1.668	81.46	13:33:52.570
8 -	1:58.522	1.226	81.76	13:35:51.092
9 -	2:00.744	3.448	80.26	13:37:51.836
10 -	1:59.756	2.460	80.92	13:39:51.592

P20 254 Rick WINDAS

LAP	LAP TIME	DIFF	MPH	TIME OF DAY
1 -	2:13.423	12.693	72.63	13:22:05.836
2 -	2:03.007	2.277	78.78	13:24:08.843
3 -	2:01.108	0.378	80.02	13:26:09.951
4 -	2:01.956	1.226	79.46	13:28:11.907
5 -	2:00.821 **(2)**	0.091	80.21	13:30:12.728
6 -	2:00.944 **(3)**	0.214	80.13	13:32:13.672
7 -	2:01.461	0.731	79.78	13:34:15.133
8 -	***2:00.730*** **(1)**		***80.27***	***13:36:15.863***
9 -	2:02.102	1.372	79.37	13:38:17.965

P21 40 Simon SNOWDEN

LAP	LAP TIME	DIFF	MPH	TIME OF DAY
1 -	2:13.866	11.973	72.39	13:22:06.279
2 -	2:05.000	3.107	77.53	13:24:11.279
3 -	2:04.903	3.010	77.59	13:26:16.182
4 -	2:03.500	1.607	78.47	13:28:19.682
5 -	2:02.512 **(3)**	0.619	79.10	13:30:22.194
6 -	2:02.762	0.869	78.94	13:32:24.956
7 -	2:02.206 **(2)**	0.313	79.30	13:34:27.162
8 -	***2:01.893*** **(1)**		***79.50***	***13:36:29.055***
9 -	2:03.251	1.358	78.63	13:38:32.306

P22 169 Verity MILES

LAP	LAP TIME	DIFF	MPH	TIME OF DAY
1 -	2:16.256	14.552	71.12	13:22:08.669
2 -	2:05.602	3.898	77.15	13:24:14.271
3 -	2:03.597	1.893	78.41	13:26:17.868
4 -	2:04.052	2.348	78.12	13:28:21.920
5 -	2:02.345	0.641	79.21	13:30:24.265
6 -	2:01.865 **(2)**	0.161	79.52	13:32:26.130
7 -	***2:01.704*** **(1)**		***79.63***	***13:34:27.834***
8 -	2:02.493	0.789	79.11	13:36:30.327
9 -	2:02.157 **(3)**	0.453	79.33	13:38:32.484

P23 82 Paul BEAVIS

LAP	LAP TIME	DIFF	MPH	TIME OF DAY
1 -	2:14.473	9.130	72.06	13:22:06.886
2 -	2:06.964	1.621	76.33	13:24:13.850
3 -	2:06.614	1.271	76.54	13:26:20.464
4 -	***2:05.343*** **(1)**		***77.31***	***13:28:25.807***
5 -	2:06.800	1.457	76.42	13:30:32.607
6 -	2:06.908	1.565	76.36	13:32:39.515
7 -	2:06.576 **(3)**	1.233	76.56	13:34:46.091
8 -	2:06.421 **(2)**	1.078	76.65	13:36:52.512
9 -	2:07.228	1.885	76.17	13:38:59.740

P24 85 Andrew KITE

LAP	LAP TIME	DIFF	MPH	TIME OF DAY
1 -	2:24.422	14.437	67.10	13:22:16.835
2 -	2:16.023	6.038	71.24	13:24:32.858
3 -	2:12.704	2.719	73.02	13:26:45.562
4 -	2:11.161 **(3)**	1.176	73.88	13:28:56.723

DIFF = Difference To Personal Best Lap

5 -	2:11.621	1.636	73.63	13:31:08.344
6 -	2:11.249	1.264	73.83	13:33:19.593
7 -	***2:09.985*** **(1)**		***74.55***	***13:35:29.578***
8 -	2:11.152 **(2)**	1.167	73.89	13:37:40.730
9 -	2:12.261	2.276	73.27	13:39:52.991

P25 59 Danielle COOPER

LAP	LAP TIME	DIFF	MPH	TIME OF DAY
1 -	2:21.038	9.799	68.71	13:22:13.451
2 -	2:18.810	7.571	69.81	13:24:32.261
3 -	2:15.616	4.377	71.46	13:26:47.877
4 -	2:14.156	2.917	72.23	13:29:02.033
5 -	***2:11.239*** **(1)**		***73.84***	***13:31:13.272***
6 -	2:13.389 **(3)**	2.150	72.65	13:33:26.661
7 -	2:11.732 **(2)**	0.493	73.56	13:35:38.393
8 -	2:13.547	2.308	72.56	13:37:51.940
9 -	2:15.008	3.769	71.78	13:40:06.948

P26 93 Monica ISAAC

LAP	LAP TIME	DIFF	MPH	TIME OF DAY
1 -	2:24.859	13.644	66.90	13:22:17.272
2 -	2:15.850	4.635	71.33	13:24:33.122
3 -	2:15.020	3.805	71.77	13:26:48.142
4 -	2:13.459 **(2)**	2.244	72.61	13:29:01.601
5 -	***2:11.215*** **(1)**		***73.85***	***13:31:12.816***
6 -	2:15.152	3.937	71.70	13:33:27.968
7 -	2:15.148	3.933	71.70	13:35:43.116
8 -	2:14.885	3.670	71.84	13:37:58.001
9 -	2:13.959 **(3)**	2.744	72.34	13:40:11.960

P27 81 Malvern MAY

LAP	LAP TIME	DIFF	MPH	TIME OF DAY
1 -	2:02.227	7.636	79.28	13:21:54.640
2 -	1:55.444	0.853	83.94	13:23:50.084
3 -	1:55.364 **(3)**	0.773	84.00	13:25:45.448
4 -	***1:54.591*** **(1)**		***84.57***	***13:27:40.039***
5 -	1:54.689 **(2)**	0.098	84.50	13:29:34.728
6 -	1:56.015	1.424	83.53	13:31:30.743
7 -	1:56.478	1.887	83.20	13:33:27.221
8 -	1:57.035	2.444	82.80	13:35:24.256

P28 27 Gabrielle BURNE

LAP	LAP TIME	DIFF	MPH	TIME OF DAY
1 -	2:07.363	10.291	76.09	13:21:59.776
2 -	1:57.553 **(3)**	0.481	82.44	13:23:57.329
3 -	1:59.542	2.470	81.07	13:25:56.871
4 -	1:57.268 **(2)**	0.196	82.64	13:27:54.139
5 -	1:57.575	0.503	82.42	13:29:51.714
6 -	***1:57.072*** **(1)**		***82.78***	***13:31:48.786***
7 -	1:57.770	0.698	82.29	13:33:46.556
8 -	1:57.676	0.604	82.35	13:35:44.232

P29 63 Dan HARDY

LAP	LAP TIME	DIFF	MPH	TIME OF DAY
1 -	2:16.326	14.168	71.08	13:22:08.739
2 -	2:06.131	3.973	76.83	13:24:14.870
3 -	2:05.772	3.614	77.05	13:26:20.642
4 -	2:02.703 **(3)**	0.545	78.98	13:28:23.345
5 -	2:03.467	1.309	78.49	13:30:26.812
6 -	2:02.313 **(2)**	0.155	79.23	13:32:29.125

Weather / Track : Cloudy / Dry

Oulton Park International
Circuit Length = 2.6920 miles
Start: 13:19 Flag 13:38 End: 13:40

BMCRC - MRO Championships 2014 - Rnd 4 @ Oulton Park

BMCRC ThunderbikeUK & Thunderbike Extreme

RACE 8 - LAP ANALYSIS

DIFF = Difference To Personal Best Lap

7 -	***2:02.158*** **(1)**			***79.33***	***13:34:31.283***
8 -	2:11.439 **P**		9.281	73.73	13:36:42.722

P30 58 Steve YOUNG

LAP	LAP TIME		DIFF	MPH	TIME OF DAY
1 -	2:16.004		13.903	71.25	13:22:08.417
2 -	2:04.035		1.934	78.13	13:24:12.452
3 -	2:03.533		1.432	78.45	13:26:15.985
4 -	2:02.670	**(3)**	0.569	79.00	13:28:18.655
5 -	2:02.469	**(2)**	0.368	79.13	13:30:21.124
6 -	2:03.329		1.228	78.58	13:32:24.453
7 -	***2:02.101***	**(1)**		***79.37***	***13:34:26.554***

P31 55 Michael COPLEY

LAP	LAP TIME		DIFF	MPH	TIME OF DAY
1 -	2:08.938		11.716	75.16	13:22:01.351
2 -	1:58.146	**(3)**	0.924	82.02	13:23:59.497
3 -	1:58.191		0.969	81.99	13:25:57.688
4 -	***1:57.222***	**(1)**		***82.67***	***13:27:54.910***
5 -	1:58.083	**(2)**	0.861	82.07	13:29:52.993

P32 78 Keith POVAH

LAP	LAP TIME		DIFF	MPH	TIME OF DAY
1 -	2:08.638		10.341	75.33	13:22:01.051
2 -	***1:58.297***	**(1)**		***81.92***	***13:23:59.348***
3 -	2:00.163	**(3)**	1.866	80.65	13:25:59.511
4 -	1:59.818	**(2)**	1.521	80.88	13:27:59.329

P33 143 Julian ENTICKNAP

LAP	LAP TIME		DIFF	MPH	TIME OF DAY
1 -	2:14.987		10.583	71.79	13:22:07.400
2 -	2:04.433	**(2)**	0.029	77.88	13:24:11.833
3 -	2:05.423	**(3)**	1.019	77.26	13:26:17.256
4 -	***2:04.404***	**(1)**		***77.90***	***13:28:21.660***

P34 91 Steve PARROTT

LAP	LAP TIME		DIFF	MPH	TIME OF DAY
1 -	2:12.796	**(2)**	7.775	72.97	13:22:05.209
2 -	***2:05.021***	**(1)**		***77.51***	***13:24:10.230***

P35 32 Thomas WILLIAMS

LAP	LAP TIME		DIFF	MPH	TIME OF DAY
1 -	***2:11.203***	**(1)**		***73.86***	***13:22:03.616***
2 -	3:00.118	**P**	48.914	53.80	13:25:03.734

Weather / Track : Cloudy / Dry

Oulton Park International
Circuit Length = 2.6920 miles
Start: 13:19 Flag 13:38 End: 13:40

BMCRC - MRO Championships 2014 - Rnd 4 @ Oulton Park

BMCRC ThunderbikeUK & Thunderbike Extreme

RACE 16 - GRID

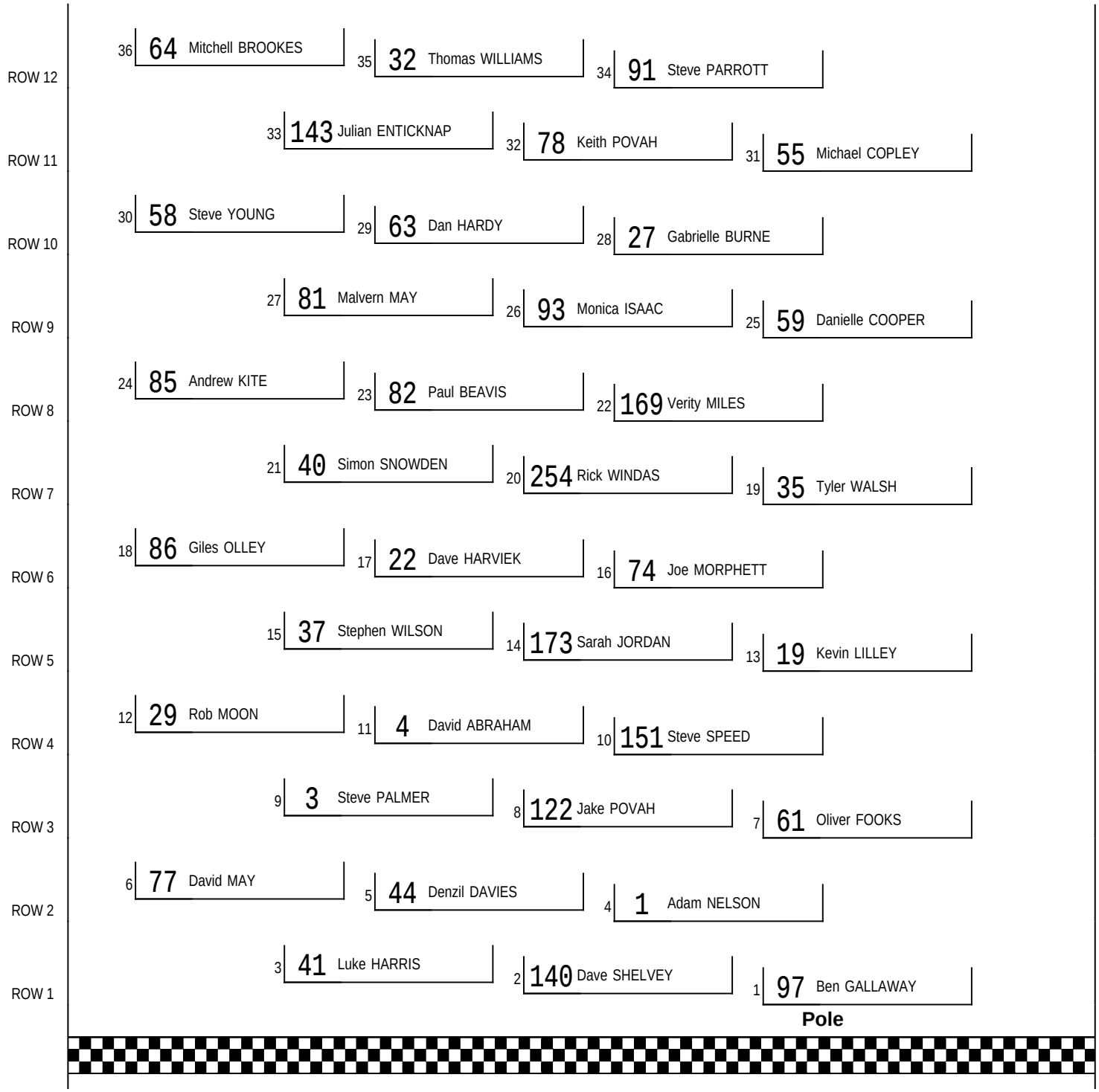

Oulton Park International
Circuit Length = 2.6920 miles

These results are provisional until the conclusion of any judicial and technical matters.

Clerk Of Course :		Timekeeper :

Results can be found at www.tsl-timing.com

Printed - 13:45 Monday, 26 May 2014

BMCRC - MRO Championships 2014 - Rnd 4 @ Oulton Park

BMCRC ThunderbikeUK & Thunderbike Extreme

RACE 16 - CLASSIFICATION

POS	NO	CL	PIC	NAME	NAT	ENTRY	LAPS	TIME	GAP	DIFF	MPH	BEST	ON
1	**97**	E	1	Ben GALLAWAY		Yamaha - Cornerstone Garage	**10**	18:13.610			88.61	**1:48.129**	8
2	**140**	E	2	Dave SHELVEY		Suzuki -	**10**	18:20.142	**6.532**	6.532	88.09	**1:48.513**	4
3	**44**	E	3	Denzil DAVIES		Yamaha - Red Scorpion Racing	**10**	18:39.872	**26.262**	19.730	86.53	**1:50.224**	10
4	**41**		1	Luke HARRIS		Suzuki - Madebyracers/Nexx/Steve Jordan	**10**	18:54.863	**41.253**	14.991	85.39	**1:51.020**	2
5	**1**		2	Adam NELSON		Ducati - Desmowerx	**10**	19:01.649	**48.039**	6.786	84.88	**1:52.856**	5
6	**61**		3	Oliver FOOKS		Ducati - Made by Racers.com	**10**	19:04.098	**50.488**	2.449	84.70	**1:52.716**	9
7	**3**		4	Steve PALMER		Kawasaki - www.moorespeedracing.co.uk	**10**	19:09.818	**56.208**	5.720	84.28	**1:52.438**	9
8	**151**		5	Steve SPEED		Ducati -	**10**	19:10.923	**57.313**	1.105	84.20	**1:53.314**	9
9	**29**		6	Rob MOON		Suzuki - SDC Performance	**10**	19:12.644	**59.034**	1.721	84.07	**1:53.266**	6
10	**4**	E	4	David ABRAHAM		Aprilia - Cambridge M/C	**10**	19:13.747	**1:00.137**	1.103	83.99	**1:53.832**	5
11	**173**	E	5	Sarah JORDAN		Ducati - Steve Jordan M/C	**10**	19:25.149	**1:11.539**	11.402	83.17	**1:55.469**	7
12	**74**	E	6	Joe MORPHETT	R	Yamaha -	**10**	19:32.023	**1:18.413**	6.874	82.68	**1:55.522**	10
13	**37**		7	Stephen WILSON		Suzuki -	**10**	19:35.319	**1:21.709**	3.296	82.45	**1:55.580**	10
14	**19**		8	Kevin LILLEY		Suzuki - TC Repair & Supply	**10**	19:35.605	**1:21.995**	0.286	82.43	**1:55.982**	10
15	**81**		9	Malvern MAY		Ducati -	**10**	19:36.186	**1:22.576**	0.581	82.39	**1:55.903**	6
16	**22**		10	Dave HARVIEK		Ducati - SW Roofing	**10**	19:39.012	**1:25.402**	2.826	82.19	**1:56.007**	6
17	**32**		11	Thomas WILLIAMS		Honda -	**9**	18:21.329	**1 Lap**	1 Lap	79.19	**1:59.352**	8
18	**254**	E	7	Rick WINDAS		Ducati - Army Medical Services	**9**	18:22.251	**1 Lap**	0.922	79.13	**1:59.808**	4
19	**170**		12	Peter THORNTON		Yamaha - Cadmatic	**9**	18:32.364	**1 Lap**	10.113	78.41	**1:59.818**	2
20	**40**		13	Simon SNOWDEN		Ducati -	**9**	18:35.880	**1 Lap**	3.516	78.16	**2:01.640**	2
21	**63**		14	Dan HARDY		Kawasaki - Such Design.com	**9**	18:36.316	**1 Lap**	0.436	78.13	**2:01.501**	7
22	**169**		15	Verity MILES		Suzuki - The Bike Shop-Long Eaton	**9**	18:36.482	**1 Lap**	0.166	78.12	**2:02.224**	3
23	**82**		16	Paul BEAVIS	R	Yamaha -	**9**	18:40.532	**1 Lap**	4.050	77.83	**2:01.658**	6
24	**64**	E	8	Mitchell BROOKES	R	Ducati -	**9**	18:41.178	**1 Lap**	0.646	77.79	**2:02.337**	8
25	**24**		17	Harley GODZISZ		Honda -	**9**	19:05.301	**1 Lap**	24.123	76.15	**2:05.273**	2
26	**85**		18	Andrew KITE	R	Ducati -	**9**	20:03.180	**1 Lap**	57.879	72.49	**2:11.060**	7
27	**93**		19	Monica ISAAC	R	Kawasaki - Fins Motorcycles	**9**	20:14.120	**1 Lap**	10.940	71.83	**2:12.470**	9
						NOT CLASSIFIED							
DNF	**59**			Danielle COOPER		Kawasaki - ePayMe.co.uk	**8**	17:38.734	**2 Laps**	1 Lap	73.22	**2:07.229**	2
DNF	**86**	E		Giles OLLEY		Suzuki - Webreality	**5**	10:22.508	**5 Laps**	3 Laps	77.84	**2:00.910**	2

FASTEST LAP

97	E	Ben GALLAWAY	Yamaha - Cornerstone Garage	**8**	1:48.129	89.62 mph	144.24 kph
41		Luke HARRIS	Suzuki - Madebyracers/Nexx/Steve Jordan	**2**	1:51.020	87.29 mph	140.48 kph

Weather / Track : Cloudy / Dry

These results are provisional until the conclusion of any judicial and technical matters.

Oulton Park International
Circuit Length = 2.6920 miles
Start: 17:54 Flag 18:12 End: 18:14

Clerk Of Course :		Timekeeper :

Results can be found at www.tsl-timing.com

Printed - 18:15 Monday, 26 May 2014

BMCRC - MRO Championships 2014 - Rnd 4 @ Oulton Park

BMCRC ThunderbikeUK & Thunderbike Extreme

RACE 16 - LAP CHART

LAP 1

NO	BEHIND	LAP TIME
140		1:54.428
97	0.227	1:54.655
41	1.622	1:56.050
44	2.699	1:57.127
1	3.812	1:58.240
4	4.788	1:59.216
3	5.479	1:59.907
151	6.283	2:00.711
61	6.396	2:00.824
29	7.072	2:01.500
173	7.552	2:01.980
74	9.305	2:03.733
19	10.441	2:04.869
81	11.080	2:05.508
37	11.726	2:06.154
22	12.286	2:06.714
86	14.663	2:09.091
254	15.062	2:09.490
40	16.640	2:11.068
170	16.906	2:11.334
169	17.243	2:11.671
82	18.874	2:13.302
63	19.064	2:13.492
32	19.373	2:13.801
59	20.361	2:14.789
24	21.226	2:15.654
64	22.079	2:16.507
85	29.230	2:23.658
93	29.895	2:24.323

LAP 2

NO	BEHIND	LAP TIME
140		1:49.145
97	0.167	1:49.085
41	3.497	1:51.020
44	6.155	1:52.601
1	8.428	1:53.761
61	11.533	1:54.282
3	12.162	1:55.828
4	12.509	1:56.866
29	13.334	1:55.407
151	13.518	1:56.380
173	14.055	1:55.648
74	17.218	1:57.058
19	19.372	1:58.076
37	20.793	1:58.212
81	21.971	2:00.036
22	22.342	1:59.201
86	26.428	2:00.910
170	27.579	1:59.818
254	27.781	2:01.864
40	29.135	2:01.640
169	30.539	2:02.441
32	32.956	2:02.728
63	33.480	2:03.561
82	36.288	2:06.559
24	37.354	2:05.273
64	37.806	2:04.872
59	38.445	2:07.229
85	54.259	2:14.174
93	54.920	2:14.170

LAP 3

NO	BEHIND	LAP TIME
140		1:48.839
97	0.160	1:48.832
41	7.407	1:52.749
44	9.378	1:52.062
1	13.047	1:53.458
3	18.473	1:55.150
61	18.817	1:56.123
4	19.706	1:56.036
29	20.232	1:55.737
151	20.263	1:55.584
173	21.351	1:56.135
74	25.016	1:56.637
19	27.879	1:57.346
37	29.279	1:57.325
81	30.183	1:57.051
22	30.335	1:56.832
170	38.862	2:00.122
86	39.273	2:01.684
254	39.779	2:00.837
40	43.543	2:03.247
169	43.924	2:02.224
32	44.363	2:00.246
63	47.907	2:03.266
64	52.403	2:03.436
82	52.702	2:05.253
24	54.970	2:06.455
59	1:00.185	2:10.579
85	1:18.954	2:13.534
93	1:20.010	2:13.929

LAP 4

NO	BEHIND	LAP TIME
97		1:48.219
140	0.134	1:48.513
44	12.578	1:51.579
41	12.773	1:53.745
1	17.659	1:52.991
3	23.872	1:53.778
61	23.896	1:53.458
4	25.745	1:54.418
151	26.229	1:54.345
29	26.593	1:54.740
173	28.515	1:55.543
74	32.804	1:56.167
19	36.589	1:57.089
37	37.100	1:56.200
81	37.746	1:55.942
22	38.116	1:56.160
170	50.711	2:00.228
254	51.208	1:59.808
86	52.339	2:01.445
40	57.950	2:02.786
32	58.075	2:02.091
169	59.016	2:03.471
63	1:03.542	2:04.014
64	1:06.624	2:02.600
82	1:06.938	2:02.615
24	1:11.957	2:05.366
59	1:26.032	2:14.226
85	1:43.472	2:12.897
93	1:44.183	2:12.552

LAP 5

NO	BEHIND	LAP TIME
97		1:48.633
140	0.579	1:49.078
44	15.198	1:51.253
41	16.726	1:52.586
1	21.882	1:52.856
61	28.594	1:53.331
3	29.686	1:54.447
4	30.944	1:53.832
151	31.556	1:53.960
29	32.329	1:54.369
173	35.756	1:55.874
74	40.558	1:56.387
19	44.805	1:56.849
37	45.093	1:56.626
81	45.573	1:56.460
22	46.054	1:56.571
170	1:04.880	2:02.802
254	1:04.996	2:02.421
32	1:11.028	2:01.586
40	1:12.477	2:03.160
86	1:13.084	2:09.378 **P**
169	1:13.439	2:03.056
63	1:18.108	2:03.199
64	1:20.337	2:02.346
82	1:20.535	2:02.230
24	1:29.668	2:06.344

LAP 6

NO	BEHIND	LAP TIME
97		1:48.157
140	1.645	1:49.223
59	1 Lap	2:12.511
44	18.484	1:51.443
85	1 Lap	2:11.902
93	1 Lap	2:13.487
41	22.080	1:53.511
1	26.892	1:53.167
61	33.689	1:53.252
3	36.441	1:54.912
4	36.652	1:53.865
151	37.168	1:53.769
29	37.438	1:53.266
173	43.471	1:55.872
74	48.980	1:56.579
19	52.740	1:56.092
37	53.287	1:56.351
81	53.319	1:55.903
22	53.904	1:56.007
254	1:18.424	2:01.585
32	1:24.414	2:01.543
40	1:27.910	2:03.590
169	1:28.552	2:03.270
170	1:28.855	2:12.132
63	1:32.513	2:02.562
82	1:34.036	2:01.658
64	1:34.909	2:02.729
24	1:48.202	2:06.691

LAP 7

NO	BEHIND	LAP TIME
97		1:48.273
140	2.741	1:49.369
44	21.683	1:51.472
59	1 Lap	2:11.088
41	27.751	1:53.944
1	32.802	1:54.183
61	39.192	1:53.776
85	1 Lap	2:11.439
3	42.408	1:54.240
151	42.782	1:53.887
4	43.529	1:55.150
29	44.277	1:55.112
93	1 Lap	2:16.335
173	50.667	1:55.469
74	57.385	1:56.678
19	1:00.815	1:56.348
37	1:01.590	1:56.576
81	1:02.254	1:57.208
22	1:02.664	1:57.033
254	1:32.013	2:01.862
32	1:35.678	1:59.537
40	1:42.278	2:02.641
170	1:43.315	2:02.733
169	1:43.374	2:03.095
63	1:45.741	2:01.501

LAP 8

NO	BEHIND	LAP TIME
97		1:48.129
82	1 Lap	2:02.575
64	1 Lap	2:02.837
140	4.488	1:49.876
24	1 Lap	2:06.554
44	24.311	1:50.757
41	33.083	1:53.461
1	38.683	1:54.010
61	44.212	1:53.149
151	48.948	1:54.295
3	50.254	1:55.975
4	50.869	1:55.469
29	51.345	1:55.197
59	1 Lap	2:15.450
173	58.596	1:56.058
85	1 Lap	2:11.060
74	1:06.110	1:56.854
19	1:09.204	1:56.518
37	1:09.634	1:56.173
81	1:10.131	1:56.006
22	1:11.333	1:56.798
93	1 Lap	2:13.844
254	1:46.612	2:02.728
32	1:46.901	1:59.352

LAP 9

NO	BEHIND	LAP TIME
97		1:50.696
140	4.512	1:50.720
170	1 Lap	2:02.150
40	1 Lap	2:03.496
169	1 Lap	2:03.874
63	1 Lap	2:01.671
82	1 Lap	2:02.654
64	1 Lap	2:02.337
44	24.969	1:51.354
24	1 Lap	2:06.711
41	35.607	1:53.220
1	41.444	1:53.457
61	46.232	1:52.716
151	51.566	1:53.314
3	51.996	1:52.438
4	54.044	1:53.871
29	54.591	1:53.942
173	1:04.159	1:56.259
74	1:11.822	1:56.408
59	1 Lap	2:12.862
19	1:14.944	1:56.436
37	1:15.060	1:56.122
81	1:15.500	1:56.065
22	1:16.916	1:56.279
85	1 Lap	2:13.286
93	1 Lap	2:13.010

LAP 10

NO	BEHIND	LAP TIME
97		1:48.931
140	6.532	1:50.951
32	1 Lap	2:00.445
254	1 Lap	2:01.656
170	1 Lap	2:01.045
40	1 Lap	2:04.252
63	1 Lap	2:03.050
169	1 Lap	2:03.380
44	26.262	1:50.224
82	1 Lap	2:03.686
64	1 Lap	2:03.514
41	41.253	1:54.577
1	48.039	1:55.526
61	50.488	1:53.187
24	1 Lap	2:06.253
3	56.208	1:53.143
151	57.313	1:54.678
29	59.034	1:53.374
4	1:00.137	1:55.024
173	1:11.539	1:56.311
74	1:18.413	1:55.522
37	1:21.709	1:55.580
19	1:21.995	1:55.982
81	1:22.576	1:56.007
22	1:25.402	1:57.417
85	1 Lap	2:11.230
93	1 Lap	2:12.470

Weather / Track : Cloudy / Dry

Oulton Park International
Circuit Length = 2.6920 miles
Start: 17:54 Flag 18:12 End: 18:14

Results can be found at www.tsl-timing.com

Printed - 18:16 Monday, 26 May 2014

BMCRC - MRO Championships 2014 - Rnd 4 @ Oulton Park

BMCRC ThunderbikeUK & Thunderbike Extreme

RACE 16 - LAP ANALYSIS

DIFF = Difference To Personal Best Lap

P1 97 Ben GALLAWAY

LAP	LAP TIME		DIFF	MPH	TIME OF DAY
1 -	1:54.655		6.526	84.52	17:56:17.700
2 -	1:49.085		0.956	88.84	17:58:06.785
3 -	1:48.832		0.703	89.04	17:59:55.617
4 -	1:48.219	(3)	0.090	89.55	18:01:43.836
5 -	1:48.633		0.504	89.21	18:03:32.469
6 -	1:48.157	(2)	0.028	89.60	18:05:20.626
7 -	1:48.273		0.144	89.50	18:07:08.899
8 -	***1:48.129***	**(1)**		***89.62***	***18:08:57.028***
9 -	1:50.696		2.567	87.54	18:10:47.724
10 -	1:48.931		0.802	88.96	18:12:36.655

P2 140 Dave SHELVEY

LAP	LAP TIME		DIFF	MPH	TIME OF DAY
1 -	1:54.428		5.915	84.69	17:56:17.473
2 -	1:49.145		0.632	88.79	17:58:06.618
3 -	1:48.839	(2)	0.326	89.04	17:59:55.457
4 -	***1:48.513***	**(1)**		***89.31***	***18:01:43.970***
5 -	1:49.078	(3)	0.565	88.84	18:03:33.048
6 -	1:49.223		0.710	88.72	18:05:22.271
7 -	1:49.369		0.856	88.61	18:07:11.640
8 -	1:49.876		1.363	88.20	18:09:01.516
9 -	1:50.720		2.207	87.52	18:10:52.236
10 -	1:50.951		2.438	87.34	18:12:43.187

P3 44 Denzil DAVIES

LAP	LAP TIME		DIFF	MPH	TIME OF DAY
1 -	1:57.127		6.903	82.74	17:56:20.172
2 -	1:52.601		2.377	86.06	17:58:12.773
3 -	1:52.062		1.838	86.48	18:00:04.835
4 -	1:51.579		1.355	86.85	18:01:56.414
5 -	1:51.253	(3)	1.029	87.11	18:03:47.667
6 -	1:51.443		1.219	86.96	18:05:39.110
7 -	1:51.472		1.248	86.93	18:07:30.582
8 -	1:50.757	(2)	0.533	87.50	18:09:21.339
9 -	1:51.354		1.130	87.03	18:11:12.693
10 -	***1:50.224***	**(1)**		***87.92***	***18:13:02.917***

P4 41 Luke HARRIS

LAP	LAP TIME		DIFF	MPH	TIME OF DAY
1 -	1:56.050		5.030	83.50	17:56:19.095
2 -	***1:51.020***	**(1)**		***87.29***	***17:58:10.115***
3 -	1:52.749	(3)	1.729	85.95	18:00:02.864
4 -	1:53.745		2.725	85.20	18:01:56.609
5 -	1:52.586	(2)	1.566	86.07	18:03:49.195
6 -	1:53.511		2.491	85.37	18:05:42.706
7 -	1:53.944		2.924	85.05	18:07:36.650
8 -	1:53.461		2.441	85.41	18:09:30.111
9 -	1:53.220		2.200	85.59	18:11:23.331
10 -	1:54.577		3.557	84.58	18:13:17.908

P5 1 Adam NELSON

LAP	LAP TIME		DIFF	MPH	TIME OF DAY
1 -	1:58.240		5.384	81.96	17:56:21.285
2 -	1:53.761		0.905	85.19	17:58:15.046
3 -	1:53.458		0.602	85.41	18:00:08.504
4 -	1:52.991	(2)	0.135	85.77	18:02:01.495
5 -	***1:52.856***	**(1)**		***85.87***	***18:03:54.351***
6 -	1:53.167	(3)	0.311	85.63	18:05:47.518

DIFF = Difference To Personal Best Lap

7 -	1:54.183	1.327	84.87	18:07:41.701
8 -	1:54.010	1.154	85.00	18:09:35.711
9 -	1:53.457	0.601	85.41	18:11:29.168
10 -	1:55.526	2.670	83.88	18:13:24.694

P6 61 Oliver FOOKS

LAP	LAP TIME		DIFF	MPH	TIME OF DAY
1 -	2:00.824		8.108	80.20	17:56:23.869
2 -	1:54.282		1.566	84.80	17:58:18.151
3 -	1:56.123		3.407	83.45	18:00:14.274
4 -	1:53.458		0.742	85.41	18:02:07.732
5 -	1:53.331		0.615	85.51	18:04:01.063
6 -	1:53.252		0.536	85.57	18:05:54.315
7 -	1:53.776		1.060	85.17	18:07:48.091
8 -	1:53.149	(2)	0.433	85.65	18:09:41.240
9 -	***1:52.716***	**(1)**		***85.97***	***18:11:33.956***
10 -	1:53.187	(3)	0.471	85.62	18:13:27.143

P7 3 Steve PALMER

LAP	LAP TIME		DIFF	MPH	TIME OF DAY
1 -	1:59.907		7.469	80.82	17:56:22.952
2 -	1:55.828		3.390	83.66	17:58:18.780
3 -	1:55.150		2.712	84.16	18:00:13.930
4 -	1:53.778	(3)	1.340	85.17	18:02:07.708
5 -	1:54.447		2.009	84.67	18:04:02.155
6 -	1:54.912		2.474	84.33	18:05:57.067
7 -	1:54.240		1.802	84.83	18:07:51.307
8 -	1:55.975		3.537	83.56	18:09:47.282
9 -	***1:52.438***	**(1)**		***86.19***	***18:11:39.720***
10 -	1:53.143	(2)	0.705	85.65	18:13:32.863

P8 151 Steve SPEED

LAP	LAP TIME		DIFF	MPH	TIME OF DAY
1 -	2:00.711		7.397	80.28	17:56:23.756
2 -	1:56.380		3.066	83.27	17:58:20.136
3 -	1:55.584		2.270	83.84	18:00:15.720
4 -	1:54.345		1.031	84.75	18:02:10.065
5 -	1:53.960		0.646	85.04	18:04:04.025
6 -	1:53.769	(2)	0.455	85.18	18:05:57.794
7 -	1:53.887	(3)	0.573	85.09	18:07:51.681
8 -	1:54.295		0.981	84.79	18:09:45.976
9 -	***1:53.314***	**(1)**		***85.52***	***18:11:39.290***
10 -	1:54.678		1.364	84.50	18:13:33.968

P9 29 Rob MOON

LAP	LAP TIME		DIFF	MPH	TIME OF DAY
1 -	2:01.500		8.234	79.76	17:56:24.545
2 -	1:55.407		2.141	83.97	17:58:19.952
3 -	1:55.737		2.471	83.73	18:00:15.689
4 -	1:54.740		1.474	84.46	18:02:10.429
5 -	1:54.369		1.103	84.73	18:04:04.798
6 -	***1:53.266***	**(1)**		***85.56***	***18:05:58.064***
7 -	1:55.112		1.846	84.19	18:07:53.176
8 -	1:55.197		1.931	84.12	18:09:48.373
9 -	1:53.942	(3)	0.676	85.05	18:11:42.315
10 -	1:53.374	(2)	0.108	85.48	18:13:35.689

P10 4 David ABRAHAM

LAP	LAP TIME	DIFF	MPH	TIME OF DAY
1 -	1:59.216	5.384	81.29	17:56:22.261

Weather / Track : Cloudy / Dry

Oulton Park International
Circuit Length = 2.6920 miles
Start: 17:54 Flag 18:12 End: 18:14

BMCRC - MRO Championships 2014 - Rnd 4 @ Oulton Park

BMCRC ThunderbikeUK & Thunderbike Extreme

RACE 16 - LAP ANALYSIS

DIFF = Difference To Personal Best Lap

2 -	1:56.866	3.034	82.92	17:58:19.127
3 -	1:56.036	2.204	83.51	18:00:15.163
4 -	1:54.418	0.586	84.70	18:02:09.581
5 -	***1:53.832*** **(1)**		***85.13***	***18:04:03.413***
6 -	1:53.865 **(2)**	0.033	85.11	18:05:57.278
7 -	1:55.150	1.318	84.16	18:07:52.428
8 -	1:55.469	1.637	83.92	18:09:47.897
9 -	1:53.871 **(3)**	0.039	85.10	18:11:41.768
10 -	1:55.024	1.192	84.25	18:13:36.792

P11 173 Sarah JORDAN

LAP	LAP TIME	DIFF	MPH	TIME OF DAY
1 -	2:01.980	6.511	79.44	17:56:25.025
2 -	1:55.648 **(3)**	0.179	83.80	17:58:20.673
3 -	1:56.135	0.666	83.44	18:00:16.808
4 -	1:55.543 **(2)**	0.074	83.87	18:02:12.351
5 -	1:55.874	0.405	83.63	18:04:08.225
6 -	1:55.872	0.403	83.63	18:06:04.097
7 -	***1:55.469*** **(1)**		***83.92***	***18:07:59.566***
8 -	1:56.058	0.589	83.50	18:09:55.624
9 -	1:56.259	0.790	83.35	18:11:51.883
10 -	1:56.311	0.842	83.32	18:13:48.194

P12 74 Joe MORPHETT

LAP	LAP TIME	DIFF	MPH	TIME OF DAY
1 -	2:03.733	8.211	78.32	17:56:26.778
2 -	1:57.058	1.536	82.79	17:58:23.836
3 -	1:56.637	1.115	83.08	18:00:20.473
4 -	1:56.167 **(2)**	0.645	83.42	18:02:16.640
5 -	1:56.387 **(3)**	0.865	83.26	18:04:13.027
6 -	1:56.579	1.057	83.13	18:06:09.606
7 -	1:56.678	1.156	83.06	18:08:06.284
8 -	1:56.854	1.332	82.93	18:10:03.138
9 -	1:56.408	0.886	83.25	18:11:59.546
10 -	***1:55.522*** **(1)**		***83.89***	***18:13:55.068***

P13 37 Stephen WILSON

LAP	LAP TIME	DIFF	MPH	TIME OF DAY
1 -	2:06.154	10.574	76.82	17:56:29.199
2 -	1:58.212	2.632	81.98	17:58:27.411
3 -	1:57.325	1.745	82.60	18:00:24.736
4 -	1:56.200	0.620	83.40	18:02:20.936
5 -	1:56.626	1.046	83.09	18:04:17.562
6 -	1:56.351	0.771	83.29	18:06:13.913
7 -	1:56.576	0.996	83.13	18:08:10.489
8 -	1:56.173 **(3)**	0.593	83.42	18:10:06.662
9 -	1:56.122 **(2)**	0.542	83.45	18:12:02.784
10 -	***1:55.580*** **(1)**		***83.84***	***18:13:58.364***

P14 19 Kevin LILLEY

LAP	LAP TIME	DIFF	MPH	TIME OF DAY
1 -	2:04.869	8.887	77.61	17:56:27.914
2 -	1:58.076	2.094	82.07	17:58:25.990
3 -	1:57.346	1.364	82.58	18:00:23.336
4 -	1:57.089	1.107	82.76	18:02:20.425
5 -	1:56.849	0.867	82.93	18:04:17.274
6 -	1:56.092 **(2)**	0.110	83.47	18:06:13.366
7 -	1:56.348 **(3)**	0.366	83.29	18:08:09.714
8 -	1:56.518	0.536	83.17	18:10:06.232
9 -	1:56.436	0.454	83.23	18:12:02.668
10 -	***1:55.982*** **(1)**		***83.55***	***18:13:58.650***

DIFF = Difference To Personal Best Lap

P15 81 Malvern MAY

LAP	LAP TIME	DIFF	MPH	TIME OF DAY
1 -	2:05.508	9.605	77.21	17:56:28.553
2 -	2:00.036	4.133	80.73	17:58:28.589
3 -	1:57.051	1.148	82.79	18:00:25.640
4 -	1:55.942 **(2)**	0.039	83.58	18:02:21.582
5 -	1:56.460	0.557	83.21	18:04:18.042
6 -	***1:55.903*** **(1)**		***83.61***	***18:06:13.945***
7 -	1:57.208	1.305	82.68	18:08:11.153
8 -	1:56.006 **(3)**	0.103	83.54	18:10:07.159
9 -	1:56.065	0.162	83.49	18:12:03.224
10 -	1:56.007	0.104	83.54	18:13:59.231

P16 22 Dave HARVIEK

LAP	LAP TIME	DIFF	MPH	TIME OF DAY
1 -	2:06.714	10.707	76.48	17:56:29.759
2 -	1:59.201	3.194	81.30	17:58:28.960
3 -	1:56.832	0.825	82.95	18:00:25.792
4 -	1:56.160 **(2)**	0.153	83.43	18:02:21.952
5 -	1:56.571	0.564	83.13	18:04:18.523
6 -	***1:56.007*** **(1)**		***83.54***	***18:06:14.530***
7 -	1:57.033	1.026	82.80	18:08:11.563
8 -	1:56.798	0.791	82.97	18:10:08.361
9 -	1:56.279 **(3)**	0.272	83.34	18:12:04.640
10 -	1:57.417	1.410	82.53	18:14:02.057

P17 32 Thomas WILLIAMS

LAP	LAP TIME	DIFF	MPH	TIME OF DAY
1 -	2:13.801	14.449	72.43	17:56:36.846
2 -	2:02.728	3.376	78.96	17:58:39.574
3 -	2:00.246 **(3)**	0.894	80.59	18:00:39.820
4 -	2:02.091	2.739	79.37	18:02:41.911
5 -	2:01.586	2.234	79.70	18:04:43.497
6 -	2:01.543	2.191	79.73	18:06:45.040
7 -	1:59.537 **(2)**	0.185	81.07	18:08:44.577
8 -	***1:59.352*** **(1)**		***81.19***	***18:10:43.929***
9 -	2:00.445	1.093	80.46	18:12:44.374

P18 254 Rick WINDAS

LAP	LAP TIME	DIFF	MPH	TIME OF DAY
1 -	2:09.490	9.682	74.84	17:56:32.535
2 -	2:01.864	2.056	79.52	17:58:34.399
3 -	2:00.837 **(2)**	1.029	80.20	18:00:35.236
4 -	***1:59.808*** **(1)**		***80.89***	***18:02:35.044***
5 -	2:02.421	2.613	79.16	18:04:37.465
6 -	2:01.585 **(3)**	1.777	79.70	18:06:39.050
7 -	2:01.862	2.054	79.52	18:08:40.912
8 -	2:02.728	2.920	78.96	18:10:43.640
9 -	2:01.656	1.848	79.66	18:12:45.296

P19 170 Peter THORNTON

LAP	LAP TIME	DIFF	MPH	TIME OF DAY
1 -	2:11.334	11.516	73.79	17:56:34.379
2 -	***1:59.818*** **(1)**		***80.88***	***17:58:34.197***
3 -	2:00.122 **(2)**	0.304	80.67	18:00:34.319
4 -	2:00.228 **(3)**	0.410	80.60	18:02:34.547
5 -	2:02.802	2.984	78.91	18:04:37.349
6 -	2:12.132	12.314	73.34	18:06:49.481
7 -	2:02.733	2.915	78.96	18:08:52.214

Weather / Track : Cloudy / Dry

Oulton Park International
Circuit Length = 2.6920 miles
Start: 17:54 Flag 18:12 End: 18:14

BMCRC - MRO Championships 2014 - Rnd 4 @ Oulton Park

BMCRC ThunderbikeUK & Thunderbike Extreme

RACE 16 - LAP ANALYSIS

DIFF = Difference To Personal Best Lap

8 -	2:02.150	2.332	79.33	18:10:54.364
9 -	2:01.045	1.227	80.06	18:12:55.409

P20 40 Simon SNOWDEN

LAP	LAP TIME		DIFF	MPH	TIME OF DAY
1 -	2:11.068		9.428	73.94	17:56:34.113
2 -	***2:01.640***	***(1)***		***79.67***	***17:58:35.753***
3 -	2:03.247		1.607	78.63	18:00:39.000
4 -	2:02.786	**(3)**	1.146	78.92	18:02:41.786
5 -	2:03.160		1.520	78.68	18:04:44.946
6 -	2:03.590		1.950	78.41	18:06:48.536
7 -	2:02.641	**(2)**	1.001	79.02	18:08:51.177
8 -	2:03.496		1.856	78.47	18:10:54.673
9 -	2:04.252		2.612	77.99	18:12:58.925

P21 63 Dan HARDY

LAP	LAP TIME		DIFF	MPH	TIME OF DAY
1 -	2:13.492		11.991	72.59	17:56:36.537
2 -	2:03.561		2.060	78.43	17:58:40.098
3 -	2:03.266		1.765	78.62	18:00:43.364
4 -	2:04.014		2.513	78.14	18:02:47.378
5 -	2:03.199		1.698	78.66	18:04:50.577
6 -	2:02.562	**(3)**	1.061	79.07	18:06:53.139
7 -	***2:01.501***	***(1)***		***79.76***	***18:08:54.640***
8 -	2:01.671	**(2)**	0.170	79.65	18:10:56.311
9 -	2:03.050		1.549	78.75	18:12:59.361

P22 169 Verity MILES

LAP	LAP TIME		DIFF	MPH	TIME OF DAY
1 -	2:11.671		9.447	73.60	17:56:34.716
2 -	2:02.441	**(2)**	0.217	79.15	17:58:37.157
3 -	***2:02.224***	***(1)***		***79.29***	***18:00:39.381***
4 -	2:03.471		1.247	78.49	18:02:42.852
5 -	2:03.056	**(3)**	0.832	78.75	18:04:45.908
6 -	2:03.270		1.046	78.61	18:06:49.178
7 -	2:03.095		0.871	78.73	18:08:52.273
8 -	2:03.874		1.650	78.23	18:10:56.147
9 -	2:03.380		1.156	78.54	18:12:59.527

P23 82 Paul BEAVIS

LAP	LAP TIME		DIFF	MPH	TIME OF DAY
1 -	2:13.302		11.644	72.70	17:56:36.347
2 -	2:06.559		4.901	76.57	17:58:42.906
3 -	2:05.253		3.595	77.37	18:00:48.159
4 -	2:02.615		0.957	79.03	18:02:50.774
5 -	2:02.230	**(2)**	0.572	79.28	18:04:53.004
6 -	***2:01.658***	***(1)***		***79.66***	***18:06:54.662***
7 -	2:02.575	**(3)**	0.917	79.06	18:08:57.237
8 -	2:02.654		0.996	79.01	18:10:59.891
9 -	2:03.686		2.028	78.35	18:13:03.577

P24 64 Mitchell BROOKES

LAP	LAP TIME		DIFF	MPH	TIME OF DAY
1 -	2:16.507		14.170	70.99	17:56:39.552
2 -	2:04.872		2.535	77.60	17:58:44.424
3 -	2:03.436		1.099	78.51	18:00:47.860
4 -	2:02.600	**(3)**	0.263	79.04	18:02:50.460
5 -	2:02.346	**(2)**	0.009	79.21	18:04:52.806
6 -	2:02.729		0.392	78.96	18:06:55.535
7 -	2:02.837		0.500	78.89	18:08:58.372

DIFF = Difference To Personal Best Lap

8 -	***2:02.337*** **(1)**		***79.21***	***18:11:00.709***
9 -	2:03.514	1.177	78.46	18:13:04.223

P25 24 Harley GODZISZ

LAP	LAP TIME		DIFF	MPH	TIME OF DAY
1 -	2:15.654		10.381	71.44	17:56:38.699
2 -	***2:05.273***	***(1)***		***77.36***	***17:58:43.972***
3 -	2:06.455		1.182	76.63	18:00:50.427
4 -	2:05.366	**(2)**	0.093	77.30	18:02:55.793
5 -	2:06.344		1.071	76.70	18:05:02.137
6 -	2:06.691		1.418	76.49	18:07:08.828
7 -	2:06.554		1.281	76.57	18:09:15.382
8 -	2:06.711		1.438	76.48	18:11:22.093
9 -	2:06.253	**(3)**	0.980	76.76	18:13:28.346

P26 85 Andrew KITE

LAP	LAP TIME		DIFF	MPH	TIME OF DAY
1 -	2:23.658		12.598	67.46	17:56:46.703
2 -	2:14.174		3.114	72.22	17:59:00.877
3 -	2:13.534		2.474	72.57	18:01:14.411
4 -	2:12.897		1.837	72.92	18:03:27.308
5 -	2:11.902		0.842	73.47	18:05:39.210
6 -	2:11.439	**(3)**	0.379	73.73	18:07:50.649
7 -	***2:11.060***	***(1)***		***73.94***	***18:10:01.709***
8 -	2:13.286		2.226	72.71	18:12:14.995
9 -	2:11.230	**(2)**	0.170	73.84	18:14:26.225

P27 93 Monica ISAAC

LAP	LAP TIME		DIFF	MPH	TIME OF DAY
1 -	2:24.323		11.853	67.14	17:56:47.368
2 -	2:14.170		1.700	72.23	17:59:01.538
3 -	2:13.929		1.459	72.36	18:01:15.467
4 -	2:12.552	**(2)**	0.082	73.11	18:03:28.019
5 -	2:13.487		1.017	72.60	18:05:41.506
6 -	2:16.335		3.865	71.08	18:07:57.841
7 -	2:13.844		1.374	72.40	18:10:11.685
8 -	2:13.010	**(3)**	0.540	72.86	18:12:24.695
9 -	***2:12.470***	***(1)***		***73.15***	***18:14:37.165***

P28 59 Danielle COOPER

LAP	LAP TIME		DIFF	MPH	TIME OF DAY
1 -	2:14.789		7.560	71.89	17:56:37.834
2 -	***2:07.229***	***(1)***		***76.17***	***17:58:45.063***
3 -	2:10.579	**(2)**	3.350	74.21	18:00:55.642
4 -	2:14.226		6.997	72.20	18:03:09.868
5 -	2:12.511		5.282	73.13	18:05:22.379
6 -	2:11.088	**(3)**	3.859	73.92	18:07:33.467
7 -	2:15.450		8.221	71.54	18:09:48.917
8 -	2:12.862		5.633	72.94	18:12:01.779

P29 86 Giles OLLEY

LAP	LAP TIME		DIFF	MPH	TIME OF DAY
1 -	2:09.091		8.181	75.07	17:56:32.136
2 -	***2:00.910***	***(1)***		***80.15***	***17:58:33.046***
3 -	2:01.684	**(3)**	0.774	79.64	18:00:34.730
4 -	2:01.445	**(2)**	0.535	79.79	18:02:36.175
5 -	2:09.378	**P**	8.468	74.90	18:04:45.553

Weather / Track : Cloudy / Dry

Oulton Park International
Circuit Length = 2.6920 miles
Start: 17:54 Flag 18:12 End: 18:14