BMCRC-MRO Championships 2014

Round 8
Snetterton 300

6th & 7th September 2014

Results Provided by Timing Solutions Ltd
www.tsl-timing.com

2-Stroke GP Series & BMZRC 250 MZ

Snetterton 300

6th & 7th September 2014

Results Provided by Timing Solutions Ltd
www.tsl-timing.com

BMCRC - MRO Championships 2014 - Rnd 8 @ Snetterton 300

2 Stroke GP Series

QUALIFYING - CLASSIFICATION

POS	NO	CL	PIC	NAME	ENTRY	TIME	ON	LAPS	GAP	DIFF	MPH
1	**30**	GP	1	**Dean STIMPSON**	Honda RS -	**2:10.837**	6	6			81.69
2	**57**	GP	2	**Ewan HAMILTON**	Yamaha 250 TZ -	**2:12.051**	5	6	**1.214**	1.214	80.93
3	**6**	GPF	1	**Matt BARBER**	Yamaha 250 TZR -	**2:13.187**	6	6	**2.350**	1.136	80.24
4	**42**	GP	3	**Peter THORNE**	Yamaha 250 TZ - Aspire Classic Restorations	**2:14.105**	3	6	**3.268**	0.918	79.69
5	**58**	GP	4	**Chris ROSE**	Yamaha 350 TZ - Lee Gourlay/Rose MOT Centre	**2:15.718**	6	6	**4.881**	1.613	78.75
6	**120**	GP	5	**Gordon DORSET**	Yamaha 250 TZ -	**2:15.919**	4	6	**5.082**	0.201	78.63
7	**123**	GPF	2	**Mark STEPHENSON**	Kawasaki 250 KR1S -	**2:17.249**	6	6	**6.412**	1.330	77.87
8	**35**	GPF	3	**Mark PARBURY**	Yamaha 250 TZR - Stan Stephens	**2:17.518**	4	4	**6.681**	0.269	77.72
9	**145**	GPF	4	**Peter MOORE**	Yamaha 250 TZR -	**2:17.990**	2	4	**7.153**	0.472	77.45
10	**199**	GPF	5	**Dave HAMPTON**	Tigcraft 350 -	**2:20.439**	4	4	**9.602**	2.449	76.10
11	**23**	GPF	6	**Sam LLEWELLYN**	Honda 125 RS - Mammoth M/sport	**2:24.364**	4	6	**13.527**	3.925	74.03
12	**44**	GP	6	**Stephen DUNN**	Honda 400 NSR -	**2:26.246**	5	5	**15.409**	1.882	73.08
13	**16**	GP	7	**Dan WALLING**	Honda 125 RS -	**2:28.327**	5	5	**17.490**	2.081	72.05
14	**41**	GPF	7	**Paul BOWLING**	Yamaha 250 3XV -	**2:28.610**	5	5	**17.773**	0.283	71.92
15	**12**	GP	8	**John HIORNS**	Yamaha 350 TZ -	**2:29.187**	3	5	**18.350**	0.577	71.64
16	**7**	GP	9	**Paul STREETS**	Suzuki 500 RG - Phil Lovett	**2:30.567**	3	3	**19.730**	1.380	70.98
17	**9**	GP	10	**Dave COOPER**	Yamaha 350 TZ -	**2:31.520**	3	5	**20.683**	0.953	70.53
18	**78**	GPF	8	**Virginia POWER**	Kawasaki 250 KR1S -	**2:34.622**	5	5	**23.785**	3.102	69.12

Weather / Track : Cloudy / Dry

These results are provisional until the conclusion of any judicial and technical matters.

Snetterton 300
Circuit Length = 2.9689 miles
Start: 10:41 Flag 10:53 End: 10:56

Clerk Of Course :		Timekeeper :

Results can be found at www.tsl-timing.com

Printed - 11:03 Saturday, 06 September 2014

TSL SPORTS TIMING
TIMING SOLUTIONS LTD

BMCRC - MRO Championships 2014 - Rnd 8 @ Snetterton 300

2 Stroke GP Series

QUALIFYING - LAP ANALYSIS

DIFF = Difference To Personal Best Lap

P1 30 Dean STIMPSON

LAP	LAP TIME		DIFF	MPH	TIME OF DAY
1 -	2:21.447		10.610	75.56	10:43:37.612
2 -	2:14.335		3.498	79.56	10:45:51.947
3 -	2:11.864	(3)	1.027	81.05	10:48:03.811
4 -	2:12.133		1.296	80.88	10:50:15.944
5 -	2:11.152	(2)	0.315	81.49	10:52:27.096
6 -	***2:10.837***	**(1)**		***81.69***	***10:54:37.933***

P2 57 Ewan HAMILTON

LAP	LAP TIME		DIFF	MPH	TIME OF DAY
1 -	2:19.200		7.149	76.78	10:43:30.558
2 -	2:13.227		1.176	80.22	10:45:43.785
3 -	2:12.694	(2)	0.643	80.54	10:47:56.479
4 -	2:12.867	(3)	0.816	80.44	10:50:09.346
5 -	***2:12.051***	**(1)**		***80.93***	***10:52:21.397***
6 -	2:13.244		1.193	80.21	10:54:34.641

P3 6 Matt BARBER

LAP	LAP TIME		DIFF	MPH	TIME OF DAY
1 -	2:32.978		19.791	69.86	10:43:58.147
2 -	2:21.849		8.662	75.34	10:46:19.996
3 -	2:17.877		4.690	77.51	10:48:37.873
4 -	2:15.020	(3)	1.833	79.15	10:50:52.893
5 -	2:13.578	(2)	0.391	80.01	10:53:06.471
6 -	***2:13.187***	**(1)**		***80.24***	***10:55:19.658***

P4 42 Peter THORNE

LAP	LAP TIME		DIFF	MPH	TIME OF DAY
1 -	2:23.209		9.104	74.63	10:43:36.636
2 -	2:15.789		1.684	78.71	10:45:52.425
3 -	***2:14.105***	**(1)**		***79.69***	***10:48:06.530***
4 -	2:14.240	(2)	0.135	79.61	10:50:20.770
5 -	2:16.646		2.541	78.21	10:52:37.416
6 -	2:14.505	(3)	0.400	79.46	10:54:51.921

P5 58 Chris ROSE

LAP	LAP TIME		DIFF	MPH	TIME OF DAY
1 -	2:26.973		11.255	72.72	10:43:47.979
2 -	2:16.755		1.037	78.15	10:46:04.734
3 -	2:15.845	(2)	0.127	78.67	10:48:20.579
4 -	2:17.142		1.424	77.93	10:50:37.721
5 -	2:16.183	(3)	0.465	78.48	10:52:53.904
6 -	***2:15.718***	**(1)**		***78.75***	***10:55:09.622***

P6 120 Gordon DORSET

LAP	LAP TIME		DIFF	MPH	TIME OF DAY
1 -	2:30.595		14.676	70.97	10:43:59.020
2 -	2:21.628		5.709	75.46	10:46:20.648
3 -	2:21.891		5.972	75.32	10:48:42.539
4 -	***2:15.919***	**(1)**		***78.63***	***10:50:58.458***
5 -	2:17.726	(3)	1.807	77.60	10:53:16.184
6 -	2:17.276	(2)	1.357	77.85	10:55:33.460

P7 123 Mark STEPHENSON

LAP	LAP TIME		DIFF	MPH	TIME OF DAY
1 -	2:29.866		12.617	71.31	10:43:45.847
2 -	2:18.174		0.925	77.35	10:46:04.021

DIFF = Difference To Personal Best Lap

3 -	2:18.080	(3)	0.831	77.40	10:48:22.101
4 -	2:18.557		1.308	77.13	10:50:40.658
5 -	2:17.385	(2)	0.136	77.79	10:52:58.043
6 -	***2:17.249***	**(1)**		***77.87***	***10:55:15.292***

P8 35 Mark PARBURY

LAP	LAP TIME		DIFF	MPH	TIME OF DAY
1 -	2:38.780		21.262	67.31	10:43:56.369
2 -	2:23.316	(3)	5.798	74.57	10:46:19.685
3 -	2:20.096	(2)	2.578	76.29	10:48:39.781
4 -	***2:17.518***	**(1)**		***77.72***	***10:50:57.299***

P9 145 Peter MOORE

LAP	LAP TIME		DIFF	MPH	TIME OF DAY
1 -	2:40.748		22.758	66.48	10:44:05.748
2 -	***2:17.990***	**(1)**		***77.45***	***10:46:23.738***
3 -	2:26.699	(3)	8.709	72.85	10:48:50.437
4 -	2:18.435	(2)	0.445	77.20	10:51:08.872

P10 199 Dave HAMPTON

LAP	LAP TIME		DIFF	MPH	TIME OF DAY
1 -	2:43.312		22.873	65.44	10:44:11.841
2 -	2:30.742	(3)	10.303	70.90	10:46:42.583
3 -	2:23.644	(2)	3.205	74.40	10:49:06.227
4 -	***2:20.439***	**(1)**		***76.10***	***10:51:26.666***

P11 23 Sam LLEWELLYN

LAP	LAP TIME		DIFF	MPH	TIME OF DAY
1 -	2:34.945		10.581	68.97	10:43:50.113
2 -	2:26.855		2.491	72.77	10:46:16.968
3 -	2:25.929		1.565	73.24	10:48:42.897
4 -	***2:24.364***	**(1)**		***74.03***	***10:51:07.261***
5 -	2:25.659	(3)	1.295	73.37	10:53:32.920
6 -	2:25.268	(2)	0.904	73.57	10:55:58.188

P12 44 Stephen DUNN

LAP	LAP TIME		DIFF	MPH	TIME OF DAY
1 -	2:43.931		17.685	65.19	10:44:13.557
2 -	2:30.830		4.584	70.86	10:46:44.387
3 -	2:29.393	(3)	3.147	71.54	10:49:13.780
4 -	2:26.539	(2)	0.293	72.93	10:51:40.319
5 -	***2:26.246***	**(1)**		***73.08***	***10:54:06.565***

P13 16 Dan WALLING

LAP	LAP TIME		DIFF	MPH	TIME OF DAY
1 -	2:45.405		17.078	64.61	10:44:11.313
2 -	2:32.595		4.268	70.04	10:46:43.908
3 -	2:29.111	(3)	0.784	71.67	10:49:13.019
4 -	2:28.721	(2)	0.394	71.86	10:51:41.740
5 -	***2:28.327***	**(1)**		***72.05***	***10:54:10.067***

P14 41 Paul BOWLING

LAP	LAP TIME		DIFF	MPH	TIME OF DAY
1 -	2:42.898		14.288	65.61	10:44:12.919
2 -	2:34.681		6.071	69.09	10:46:47.600
3 -	2:28.878	(2)	0.268	71.79	10:49:16.478
4 -	2:30.676	(3)	2.066	70.93	10:51:47.154
5 -	***2:28.610***	**(1)**		***71.92***	***10:54:15.764***

Weather / Track : Cloudy / Dry

Snetterton 300
Circuit Length = 2.9689 miles
Start: 10:41 Flag 10:53 End: 10:56

BMCRC - MRO Championships 2014 - Rnd 8 @ Snetterton 300

2 Stroke GP Series

QUALIFYING - LAP ANALYSIS

DIFF = Difference To Personal Best Lap

P15 12 John HIORNS

LAP	LAP TIME	DIFF	MPH	TIME OF DAY
1 -	2:52.336	23.149	62.01	10:44:25.054
2 -	2:32.667	3.480	70.00	10:46:57.721
3 -	***2:29.187*** **(1)**		***71.64***	***10:49:26.908***
4 -	2:30.201 **(2)**	1.014	71.15	10:51:57.109
5 -	2:32.559 **(3)**	3.372	70.05	10:54:29.668

P16 7 Paul STREETS

LAP	LAP TIME	DIFF	MPH	TIME OF DAY
1 -	2:51.411 **(3)**	20.844	62.35	10:45:10.342
2 -	2:35.792 **(2)**	5.225	68.60	10:47:46.134
3 -	***2:30.567*** **(1)**		***70.98***	***10:50:16.701***

P17 9 Dave COOPER

LAP	LAP TIME	DIFF	MPH	TIME OF DAY
1 -	2:48.434	16.914	63.45	10:44:22.897
2 -	2:33.650 **(3)**	2.130	69.56	10:46:56.547
3 -	***2:31.520*** **(1)**		***70.53***	***10:49:28.067***
4 -	2:33.909	2.389	69.44	10:52:01.976
5 -	2:31.652 **(2)**	0.132	70.47	10:54:33.628

P18 78 Virginia POWER

LAP	LAP TIME	DIFF	MPH	TIME OF DAY
1 -	2:48.344	13.722	63.48	10:44:09.809
2 -	2:39.152	4.530	67.15	10:46:48.961
3 -	2:36.475 **(3)**	1.853	68.30	10:49:25.436
4 -	2:35.885 **(2)**	1.263	68.56	10:52:01.321
5 -	***2:34.622*** **(1)**		***69.12***	***10:54:35.943***

Weather / Track : Cloudy / Dry

Snetterton 300
Circuit Length = 2.9689 miles
Start: 10:41 Flag 10:53 End: 10:56

FreshDrop
Delivering freshness to your door LTD

BMCRC - MRO Championships 2014 - Rnd 8 @ Snetterton 300

Freshdrop BMZRC 250 MZ

PRACTICE - CLASSIFICATION

POS	NO	NAME	ENTRY	TIME	ON	LAPS	GAP	DIFF	MPH
1	99	**Reece BALDWIN**	MZ - Burwin M/C's	**2:24.726**	4	6			73.85
2	95	**Chris ROGERS**	MZ - CB Racing	**2:24.769**	4	4	**0.043**	0.043	73.82
3	82	**Mark TAYLOR**	MZ - Tony Holmshaw	**2:25.048**	5	6	**0.322**	0.279	73.68
4	76	**Pete WOODALL**	MZ - Core Projects Ltd	**2:25.274**	4	6	**0.548**	0.226	73.57
5	36	**Joe BALDRY**	MZ - Chilton Motors	**2:29.949**	2	5	**5.223**	4.675	71.27
6	68	**Graham GARRIQUES**	MZ -	**2:31.587**	3	3	**6.861**	1.638	70.50
7	85	**Andrew WALES**	MZ - Illuminated Design	**2:31.958**	4	4	**7.232**	0.371	70.33
8	18	**Barry GREEN**	MZ - Loughton Self Drive Hire	**2:32.394**	5	5	**7.668**	0.436	70.13
9	8	**Pete MANNERING**	MZ -	**2:33.902**	3	5	**9.176**	1.508	69.44
10	22	**Simon FINCH**	MZ -	**2:35.516**	4	5	**10.790**	1.614	68.72
11	69	**Paul ROBSON**	MZ -	**2:37.537**	5	5	**12.811**	2.021	67.84
12	51	**Andy SMITH**	MZ -	**2:37.891**	5	5	**13.165**	0.354	67.69
13	45	**Charlotte MORTON**	MZ - HS Racing	**2:38.456**	1	5	**13.730**	0.565	67.45
14	38	**Chris PETTET**	MZ -	**2:40.651**	2	5	**15.925**	2.195	66.52
15	77	**Dan BURDETT**	MZ -	**2:40.970**	3	5	**16.244**	0.319	66.39
16	20	**Chris WATSON**	MZ -	**2:41.521**	3	5	**16.795**	0.551	66.17
17	91	**Keith TERRY**	MZ - 23 Tuning	**2:41.591**	4	5	**16.865**	0.070	66.14
18	94	**Russell PETERS**	MZ - MZ Experience	**2:42.389**	3	5	**17.663**	0.798	65.81
19	47	**Richard FAYERS**	MZ -	**2:43.201**	5	5	**18.475**	0.812	65.49
20	96	**Chris KENT**	MZ -	**2:45.013**	5	5	**20.287**	1.812	64.77
21	19	**Dave HIGGINS**	MZ -	**2:55.957**	5	5	**31.231**	10.944	60.74
22	39	**Patrick SMITH**	MZ -	**3:02.097**	2	4	**37.371**	6.140	58.69
23	29	**Tim GRIGGS**	MZ -	**3:03.122**	4	4	**38.396**	1.025	58.36
24	70	**Connor HALL**	MZ -	**3:07.274**	4	4	**42.548**	4.152	57.07
25	11	**Ian SLAUGHTER**	MZ -			0			

Snetterton 300
Circuit Length = 2.9689 miles
Start: 11:17 Flag 11:30 End: 11:32

Weather / Track : Cloudy / Dry

These results are provisional until the conclusion of any judicial and technical matters.

Clerk Of Course :		Timekeeper :

Results can be found at www.tsl-timing.com

Printed - 11:32 Saturday, 06 September 2014

BRITISH MOTOR CYCLE RACING CLUB
TSL SPORTS TIMING TIMING SOLUTIONS LTD
MRO

BMCRC - MRO Championships 2014 - Rnd 8 @ Snetterton 300

Freshdrop BMZRC 250 MZ

PRACTICE - LAP ANALYSIS

DIFF = Difference To Personal Best Lap

P1 99 Reece BALDWIN

LAP	LAP TIME		DIFF	MPH	TIME OF DAY
1 -	2:34.008		9.282	69.39	11:20:17.689
2 -	2:26.860		2.134	72.77	11:22:44.549
3 -	2:24.764	(2)	0.038	73.83	11:25:09.313
4 -	***2:24.726***	**(1)**		***73.85***	***11:27:34.039***
5 -	2:25.307	(3)	0.581	73.55	11:29:59.346
6 -	2:25.579		0.853	73.41	11:32:24.925

P2 95 Chris ROGERS

LAP	LAP TIME		DIFF	MPH	TIME OF DAY
1 -	2:36.429		11.660	68.32	11:20:17.548
2 -	2:26.874	(3)	2.105	72.77	11:22:44.422
3 -	2:24.784	(2)	0.015	73.82	11:25:09.206
4 -	***2:24.769***	**(1)**		***73.82***	***11:27:33.975***

P3 82 Mark TAYLOR

LAP	LAP TIME		DIFF	MPH	TIME OF DAY
1 -	2:29.682		4.634	71.40	11:20:16.100
2 -	2:26.183		1.135	73.11	11:22:42.283
3 -	2:25.538	(3)	0.490	73.43	11:25:07.821
4 -	2:25.725		0.677	73.34	11:27:33.546
5 -	***2:25.048***	**(1)**		***73.68***	***11:29:58.594***
6 -	2:25.307	(2)	0.259	73.55	11:32:23.901

P4 76 Pete WOODALL

LAP	LAP TIME		DIFF	MPH	TIME OF DAY
1 -	2:31.371		6.097	70.60	11:20:14.897
2 -	2:27.009		1.735	72.70	11:22:41.906
3 -	2:25.977		0.703	73.21	11:25:07.883
4 -	***2:25.274***	**(1)**		***73.57***	***11:27:33.157***
5 -	2:25.384	(2)	0.110	73.51	11:29:58.541
6 -	2:25.711	(3)	0.437	73.35	11:32:24.252

P5 36 Joe BALDRY

LAP	LAP TIME		DIFF	MPH	TIME OF DAY
1 -	2:35.614		5.665	68.68	11:20:19.513
2 -	***2:29.949***	**(1)**		***71.27***	***11:22:49.462***
3 -	2:30.552	(2)	0.603	70.99	11:25:20.014
4 -	2:31.725	(3)	1.776	70.44	11:27:51.739
5 -	2:32.381		2.432	70.14	11:30:24.120

P6 68 Graham GARRIQUES

LAP	LAP TIME		DIFF	MPH	TIME OF DAY
1 -	2:47.486	(3)	15.899	63.81	11:20:47.950
2 -	2:31.964	(2)	0.377	70.33	11:23:19.914
3 -	***2:31.587***	**(1)**		***70.50***	***11:25:51.501***

P7 85 Andrew WALES

LAP	LAP TIME		DIFF	MPH	TIME OF DAY
1 -	2:38.597		6.639	67.39	11:20:20.987
2 -	2:33.531	(3)	1.573	69.61	11:22:54.518
3 -	2:32.812	(2)	0.854	69.94	11:25:27.330
4 -	***2:31.958***	**(1)**		***70.33***	***11:27:59.288***

P8 18 Barry GREEN

LAP	LAP TIME		DIFF	MPH	TIME OF DAY
1 -	2:48.163		15.769	63.55	11:20:34.712
2 -	2:38.223	(3)	5.829	67.55	11:23:12.935
3 -	2:37.415	(2)	5.021	67.89	11:25:50.350
4 -	2:39.290		6.896	67.09	11:28:29.640
5 -	***2:32.394***	**(1)**		***70.13***	***11:31:02.034***

DIFF = Difference To Personal Best Lap

P9 8 Pete MANNERING

LAP	LAP TIME		DIFF	MPH	TIME OF DAY
1 -	2:44.831		10.929	64.84	11:20:39.956
2 -	2:34.186	(2)	0.284	69.31	11:23:14.142
3 -	***2:33.902***	**(1)**		***69.44***	***11:25:48.044***
4 -	2:34.418	(3)	0.516	69.21	11:28:22.462
5 -	2:37.184		3.282	67.99	11:30:59.646

P10 22 Simon FINCH

LAP	LAP TIME		DIFF	MPH	TIME OF DAY
1 -	2:53.215		17.699	61.70	11:20:44.946
2 -	2:39.859		4.343	66.85	11:23:24.805
3 -	2:36.796	(3)	1.280	68.16	11:26:01.601
4 -	***2:35.516***	**(1)**		***68.72***	***11:28:37.117***
5 -	2:36.513	(2)	0.997	68.28	11:31:13.630

P11 69 Paul ROBSON

LAP	LAP TIME		DIFF	MPH	TIME OF DAY
1 -	2:46.598		9.061	64.15	11:20:38.983
2 -	2:38.841	(3)	1.304	67.28	11:23:17.824
3 -	2:39.174		1.637	67.14	11:25:56.998
4 -	2:38.148	(2)	0.611	67.58	11:28:35.146
5 -	***2:37.537***	**(1)**		***67.84***	***11:31:12.683***

P12 51 Andy SMITH

LAP	LAP TIME		DIFF	MPH	TIME OF DAY
1 -	2:41.120		3.229	66.33	11:20:27.422
2 -	2:42.503		4.612	65.77	11:23:09.925
3 -	2:40.535	(3)	2.644	66.57	11:25:50.460
4 -	2:40.006	(2)	2.115	66.79	11:28:30.466
5 -	***2:37.891***	**(1)**		***67.69***	***11:31:08.357***

P13 45 Charlotte MORTON

LAP	LAP TIME		DIFF	MPH	TIME OF DAY
1 -	***2:38.456***	**(1)**		***67.45***	***11:20:22.244***
2 -	2:38.575	(2)	0.119	67.40	11:23:00.819
3 -	2:39.535		1.079	66.99	11:25:40.354
4 -	2:40.311		1.855	66.67	11:28:20.665
5 -	2:39.435	(3)	0.979	67.03	11:31:00.100

P14 38 Chris PETTET

LAP	LAP TIME		DIFF	MPH	TIME OF DAY
1 -	2:46.999		6.348	64.00	11:20:44.698
2 -	***2:40.651***	**(1)**		***66.52***	***11:23:25.349***
3 -	2:42.952	(2)	2.301	65.59	11:26:08.301
4 -	2:46.249		5.598	64.28	11:28:54.550
5 -	2:43.874	(3)	3.223	65.22	11:31:38.424

P15 77 Dan BURDETT

LAP	LAP TIME		DIFF	MPH	TIME OF DAY
1 -	2:48.913		7.943	63.27	11:20:37.232
2 -	2:42.113	(2)	1.143	65.92	11:23:19.345

Weather / Track : Cloudy / Dry

Snetterton 300
Circuit Length = 2.9689 miles
Start: 11:17 Flag 11:30 End: 11:32

BMCRC - MRO Championships 2014 - Rnd 8 @ Snetterton 300

Freshdrop BMZRC 250 MZ

PRACTICE - LAP ANALYSIS

DIFF = Difference To Personal Best Lap

3 -	***2:40.970*** **(1)**			***66.39***	***11:26:00.315***
4 -	2:43.493 **(3)**		2.523	65.37	11:28:43.808
5 -	2:44.268		3.298	65.06	11:31:28.076

P16 20 Chris WATSON

LAP	LAP TIME		DIFF	MPH	TIME OF DAY
1 -	2:56.795		15.274	60.45	11:20:49.800
2 -	2:45.120	**(3)**	3.599	64.72	11:23:34.920
3 -	***2:41.521***	**(1)**		***66.17***	***11:26:16.441***
4 -	2:46.785		5.264	64.08	11:29:03.226
5 -	2:41.625	**(2)**	0.104	66.12	11:31:44.851

P17 91 Keith TERRY

LAP	LAP TIME		DIFF	MPH	TIME OF DAY
1 -	2:44.193		2.602	65.09	11:20:28.383
2 -	2:41.893	**(2)**	0.302	66.01	11:23:10.276
3 -	2:42.323		0.732	65.84	11:25:52.599
4 -	***2:41.591***	**(1)**		***66.14***	***11:28:34.190***
5 -	2:42.133	**(3)**	0.542	65.92	11:31:16.323

P18 94 Russell PETERS

LAP	LAP TIME		DIFF	MPH	TIME OF DAY
1 -	2:56.102		13.713	60.69	11:20:49.928
2 -	2:44.769	**(3)**	2.380	64.86	11:23:34.697
3 -	***2:42.389***	**(1)**		***65.81***	***11:26:17.086***
4 -	2:45.229		2.840	64.68	11:29:02.315
5 -	2:42.426	**(2)**	0.037	65.80	11:31:44.741

P19 47 Richard FAYERS

LAP	LAP TIME		DIFF	MPH	TIME OF DAY
1 -	2:52.461		9.260	61.97	11:20:43.891
2 -	2:45.815	**(3)**	2.614	64.45	11:23:29.706
3 -	2:46.930		3.729	64.02	11:26:16.636
4 -	2:44.271	**(2)**	1.070	65.06	11:29:00.907
5 -	***2:43.201***	**(1)**		***65.49***	***11:31:44.108***

P20 96 Chris KENT

LAP	LAP TIME		DIFF	MPH	TIME OF DAY
1 -	2:51.057		6.044	62.48	11:20:40.129
2 -	2:45.086	**(3)**	0.073	64.74	11:23:25.215
3 -	2:45.018	**(2)**	0.005	64.76	11:26:10.233
4 -	2:46.654		1.641	64.13	11:28:56.887
5 -	***2:45.013***	**(1)**		***64.77***	***11:31:41.900***

P21 19 Dave HIGGINS

LAP	LAP TIME		DIFF	MPH	TIME OF DAY
1 -	3:01.425		5.468	58.91	11:20:49.449
2 -	2:58.371	**(2)**	2.414	59.92	11:23:47.820
3 -	2:59.582		3.625	59.51	11:26:47.402
4 -	2:58.931	**(3)**	2.974	59.73	11:29:46.333
5 -	***2:55.957***	**(1)**		***60.74***	***11:32:42.290***

P22 39 Patrick SMITH

LAP	LAP TIME		DIFF	MPH	TIME OF DAY
1 -	3:09.441		7.344	56.41	11:21:07.530
2 -	***3:02.097***	**(1)**		***58.69***	***11:24:09.627***
3 -	3:03.369	**(3)**	1.272	58.28	11:27:12.996
4 -	3:02.610	**(2)**	0.513	58.52	11:30:15.606

DIFF = Difference To Personal Best Lap

P23 29 Tim GRIGGS

LAP	LAP TIME		DIFF	MPH	TIME OF DAY
1 -	3:11.600		8.478	55.78	11:21:03.862
2 -	3:04.835	**(3)**	1.713	57.82	11:24:08.697
3 -	3:03.538	**(2)**	0.416	58.23	11:27:12.235
4 -	***3:03.122***	**(1)**		***58.36***	***11:30:15.357***

P24 70 Connor HALL

LAP	LAP TIME		DIFF	MPH	TIME OF DAY
1 -	3:21.122		13.848	53.14	11:21:19.551
2 -	3:19.270	**(3)**	11.996	53.63	11:24:38.821
3 -	3:10.169	**(2)**	2.895	56.20	11:27:48.990
4 -	***3:07.274***	**(1)**		***57.07***	***11:30:56.264***

Weather / Track : Cloudy / Dry

Snetterton 300
Circuit Length = 2.9689 miles
Start: 11:17 Flag 11:30 End: 11:32

BMCRC - MRO Championships 2014 - Rnd 8 @ Snetterton 300

2 Stroke GP Series

RACE 9 - CLASSIFICATION

POS	NO	CL	PIC	NAME	ENTRY	LAPS	TIME	GAP	DIFF	MPH	BEST	ON
1	**30**	GP	1	Dean STIMPSON	Honda RS -	**3**	6:40.942			79.97	**2:11.371**	3
2	**6**	GPF	1	Matt BARBER	Yamaha 250 TZR -	**3**	6:42.027	**1.085**	1.085	79.75	**2:10.906**	3
3	**57**	GP	2	Ewan HAMILTON	Yamaha 250 TZ -	**3**	6:42.099	**1.157**	0.072	79.74	**2:11.443**	3
4	**120**	GP	3	Gordon DORSET	Yamaha 250 TZ -	**3**	6:44.185	**3.243**	2.086	79.33	**2:10.492**	2
5	**199**	GPF	2	Dave HAMPTON	Tigcraft 350 -	**3**	6:53.180	**12.238**	8.995	77.60	**2:14.959**	3
6	**42**	GP	4	Peter THORNE	Yamaha 250 TZ - Aspire Classic Restorations	**3**	6:55.156	**14.214**	1.976	77.23	**2:15.763**	2
7	**123**	GPF	3	Mark STEPHENSON	Kawasaki 250 KR1S -	**3**	6:55.875	**14.933**	0.719	77.10	**2:16.281**	2
8	**58**	GP	5	Chris ROSE	Yamaha 350 TZ - Lee Gourlay/Rose MOT Centre	**3**	6:58.738	**17.796**	2.863	76.57	**2:16.548**	3
9	**44**	GP	6	Stephen DUNN	Honda 400 NSR -	**3**	7:15.981	**35.039**	17.243	73.54	**2:22.165**	3
10	**35**	GPF	4	Mark PARBURY	Yamaha 250 TZR - Stan Stephens	**3**	7:20.962	**40.020**	4.981	72.71	**2:23.124**	3
11	**7**	GP	7	Paul STREETS	Suzuki 500 RG - Phil Lovett	**3**	7:24.013	**43.071**	3.051	72.21	**2:23.500**	3
12	**12**	GP	8	John HIORNS	Yamaha 350 TZ -	**3**	7:24.226	**43.284**	0.213	72.17	**2:24.313**	2
13	**41**	GPF	5	Paul BOWLING	Yamaha 250 3XV -	**3**	7:27.640	**46.698**	3.414	71.62	**2:25.743**	2
14	**23**	GPF	6	Sam LLEWELLYN	Honda 125 RS - Mammoth M/sport	**3**	7:28.868	**47.926**	1.228	71.43	**2:23.783**	3
15	**78**	GPF	7	Virginia POWER	Kawasaki 250 KR1S -	**3**	7:44.605	**1:03.663**	15.737	69.01	**2:31.218**	3
					NOT CLASSIFIED							
DNF	**145**	GPF		Peter MOORE	Yamaha 250 TZR -	**1**	2:22.810	**2 Laps**	2 Laps	74.84	**2:22.810**	1
DNF	**16**	GP		Dan WALLING	Honda 125 RS -	**0**						
DNF	**9**	GP		Dave COOPER	Yamaha 350 TZ -	**0**						
					FASTEST LAP							
	120	GP		Gordon DORSET	Yamaha 250 TZ -	**2**	2:10.492		81.90 mph		131.81 kph	
	6	GPF		Matt BARBER	Yamaha 250 TZR -	**3**	2:10.906		81.64 mph		131.39 kph	

Race stopped

Weather / Track : Cloudy / Dry

These results are provisional until the conclusion of any judicial and technical matters.

Snetterton 300
Circuit Length = 2.9689 miles
Start: 15:29 Flag 15:36 End: 15:42

Clerk Of Course :		Timekeeper :

Results can be found at www.tsl-timing.com

Printed - 15:46 Saturday, 06 September 2014

TSL SPORTS TIMING
TIMING SOLUTIONS LTD

FreshDrop
Delivering freshness to your door LTD

BMCRC - MRO Championships 2014 - Rnd 8 @ Snetterton 300

Freshdrop BMZRC 250 MZ

RACE 9 - CLASSIFICATION

POS	NO	CL	PIC	NAME	ENTRY	LAPS	TIME	GAP	DIFF	MPH	BEST	ON
1	**76**		1	Pete WOODALL	MZ - Core Projects Ltd	**3**	8:10.548			65.36	**2:24.125**	3
2	**99**		2	Reece BALDWIN	MZ - Burwin M/C's	**3**	8:15.389	**4.841**	4.841	64.72	**2:26.099**	3
3	**68**		3	Graham GARRIQUES	MZ -	**3**	8:18.299	**7.751**	2.910	64.34	**2:26.896**	2
4	**95**		4	Chris ROGERS	MZ - CB Racing	**3**	8:19.477	**8.929**	1.178	64.19	**2:25.049**	3
5	**8**		5	Pete MANNERING	MZ -	**3**	8:26.059	**15.511**	6.582	63.36	**2:29.548**	2
6	**36**		6	Joe BALDRY	MZ - Chilton Motors	**3**	8:27.499	**16.951**	1.440	63.18	**2:30.073**	3
7	**85**		7	Andrew WALES	MZ - Illuminated Design	**3**	8:29.352	**18.804**	1.853	62.95	**2:30.186**	2
8	**18**		8	Barry GREEN	MZ - Loughton Self Drive Hire	**3**	8:39.132	**28.584**	9.780	61.76	**2:31.157**	3
9	**22**		9	Simon FINCH	MZ -	**3**	8:44.211	**33.663**	5.079	61.16	**2:34.777**	2
10	**51**		10	Andy SMITH	MZ -	**3**	8:49.730	**39.182**	5.519	60.52	**2:37.167**	2
11	**45**		11	Charlotte MORTON	MZ - HS Racing	**3**	8:51.938	**41.390**	2.208	60.27	**2:37.108**	3
12	**38**		12	Chris PETTET	MZ -	**3**	8:54.231	**43.683**	2.293	60.01	**2:37.367**	2
13	**96**		13	Chris KENT	MZ -	**3**	9:00.103	**49.555**	5.872	59.36	**2:39.552**	2
14	**91**		14	Keith TERRY	MZ - 23 Tuning	**3**	9:00.693	**50.145**	0.590	59.30	**2:40.204**	2
15	**39**		15	Patrick SMITH	MZ -	**3**	9:01.322	**50.774**	0.629	59.23	**2:39.855**	2
16	**94**		16	Russell PETERS	MZ - MZ Experience	**3**	9:04.489	**53.941**	3.167	58.88	**2:40.044**	3
17	**47**		17	Richard FAYERS	MZ -	**3**	9:07.490	**56.942**	3.001	58.56	**2:40.613**	2
18	**19**		18	Dave HIGGINS	MZ -	**2**	6:55.818	**1 Lap**	1 Lap	51.40	**3:01.324**	2
19	**29**		19	Tim GRIGGS	MZ -	**2**	6:57.346	**1 Lap**	1.528	51.21	**2:58.187**	2
					NOT CLASSIFIED							
DNF	**11**			Ian SLAUGHTER	MZ -	**3**	8:27.053	**16.505**	0.000	63.23	**2:28.865**	2
DNF	**20**			Chris WATSON	MZ -	**2**	6:18.999	**1 Lap**	1 Lap	56.40	**2:39.181**	2
DNF	**69**			Paul ROBSON	MZ -	**0**						
					FASTEST LAP							
	76			Pete WOODALL	MZ - Core Projects Ltd	**3**	2:24.125		74.15 mph		119.34 kph	

Race stopped

Weather / Track : Cloudy / Dry

These results are provisional until the conclusion of any judicial and technical matters.

Snetterton 300
Circuit Length = 2.9689 miles
Start: 15:29 Flag 15:36 End: 15:42

Clerk Of Course :		Timekeeper :

Results can be found at www.tsl-timing.com

Printed - 15:48 Saturday, 06 September 2014

BRITISH MOTOR CYCLE RACING CLUB
TSL SPORTS TIMING TIMING SOLUTIONS LTD
MRO

BMCRC - MRO Championships 2014 - Rnd 8 @ Snetterton 300

2 Stroke GP Series & Freshdrop BMZRC 250 MZ

RACE 9 - LAP CHART

LAP 1	@ 15:31:54.270	
NO	BEHIND	LAP TIME
30		2:18.070
57	1.065	2:19.135
6	2.035	2:20.105
120	3.395	2:21.465
42	3.688	2:21.758
123	4.359	2:22.429
145	4.740	2:22.810
199	5.025	2:23.095
58	7.221	2:25.291
23	11.630	2:29.700
44	12.706	2:30.776
12	14.288	2:32.358
35	14.999	2:33.069
41	15.793	2:33.863
7	16.638	2:34.708
78	23.096	2:41.166
76	1:03.551	3:21.621
99	1:04.885	3:22.955
68	1:05.697	3:23.767
8	1:08.844	3:26.914
36	1:08.889	3:26.959
95	1:10.414	3:28.484
11	1:10.780	3:28.850
85	1:10.849	3:28.919
51	1:16.109	3:34.179
22	1:16.331	3:34.401
18	1:18.622	3:36.692
45	1:18.995	3:37.065
91	1:21.147	3:39.217
38	1:21.245	3:39.315
20	1:21.748	3:39.818
96	1:22.737	3:40.807
39	1:23.148	3:41.218
47	1:24.425	3:42.495
94	1:26.056	3:44.126
19	1:36.424	3:54.494
29	1:41.089	3:59.159

LAP 2	@ 15:34:05.771	
NO	BEHIND	LAP TIME
30		2:11.501
57	1.085	2:11.521
6	1.550	2:11.016
120	2.386	2:10.492
42	7.950	2:15.763
199	8.650	2:15.126
123	9.139	2:16.281
58	12.619	2:16.899
44	24.245	2:23.040
12	27.100	2:24.313
35	28.267	2:24.769
41	30.035	2:25.743
7	30.942	2:25.805
23	35.514	2:35.385
78	43.816	2:32.221
76	1:16.852	2:24.802
99	1:19.719	2:26.335
68	1:21.092	2:26.896
95	1:24.857	2:25.944
8	1:26.891	2:29.548
36	1:27.855	2:30.467
11	1:28.144	2:28.865
85	1:29.534	2:30.186
18	1:38.404	2:31.283
22	1:39.607	2:34.777
51	1:41.775	2:37.167
45	1:45.259	2:37.765
38	1:47.111	2:37.367
20	1:49.428	2:39.181
91	1:49.850	2:40.204
96	1:50.788	2:39.552
39	1:51.502	2:39.855
47	1:53.537	2:40.613
94	1:54.874	2:40.319

LAP 3	@ 15:36:17.142	
NO	BEHIND	LAP TIME
30		2:11.371
6	1.085	2:10.906
57	1.157	2:11.443
120	3.243	2:12.228
199	12.238	2:14.959
42	14.214	2:17.635
19	1 Lap	3:01.324
123	14.933	2:17.165
29	1 Lap	2:58.187
58	17.796	2:16.548
44	35.039	2:22.165
35	40.020	2:23.124
7	43.071	2:23.500
12	43.284	2:27.555
41	46.698	2:28.034
23	47.926	2:23.783
78	1:03.663	2:31.218
76	1:29.606	2:24.125
99	1:34.447	2:26.099
68	1:37.357	2:27.636
95	1:38.535	2:25.049
8	1:45.117	2:29.597
11	1:46.111	2:29.338
36	1:46.557	2:30.073
85	1:48.410	2:30.247
18	1:58.190	2:31.157
22	2:03.269	2:35.033
51	2:08.788	2:38.384
45	2:10.996	2:37.108
38	2:13.289	2:37.549
96	2:19.161	2:39.744
91	2:19.751	2:41.272
39	2:20.380	2:40.249
94	2:23.547	2:40.044
47	2:26.548	2:44.382

Weather / Track : Cloudy / Dry

Snetterton 300
Circuit Length = 2.9689 miles
Start: 15:29 Flag 15:36 End: 15:42

Results can be found at www.tsl-timing.com

Printed - 15:49 Saturday, 06 September 2014

BMCRC - MRO Championships 2014 - Rnd 8 @ Snetterton 300

2 Stroke GP Series & Freshdrop BMZRC 250 MZ

RACE 9 - LAP ANALYSIS

DIFF = Difference To Personal Best Lap

P1 30 Dean STIMPSON

LAP	LAP TIME		DIFF	MPH	TIME OF DAY
1 -	2:18.070	(3)	6.699	77.41	15:31:54.270
2 -	2:11.501	(2)	0.130	81.27	15:34:05.771
3 -	***2:11.371***	**(1)**		***81.35***	***15:36:17.142***

P2 6 Matt BARBER

LAP	LAP TIME		DIFF	MPH	TIME OF DAY
1 -	2:20.105	(3)	9.199	76.28	15:31:56.305
2 -	2:11.016	(2)	0.110	81.57	15:34:07.321
3 -	***2:10.906***	**(1)**		***81.64***	***15:36:18.227***

P3 57 Ewan HAMILTON

LAP	LAP TIME		DIFF	MPH	TIME OF DAY
1 -	2:19.135	(3)	7.692	76.81	15:31:55.335
2 -	2:11.521	(2)	0.078	81.26	15:34:06.856
3 -	***2:11.443***	**(1)**		***81.31***	***15:36:18.299***

P4 120 Gordon DORSET

LAP	LAP TIME		DIFF	MPH	TIME OF DAY
1 -	2:21.465	(3)	10.973	75.55	15:31:57.665
2 -	***2:10.492***	**(1)**		***81.90***	***15:34:08.157***
3 -	2:12.228	(2)	1.736	80.83	15:36:20.385

P5 199 Dave HAMPTON

LAP	LAP TIME		DIFF	MPH	TIME OF DAY
1 -	2:23.095	(3)	8.136	74.69	15:31:59.295
2 -	2:15.126	(2)	0.167	79.09	15:34:14.421
3 -	***2:14.959***	**(1)**		***79.19***	***15:36:29.380***

P6 42 Peter THORNE

LAP	LAP TIME		DIFF	MPH	TIME OF DAY
1 -	2:21.758	(3)	5.995	75.39	15:31:57.958
2 -	***2:15.763***	**(1)**		***78.72***	***15:34:13.721***
3 -	2:17.635	(2)	1.872	77.65	15:36:31.356

P7 123 Mark STEPHENSON

LAP	LAP TIME		DIFF	MPH	TIME OF DAY
1 -	2:22.429	(3)	6.148	75.04	15:31:58.629
2 -	***2:16.281***	**(1)**		***78.42***	***15:34:14.910***
3 -	2:17.165	(2)	0.884	77.92	15:36:32.075

P8 58 Chris ROSE

LAP	LAP TIME		DIFF	MPH	TIME OF DAY
1 -	2:25.291	(3)	8.743	73.56	15:32:01.491
2 -	2:16.899	(2)	0.351	78.07	15:34:18.390
3 -	***2:16.548***	**(1)**		***78.27***	***15:36:34.938***

P9 44 Stephen DUNN

LAP	LAP TIME		DIFF	MPH	TIME OF DAY
1 -	2:30.776	(3)	8.611	70.88	15:32:06.976
2 -	2:23.040	(2)	0.875	74.72	15:34:30.016
3 -	***2:22.165***	**(1)**		***75.18***	***15:36:52.181***

DIFF = Difference To Personal Best Lap

P10 35 Mark PARBURY

LAP	LAP TIME		DIFF	MPH	TIME OF DAY
1 -	2:33.069	(3)	9.945	69.82	15:32:09.269
2 -	2:24.769	(2)	1.645	73.82	15:34:34.038
3 -	***2:23.124***	**(1)**		***74.67***	***15:36:57.162***

P11 7 Paul STREETS

LAP	LAP TIME		DIFF	MPH	TIME OF DAY
1 -	2:34.708	(3)	11.208	69.08	15:32:10.908
2 -	2:25.805	(2)	2.305	73.30	15:34:36.713
3 -	***2:23.500***	**(1)**		***74.48***	***15:37:00.213***

P12 12 John HIORNS

LAP	LAP TIME		DIFF	MPH	TIME OF DAY
1 -	2:32.358	(3)	8.045	70.15	15:32:08.558
2 -	***2:24.313***	**(1)**		***74.06***	***15:34:32.871***
3 -	2:27.555	(2)	3.242	72.43	15:37:00.426

P13 41 Paul BOWLING

LAP	LAP TIME		DIFF	MPH	TIME OF DAY
1 -	2:33.863	(3)	8.120	69.46	15:32:10.063
2 -	***2:25.743***	**(1)**		***73.33***	***15:34:35.806***
3 -	2:28.034	(2)	2.291	72.20	15:37:03.840

P14 23 Sam LLEWELLYN

LAP	LAP TIME		DIFF	MPH	TIME OF DAY
1 -	2:29.700	(2)	5.917	71.39	15:32:05.900
2 -	2:35.385	(3)	11.602	68.78	15:34:41.285
3 -	***2:23.783***	**(1)**		***74.33***	***15:37:05.068***

P15 78 Virginia POWER

LAP	LAP TIME		DIFF	MPH	TIME OF DAY
1 -	2:41.166	(3)	9.948	66.31	15:32:17.366
2 -	2:32.221	(2)	1.003	70.21	15:34:49.587
3 -	***2:31.218***	**(1)**		***70.67***	***15:37:20.805***

P16 76 Pete WOODALL

LAP	LAP TIME		DIFF	MPH	TIME OF DAY
1 -	3:21.621	(3)	57.496	53.01	15:32:57.821
2 -	2:24.802	(2)	0.677	73.81	15:35:22.623
3 -	***2:24.125***	**(1)**		***74.15***	***15:37:46.748***

P17 99 Reece BALDWIN

LAP	LAP TIME		DIFF	MPH	TIME OF DAY
1 -	3:22.955	(3)	56.856	52.66	15:32:59.155
2 -	2:26.335	(2)	0.236	73.03	15:35:25.490
3 -	***2:26.099***	**(1)**		***73.15***	***15:37:51.589***

P18 68 Graham GARRIQUES

LAP	LAP TIME		DIFF	MPH	TIME OF DAY
1 -	3:23.767	(3)	56.871	52.45	15:32:59.967
2 -	***2:26.896***	**(1)**		***72.75***	***15:35:26.863***
3 -	2:27.636	(2)	0.740	72.39	15:37:54.499

Weather / Track : Cloudy / Dry

Snetterton 300
Circuit Length = 2.9689 miles
Start: 15:29 Flag 15:36 End: 15:42

BMCRC - MRO Championships 2014 - Rnd 8 @ Snetterton 300

2 Stroke GP Series & Freshdrop BMZRC 250 MZ

RACE 9 - LAP ANALYSIS

DIFF = Difference To Personal Best Lap

P19 95 Chris ROGERS

LAP	LAP TIME		DIFF	MPH	TIME OF DAY
1 -	3:28.484	(3)	1:03.435	51.26	15:33:04.684
2 -	2:25.944	(2)	0.895	73.23	15:35:30.628
3 -	***2:25.049***	**(1)**		***73.68***	***15:37:55.677***

P20 8 Pete MANNERING

LAP	LAP TIME		DIFF	MPH	TIME OF DAY
1 -	3:26.914	(3)	57.366	51.65	15:33:03.114
2 -	***2:29.548***	**(1)**		***71.46***	***15:35:32.662***
3 -	2:29.597	(2)	0.049	71.44	15:38:02.259

P21 36 Joe BALDRY

LAP	LAP TIME		DIFF	MPH	TIME OF DAY
1 -	3:26.959	(3)	56.886	51.64	15:33:03.159
2 -	2:30.467	(2)	0.394	71.03	15:35:33.626
3 -	***2:30.073***	**(1)**		***71.21***	***15:38:03.699***

P22 85 Andrew WALES

LAP	LAP TIME		DIFF	MPH	TIME OF DAY
1 -	3:28.919	(3)	58.733	51.15	15:33:05.119
2 -	***2:30.186***	**(1)**		***71.16***	***15:35:35.305***
3 -	2:30.247	(2)	0.061	71.13	15:38:05.552

P23 18 Barry GREEN

LAP	LAP TIME		DIFF	MPH	TIME OF DAY
1 -	3:36.692	(3)	1:05.535	49.32	15:33:12.892
2 -	2:31.283	(2)	0.126	70.64	15:35:44.175
3 -	***2:31.157***	**(1)**		***70.70***	***15:38:15.332***

P24 22 Simon FINCH

LAP	LAP TIME		DIFF	MPH	TIME OF DAY
1 -	3:34.401	(3)	59.624	49.85	15:33:10.601
2 -	***2:34.777***	**(1)**		***69.05***	***15:35:45.378***
3 -	2:35.033	(2)	0.256	68.94	15:38:20.411

P25 51 Andy SMITH

LAP	LAP TIME		DIFF	MPH	TIME OF DAY
1 -	3:34.179	(3)	57.012	49.90	15:33:10.379
2 -	***2:37.167***	**(1)**		***68.00***	***15:35:47.546***
3 -	2:38.384	(2)	1.217	67.48	15:38:25.930

P26 45 Charlotte MORTON

LAP	LAP TIME		DIFF	MPH	TIME OF DAY
1 -	3:37.065	(3)	59.957	49.23	15:33:13.265
2 -	2:37.765	(2)	0.657	67.74	15:35:51.030
3 -	***2:37.108***	**(1)**		***68.03***	***15:38:28.138***

P27 38 Chris PETTET

LAP	LAP TIME		DIFF	MPH	TIME OF DAY
1 -	3:39.315	(3)	1:01.948	48.73	15:33:15.515
2 -	***2:37.367***	**(1)**		***67.91***	***15:35:52.882***
3 -	2:37.549	(2)	0.182	67.83	15:38:30.431

DIFF = Difference To Personal Best Lap

P28 96 Chris KENT

LAP	LAP TIME		DIFF	MPH	TIME OF DAY
1 -	3:40.807	(3)	1:01.255	48.40	15:33:17.007
2 -	***2:39.552***	**(1)**		***66.98***	***15:35:56.559***
3 -	2:39.744	(2)	0.192	66.90	15:38:36.303

P29 91 Keith TERRY

LAP	LAP TIME		DIFF	MPH	TIME OF DAY
1 -	3:39.217	(3)	59.013	48.75	15:33:15.417
2 -	***2:40.204***	**(1)**		***66.71***	***15:35:55.621***
3 -	2:41.272	(2)	1.068	66.27	15:38:36.893

P30 39 Patrick SMITH

LAP	LAP TIME		DIFF	MPH	TIME OF DAY
1 -	3:41.218	(3)	1:01.363	48.31	15:33:17.418
2 -	***2:39.855***	**(1)**		***66.86***	***15:35:57.273***
3 -	2:40.249	(2)	0.394	66.69	15:38:37.522

P31 94 Russell PETERS

LAP	LAP TIME		DIFF	MPH	TIME OF DAY
1 -	3:44.126	(3)	1:04.082	47.68	15:33:20.326
2 -	2:40.319	(2)	0.275	66.66	15:36:00.645
3 -	***2:40.044***	**(1)**		***66.78***	***15:38:40.689***

P32 47 Richard FAYERS

LAP	LAP TIME		DIFF	MPH	TIME OF DAY
1 -	3:42.495	(3)	1:01.882	48.03	15:33:18.695
2 -	***2:40.613***	**(1)**		***66.54***	***15:35:59.308***
3 -	2:44.382	(2)	3.769	65.01	15:38:43.690

P33 19 Dave HIGGINS

LAP	LAP TIME		DIFF	MPH	TIME OF DAY
1 -	3:54.494	(2)	53.170	45.57	15:33:30.694
2 -	***3:01.324***	**(1)**		***58.94***	***15:36:32.018***

P34 29 Tim GRIGGS

LAP	LAP TIME		DIFF	MPH	TIME OF DAY
1 -	3:59.159	(2)	1:00.972	44.69	15:33:35.359
2 -	***2:58.187***	**(1)**		***59.98***	***15:36:33.546***

P35 11 Ian SLAUGHTER

LAP	LAP TIME		DIFF	MPH	TIME OF DAY
1 -	3:28.850	(3)	59.985	51.17	15:33:05.050
2 -	***2:28.865***	**(1)**		***71.79***	***15:35:33.915***
3 -	2:29.338	(2)	0.473	71.56	15:38:03.253

P36 20 Chris WATSON

LAP	LAP TIME		DIFF	MPH	TIME OF DAY
1 -	3:39.818	(2)	1:00.637	48.62	15:33:16.018
2 -	***2:39.181***	**(1)**		***67.14***	***15:35:55.199***

P37 145 Peter MOORE

LAP	LAP TIME		DIFF	MPH	TIME OF DAY
1 -	***2:22.810***	**(1)**		***74.84***	***15:31:59.010***

Weather / Track : Cloudy / Dry

Snetterton 300
Circuit Length = 2.9689 miles
Start: 15:29 Flag 15:36 End: 15:42

BMCRC - MRO Championships 2014 - Rnd 8 @ Snetterton 300

2 Stroke GP Series & Freshdrop BMZRC 250 MZ

RACE 18 - GRID



Snetterton 300
Circuit Length = 2.9689 miles

These results are provisional until the conclusion of any judicial and technical matters.

Clerk Of Course :		Timekeeper :

Results can be found at www.tsl-timing.com

Printed - 15:52 Saturday, 06 September 2014

TSL SPORTS TIMING
TIMING SOLUTIONS LTD

BMCRC - MRO Championships 2014 - Rnd 8 @ Snetterton 300

2 Stroke GP Series

RACE 18 - CLASSIFICATION

POS	NO	CL	PIC	NAME	ENTRY	LAPS	TIME	GAP	DIFF	MPH	BEST	ON
1	**6**	GP	1	Matt BARBER	Yamaha 250 -	**5**	11:05.490			80.30	**2:09.984**	5
2	**199**	GPF	1	Dave HAMPTON	Tigcraft 350 -	**5**	11:06.164	**0.674**	0.674	80.22	**2:10.540**	2
3	**30**	GPF	2	Dean STIMPSON	Honda RS -	**5**	11:07.565	**2.075**	1.401	80.05	**2:11.439**	4
4	**120**	GP	2	Gordon DORSET	Yamaha 250 TZ -	**5**	11:09.319	**3.829**	1.754	79.84	**2:11.565**	5
5	**57**	GP	3	Ewan HAMILTON	Yamaha 250 TZ -	**5**	11:10.202	**4.712**	0.883	79.73	**2:12.331**	3
6	**42**	GP	4	Peter THORNE	Yamaha 250 TZ - Aspire Classic Restorations	**5**	11:27.530	**22.040**	17.328	77.72	**2:15.088**	2
7	**123**	GPF	3	Mark STEPHENSON	Kawasaki 250 KR1S -	**5**	11:29.451	**23.961**	1.921	77.51	**2:16.408**	2
8	**7**	GP	5	Paul STREETS	Suzuki 500 RG - Phil Lovett	**5**	12:05.068	**59.578**	35.617	73.70	**2:21.708**	5
9	**16**	GP	6	Dan WALLING	Honda 125 RS -	**5**	12:05.916	**1:00.426**	0.848	73.61	**2:20.813**	5
10	**23**	GPF	4	Sam LLEWELLYN	Honda 125 RS - Mammoth M/sport	**5**	12:06.138	**1:00.648**	0.222	73.59	**2:21.137**	5
11	**44**	GP	7	Stephen DUNN	Honda 400 NSR -	**5**	12:07.022	**1:01.532**	0.884	73.50	**2:22.010**	3
12	**145**	GPF	5	Peter MOORE	Yamaha 250 TZR -	**5**	12:15.029	**1:09.539**	8.007	72.70	**2:20.819**	2
13	**35**	GPF	6	Mark PARBURY	Yamaha 250 TZR - Stan Stephens	**5**	12:32.076	**1:26.586**	17.047	71.05	**2:28.275**	4
14	**41**	GPF	7	Paul BOWLING	Yamaha 250 3XV -	**5**	12:48.209	**1:42.719**	16.133	69.56	**2:30.048**	3
15	**9**	GP	8	Dave COOPER	Yamaha 350 TZ -	**5**	12:48.535	**1:43.045**	0.326	69.53	**2:30.776**	4
16	**78**	GPF	8	Virginia POWER	Kawasaki 250 KR1S -	**5**	12:56.562	**1:51.072**	8.027	68.81	**2:32.162**	3
					NOT CLASSIFIED							
DNF	**58**	GP		Chris ROSE	Yamaha 350 TZ - Lee Gourlay/Rose MOT Centre	**1**	2:23.979	**4 Laps**	4 Laps	74.23	**2:23.979**	1
					FASTEST LAP							
	6	GP		Matt BARBER	Yamaha 250 TZR -	**5**	2:09.984		82.22 mph		132.33 kph	
	199	GPF		Dave HAMPTON	Tigcraft 350 -	**2**	2:10.540		81.87 mph		131.76 kph	

Weather / Track : Cloudy / Dry

These results are provisional until the conclusion of any judicial and technical matters.

Snetterton 300
Circuit Length = 2.9689 miles
Start: 18:17 Flag 18:28 End: 18:31

Clerk Of Course :		Timekeeper :

Results can be found at www.tsl-timing.com

Printed - 18:32 Saturday, 06 September 2014

TSL SPORTS TIMING
TIMING SOLUTIONS LTD

FreshDrop
Delivering freshness to your door LTD

BMCRC - MRO Championships 2014 - Rnd 8 @ Snetterton 300

Freshdrop BMZRC 250 MZ

RACE 18 - CLASSIFICATION

POS	NO	CL	PIC	NAME	ENTRY	LAPS	TIME	GAP	DIFF	MPH	BEST	ON
1	**76**		1	Pete WOODALL	MZ - Core Projects Ltd	**5**	12:45.988			69.76	**2:23.636**	4
2	**95**		2	Chris ROGERS	MZ - CB Racing	**5**	12:46.019	**0.031**	0.031	69.76	**2:23.538**	4
3	**82**		3	Mark TAYLOR	MZ - Tony Holmshaw	**5**	12:47.612	**1.624**	1.593	69.61	**2:24.312**	4
4	**99**		4	Reece BALDWIN	MZ - Burwin M/C's	**5**	12:56.036	**10.048**	8.424	68.86	**2:26.241**	2
5	**85**		5	Andrew WALES	MZ - Illuminated Design	**5**	13:08.437	**22.449**	12.401	67.78	**2:28.810**	5
6	**68**		6	Graham GARRIQUES	MZ -	**5**	13:10.079	**24.091**	1.642	67.63	**2:29.700**	2
7	**36**		7	Joe BALDRY	MZ - Chilton Motors	**5**	13:10.934	**24.946**	0.855	67.56	**2:28.344**	4
8	**18**		8	Barry GREEN	MZ - Loughton Self Drive Hire	**4**	11:06.390	**1 Lap**	1 Lap	64.15	**2:30.894**	4
9	**22**		9	Simon FINCH	MZ -	**4**	11:07.827	**1 Lap**	1.437	64.01	**2:35.503**	4
10	**45**		10	Charlotte MORTON	MZ - HS Racing	**4**	11:18.575	**1 Lap**	10.748	63.00	**2:38.098**	4
11	**96**		11	Chris KENT	MZ -	**4**	11:29.746	**1 Lap**	11.171	61.98	**2:39.611**	4
12	**77**		12	Dan BURDETT	MZ -	**4**	11:30.203	**1 Lap**	0.457	61.94	**2:40.479**	4
13	**91**		13	Keith TERRY	MZ - 23 Tuning	**4**	11:31.679	**1 Lap**	1.476	61.80	**2:40.933**	2
14	**51**		14	Andy SMITH	MZ -	**4**	11:32.867	**1 Lap**	1.188	61.70	**2:38.555**	4
15	**47**		15	Richard FAYERS	MZ -	**4**	11:44.993	**1 Lap**	12.126	60.64	**2:43.154**	3
16	**19**		16	Dave HIGGINS	MZ -	**4**	12:47.135	**1 Lap**	1:02.142	55.72	**2:58.545**	4
17	**29**		17	Tim GRIGGS	MZ -	**4**	12:57.074	**1 Lap**	9.939	55.01	**3:02.784**	3
18	**70**		18	Connor HALL	MZ -	**4**	13:21.416	**1 Lap**	24.342	53.34	**3:05.949**	4
					NOT CLASSIFIED							
DNF	**8**			Pete MANNERING	MZ -	**2**	5:43.074	**3 Laps**	2 Laps	62.30	**2:30.796**	2
DNF	**38**			Chris PETTET	MZ -	**2**	6:00.032	**3 Laps**	16.958	59.37	**2:38.834**	2
DNF	**20**			Chris WATSON	MZ -	**2**	6:15.853	**3 Laps**	15.821	56.87	**2:43.702**	2
DNF	**39**			Patrick SMITH	MZ -	**0**						
DNF	**94**			Russell PETERS	MZ - MZ Experience	**0**						
					FASTEST LAP							
	95			Chris ROGERS	MZ - CB Racing	**4**	2:23.538	74.46 mph		119.83 kph		

Weather / Track : Cloudy / Dry

These results are provisional until the conclusion of any judicial and technical matters.

Snetterton 300
Circuit Length = 2.9689 miles
Start: 18:17 Flag 18:28 End: 18:31

Clerk Of Course :		Timekeeper :

Results can be found at www.tsl-timing.com

Printed - 18:33 Saturday, 06 September 2014

BRITISH MOTOR CYCLE RACING CLUB

TSL SPORTS TIMING
TIMING SOLUTIONS LTD

MRO

BMCRC - MRO Championships 2014 - Rnd 8 @ Snetterton 300

2 Stroke GP Series & Freshdrop BMZRC 250 MZ

RACE 18 - LAP CHART

LAP 1	@ 18:19:30.525	
NO	BEHIND	LAP TIME
57		2:19.184
120	0.846	2:20.030
30	0.934	2:20.118
6	1.290	2:20.474
199	2.217	2:21.401
123	3.306	2:22.490
42	3.798	2:22.982
58	4.795	2:23.979
145	10.456	2:29.640
44	12.772	2:31.956
16	13.220	2:32.404
7	13.637	2:32.821
23	13.799	2:32.983
35	13.959	2:33.143
9	20.617	2:39.801
41	20.737	2:39.921
78	24.189	2:43.373
76	47.530	3:06.714
95	47.616	3:06.800
82	48.757	3:07.941
99	49.002	3:08.186
68	50.949	3:10.133
85	51.934	3:11.118
8	53.094	3:12.278
36	53.592	3:12.776
22	58.802	3:17.986
51	1:01.416	3:20.600
45	1:01.468	3:20.652
38	1:02.014	3:21.198
91	1:05.502	3:24.686
77	1:05.537	3:24.721
96	1:07.574	3:26.758
18	1:08.856	3:28.040
47	1:12.854	3:32.038
20	1:12.967	3:32.151
19	1:26.317	3:45.501
29	1:29.225	3:48.409
70	1:38.911	3:58.095

LAP 2	@ 18:21:43.282	
NO	BEHIND	LAP TIME
199		2:10.540
57	0.097	2:12.854
6	0.713	2:12.180
30	1.058	2:12.881
120	1.217	2:13.128
42	6.129	2:15.088
123	6.957	2:16.408
145	18.518	2:20.819
44	24.302	2:24.287
7	25.131	2:24.251
16	25.528	2:25.065
23	26.696	2:25.654
35	29.495	2:28.293
9	41.360	2:33.500
41	41.396	2:33.416
78	44.119	2:32.687
76	59.419	2:24.646
95	59.542	2:24.683
82	1:00.406	2:24.406
99	1:02.486	2:26.241
68	1:07.892	2:29.700
85	1:08.676	2:29.499
8	1:11.133	2:30.796
36	1:11.474	2:30.639
22	1:22.969	2:36.924
51	1:27.994	2:39.335
38	1:28.091	2:38.834
45	1:28.555	2:39.844
18	1:30.269	2:34.170
91	1:33.678	2:40.933
77	1:34.631	2:41.851
96	1:36.467	2:41.650
20	1:43.912	2:43.702
47	1:44.515	2:44.418

LAP 3	@ 18:23:54.124	
NO	BEHIND	LAP TIME
199		2:10.842
6	1.470	2:11.599
57	1.586	2:12.331
30	1.845	2:11.629
120	2.533	2:12.158
19	1 Lap	3:01.781
29	1 Lap	3:02.837
42	10.384	2:15.097
123	13.059	2:16.944
70	1 Lap	3:08.376
145	31.859	2:24.183
44	35.470	2:22.010
7	37.856	2:23.567
16	38.791	2:24.105
23	39.447	2:23.593
35	47.695	2:29.042
41	1:00.602	2:30.048
9	1:03.463	2:32.945
78	1:05.439	2:32.162
76	1:13.708	2:25.131
95	1:13.830	2:25.130
82	1:14.284	2:24.720
99	1:18.334	2:26.690
68	1:27.287	2:30.237
85	1:27.892	2:30.058
36	1:29.145	2:28.513
22	1:49.541	2:37.414
18	1:52.713	2:33.286
45	1:57.694	2:39.981
77	2:06.941	2:43.152
91	2:07.218	2:44.382
96	2:07.352	2:41.727
51	2:11.529	2:54.377

LAP 4	@ 18:26:05.963	
NO	BEHIND	LAP TIME
199		2:11.839
6	0.884	2:11.253
30	1.445	2:11.439
57	2.101	2:12.354
120	3.132	2:12.438
47	1 Lap	2:43.154
42	15.580	2:17.035
123	18.292	2:17.072
7	48.738	2:22.721
44	49.310	2:25.679
23	50.379	2:22.771
16	50.481	2:23.529
19	1 Lap	3:01.308
145	57.113	2:37.093
29	1 Lap	3:02.784
35	1:04.131	2:28.275
41	1:19.827	2:31.064
70	1 Lap	3:08.996
9	1:22.400	2:30.776
76	1:25.505	2:23.636
95	1:25.529	2:23.538
78	1:26.019	2:32.419
82	1:26.757	2:24.312
99	1:33.501	2:27.006
85	1:45.005	2:28.952
68	1:45.280	2:29.832
36	1:45.650	2:28.344

LAP 5	@ 18:28:16.831	
NO	BEHIND	LAP TIME
6		2:09.984
199	0.674	2:11.542
18	1 Lap	2:30.894
30	2.075	2:11.498
22	1 Lap	2:35.503
120	3.829	2:11.565
57	4.712	2:13.479
45	1 Lap	2:38.098
42	22.040	2:17.328
123	23.961	2:16.537
96	1 Lap	2:39.611
77	1 Lap	2:40.479
91	1 Lap	2:41.678
51	1 Lap	2:38.555
47	1 Lap	2:45.383
7	59.578	2:21.708
16	1:00.426	2:20.813
23	1:00.648	2:21.137
44	1:01.532	2:23.090
145	1:09.539	2:23.294
35	1:26.586	2:33.323
76	1:40.498	2:25.861
95	1:40.529	2:25.868
19	1 Lap	2:58.545
82	1:42.122	2:26.233
41	1:42.719	2:33.760
9	1:43.045	2:31.513
99	1:50.546	2:27.913
78	1:51.072	2:35.921
29	1 Lap	3:03.044
85	2:02.947	2:28.810
68	2:04.589	2:30.177
36	2:05.444	2:30.662
70	1 Lap	3:05.949

Weather / Track : Cloudy / Dry

Snetterton 300
Circuit Length = 2.9689 miles
Start: 18:17 Flag 18:28 End: 18:31

Results can be found at www.tsl-timing.com

Printed - 18:34 Saturday, 06 September 2014

BMCRC - MRO Championships 2014 - Rnd 8 @ Snetterton 300

2 Stroke GP Series & Freshdrop BMZRC 250 MZ

RACE 18 - LAP ANALYSIS

DIFF = Difference To Personal Best Lap

P1 6 Matt BARBER

LAP	LAP TIME		DIFF	MPH	TIME OF DAY
1 -	2:20.474		10.490	76.08	18:19:31.815
2 -	2:12.180		2.196	80.86	18:21:43.995
3 -	2:11.599	(3)	1.615	81.21	18:23:55.594
4 -	2:11.253	(2)	1.269	81.43	18:26:06.847
5 -	***2:09.984***	**(1)**		***82.22***	***18:28:16.831***

P2 199 Dave HAMPTON

LAP	LAP TIME		DIFF	MPH	TIME OF DAY
1 -	2:21.401		10.861	75.58	18:19:32.742
2 -	***2:10.540***	**(1)**		***81.87***	***18:21:43.282***
3 -	2:10.842	(2)	0.302	81.68	18:23:54.124
4 -	2:11.839		1.299	81.06	18:26:05.963
5 -	2:11.542	(3)	1.002	81.25	18:28:17.505

P3 30 Dean STIMPSON

LAP	LAP TIME		DIFF	MPH	TIME OF DAY
1 -	2:20.118		8.679	76.27	18:19:31.459
2 -	2:12.881		1.442	80.43	18:21:44.340
3 -	2:11.629	(3)	0.190	81.19	18:23:55.969
4 -	***2:11.439***	**(1)**		***81.31***	***18:26:07.408***
5 -	2:11.498	(2)	0.059	81.27	18:28:18.906

P4 120 Gordon DORSET

LAP	LAP TIME		DIFF	MPH	TIME OF DAY
1 -	2:20.030		8.465	76.32	18:19:31.371
2 -	2:13.128		1.563	80.28	18:21:44.499
3 -	2:12.158	(2)	0.593	80.87	18:23:56.657
4 -	2:12.438	(3)	0.873	80.70	18:26:09.095
5 -	***2:11.565***	**(1)**		***81.23***	***18:28:20.660***

P5 57 Ewan HAMILTON

LAP	LAP TIME		DIFF	MPH	TIME OF DAY
1 -	2:19.184		6.853	76.79	18:19:30.525
2 -	2:12.854	(3)	0.523	80.44	18:21:43.379
3 -	***2:12.331***	**(1)**		***80.76***	***18:23:55.710***
4 -	2:12.354	(2)	0.023	80.75	18:26:08.064
5 -	2:13.479		1.148	80.07	18:28:21.543

P6 42 Peter THORNE

LAP	LAP TIME		DIFF	MPH	TIME OF DAY
1 -	2:22.982		7.894	74.75	18:19:34.323
2 -	***2:15.088***	**(1)**		***79.11***	***18:21:49.411***
3 -	2:15.097	(2)	0.009	79.11	18:24:04.508
4 -	2:17.035	(3)	1.947	77.99	18:26:21.543
5 -	2:17.328		2.240	77.82	18:28:38.871

P7 123 Mark STEPHENSON

LAP	LAP TIME		DIFF	MPH	TIME OF DAY
1 -	2:22.490		6.082	75.00	18:19:33.831
2 -	***2:16.408***	**(1)**		***78.35***	***18:21:50.239***
3 -	2:16.944	(3)	0.536	78.04	18:24:07.183
4 -	2:17.072		0.664	77.97	18:26:24.255
5 -	2:16.537	(2)	0.129	78.27	18:28:40.792

DIFF = Difference To Personal Best Lap

P8 7 Paul STREETS

LAP	LAP TIME		DIFF	MPH	TIME OF DAY
1 -	2:32.821		11.113	69.93	18:19:44.162
2 -	2:24.251		2.543	74.09	18:22:08.413
3 -	2:23.567	(3)	1.859	74.44	18:24:31.980
4 -	2:22.721	(2)	1.013	74.88	18:26:54.701
5 -	***2:21.708***	**(1)**		***75.42***	***18:29:16.409***

P9 16 Dan WALLING

LAP	LAP TIME		DIFF	MPH	TIME OF DAY
1 -	2:32.404		11.591	70.12	18:19:43.745
2 -	2:25.065		4.252	73.67	18:22:08.810
3 -	2:24.105	(3)	3.292	74.16	18:24:32.915
4 -	2:23.529	(2)	2.716	74.46	18:26:56.444
5 -	***2:20.813***	**(1)**		***75.90***	***18:29:17.257***

P10 23 Sam LLEWELLYN

LAP	LAP TIME		DIFF	MPH	TIME OF DAY
1 -	2:32.983		11.846	69.86	18:19:44.324
2 -	2:25.654		4.517	73.37	18:22:09.978
3 -	2:23.593	(3)	2.456	74.43	18:24:33.571
4 -	2:22.771	(2)	1.634	74.86	18:26:56.342
5 -	***2:21.137***	**(1)**		***75.72***	***18:29:17.479***

P11 44 Stephen DUNN

LAP	LAP TIME		DIFF	MPH	TIME OF DAY
1 -	2:31.956		9.946	70.33	18:19:43.297
2 -	2:24.287	(3)	2.277	74.07	18:22:07.584
3 -	***2:22.010***	**(1)**		***75.26***	***18:24:29.594***
4 -	2:25.679		3.669	73.36	18:26:55.273
5 -	2:23.090	(2)	1.080	74.69	18:29:18.363

P12 145 Peter MOORE

LAP	LAP TIME		DIFF	MPH	TIME OF DAY
1 -	2:29.640		8.821	71.42	18:19:40.981
2 -	***2:20.819***	**(1)**		***75.89***	***18:22:01.800***
3 -	2:24.183	(3)	3.364	74.12	18:24:25.983
4 -	2:37.093		16.274	68.03	18:27:03.076
5 -	2:23.294	(2)	2.475	74.58	18:29:26.370

P13 35 Mark PARBURY

LAP	LAP TIME		DIFF	MPH	TIME OF DAY
1 -	2:33.143		4.868	69.79	18:19:44.484
2 -	2:28.293	(2)	0.018	72.07	18:22:12.777
3 -	2:29.042	(3)	0.767	71.71	18:24:41.819
4 -	***2:28.275***	**(1)**		***72.08***	***18:27:10.094***
5 -	2:33.323		5.048	69.70	18:29:43.417

P14 76 Pete WOODALL

LAP	LAP TIME		DIFF	MPH	TIME OF DAY
1 -	3:06.714		43.078	57.24	18:20:18.055
2 -	2:24.646	(2)	1.010	73.89	18:22:42.701
3 -	2:25.131	(3)	1.495	73.64	18:25:07.832
4 -	***2:23.636***	**(1)**		***74.41***	***18:27:31.468***
5 -	2:25.861		2.225	73.27	18:29:57.329

Weather / Track : Cloudy / Dry

Snetterton 300
Circuit Length = 2.9689 miles
Start: 18:17 Flag 18:28 End: 18:31

BMCRC - MRO Championships 2014 - Rnd 8 @ Snetterton 300

2 Stroke GP Series & Freshdrop BMZRC 250 MZ

RACE 18 - LAP ANALYSIS

DIFF = Difference To Personal Best Lap

P15 95 Chris ROGERS

LAP	LAP TIME		DIFF	MPH	TIME OF DAY
1 -	3:06.800		43.262	57.21	18:20:18.141
2 -	2:24.683	(2)	1.145	73.87	18:22:42.824
3 -	2:25.130	(3)	1.592	73.64	18:25:07.954
4 -	***2:23.538***	**(1)**		***74.46***	***18:27:31.492***
5 -	2:25.868		2.330	73.27	18:29:57.360

P16 82 Mark TAYLOR

LAP	LAP TIME		DIFF	MPH	TIME OF DAY
1 -	3:07.941		43.629	56.86	18:20:19.282
2 -	2:24.406	(2)	0.094	74.01	18:22:43.688
3 -	2:24.720	(3)	0.408	73.85	18:25:08.408
4 -	***2:24.312***	**(1)**		***74.06***	***18:27:32.720***
5 -	2:26.233		1.921	73.08	18:29:58.953

P17 41 Paul BOWLING

LAP	LAP TIME		DIFF	MPH	TIME OF DAY
1 -	2:39.921		9.873	66.83	18:19:51.262
2 -	2:33.416	(3)	3.368	69.66	18:22:24.678
3 -	***2:30.048***	**(1)**		***71.23***	***18:24:54.726***
4 -	2:31.064	(2)	1.016	70.75	18:27:25.790
5 -	2:33.760		3.712	69.51	18:29:59.550

P18 9 Dave COOPER

LAP	LAP TIME		DIFF	MPH	TIME OF DAY
1 -	2:39.801		9.025	66.88	18:19:51.142
2 -	2:33.500		2.724	69.62	18:22:24.642
3 -	2:32.945	(3)	2.169	69.88	18:24:57.587
4 -	***2:30.776***	**(1)**		***70.88***	***18:27:28.363***
5 -	2:31.513	(2)	0.737	70.54	18:29:59.876

P19 99 Reece BALDWIN

LAP	LAP TIME		DIFF	MPH	TIME OF DAY
1 -	3:08.186		41.945	56.79	18:20:19.527
2 -	***2:26.241***	**(1)**		***73.08***	***18:22:45.768***
3 -	2:26.690	(2)	0.449	72.86	18:25:12.458
4 -	2:27.006	(3)	0.765	72.70	18:27:39.464
5 -	2:27.913		1.672	72.25	18:30:07.377

P20 78 Virginia POWER

LAP	LAP TIME		DIFF	MPH	TIME OF DAY
1 -	2:43.373		11.211	65.42	18:19:54.714
2 -	2:32.687	(3)	0.525	69.99	18:22:27.401
3 -	***2:32.162***	**(1)**		***70.24***	***18:24:59.563***
4 -	2:32.419	(2)	0.257	70.12	18:27:31.982
5 -	2:35.921		3.759	68.54	18:30:07.903

P21 85 Andrew WALES

LAP	LAP TIME		DIFF	MPH	TIME OF DAY
1 -	3:11.118		42.308	55.92	18:20:22.459
2 -	2:29.499	(3)	0.689	71.49	18:22:51.958
3 -	2:30.058		1.248	71.22	18:25:22.016
4 -	2:28.952	(2)	0.142	71.75	18:27:50.968
5 -	***2:28.810***	**(1)**		***71.82***	***18:30:19.778***

DIFF = Difference To Personal Best Lap

P22 68 Graham GARRIQUES

LAP	LAP TIME		DIFF	MPH	TIME OF DAY
1 -	3:10.133		40.433	56.21	18:20:21.474
2 -	***2:29.700***	**(1)**		***71.39***	***18:22:51.174***
3 -	2:30.237		0.537	71.14	18:25:21.411
4 -	2:29.832	(2)	0.132	71.33	18:27:51.243
5 -	2:30.177	(3)	0.477	71.16	18:30:21.420

P23 36 Joe BALDRY

LAP	LAP TIME		DIFF	MPH	TIME OF DAY
1 -	3:12.776		44.432	55.44	18:20:24.117
2 -	2:30.639	(3)	2.295	70.95	18:22:54.756
3 -	2:28.513	(2)	0.169	71.96	18:25:23.269
4 -	***2:28.344***	**(1)**		***72.04***	***18:27:51.613***
5 -	2:30.662		2.318	70.94	18:30:22.275

P24 18 Barry GREEN

LAP	LAP TIME		DIFF	MPH	TIME OF DAY
1 -	3:28.040		57.146	51.37	18:20:39.381
2 -	2:34.170	(3)	3.276	69.32	18:23:13.551
3 -	2:33.286	(2)	2.392	69.72	18:25:46.837
4 -	***2:30.894***	**(1)**		***70.83***	***18:28:17.731***

P25 22 Simon FINCH

LAP	LAP TIME		DIFF	MPH	TIME OF DAY
1 -	3:17.986		42.483	53.98	18:20:29.327
2 -	2:36.924	(2)	1.421	68.10	18:23:06.251
3 -	2:37.414	(3)	1.911	67.89	18:25:43.665
4 -	***2:35.503***	**(1)**		***68.73***	***18:28:19.168***

P26 45 Charlotte MORTON

LAP	LAP TIME		DIFF	MPH	TIME OF DAY
1 -	3:20.652		42.554	53.26	18:20:31.993
2 -	2:39.844	(2)	1.746	66.86	18:23:11.837
3 -	2:39.981	(3)	1.883	66.80	18:25:51.818
4 -	***2:38.098***	**(1)**		***67.60***	***18:28:29.916***

P27 96 Chris KENT

LAP	LAP TIME		DIFF	MPH	TIME OF DAY
1 -	3:26.758		47.147	51.69	18:20:38.099
2 -	2:41.650	(2)	2.039	66.11	18:23:19.749
3 -	2:41.727	(3)	2.116	66.08	18:26:01.476
4 -	***2:39.611***	**(1)**		***66.96***	***18:28:41.087***

P28 77 Dan BURDETT

LAP	LAP TIME		DIFF	MPH	TIME OF DAY
1 -	3:24.721		44.242	52.20	18:20:36.062
2 -	2:41.851	(2)	1.372	66.03	18:23:17.913
3 -	2:43.152	(3)	2.673	65.50	18:26:01.065
4 -	***2:40.479***	**(1)**		***66.60***	***18:28:41.544***

P29 91 Keith TERRY

LAP	LAP TIME		DIFF	MPH	TIME OF DAY
1 -	3:24.686		43.753	52.21	18:20:36.027
2 -	***2:40.933***	**(1)**		***66.41***	***18:23:16.960***
3 -	2:44.382	(3)	3.449	65.01	18:26:01.342
4 -	2:41.678	(2)	0.745	66.10	18:28:43.020

Weather / Track : Cloudy / Dry

Snetterton 300
Circuit Length = 2.9689 miles
Start: 18:17 Flag 18:28 End: 18:31

BMCRC - MRO Championships 2014 - Rnd 8 @ Snetterton 300

2 Stroke GP Series & Freshdrop BMZRC 250 MZ

RACE 18 - LAP ANALYSIS

DIFF = Difference To Personal Best Lap

P30 51 Andy SMITH

LAP	LAP TIME		DIFF	MPH	TIME OF DAY
1 -	3:20.600		42.045	53.28	18:20:31.941
2 -	2:39.335	**(2)**	0.780	67.07	18:23:11.276
3 -	2:54.377	**(3)**	15.822	61.29	18:26:05.653
4 -	***2:38.555***	**(1)**		***67.40***	***18:28:44.208***

P31 47 Richard FAYERS

LAP	LAP TIME		DIFF	MPH	TIME OF DAY
1 -	3:32.038		48.884	50.40	18:20:43.379
2 -	2:44.418	**(2)**	1.264	65.00	18:23:27.797
3 -	***2:43.154***	**(1)**		***65.50***	***18:26:10.951***
4 -	2:45.383	**(3)**	2.229	64.62	18:28:56.334

P32 19 Dave HIGGINS

LAP	LAP TIME		DIFF	MPH	TIME OF DAY
1 -	3:45.501		46.956	47.39	18:20:56.842
2 -	3:01.781	**(3)**	3.236	58.79	18:23:58.623
3 -	3:01.308	**(2)**	2.763	58.94	18:26:59.931
4 -	***2:58.545***	**(1)**		***59.86***	***18:29:58.476***

P33 29 Tim GRIGGS

LAP	LAP TIME		DIFF	MPH	TIME OF DAY
1 -	3:48.409		45.625	46.79	18:20:59.750
2 -	3:02.837	**(2)**	0.053	58.45	18:24:02.587
3 -	***3:02.784***	**(1)**		***58.47***	***18:27:05.371***
4 -	3:03.044	**(3)**	0.260	58.39	18:30:08.415

P34 70 Connor HALL

LAP	LAP TIME		DIFF	MPH	TIME OF DAY
1 -	3:58.095		52.146	44.88	18:21:09.436
2 -	3:08.376	**(2)**	2.427	56.73	18:24:17.812
3 -	3:08.996	**(3)**	3.047	56.55	18:27:26.808
4 -	***3:05.949***	**(1)**		***57.47***	***18:30:32.757***

P35 8 Pete MANNERING

LAP	LAP TIME		DIFF	MPH	TIME OF DAY
1 -	3:12.278	**(2)**	41.482	55.58	18:20:23.619
2 -	***2:30.796***	**(1)**		***70.87***	***18:22:54.415***

P36 38 Chris PETTET

LAP	LAP TIME		DIFF	MPH	TIME OF DAY
1 -	3:21.198	**(2)**	42.364	53.12	18:20:32.539
2 -	***2:38.834***	**(1)**		***67.29***	***18:23:11.373***

P37 20 Chris WATSON

LAP	LAP TIME		DIFF	MPH	TIME OF DAY
1 -	3:32.151	**(2)**	48.449	50.37	18:20:43.492
2 -	***2:43.702***	**(1)**		***65.28***	***18:23:27.194***

P38 58 Chris ROSE

LAP	LAP TIME		DIFF	MPH	TIME OF DAY
1 -	***2:23.979***	**(1)**		***74.23***	***18:19:35.320***

Weather / Track : Cloudy / Dry

Snetterton 300
Circuit Length = 2.9689 miles
Start: 18:17 Flag 18:28 End: 18:31

BMCRC - MRO Championships 2014 - Rnd 8 @ Snetterton 300

2 Stroke GP Series & Freshdrop BMZRC 250 MZ

RACE 9 - GRID

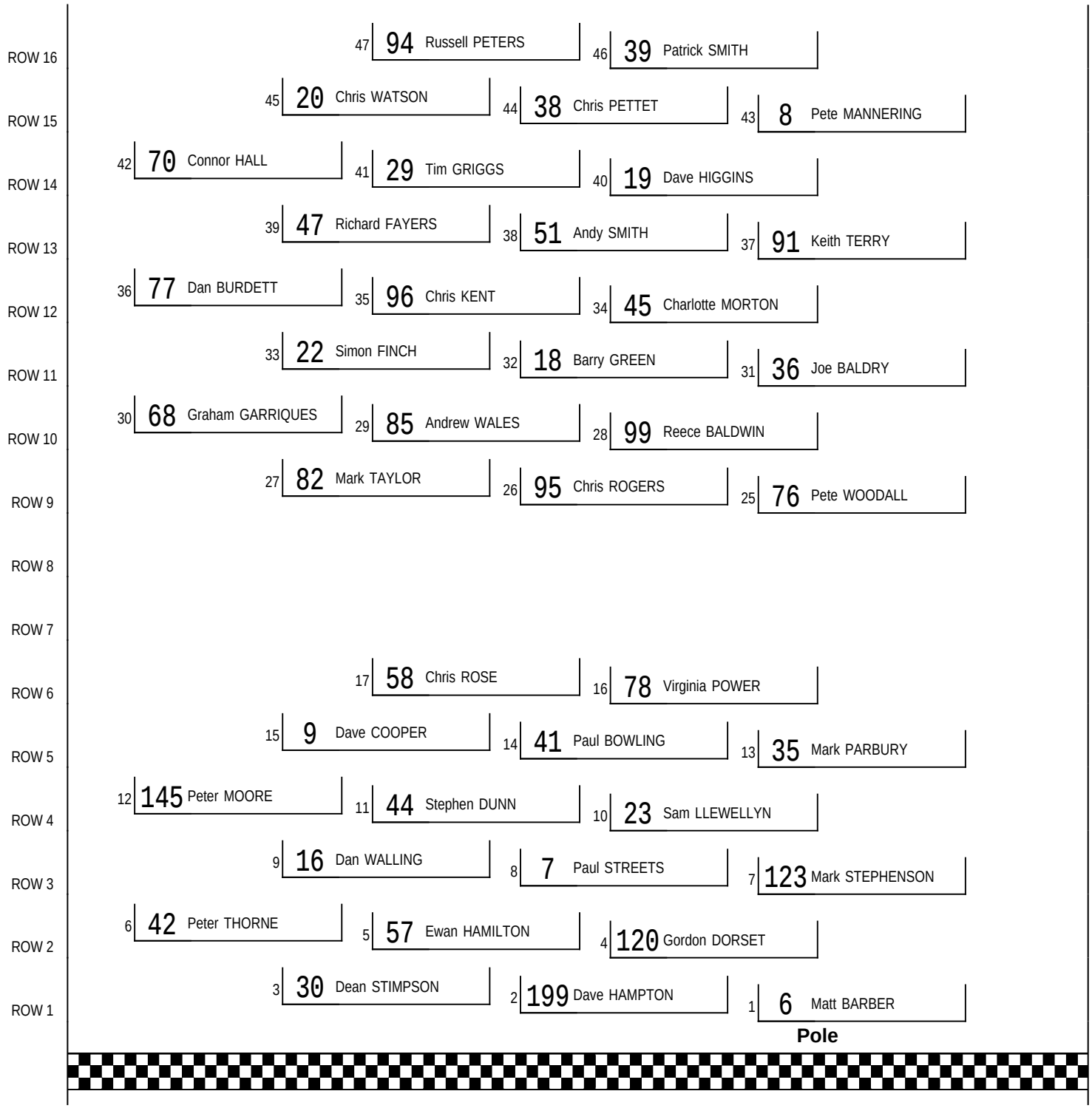

Snetterton 300
Circuit Length = 2.9689 miles

These results are provisional until the conclusion of any judicial and technical matters.

Clerk Of Course :		Timekeeper :

Results can be found at www.tsl-timing.com

Printed - 18:37 Saturday, 06 September 2014

BMCRC - MRO Championships 2014 - Rnd 8 @ Snetterton 300

2 Stroke GP Series

RACE 9 - CLASSIFICATION

POS	NO	CL	PIC	NAME	ENTRY	LAPS	TIME	GAP	DIFF	MPH	BEST	ON
1	**6**	GP	1	Matt BARBER	Yamaha 250 TZ -	**7**	15:15.244			81.74	**2:08.968**	6
2	**57**	GP	2	Ewan HAMILTON	Yamaha 250 TZ -	**7**	15:16.967	**1.723**	1.723	81.59	**2:09.354**	4
3	**120**	GP	3	Gordon DORSET	Yamaha 250 TZ -	**7**	15:17.332	**2.088**	0.365	81.55	**2:08.712**	6
4	**30**	GPF	1	Dean STIMPSON	Honda 125 RS -	**7**	15:19.466	**4.222**	2.134	81.36	**2:09.016**	5
5	**42**	GP	4	Peter THORNE	Yamaha 250 TZ - Aspire Classic Restorations	**7**	15:47.207	**31.963**	27.741	78.98	**2:12.766**	2
6	**123**	GPF	2	Mark STEPHENSON	Kawasaki 250 KR1S -	**7**	16:15.475	**1:00.231**	28.268	76.69	**2:17.137**	3
7	**16**	GPF	3	Dan WALLING	Honda 125 RS -	**7**	16:23.238	**1:07.994**	7.763	76.09	**2:17.746**	7
8	**23**	GPF	4	Sam LLEWELLYN	Honda 125 RS - Mammoth M/sport	**7**	16:23.798	**1:08.554**	0.560	76.04	**2:17.807**	7
9	**7**	GP	5	Paul STREETS	Suzuki 500 RG - Phil Lovett	**7**	16:47.378	**1:32.134**	23.580	74.26	**2:20.897**	7
10	**44**	GP	6	Stephen DUNN	Honda 400 NSR -	**7**	16:50.340	**1:35.096**	2.962	74.05	**2:21.086**	7
11	**12**	GP	7	John HIORNS	Yamaha 350 TZ -	**7**	17:06.306	**1:51.062**	15.966	72.89	**2:24.510**	2
12	**78**	GPF	5	Virginia POWER	Kawasaki 250 KR1S -	**6**	15:16.507	**1 Lap**	1 Lap	69.97	**2:29.598**	6
13	**41**	GPF	6	Paul BOWLING	Yamaha 250 3XV -	**6**	15:21.081	**1 Lap**	4.574	69.62	**2:31.664**	2
					NOT CLASSIFIED							
DNF	**58**	GP		Chris ROSE	Yamaha 350 TZ - Lee Gourlay/Rose MOT Centre	**1**	2:24.211	**6 Laps**	5 Laps	74.11	**2:24.211**	1
DNF	**9**	GP		Dave COOPER	Yamaha 350 TZ -	**0**						
					FASTEST LAP							
	120	GP		Gordon DORSET	Yamaha 250 TZ -	**6**	2:08.712		83.03 mph		133.63 kph	
	30	GPF		Dean STIMPSON	Honda 125 RS -	**5**	2:09.016		82.84 mph		133.32 kph	

Weather / Track : Cloudy / Dry

These results are provisional until the conclusion of any judicial and technical matters.

Snetterton 300
Circuit Length = 2.9689 miles
Start: 13:02 Flag 13:17 End: 13:20

Clerk Of Course :		Timekeeper :

Results can be found at www.tsl-timing.com

Printed - 13:22 Sunday, 07 September 2014

TSL SPORTS TIMING
TIMING SOLUTIONS LTD

FreshDrop
Delivering freshness to your door LTD

BMCRC - MRO Championships 2014 - Rnd 8 @ Snetterton 300

Freshdrop BMZRC 250 MZ

RACE 9 - CLASSIFICATION

POS	NO	CL	PIC	NAME	ENTRY	LAPS	TIME	GAP	DIFF	MPH	BEST	ON
1	**82**		1	Mark TAYLOR	MZ - Tony Holmshaw	**6**	15:16.463			69.97	**2:23.752**	5
2	**76**		2	Pete WOODALL	MZ - Core Projects Ltd	**6**	15:16.765	**0.302**	0.302	69.95	**2:23.846**	4
3	**99**		3	Reece BALDWIN	MZ - Burwin M/C's	**6**	15:22.644	**6.181**	5.879	69.50	**2:24.544**	3
4	**95**		4	Chris ROGERS	MZ - CB Racing	**6**	15:24.883	**8.420**	2.239	69.33	**2:24.961**	4
5	**8**		5	Pete MANNERING	MZ -	**6**	15:43.325	**26.862**	18.442	67.98	**2:27.735**	5
6	**85**		6	Andrew WALES	MZ - Illuminated Design	**6**	15:43.983	**27.520**	0.658	67.93	**2:27.670**	6
7	**68**		7	Graham GARRIQUES	MZ -	**6**	15:47.093	**30.630**	3.110	67.71	**2:28.800**	2
8	**36**		8	Joe BALDRY	MZ - Chilton Motors	**6**	15:59.865	**43.402**	12.772	66.80	**2:31.101**	2
9	**18**		9	Barry GREEN	MZ - Loughton Self Drive Hire	**6**	16:04.894	**48.431**	5.029	66.46	**2:28.783**	6
10	**22**		10	Simon FINCH	MZ -	**6**	16:08.988	**52.525**	4.094	66.18	**2:33.115**	6
11	**51**		11	Andy SMITH	MZ -	**6**	16:29.608	**1:13.145**	20.620	64.80	**2:35.165**	6
12	**45**		12	Charlotte MORTON	MZ - HS Racing	**6**	16:29.688	**1:13.225**	0.080	64.79	**2:35.103**	6
13	**38**		13	Chris PETTET	MZ -	**6**	17:07.675	**1:51.212**	37.987	62.40	**2:41.939**	6
14	**96**		14	Chris KENT	MZ -	**6**	17:09.626	**1:53.163**	1.951	62.28	**2:40.692**	6
15	**39**		15	Patrick SMITH	MZ -	**6**	17:14.741	**1:58.278**	5.115	61.97	**2:42.784**	4
16	**94**		16	Russell PETERS	MZ - MZ Experience	**6**	17:59.755	**2:43.292**	45.014	59.39	**2:47.190**	3
17	**19**		17	Dave HIGGINS	MZ -	**5**	15:32.835	**1 Lap**	1 Lap	57.28	**2:55.449**	5
18	**29**		18	Tim GRIGGS	MZ -	**5**	16:04.691	**1 Lap**	31.856	55.39	**3:00.111**	4
19	**70**		19	Connor HALL	MZ -	**5**	16:08.250	**1 Lap**	3.559	55.19	**3:02.221**	5
					NOT CLASSIFIED							
DNF	**20**			Chris WATSON	MZ -	**5**	14:41.349	**1 Lap**		60.63	**2:37.689**	2
DNF	**77**			Dan BURDETT	MZ -	**4**	11:20.407	**2 Laps**	1 Lap	62.83	**2:35.161**	4
DNF	**47**			Richard FAYERS	MZ -	**2**	6:31.125	**4 Laps**	2 Laps	54.65	**2:45.060**	2
DNF	**91**			Keith TERRY	MZ - 23 Tuning	**1**	3:33.281	**5 Laps**	1 Lap	50.11	**3:33.281**	1
DNF	**69**			Paul ROBSON	MZ -	**0**						
					FASTEST LAP							
	82			Mark TAYLOR	MZ - Tony Holmshaw	**5**	2:23.752	74.35 mph		119.65 kph		

Weather / Track : Cloudy / Dry

These results are provisional until the conclusion of any judicial and technical matters.

Snetterton 300
Circuit Length = 2.9689 miles
Start: 13:02 Flag 13:17 End: 13:20

Clerk Of Course :		Timekeeper :

Results can be found at www.tsl-timing.com

Printed - 13:24 Sunday, 07 September 2014

BRITISH MOTOR CYCLE RACING CLUB

TSL SPORTS TIMING
TIMING SOLUTIONS LTD

MRO

BMCRC - MRO Championships 2014 - Rnd 8 @ Snetterton 300

2 Stroke GP Series & Freshdrop BMZRC 250 MZ

RACE 9 - LAP CHART

LAP 1 @ 13:04:43.825

NO	BEHIND	LAP TIME
120		2:15.898
6	1.110	2:17.008
57	1.444	2:17.342
30	1.527	2:17.425
42	7.279	2:23.177
123	7.733	2:23.631
58	8.313	2:24.211
16	10.041	2:25.939
23	11.791	2:27.689
7	15.444	2:31.342
44	16.512	2:32.410
12	17.838	2:33.736
41	22.306	2:38.204
78	24.088	2:39.986
82	56.967	3:12.865
76	57.105	3:13.003
99	57.522	3:13.420
95	59.420	3:15.318
85	1:01.405	3:17.303
68	1:02.505	3:18.403
8	1:05.323	3:21.221
22	1:05.358	3:21.256
36	1:05.980	3:21.878
45	1:06.929	3:22.827
51	1:10.208	3:26.106
20	1:14.785	3:30.683
77	1:15.549	3:31.447
38	1:16.035	3:31.933
18	1:16.054	3:31.952
91	1:17.383	3:33.281
39	1:19.631	3:35.529
96	1:20.640	3:36.538
47	1:30.167	3:46.065
19	1:30.833	3:46.731
94	1:33.386	3:49.284
70	1:38.202	3:54.100
29	1:41.262	3:57.160
45	1:35.851	2:38.816
51	1:36.735	2:36.421
18	1:38.535	2:32.375
20	1:42.580	2:37.689
77	1:43.001	2:37.346
38	1:48.209	2:42.068
39	1:53.079	2:43.342
96	1:54.295	2:43.549
47	2:05.333	2:45.060

LAP 2 @ 13:06:53.719

NO	BEHIND	LAP TIME
120		2:09.894
6	1.827	2:10.611
57	2.084	2:10.534
30	2.358	2:10.725
42	10.151	2:12.766
123	15.505	2:17.666
16	21.403	2:21.256
23	21.729	2:19.832
7	30.309	2:24.759
44	31.640	2:25.022
12	32.454	2:24.510
41	44.076	2:31.664
78	45.697	2:31.503
76	1:11.609	2:24.398
82	1:12.219	2:25.146
99	1:12.598	2:24.970
95	1:15.944	2:26.418
85	1:20.776	2:29.265
68	1:21.411	2:28.800
8	1:24.760	2:29.331
36	1:27.187	2:31.101
22	1:29.084	2:33.620

LAP 3 @ 13:09:05.193

NO	BEHIND	LAP TIME
6		2:09.647
57	0.545	2:09.935
120	1.691	2:13.165
30	1.737	2:10.853
94	1 Lap	2:51.058
19	1 Lap	2:56.780
42	11.831	2:13.154
70	1 Lap	3:04.181
123	21.168	2:17.137
29	1 Lap	3:03.033
16	30.253	2:20.324
23	30.316	2:20.061
7	42.396	2:23.561
44	44.516	2:24.350
12	45.791	2:24.811
41	1:04.920	2:32.318
78	1:05.325	2:31.102
76	1:25.026	2:24.891
82	1:25.437	2:24.692
99	1:25.668	2:24.544
95	1:29.957	2:25.487
85	1:39.221	2:29.919
68	1:39.450	2:29.513
8	1:41.553	2:28.267
36	1:47.321	2:31.608
22	1:50.996	2:33.386
18	1:59.074	2:32.013
45	2:02.374	2:37.997
51	2:02.506	2:37.245
77	2:07.980	2:36.453
20	2:08.934	2:37.828

LAP 4 @ 13:11:15.092

NO	BEHIND	LAP TIME
57		2:09.354
6	0.166	2:10.065
120	1.033	2:09.241
30	2.142	2:10.304
38	1 Lap	2:44.105
39	1 Lap	2:44.118
96	1 Lap	2:43.588
42	16.868	2:14.936
123	30.425	2:19.156
16	39.641	2:19.287
23	39.763	2:19.346
94	1 Lap	2:47.190
19	1 Lap	2:56.857
7	55.565	2:23.068
44	58.084	2:23.467
12	1:02.237	2:26.345
70	1 Lap	3:04.746
29	1 Lap	3:03.872
41	1:28.214	2:33.193
78	1:28.534	2:33.108
76	1:38.973	2:23.846
82	1:40.260	2:24.722
99	1:41.328	2:25.559
95	1:45.019	2:24.961
85	2:00.144	2:30.822
8	2:00.263	2:28.609
68	2:00.492	2:30.941
36	2:08.728	2:31.306

LAP 5 @ 13:13:24.807

NO	BEHIND	LAP TIME
57		2:09.715
6	0.060	2:09.609
30	1.443	2:09.016
120	2.611	2:11.293
22	1 Lap	2:33.901
18	1 Lap	2:30.029
45	1 Lap	2:37.535
51	1 Lap	2:37.633
42	20.943	2:13.790
77	1 Lap	2:35.161
123	39.295	2:18.585
20	1 Lap	2:51.944
38	1 Lap	2:43.454
39	1 Lap	2:42.784
96	1 Lap	2:43.080
16	49.953	2:20.027
23	50.735	2:20.687
7	1:08.290	2:22.440
44	1:10.699	2:22.330
12	1:18.264	2:25.742
94	1 Lap	2:50.789
19	1 Lap	2:57.018
78	1:50.029	2:31.210
41	1:51.300	2:32.801
76	1:53.424	2:24.166
82	1:54.297	2:23.752
99	1:58.665	2:27.052
95	2:01.142	2:25.838
29	1 Lap	3:00.111

LAP 6 @ 13:15:33.835

NO	BEHIND	LAP TIME
6		2:08.968
70	2 Laps	3:03.002
57	1.400	2:10.428
120	2.295	2:08.712
30	2.407	2:09.992
8	1 Lap	2:27.735
85	1 Lap	2:29.004
68	1 Lap	2:29.586
36	1 Lap	2:31.714
42	26.502	2:14.587
22	1 Lap	2:33.710
18	1 Lap	2:29.742
51	1 Lap	2:37.038
45	1 Lap	2:37.410
123	49.499	2:19.232
16	59.584	2:18.659
23	1:00.083	2:18.376
38	1 Lap	2:44.176
7	1:20.573	2:21.311
96	1 Lap	2:42.179
39	1 Lap	2:43.262
44	1:23.346	2:21.675
12	1:34.418	2:25.182
20	1 Lap	3:03.205
94	1 Lap	2:52.001

LAP 7 @ 13:17:43.171

NO	BEHIND	LAP TIME
6		2:09.336
82	1 Lap	2:25.286
78	1 Lap	2:29.598
76	1 Lap	2:26.461
57	1.723	2:09.659
120	2.088	2:09.129
30	4.222	2:11.151
41	1 Lap	2:32.901
99	1 Lap	2:27.099
95	1 Lap	2:26.861
19	2 Laps	2:55.449
8	1 Lap	2:28.162
85	1 Lap	2:27.670
68	1 Lap	2:29.850
42	31.963	2:14.797
36	1 Lap	2:32.258
29	2 Laps	3:00.515
18	1 Lap	2:28.783
70	2 Laps	3:02.221
22	1 Lap	2:33.115
123	1:00.231	2:20.068
16	1:07.994	2:17.746
23	1:08.554	2:17.807
51	1 Lap	2:35.165
45	1 Lap	2:35.103
7	1:32.134	2:20.897
44	1:35.096	2:21.086
12	1:51.062	2:25.980
38	1 Lap	2:41.939
96	1 Lap	2:40.692
39	1 Lap	2:45.706
94	1 Lap	2:49.433

Weather / Track : Cloudy / Dry

Snetterton 300
Circuit Length = 2.9689 miles
Start: 13:02 Flag 13:17 End: 13:20

Results can be found at www.tsl-timing.com

Printed - 13:25 Sunday, 07 September 2014

BMCRC - MRO Championships 2014 - Rnd 8 @ Snetterton 300

2 Stroke GP Series & Freshdrop BMZRC 250 MZ

RACE 9 - LAP ANALYSIS

DIFF = Difference To Personal Best Lap

P1 6 Matt BARBER

LAP	LAP TIME		DIFF	MPH	TIME OF DAY
1 -	2:17.008		8.040	78.01	13:04:44.935
2 -	2:10.611		1.643	81.83	13:06:55.546
3 -	2:09.647		0.679	82.43	13:09:05.193
4 -	2:10.065		1.097	82.17	13:11:15.258
5 -	2:09.609	(3)	0.641	82.46	13:13:24.867
6 -	***2:08.968***	**(1)**		***82.87***	***13:15:33.835***
7 -	2:09.336	(2)	0.368	82.63	13:17:43.171

P2 57 Ewan HAMILTON

LAP	LAP TIME		DIFF	MPH	TIME OF DAY
1 -	2:17.342		7.988	77.82	13:04:45.269
2 -	2:10.534		1.180	81.87	13:06:55.803
3 -	2:09.935		0.581	82.25	13:09:05.738
4 -	***2:09.354***	**(1)**		***82.62***	***13:11:15.092***
5 -	2:09.715	(3)	0.361	82.39	13:13:24.807
6 -	2:10.428		1.074	81.94	13:15:35.235
7 -	2:09.659	(2)	0.305	82.43	13:17:44.894

P3 120 Gordon DORSET

LAP	LAP TIME		DIFF	MPH	TIME OF DAY
1 -	2:15.898		7.186	78.64	13:04:43.825
2 -	2:09.894		1.182	82.28	13:06:53.719
3 -	2:13.165		4.453	80.26	13:09:06.884
4 -	2:09.241	(3)	0.529	82.69	13:11:16.125
5 -	2:11.293		2.581	81.40	13:13:27.418
6 -	***2:08.712***	**(1)**		***83.03***	***13:15:36.130***
7 -	2:09.129	(2)	0.417	82.77	13:17:45.259

P4 30 Dean STIMPSON

LAP	LAP TIME		DIFF	MPH	TIME OF DAY
1 -	2:17.425		8.409	77.77	13:04:45.352
2 -	2:10.725		1.709	81.76	13:06:56.077
3 -	2:10.853		1.837	81.68	13:09:06.930
4 -	2:10.304	(3)	1.288	82.02	13:11:17.234
5 -	***2:09.016***	**(1)**		***82.84***	***13:13:26.250***
6 -	2:09.992	(2)	0.976	82.22	13:15:36.242
7 -	2:11.151		2.135	81.49	13:17:47.393

P5 42 Peter THORNE

LAP	LAP TIME		DIFF	MPH	TIME OF DAY
1 -	2:23.177		10.411	74.64	13:04:51.104
2 -	***2:12.766***	**(1)**		***80.50***	***13:07:03.870***
3 -	2:13.154	(2)	0.388	80.26	13:09:17.024
4 -	2:14.936		2.170	79.20	13:11:31.960
5 -	2:13.790	(3)	1.024	79.88	13:13:45.750
6 -	2:14.587		1.821	79.41	13:16:00.337
7 -	2:14.797		2.031	79.29	13:18:15.134

P6 123 Mark STEPHENSON

LAP	LAP TIME		DIFF	MPH	TIME OF DAY
1 -	2:23.631		6.494	74.41	13:04:51.558
2 -	2:17.666	(2)	0.529	77.63	13:07:09.224
3 -	***2:17.137***	**(1)**		***77.93***	***13:09:26.361***
4 -	2:19.156		2.019	76.80	13:11:45.517
5 -	2:18.585	(3)	1.448	77.12	13:14:04.102
6 -	2:19.232		2.095	76.76	13:16:23.334
7 -	2:20.068		2.931	76.30	13:18:43.402

DIFF = Difference To Personal Best Lap

P7 16 Dan WALLING

LAP	LAP TIME		DIFF	MPH	TIME OF DAY
1 -	2:25.939		8.193	73.23	13:04:53.866
2 -	2:21.256		3.510	75.66	13:07:15.122
3 -	2:20.324		2.578	76.16	13:09:35.446
4 -	2:19.287	(3)	1.541	76.73	13:11:54.733
5 -	2:20.027		2.281	76.32	13:14:14.760
6 -	2:18.659	(2)	0.913	77.08	13:16:33.419
7 -	***2:17.746***	**(1)**		***77.59***	***13:18:51.165***

P8 23 Sam LLEWELLYN

LAP	LAP TIME		DIFF	MPH	TIME OF DAY
1 -	2:27.689		9.882	72.36	13:04:55.616
2 -	2:19.832		2.025	76.43	13:07:15.448
3 -	2:20.061		2.254	76.31	13:09:35.509
4 -	2:19.346	(3)	1.539	76.70	13:11:54.855
5 -	2:20.687		2.880	75.97	13:14:15.542
6 -	2:18.376	(2)	0.569	77.23	13:16:33.918
7 -	***2:17.807***	**(1)**		***77.55***	***13:18:51.725***

P9 7 Paul STREETS

LAP	LAP TIME		DIFF	MPH	TIME OF DAY
1 -	2:31.342		10.445	70.62	13:04:59.269
2 -	2:24.759		3.862	73.83	13:07:24.028
3 -	2:23.561		2.664	74.44	13:09:47.589
4 -	2:23.068		2.171	74.70	13:12:10.657
5 -	2:22.440	(3)	1.543	75.03	13:14:33.097
6 -	2:21.311	(2)	0.414	75.63	13:16:54.408
7 -	***2:20.897***	**(1)**		***75.85***	***13:19:15.305***

P10 44 Stephen DUNN

LAP	LAP TIME		DIFF	MPH	TIME OF DAY
1 -	2:32.410		11.324	70.12	13:05:00.337
2 -	2:25.022		3.936	73.69	13:07:25.359
3 -	2:24.350		3.264	74.04	13:09:49.709
4 -	2:23.467		2.381	74.49	13:12:13.176
5 -	2:22.330	(3)	1.244	75.09	13:14:35.506
6 -	2:21.675	(2)	0.589	75.44	13:16:57.181
7 -	***2:21.086***	**(1)**		***75.75***	***13:19:18.267***

P11 12 John HIORNS

LAP	LAP TIME		DIFF	MPH	TIME OF DAY
1 -	2:33.736		9.226	69.52	13:05:01.663
2 -	***2:24.510***	**(1)**		***73.96***	***13:07:26.173***
3 -	2:24.811	(2)	0.301	73.80	13:09:50.984
4 -	2:26.345		1.835	73.03	13:12:17.329
5 -	2:25.742		1.232	73.33	13:14:43.071
6 -	2:25.182	(3)	0.672	73.61	13:17:08.253
7 -	2:25.980		1.470	73.21	13:19:34.233

P12 82 Mark TAYLOR

LAP	LAP TIME		DIFF	MPH	TIME OF DAY
1 -	3:12.865		49.113	55.41	13:05:40.792
2 -	2:25.146		1.394	73.63	13:08:05.938
3 -	2:24.692	(2)	0.940	73.86	13:10:30.630
4 -	2:24.722	(3)	0.970	73.85	13:12:55.352
5 -	***2:23.752***	**(1)**		***74.35***	***13:15:19.104***
6 -	2:25.286		1.534	73.56	13:17:44.390

Weather / Track : Cloudy / Dry

Snetterton 300
Circuit Length = 2.9689 miles
Start: 13:02 Flag 13:17 End: 13:20

BMCRC - MRO Championships 2014 - Rnd 8 @ Snetterton 300

2 Stroke GP Series & Freshdrop BMZRC 250 MZ

RACE 9 - LAP ANALYSIS

DIFF = Difference To Personal Best Lap

P13 78 Virginia POWER

LAP	LAP TIME		DIFF	MPH	TIME OF DAY
1 -	2:39.986		10.388	66.80	13:05:07.913
2 -	2:31.503		1.905	70.54	13:07:39.416
3 -	2:31.102	(2)	1.504	70.73	13:10:10.518
4 -	2:33.108		3.510	69.80	13:12:43.626
5 -	2:31.210	(3)	1.612	70.68	13:15:14.836
6 -	***2:29.598***	**(1)**		***71.44***	***13:17:44.434***

P14 76 Pete WOODALL

LAP	LAP TIME		DIFF	MPH	TIME OF DAY
1 -	3:13.003		49.157	55.37	13:05:40.930
2 -	2:24.398	(3)	0.552	74.01	13:08:05.328
3 -	2:24.891		1.045	73.76	13:10:30.219
4 -	***2:23.846***	**(1)**		***74.30***	***13:12:54.065***
5 -	2:24.166	(2)	0.320	74.13	13:15:18.231
6 -	2:26.461		2.615	72.97	13:17:44.692

P15 41 Paul BOWLING

LAP	LAP TIME		DIFF	MPH	TIME OF DAY
1 -	2:38.204		6.540	67.55	13:05:06.131
2 -	***2:31.664***	**(1)**		***70.47***	***13:07:37.795***
3 -	2:32.318	(2)	0.654	70.16	13:10:10.113
4 -	2:33.193		1.529	69.76	13:12:43.306
5 -	2:32.801	(3)	1.137	69.94	13:15:16.107
6 -	2:32.901		1.237	69.90	13:17:49.008

P16 99 Reece BALDWIN

LAP	LAP TIME		DIFF	MPH	TIME OF DAY
1 -	3:13.420		48.876	55.25	13:05:41.347
2 -	2:24.970	(2)	0.426	73.72	13:08:06.317
3 -	***2:24.544***	**(1)**		***73.94***	***13:10:30.861***
4 -	2:25.559	(3)	1.015	73.42	13:12:56.420
5 -	2:27.052		2.508	72.68	13:15:23.472
6 -	2:27.099		2.555	72.65	13:17:50.571

P17 95 Chris ROGERS

LAP	LAP TIME		DIFF	MPH	TIME OF DAY
1 -	3:15.318		50.357	54.72	13:05:43.245
2 -	2:26.418		1.457	72.99	13:08:09.663
3 -	2:25.487	(2)	0.526	73.46	13:10:35.150
4 -	***2:24.961***	**(1)**		***73.73***	***13:13:00.111***
5 -	2:25.838	(3)	0.877	73.28	13:15:25.949
6 -	2:26.861		1.900	72.77	13:17:52.810

P18 8 Pete MANNERING

LAP	LAP TIME		DIFF	MPH	TIME OF DAY
1 -	3:21.221		53.486	53.11	13:05:49.148
2 -	2:29.331		1.596	71.57	13:08:18.479
3 -	2:28.267	(3)	0.532	72.08	13:10:46.746
4 -	2:28.609		0.874	71.92	13:13:15.355
5 -	***2:27.735***	**(1)**		***72.34***	***13:15:43.090***
6 -	2:28.162	(2)	0.427	72.13	13:18:11.252

P19 85 Andrew WALES

LAP	LAP TIME	DIFF	MPH	TIME OF DAY
1 -	3:17.303	49.633	54.17	13:05:45.230

DIFF = Difference To Personal Best Lap

2 -	2:29.265 (3)	1.595	71.60	13:08:14.495
3 -	2:29.919	2.249	71.29	13:10:44.414
4 -	2:30.822	3.152	70.86	13:13:15.236
5 -	2:29.004 (2)	1.334	71.73	13:15:44.240
6 -	***2:27.670*** **(1)**		***72.37***	***13:18:11.910***

P20 68 Graham GARRIQUES

LAP	LAP TIME		DIFF	MPH	TIME OF DAY
1 -	3:18.403		49.603	53.87	13:05:46.330
2 -	***2:28.800***	**(1)**		***71.82***	***13:08:15.130***
3 -	2:29.513	(2)	0.713	71.48	13:10:44.643
4 -	2:30.941		2.141	70.80	13:13:15.584
5 -	2:29.586	(3)	0.786	71.45	13:15:45.170
6 -	2:29.850		1.050	71.32	13:18:15.020

P21 36 Joe BALDRY

LAP	LAP TIME		DIFF	MPH	TIME OF DAY
1 -	3:21.878		50.777	52.94	13:05:49.805
2 -	***2:31.101***	**(1)**		***70.73***	***13:08:20.906***
3 -	2:31.608	(3)	0.507	70.49	13:10:52.514
4 -	2:31.306	(2)	0.205	70.63	13:13:23.820
5 -	2:31.714		0.613	70.44	13:15:55.534
6 -	2:32.258		1.157	70.19	13:18:27.792

P22 18 Barry GREEN

LAP	LAP TIME		DIFF	MPH	TIME OF DAY
1 -	3:31.952		1:03.169	50.42	13:05:59.879
2 -	2:32.375		3.592	70.14	13:08:32.254
3 -	2:32.013		3.230	70.31	13:11:04.267
4 -	2:30.029	(3)	1.246	71.24	13:13:34.296
5 -	2:29.742	(2)	0.959	71.37	13:16:04.038
6 -	***2:28.783***	**(1)**		***71.83***	***13:18:32.821***

P23 22 Simon FINCH

LAP	LAP TIME		DIFF	MPH	TIME OF DAY
1 -	3:21.256		48.141	53.10	13:05:49.183
2 -	2:33.620	(3)	0.505	69.57	13:08:22.803
3 -	2:33.386	(2)	0.271	69.68	13:10:56.189
4 -	2:33.901		0.786	69.44	13:13:30.090
5 -	2:33.710		0.595	69.53	13:16:03.800
6 -	***2:33.115***	**(1)**		***69.80***	***13:18:36.915***

P24 51 Andy SMITH

LAP	LAP TIME		DIFF	MPH	TIME OF DAY
1 -	3:26.106		50.941	51.85	13:05:54.033
2 -	2:36.421	(2)	1.256	68.32	13:08:30.454
3 -	2:37.245		2.080	67.97	13:11:07.699
4 -	2:37.633		2.468	67.80	13:13:45.332
5 -	2:37.038	(3)	1.873	68.06	13:16:22.370
6 -	***2:35.165***	**(1)**		***68.88***	***13:18:57.535***

P25 45 Charlotte MORTON

LAP	LAP TIME		DIFF	MPH	TIME OF DAY
1 -	3:22.827		47.724	52.69	13:05:50.754
2 -	2:38.816		3.713	67.29	13:08:29.570
3 -	2:37.997		2.894	67.64	13:11:07.567
4 -	2:37.535	(3)	2.432	67.84	13:13:45.102
5 -	2:37.410	(2)	2.307	67.89	13:16:22.512
6 -	***2:35.103***	**(1)**		***68.90***	***13:18:57.615***

Weather / Track : Cloudy / Dry

Snetterton 300
Circuit Length = 2.9689 miles
Start: 13:02 Flag 13:17 End: 13:20

BMCRC - MRO Championships 2014 - Rnd 8 @ Snetterton 300

2 Stroke GP Series & Freshdrop BMZRC 250 MZ

RACE 9 - LAP ANALYSIS

DIFF = Difference To Personal Best Lap

P26 38 Chris PETTET

LAP	LAP TIME		DIFF	MPH	TIME OF DAY
1 -	3:31.933		49.994	50.43	13:05:59.860
2 -	2:42.068	**(2)**	0.129	65.94	13:08:41.928
3 -	2:44.105		2.166	65.12	13:11:26.033
4 -	2:43.454	**(3)**	1.515	65.38	13:14:09.487
5 -	2:44.176		2.237	65.10	13:16:53.663
6 -	***2:41.939***	**(1)**		***66.00***	***13:19:35.602***

P27 96 Chris KENT

LAP	LAP TIME		DIFF	MPH	TIME OF DAY
1 -	3:36.538		55.846	49.35	13:06:04.465
2 -	2:43.549		2.857	65.35	13:08:48.014
3 -	2:43.588		2.896	65.33	13:11:31.602
4 -	2:43.080	**(3)**	2.388	65.53	13:14:14.682
5 -	2:42.179	**(2)**	1.487	65.90	13:16:56.861
6 -	***2:40.692***	**(1)**		***66.51***	***13:19:37.553***

P28 39 Patrick SMITH

LAP	LAP TIME		DIFF	MPH	TIME OF DAY
1 -	3:35.529		52.745	49.58	13:06:03.456
2 -	2:43.342	**(3)**	0.558	65.43	13:08:46.798
3 -	2:44.118		1.334	65.12	13:11:30.916
4 -	***2:42.784***	**(1)**		***65.65***	***13:14:13.700***
5 -	2:43.262	**(2)**	0.478	65.46	13:16:56.962
6 -	2:45.706		2.922	64.50	13:19:42.668

P29 94 Russell PETERS

LAP	LAP TIME		DIFF	MPH	TIME OF DAY
1 -	3:49.284		1:02.094	46.61	13:06:17.211
2 -	2:51.058		3.868	62.48	13:09:08.269
3 -	***2:47.190***	**(1)**		***63.92***	***13:11:55.459***
4 -	2:50.789	**(3)**	3.599	62.58	13:14:46.248
5 -	2:52.001		4.811	62.13	13:17:38.249
6 -	2:49.433	**(2)**	2.243	63.08	13:20:27.682

P30 19 Dave HIGGINS

LAP	LAP TIME		DIFF	MPH	TIME OF DAY
1 -	3:46.731		51.282	47.13	13:06:14.658
2 -	2:56.780	**(2)**	1.331	60.45	13:09:11.438
3 -	2:56.857	**(3)**	1.408	60.43	13:12:08.295
4 -	2:57.018		1.569	60.37	13:15:05.313
5 -	***2:55.449***	**(1)**		***60.91***	***13:18:00.762***

P31 29 Tim GRIGGS

LAP	LAP TIME		DIFF	MPH	TIME OF DAY
1 -	3:57.160		57.049	45.06	13:06:25.087
2 -	3:03.033	**(3)**	2.922	58.39	13:09:28.120
3 -	3:03.872		3.761	58.12	13:12:31.992
4 -	***3:00.111***	**(1)**		***59.34***	***13:15:32.103***
5 -	3:00.515	**(2)**	0.404	59.20	13:18:32.618

P32 70 Connor HALL

LAP	LAP TIME		DIFF	MPH	TIME OF DAY
1 -	3:54.100		51.879	45.65	13:06:22.027
2 -	3:04.181	**(3)**	1.960	58.03	13:09:26.208
3 -	3:04.746		2.525	57.85	13:12:30.954

DIFF = Difference To Personal Best Lap

4 -	3:03.002	**(2)**	0.781	58.40	13:15:33.956
5 -	***3:02.221***	**(1)**		***58.65***	***13:18:36.177***

P33 20 Chris WATSON

LAP	LAP TIME		DIFF	MPH	TIME OF DAY
1 -	3:30.683		52.994	50.73	13:05:58.610
2 -	***2:37.689***	**(1)**		***67.77***	***13:08:36.299***
3 -	2:37.828	**(2)**	0.139	67.71	13:11:14.127
4 -	2:51.944	**(3)**	14.255	62.16	13:14:06.071
5 -	3:03.205		25.516	58.33	13:17:09.276

P34 77 Dan BURDETT

LAP	LAP TIME		DIFF	MPH	TIME OF DAY
1 -	3:31.447		56.286	50.54	13:05:59.374
2 -	2:37.346	**(3)**	2.185	67.92	13:08:36.720
3 -	2:36.453	**(2)**	1.292	68.31	13:11:13.173
4 -	***2:35.161***	**(1)**		***68.88***	***13:13:48.334***

P35 47 Richard FAYERS

LAP	LAP TIME		DIFF	MPH	TIME OF DAY
1 -	3:46.065	**(2)**	1:01.005	47.27	13:06:13.992
2 -	***2:45.060***	**(1)**		***64.75***	***13:08:59.052***

P36 58 Chris ROSE

LAP	LAP TIME		DIFF	MPH	TIME OF DAY
1 -	***2:24.211***	**(1)**		***74.11***	***13:04:52.138***

P37 91 Keith TERRY

LAP	LAP TIME		DIFF	MPH	TIME OF DAY
1 -	***3:33.281***	**(1)**		***50.11***	***13:06:01.208***

Weather / Track : Cloudy / Dry

Snetterton 300
Circuit Length = 2.9689 miles
Start: 13:02 Flag 13:17 End: 13:20

BMCRC - MRO Championships 2014 - Rnd 8 @ Snetterton 300

2 Stroke GP Series & Freshdrop BMZRC 250 MZ

RACE 18 - GRID

ROW 15	45 69 Paul ROBSON	44 91 Keith TERRY	43 47 Richard FAYERS
ROW 14	42 77 Dan BURDETT	41 20 Chris WATSON	40 70 Connor HALL
ROW 13	39 29 Tim GRIGGS	38 19 Dave HIGGINS	37 94 Russell PETERS
ROW 12	36 39 Patrick SMITH	35 96 Chris KENT	34 38 Chris PETTET
ROW 11	33 45 Charlotte MORTON	32 51 Andy SMITH	31 22 Simon FINCH
ROW 10	30 18 Barry GREEN	29 36 Joe BALDRY	28 68 Graham GARRIQUES
ROW 9	27 85 Andrew WALES	26 8 Pete MANNERING	25 95 Chris ROGERS
ROW 8	24 99 Reece BALDWIN	23 76 Pete WOODALL	22 82 Mark TAYLOR
ROW 7			
ROW 6			
ROW 5	15 9 Dave COOPER	14 58 Chris ROSE	13 41 Paul BOWLING
ROW 4	12 78 Virginia POWER	11 12 John HIORNS	10 44 Stephen DUNN
ROW 3	9 7 Paul STREETS	8 23 Sam LLEWELLYN	7 16 Dan WALLING
ROW 2	6 123 Mark STEPHENSON	5 42 Peter THORNE	4 30 Dean STIMPSON
ROW 1	3 120 Gordon DORSET	2 57 Ewan HAMILTON	1 6 Matt BARBER

Pole

Snetterton 300
Circuit Length = 2.9689 miles

These results are provisional until the conclusion of any judicial and technical matters.

Clerk Of Course :		Timekeeper :

Results can be found at www.tsl-timing.com

Printed - 13:27 Sunday, 07 September 2014

TIMING SOLUTIONS LTD

BMCRC - MRO Championships 2014 - Rnd 8 @ Snetterton 300

2 Stroke GP Series

RACE 18 - CLASSIFICATION

POS	NO	CL	PIC	NAME	ENTRY	LAPS	TIME	GAP	DIFF	MPH	BEST	ON
1	**30**	GPF	1	Dean STIMPSON	Honda 125 RS -	**7**	15:22.382			81.11	**2:09.902**	7
2	**120**	GP	1	Gordon DORSET	Yamaha 250 TZ -	**7**	15:25.944	**3.562**	3.562	80.80	**2:09.921**	5
3	**23**	GPF	2	Sam LLEWELLYN	Honda 125 RS - Mammoth M/sport	**7**	16:14.257	**51.875**	48.313	76.79	**2:16.971**	5
4	**16**	GPF	3	Dan WALLING	Honda 125 RS -	**7**	16:25.296	**1:02.914**	11.039	75.93	**2:18.277**	3
5	**123**	GPF	4	Mark STEPHENSON	Kawasaki 250 KR1S -	**7**	16:26.431	**1:04.049**	1.135	75.84	**2:19.488**	7
6	**7**	GP	2	Paul STREETS	Suzuki 500 RG - Phil Lovett	**7**	16:43.960	**1:21.578**	17.529	74.52	**2:20.446**	5
7	**12**	GP	3	John HIORNS	Yamaha 350 TZ -	**7**	17:08.260	**1:45.878**	24.300	72.76	**2:25.346**	4
8	**57**	GP	4	Ewan HAMILTON	Yamaha 250 TZ -	**7**	17:08.644	**1:46.262**	0.384	72.73	**2:15.121**	7
9	**44**	GP	5	Stephen DUNN	Honda 400 NSR -	**7**	17:14.045	**1:51.663**	5.401	72.35	**2:25.057**	6
10	**41**	GPF	5	Paul BOWLING	Yamaha 250 3XV -	**6**	15:29.429	**1 Lap**	1 Lap	68.99	**2:32.351**	6
11	**78**	GPF	6	Virginia POWER	Kawasaki 250 KR1S -	**6**	15:32.524	**1 Lap**	3.095	68.76	**2:32.992**	5
12	**42**	GP	6	Peter THORNE	Yamaha 250 TZ - Aspire Classic Restorations	**6**	15:34.514	**1 Lap**	1.990	68.62	**2:15.077**	2

FASTEST LAP

30	GPF	Dean STIMPSON	Honda 125 RS -	**7**	2:09.902	82.27 mph	132.41 kph
120	GP	Gordon DORSET	Yamaha 250 TZ -	**5**	2:09.921	82.26 mph	132.39 kph

Weather / Track : Cloudy / Dry

These results are provisional until the conclusion of any judicial and technical matters.

Snetterton 300
Circuit Length = 2.9689 miles
Start: 17:09 Flag 17:24 End: 17:26

Clerk Of Course :		Timekeeper :

Results can be found at www.tsl-timing.com

Printed - 17:27 Sunday, 07 September 2014

TSL SPORTS TIMING
TIMING SOLUTIONS LTD

BMCRC - MRO Championships 2014 - Rnd 8 @ Snetterton 300

2 Stroke GP Series

RACE 18 - LAP CHART

LAP 1 @ 17:11:49.590

NO	BEHIND	LAP TIME
30		2:18.059
42	1.627	2:19.686
120	1.867	2:19.926
123	7.392	2:25.451
16	8.512	2:26.571
23	8.719	2:26.778
12	14.609	2:32.668
7	15.848	2:33.907
44	17.604	2:35.663
41	23.093	2:41.152
78	25.266	2:43.325
57	1:14.647	3:32.706

LAP 2 @ 17:14:00.900

NO	BEHIND	LAP TIME
30		2:11.310
120	0.879	2:10.322
42	5.394	2:15.077
123	16.241	2:20.159
16	18.317	2:21.115
23	18.350	2:20.941
7	28.868	2:24.330
12	29.113	2:25.814
44	34.235	2:27.941
41	46.596	2:34.813
78	47.858	2:33.902
57	1:20.090	2:16.753

LAP 3 @ 17:16:12.077

NO	BEHIND	LAP TIME
30		2:11.177
120	0.123	2:10.421
42	10.014	2:15.797
23	24.182	2:17.009
123	25.189	2:20.125
16	25.417	2:18.277
7	39.199	2:21.508
12	43.624	2:25.688
44	50.928	2:27.870
41	1:09.370	2:33.951
78	1:10.464	2:33.783
57	1:24.924	2:16.011

LAP 4 @ 17:18:22.790

NO	BEHIND	LAP TIME
120		2:10.590
30	0.075	2:10.788
23	31.150	2:17.681
123	34.232	2:19.756
16	34.388	2:19.684
7	48.999	2:20.513
12	58.257	2:25.346
44	1:06.578	2:26.363
57	1:31.041	2:16.830
41	1:31.562	2:32.905
78	1:32.956	2:33.205
42	2:09.740	4:10.439

LAP 5 @ 17:20:32.711

NO	BEHIND	LAP TIME
120		2:09.921
30	0.980	2:10.826
23	38.200	2:16.971
16	43.900	2:19.433
123	44.915	2:20.604
7	59.524	2:20.446
12	1:13.757	2:25.421
44	1:22.424	2:25.767
57	1:36.717	2:15.597
41	1:55.898	2:34.257
78	1:56.027	2:32.992

LAP 6 @ 17:22:44.011

NO	BEHIND	LAP TIME
30		2:10.320
120	0.414	2:11.714
42	1 Lap	2:17.170
23	44.386	2:17.486
16	53.789	2:21.189
123	54.463	2:20.848
7	1:09.669	2:21.445
12	1:28.774	2:26.317
44	1:36.181	2:25.057
57	1:41.043	2:15.626

LAP 7 @ 17:24:53.913

NO	BEHIND	LAP TIME
30		2:09.902
120	3.562	2:13.050
41	1 Lap	2:32.351
78	1 Lap	2:35.317
42	1 Lap	2:16.345
23	51.875	2:17.391
16	1:02.914	2:19.027
123	1:04.049	2:19.488
7	1:21.578	2:21.811
12	1:45.878	2:27.006
57	1:46.262	2:15.121
44	1:51.663	2:25.384

Weather / Track : Cloudy / Dry

Snetterton 300
Circuit Length = 2.9689 miles
Start: 17:09 Flag 17:24 End: 17:26

Results can be found at www.tsl-timing.com

Printed - 17:28 Sunday, 07 September 2014

BMCRC - MRO Championships 2014 - Rnd 8 @ Snetterton 300

2 Stroke GP Series

RACE 18 - LAP ANALYSIS

DIFF = Difference To Personal Best Lap

P1 30 Dean STIMPSON

LAP	LAP TIME		DIFF	MPH	TIME OF DAY
1 -	2:18.059		8.157	77.41	17:11:49.590
2 -	2:11.310		1.408	81.39	17:14:00.900
3 -	2:11.177		1.275	81.47	17:16:12.077
4 -	2:10.788	(3)	0.886	81.72	17:18:22.865
5 -	2:10.826		0.924	81.69	17:20:33.691
6 -	2:10.320	(2)	0.418	82.01	17:22:44.011
7 -	***2:09.902***	**(1)**		***82.27***	***17:24:53.913***

P2 120 Gordon DORSET

LAP	LAP TIME		DIFF	MPH	TIME OF DAY
1 -	2:19.926		10.005	76.38	17:11:51.457
2 -	2:10.322	(2)	0.401	82.01	17:14:01.779
3 -	2:10.421	(3)	0.500	81.95	17:16:12.200
4 -	2:10.590		0.669	81.84	17:18:22.790
5 -	***2:09.921***	**(1)**		***82.26***	***17:20:32.711***
6 -	2:11.714		1.793	81.14	17:22:44.425
7 -	2:13.050		3.129	80.33	17:24:57.475

P3 23 Sam LLEWELLYN

LAP	LAP TIME		DIFF	MPH	TIME OF DAY
1 -	2:26.778		9.807	72.81	17:11:58.309
2 -	2:20.941		3.970	75.83	17:14:19.250
3 -	2:17.009	(2)	0.038	78.01	17:16:36.259
4 -	2:17.681		0.710	77.62	17:18:53.940
5 -	***2:16.971***	**(1)**		***78.03***	***17:21:10.911***
6 -	2:17.486		0.515	77.73	17:23:28.397
7 -	2:17.391	(3)	0.420	77.79	17:25:45.788

P4 16 Dan WALLING

LAP	LAP TIME		DIFF	MPH	TIME OF DAY
1 -	2:26.571		8.294	72.92	17:11:58.102
2 -	2:21.115		2.838	75.74	17:14:19.217
3 -	***2:18.277***	**(1)**		***77.29***	***17:16:37.494***
4 -	2:19.684		1.407	76.51	17:18:57.178
5 -	2:19.433	(3)	1.156	76.65	17:21:16.611
6 -	2:21.189		2.912	75.70	17:23:37.800
7 -	2:19.027	(2)	0.750	76.87	17:25:56.827

P5 123 Mark STEPHENSON

LAP	LAP TIME		DIFF	MPH	TIME OF DAY
1 -	2:25.451		5.963	73.48	17:11:56.982
2 -	2:20.159		0.671	76.25	17:14:17.141
3 -	2:20.125	(3)	0.637	76.27	17:16:37.266
4 -	2:19.756	(2)	0.268	76.47	17:18:57.022
5 -	2:20.604		1.116	76.01	17:21:17.626
6 -	2:20.848		1.360	75.88	17:23:38.474
7 -	***2:19.488***	**(1)**		***76.62***	***17:25:57.962***

P6 7 Paul STREETS

LAP	LAP TIME		DIFF	MPH	TIME OF DAY
1 -	2:33.907		13.461	69.44	17:12:05.438
2 -	2:24.330		3.884	74.05	17:14:29.768
3 -	2:21.508		1.062	75.52	17:16:51.276
4 -	2:20.513	(2)	0.067	76.06	17:19:11.789
5 -	***2:20.446***	**(1)**		***76.10***	***17:21:32.235***
6 -	2:21.445	(3)	0.999	75.56	17:23:53.680
7 -	2:21.811		1.365	75.36	17:26:15.491

DIFF = Difference To Personal Best Lap

P7 12 John HIORNS

LAP	LAP TIME		DIFF	MPH	TIME OF DAY
1 -	2:32.668		7.322	70.00	17:12:04.199
2 -	2:25.814		0.468	73.29	17:14:30.013
3 -	2:25.688	(3)	0.342	73.36	17:16:55.701
4 -	***2:25.346***	**(1)**		***73.53***	***17:19:21.047***
5 -	2:25.421	(2)	0.075	73.49	17:21:46.468
6 -	2:26.317		0.971	73.04	17:24:12.785
7 -	2:27.006		1.660	72.70	17:26:39.791

P8 57 Ewan HAMILTON

LAP	LAP TIME		DIFF	MPH	TIME OF DAY
1 -	3:32.706		1:17.585	50.24	17:13:04.237
2 -	2:16.753		1.632	78.15	17:15:20.990
3 -	2:16.011		0.890	78.58	17:17:37.001
4 -	2:16.830		1.709	78.11	17:19:53.831
5 -	2:15.597	(2)	0.476	78.82	17:22:09.428
6 -	2:15.626	(3)	0.505	78.80	17:24:25.054
7 -	***2:15.121***	**(1)**		***79.10***	***17:26:40.175***

P9 44 Stephen DUNN

LAP	LAP TIME		DIFF	MPH	TIME OF DAY
1 -	2:35.663		10.606	68.66	17:12:07.194
2 -	2:27.941		2.884	72.24	17:14:35.135
3 -	2:27.870		2.813	72.28	17:17:03.005
4 -	2:26.363		1.306	73.02	17:19:29.368
5 -	2:25.767	(3)	0.710	73.32	17:21:55.135
6 -	***2:25.057***	**(1)**		***73.68***	***17:24:20.192***
7 -	2:25.384	(2)	0.327	73.51	17:26:45.576

P10 41 Paul BOWLING

LAP	LAP TIME		DIFF	MPH	TIME OF DAY
1 -	2:41.152		8.801	66.32	17:12:12.683
2 -	2:34.813		2.462	69.03	17:14:47.496
3 -	2:33.951	(3)	1.600	69.42	17:17:21.447
4 -	2:32.905	(2)	0.554	69.90	17:19:54.352
5 -	2:34.257		1.906	69.28	17:22:28.609
6 -	***2:32.351***	**(1)**		***70.15***	***17:25:00.960***

P11 78 Virginia POWER

LAP	LAP TIME		DIFF	MPH	TIME OF DAY
1 -	2:43.325		10.333	65.44	17:12:14.856
2 -	2:33.902		0.910	69.44	17:14:48.758
3 -	2:33.783	(3)	0.791	69.50	17:17:22.541
4 -	2:33.205	(2)	0.213	69.76	17:19:55.746
5 -	***2:32.992***	**(1)**		***69.86***	***17:22:28.738***
6 -	2:35.317		2.325	68.81	17:25:04.055

P12 42 Peter THORNE

LAP	LAP TIME		DIFF	MPH	TIME OF DAY
1 -	2:19.686		4.609	76.51	17:11:51.217
2 -	***2:15.077***	**(1)**		***79.12***	***17:14:06.294***
3 -	2:15.797	(2)	0.720	78.70	17:16:22.091
4 -	4:10.439		1:55.362	42.67	17:20:32.530
5 -	2:17.170		2.093	77.91	17:22:49.700
6 -	2:16.345	(3)	1.268	78.38	17:25:06.045

Weather / Track : Cloudy / Dry

Snetterton 300
Circuit Length = 2.9689 miles
Start: 17:09 Flag 17:24 End: 17:26

Results can be found at www.tsl-timing.com

Printed - 17:28 Sunday, 07 September 2014

FreshDrop
Delivering freshness to your door LTD

BMCRC - MRO Championships 2014 - Rnd 8 @ Snetterton 300

Freshdrop BMZRC 250 MZ

RACE 19 - CLASSIFICATION

POS	NO	NAME	ENTRY	LAPS	TIME	GAP	DIFF	MPH	BEST	ON
1	**82**	**Mark TAYLOR**	MZ - Tony Holmshaw	**7**	16:59.969			73.35	**2:24.001**	7
2	**95**	**Chris ROGERS**	MZ - CB Racing	**7**	17:12.851	**12.882**	12.882	72.43	**2:26.225**	4
3	**99**	**Reece BALDWIN**	MZ - Burwin M/C's	**7**	17:12.892	**12.923**	0.041	72.43	**2:26.216**	7
4	**8**	**Pete MANNERING**	MZ -	**7**	17:36.704	**36.735**	23.812	70.80	**2:29.370**	4
5	**85**	**Andrew WALES**	MZ - Illuminated Design	**7**	17:36.891	**36.922**	0.187	70.78	**2:29.145**	2
6	**36**	**Joe BALDRY**	MZ - Chilton Motors	**7**	17:41.763	**41.794**	4.872	70.46	**2:29.630**	2
7	**18**	**Barry GREEN**	MZ - Loughton Self Drive Hire	**7**	17:42.857	**42.888**	1.094	70.39	**2:30.012**	5
8	**22**	**Simon FINCH**	MZ -	**7**	17:49.211	**49.242**	6.354	69.97	**2:31.066**	4
9	**45**	**Charlotte MORTON**	MZ - HS Racing	**7**	18:31.055	**1:31.086**	41.844	67.33	**2:37.132**	6
10	**38**	**Chris PETTET**	MZ -	**7**	18:46.431	**1:46.462**	15.376	66.41	**2:38.991**	6
11	**47**	**Richard FAYERS**	MZ -	**7**	19:03.346	**2:03.377**	16.915	65.43	**2:41.026**	2
12	**77**	**Dan BURDETT**	MZ -	**7**	19:27.115	**2:27.146**	23.769	64.10	**2:43.763**	2
13	**39**	**Patrick SMITH**	MZ -	**7**	19:35.621	**2:35.652**	8.506	63.64	**2:45.710**	5
14	**96**	**Chris KENT**	MZ -	**6**	17:21.968	**1 Lap**	1 Lap	61.54	**2:47.445**	4
15	**19**	**Dave HIGGINS**	MZ -	**6**	18:02.358	**1 Lap**	40.390	59.24	**2:57.055**	6
16	**29**	**Tim GRIGGS**	MZ -	**6**	18:31.270	**1 Lap**	28.912	57.70	**2:57.987**	5
17	**70**	**Connor HALL**	MZ -	**6**	18:44.719	**1 Lap**	13.449	57.01	**3:03.620**	4
			NOT CLASSIFIED							
DNF	**76**	**Pete WOODALL**	MZ - Core Projects Ltd	**6**	14:35.311	**1 Lap**		73.26	**2:24.418**	4
DNF	**91**	**Keith TERRY**	MZ - 23 Tuning	**5**	14:01.133	**2 Laps**	1 Lap	63.53	**2:42.610**	2
DNF	**51**	**Andy SMITH**	MZ -	**4**	10:37.228	**3 Laps**	1 Lap	67.09	**2:36.956**	4
DNF	**94**	**Russell PETERS**	MZ - MZ Experience	**4**	11:48.721	**3 Laps**	1:11.493	60.32	**2:51.378**	2
DNF	**20**	**Chris WATSON**	MZ -	**3**	8:00.532	**4 Laps**	1 Lap	66.72	**2:37.044**	3
DNF	**68**	**Graham GARRIQUES**	MZ -	**0**						
			FASTEST LAP							
	82	**Mark TAYLOR**	MZ - Tony Holmshaw	**7**	2:24.001		74.22 mph		119.44 kph	

Weather / Track : Cloudy / Dry
These results are provisional until the conclusion of any judicial and technical matters.

Snetterton 300
Circuit Length = 2.9689 miles
Start: 17:31 Flag 17:48 End: 17:51

Clerk Of Course :		Timekeeper :

Results can be found at www.tsl-timing.com

Printed - 17:51 Sunday, 07 September 2014

BRITISH MOTOR CYCLE RACING CLUB

TSL SPORTS TIMING
TIMING SOLUTIONS LTD

MRO

BMCRC - MRO Championships 2014 - Rnd 8 @ Snetterton 300

Freshdrop BMZRC 250 MZ

RACE 19 - LAP CHART

LAP 1 @ 17:34:23.234

NO	BEHIND	LAP TIME
82		2:30.223
76	0.064	2:30.287
95	2.478	2:32.701
99	2.952	2:33.175
85	5.173	2:35.396
8	6.031	2:36.254
36	6.670	2:36.893
22	7.511	2:37.734
18	9.650	2:39.873
51	13.763	2:43.986
45	13.951	2:44.174
38	13.963	2:44.186
20	15.490	2:45.713
91	16.567	2:46.790
77	20.283	2:50.506
47	21.793	2:52.016
39	24.799	2:55.022
96	38.062	3:08.285
19	38.293	3:08.516
94	38.569	3:08.792
70	47.272	3:17.495
29	48.216	3:18.439

LAP 2 @ 17:36:49.124

NO	BEHIND	LAP TIME
76		2:25.826
82	0.190	2:26.080
95	3.293	2:26.705
99	3.329	2:26.267
85	8.428	2:29.145
8	9.548	2:29.407
36	10.410	2:29.630
22	14.363	2:32.742
18	14.405	2:30.645
45	25.531	2:37.470
51	25.648	2:37.775
20	27.375	2:37.775
38	29.645	2:41.572
91	33.287	2:42.610
47	36.929	2:41.026
77	38.156	2:43.763
39	46.854	2:47.945
94	1:04.057	2:51.378
19	1:11.219	2:58.816
96	1:11.708	2:59.536
29	1:27.062	3:04.736
70	1:27.696	3:06.314

LAP 3 @ 17:39:14.141

NO	BEHIND	LAP TIME
82		2:24.827
76	0.052	2:25.069
99	5.072	2:26.760
95	5.088	2:26.812
85	13.151	2:29.740
8	14.061	2:29.530
36	15.979	2:30.586
18	20.111	2:30.723
22	20.586	2:31.240
45	38.019	2:37.505
51	39.142	2:38.511
20	39.402	2:37.044
38	45.755	2:41.127
91	53.299	2:45.029
47	53.664	2:41.752
77	1:00.640	2:47.501
39	1:08.710	2:46.873
94	1:33.608	2:54.568
96	1:35.621	2:48.930
19	1:46.764	3:00.562
70	2:06.895	3:04.216
29	2:07.752	3:05.707

LAP 4 @ 17:41:38.611

NO	BEHIND	LAP TIME
76		2:24.418
82	0.407	2:24.877
95	6.843	2:26.225
99	6.899	2:26.297
85	18.267	2:29.586
8	18.961	2:29.370
36	21.931	2:30.422
18	25.769	2:30.128
22	27.182	2:31.066
45	51.587	2:38.038
51	51.628	2:36.956
38	1:01.786	2:40.501
47	1:11.204	2:42.010
91	1:17.252	2:48.423
77	1:22.581	2:46.411
39	1:31.089	2:46.849
96	1:58.596	2:47.445
94	2:03.121	2:53.983
19	2:20.711	2:58.417

LAP 5 @ 17:44:03.680

NO	BEHIND	LAP TIME
76		2:25.069
82	0.584	2:25.246
99	8.399	2:26.569
95	8.823	2:27.049
70	1 Lap	3:03.620
29	1 Lap	3:03.469
85	23.020	2:29.822
8	23.440	2:29.548
36	27.540	2:30.678
18	30.712	2:30.012
22	34.075	2:31.962
45	1:04.787	2:38.269
38	1:16.517	2:39.800
47	1:28.273	2:42.138
77	1:42.635	2:45.123
91	1:50.464	2:58.281
39	1:51.730	2:45.710
96	2:21.038	2:47.511

LAP 6 @ 17:46:28.322

NO	BEHIND	LAP TIME
76		2:24.642
82	0.657	2:24.715
95	11.149	2:26.968
99	11.365	2:27.608
85	27.922	2:29.544
19	1 Lap	2:58.992
8	30.035	2:31.237
36	34.001	2:31.103
18	36.868	2:30.798
22	41.407	2:31.974
29	1 Lap	2:57.987
70	1 Lap	3:06.292
45	1:17.277	2:37.132
38	1:30.866	2:38.991
47	1:46.136	2:42.505
77	2:05.163	2:47.170
39	2:13.200	2:46.112

LAP 7 @ 17:48:52.980

NO	BEHIND	LAP TIME
82		2:24.001
95	12.882	2:26.391
99	12.923	2:26.216
96	1 Lap	2:50.261
8	36.735	2:31.358
85	36.922	2:33.658
36	41.794	2:32.451
18	42.888	2:30.678
22	49.242	2:32.493
19	1 Lap	2:57.055
45	1:31.086	2:38.467
29	1 Lap	3:00.932
70	1 Lap	3:06.782
38	1:46.462	2:40.254
47	2:03.377	2:41.899
77	2:27.146	2:46.641
39	2:35.652	2:47.110

Weather / Track : Cloudy / Dry

Snetterton 300
Circuit Length = 2.9689 miles
Start: 17:31 Flag 17:48 End: 17:51

Results can be found at www.tsl-timing.com

Printed - 17:52 Sunday, 07 September 2014

BMCRC - MRO Championships 2014 - Rnd 8 @ Snetterton 300

Freshdrop BMZRC 250 MZ

RACE 19 - LAP ANALYSIS

DIFF = Difference To Personal Best Lap

P1 82 Mark TAYLOR

LAP	LAP TIME		DIFF	MPH	TIME OF DAY
1 -	2:30.223		6.222	71.14	17:34:23.234
2 -	2:26.080		2.079	73.16	17:36:49.314
3 -	2:24.827	(3)	0.826	73.79	17:39:14.141
4 -	2:24.877		0.876	73.77	17:41:39.018
5 -	2:25.246		1.245	73.58	17:44:04.264
6 -	2:24.715	(2)	0.714	73.85	17:46:28.979
7 -	***2:24.001***	**(1)**		***74.22***	***17:48:52.980***

P2 95 Chris ROGERS

LAP	LAP TIME		DIFF	MPH	TIME OF DAY
1 -	2:32.701		6.476	69.99	17:34:25.712
2 -	2:26.705	(3)	0.480	72.85	17:36:52.417
3 -	2:26.812		0.587	72.80	17:39:19.229
4 -	***2:26.225***	**(1)**		***73.09***	***17:41:45.454***
5 -	2:27.049		0.824	72.68	17:44:12.503
6 -	2:26.968		0.743	72.72	17:46:39.471
7 -	2:26.391	(2)	0.166	73.01	17:49:05.862

P3 99 Reece BALDWIN

LAP	LAP TIME		DIFF	MPH	TIME OF DAY
1 -	2:33.175		6.959	69.77	17:34:26.186
2 -	2:26.267	(2)	0.051	73.07	17:36:52.453
3 -	2:26.760		0.544	72.82	17:39:19.213
4 -	2:26.297	(3)	0.081	73.05	17:41:45.510
5 -	2:26.569		0.353	72.92	17:44:12.079
6 -	2:27.608		1.392	72.40	17:46:39.687
7 -	***2:26.216***	**(1)**		***73.09***	***17:49:05.903***

P4 8 Pete MANNERING

LAP	LAP TIME		DIFF	MPH	TIME OF DAY
1 -	2:36.254		6.884	68.40	17:34:29.265
2 -	2:29.407	(2)	0.037	71.53	17:36:58.672
3 -	2:29.530	(3)	0.160	71.47	17:39:28.202
4 -	***2:29.370***	**(1)**		***71.55***	***17:41:57.572***
5 -	2:29.548		0.178	71.46	17:44:27.120
6 -	2:31.237		1.867	70.67	17:46:58.357
7 -	2:31.358		1.988	70.61	17:49:29.715

P5 85 Andrew WALES

LAP	LAP TIME		DIFF	MPH	TIME OF DAY
1 -	2:35.396		6.251	68.77	17:34:28.407
2 -	***2:29.145***	**(1)**		***71.66***	***17:36:57.552***
3 -	2:29.740		0.595	71.37	17:39:27.292
4 -	2:29.586	(3)	0.441	71.45	17:41:56.878
5 -	2:29.822		0.677	71.33	17:44:26.700
6 -	2:29.544	(2)	0.399	71.47	17:46:56.244
7 -	2:33.658		4.513	69.55	17:49:29.902

P6 36 Joe BALDRY

LAP	LAP TIME		DIFF	MPH	TIME OF DAY
1 -	2:36.893		7.263	68.12	17:34:29.904
2 -	***2:29.630***	**(1)**		***71.43***	***17:36:59.534***
3 -	2:30.586	(3)	0.956	70.97	17:39:30.120
4 -	2:30.422	(2)	0.792	71.05	17:42:00.542
5 -	2:30.678		1.048	70.93	17:44:31.220
6 -	2:31.103		1.473	70.73	17:47:02.323
7 -	2:32.451		2.821	70.10	17:49:34.774

DIFF = Difference To Personal Best Lap

P7 18 Barry GREEN

LAP	LAP TIME		DIFF	MPH	TIME OF DAY
1 -	2:39.873		9.861	66.85	17:34:32.884
2 -	2:30.645	(3)	0.633	70.94	17:37:03.529
3 -	2:30.723		0.711	70.91	17:39:34.252
4 -	2:30.128	(2)	0.116	71.19	17:42:04.380
5 -	***2:30.012***	**(1)**		***71.24***	***17:44:34.392***
6 -	2:30.798		0.786	70.87	17:47:05.190
7 -	2:30.678		0.666	70.93	17:49:35.868

P8 22 Simon FINCH

LAP	LAP TIME		DIFF	MPH	TIME OF DAY
1 -	2:37.734		6.668	67.76	17:34:30.745
2 -	2:32.742		1.676	69.97	17:37:03.487
3 -	2:31.240	(2)	0.174	70.66	17:39:34.727
4 -	***2:31.066***	**(1)**		***70.75***	***17:42:05.793***
5 -	2:31.962	(3)	0.896	70.33	17:44:37.755
6 -	2:31.974		0.908	70.32	17:47:09.729
7 -	2:32.493		1.427	70.08	17:49:42.222

P9 45 Charlotte MORTON

LAP	LAP TIME		DIFF	MPH	TIME OF DAY
1 -	2:44.174		7.042	65.10	17:34:37.185
2 -	2:37.470	(2)	0.338	67.87	17:37:14.655
3 -	2:37.505	(3)	0.373	67.85	17:39:52.160
4 -	2:38.038		0.906	67.62	17:42:30.198
5 -	2:38.269		1.137	67.53	17:45:08.467
6 -	***2:37.132***	**(1)**		***68.01***	***17:47:45.599***
7 -	2:38.467		1.335	67.44	17:50:24.066

P10 38 Chris PETTET

LAP	LAP TIME		DIFF	MPH	TIME OF DAY
1 -	2:44.186		5.195	65.09	17:34:37.197
2 -	2:41.572		2.581	66.15	17:37:18.769
3 -	2:41.127		2.136	66.33	17:39:59.896
4 -	2:40.501		1.510	66.59	17:42:40.397
5 -	2:39.800	(2)	0.809	66.88	17:45:20.197
6 -	***2:38.991***	**(1)**		***67.22***	***17:47:59.188***
7 -	2:40.254	(3)	1.263	66.69	17:50:39.442

P11 47 Richard FAYERS

LAP	LAP TIME		DIFF	MPH	TIME OF DAY
1 -	2:52.016		10.990	62.13	17:34:45.027
2 -	***2:41.026***	**(1)**		***66.37***	***17:37:26.053***
3 -	2:41.752	(2)	0.726	66.07	17:40:07.805
4 -	2:42.010		0.984	65.97	17:42:49.815
5 -	2:42.138		1.112	65.91	17:45:31.953
6 -	2:42.505		1.479	65.77	17:48:14.458
7 -	2:41.899	(3)	0.873	66.01	17:50:56.357

P12 77 Dan BURDETT

LAP	LAP TIME		DIFF	MPH	TIME OF DAY
1 -	2:50.506		6.743	62.68	17:34:43.517
2 -	***2:43.763***	**(1)**		***65.26***	***17:37:27.280***
3 -	2:47.501		3.738	63.80	17:40:14.781
4 -	2:46.411	(3)	2.648	64.22	17:43:01.192
5 -	2:45.123	(2)	1.360	64.72	17:45:46.315
6 -	2:47.170		3.407	63.93	17:48:33.485

Weather / Track : Cloudy / Dry

Snetterton 300
Circuit Length = 2.9689 miles
Start: 17:31 Flag 17:48 End: 17:51

BMCRC - MRO Championships 2014 - Rnd 8 @ Snetterton 300

Freshdrop BMZRC 250 MZ

RACE 19 - LAP ANALYSIS

DIFF = Difference To Personal Best Lap

7 -	2:46.641	2.878	64.13	17:51:20.126

P13 39 Patrick SMITH

LAP	LAP TIME		DIFF	MPH	TIME OF DAY
1 -	2:55.022		9.312	61.06	17:34:48.033
2 -	2:47.945		2.235	63.64	17:37:35.978
3 -	2:46.873		1.163	64.04	17:40:22.851
4 -	2:46.849	**(3)**	1.139	64.05	17:43:09.700
5 -	***2:45.710***	**(1)**		***64.49***	***17:45:55.410***
6 -	2:46.112	**(2)**	0.402	64.34	17:48:41.522
7 -	2:47.110		1.400	63.95	17:51:28.632

P14 96 Chris KENT

LAP	LAP TIME		DIFF	MPH	TIME OF DAY
1 -	3:08.285		20.840	56.76	17:35:01.296
2 -	2:59.536		12.091	59.53	17:38:00.832
3 -	2:48.930	**(3)**	1.485	63.26	17:40:49.762
4 -	***2:47.445***	**(1)**		***63.83***	***17:43:37.207***
5 -	2:47.511	**(2)**	0.066	63.80	17:46:24.718
6 -	2:50.261		2.816	62.77	17:49:14.979

P15 19 Dave HIGGINS

LAP	LAP TIME		DIFF	MPH	TIME OF DAY
1 -	3:08.516		11.461	56.69	17:35:01.527
2 -	2:58.816	**(3)**	1.761	59.77	17:38:00.343
3 -	3:00.562		3.507	59.19	17:41:00.905
4 -	2:58.417	**(2)**	1.362	59.90	17:43:59.322
5 -	2:58.992		1.937	59.71	17:46:58.314
6 -	***2:57.055***	**(1)**		***60.36***	***17:49:55.369***

P16 29 Tim GRIGGS

LAP	LAP TIME		DIFF	MPH	TIME OF DAY
1 -	3:18.439		20.452	53.86	17:35:11.450
2 -	3:04.736		6.749	57.85	17:38:16.186
3 -	3:05.707		7.720	57.55	17:41:21.893
4 -	3:03.469	**(3)**	5.482	58.25	17:44:25.362
5 -	***2:57.987***	**(1)**		***60.04***	***17:47:23.349***
6 -	3:00.932	**(2)**	2.945	59.07	17:50:24.281

P17 70 Connor HALL

LAP	LAP TIME		DIFF	MPH	TIME OF DAY
1 -	3:17.495		13.875	54.11	17:35:10.506
2 -	3:06.314		2.694	57.36	17:38:16.820
3 -	3:04.216	**(2)**	0.596	58.01	17:41:21.036
4 -	***3:03.620***	**(1)**		***58.20***	***17:44:24.656***
5 -	3:06.292	**(3)**	2.672	57.37	17:47:30.948
6 -	3:06.782		3.162	57.22	17:50:37.730

P18 76 Pete WOODALL

LAP	LAP TIME		DIFF	MPH	TIME OF DAY
1 -	2:30.287		5.869	71.11	17:34:23.298
2 -	2:25.826		1.408	73.29	17:36:49.124
3 -	2:25.069	**(3)**	0.651	73.67	17:39:14.193
4 -	***2:24.418***	**(1)**		***74.00***	***17:41:38.611***
5 -	2:25.069	**(3)**	0.651	73.67	17:44:03.680
6 -	2:24.642	**(2)**	0.224	73.89	17:46:28.322

DIFF = Difference To Personal Best Lap

P19 91 Keith TERRY

LAP	LAP TIME		DIFF	MPH	TIME OF DAY
1 -	2:46.790	**(3)**	4.180	64.08	17:34:39.801
2 -	***2:42.610***	**(1)**		***65.72***	***17:37:22.411***
3 -	2:45.029	**(2)**	2.419	64.76	17:40:07.440
4 -	2:48.423		5.813	63.45	17:42:55.863
5 -	2:58.281		15.671	59.95	17:45:54.144

P20 51 Andy SMITH

LAP	LAP TIME		DIFF	MPH	TIME OF DAY
1 -	2:43.986		7.030	65.17	17:34:36.997
2 -	2:37.775	**(2)**	0.819	67.74	17:37:14.772
3 -	2:38.511	**(3)**	1.555	67.42	17:39:53.283
4 -	***2:36.956***	**(1)**		***68.09***	***17:42:30.239***

P21 94 Russell PETERS

LAP	LAP TIME		DIFF	MPH	TIME OF DAY
1 -	3:08.792		17.414	56.61	17:35:01.803
2 -	***2:51.378***	**(1)**		***62.36***	***17:37:53.181***
3 -	2:54.568	**(3)**	3.190	61.22	17:40:47.749
4 -	2:53.983	**(2)**	2.605	61.43	17:43:41.732

P22 20 Chris WATSON

LAP	LAP TIME		DIFF	MPH	TIME OF DAY
1 -	2:45.713	**(3)**	8.669	64.49	17:34:38.724
2 -	2:37.775	**(2)**	0.731	67.74	17:37:16.499
3 -	***2:37.044***	**(1)**		***68.05***	***17:39:53.543***

Weather / Track : Cloudy / Dry

Snetterton 300
Circuit Length = 2.9689 miles
Start: 17:31 Flag 17:48 End: 17:51

BMCRC Formula 400
inc Sub 64

Snetterton 300

6th & 7th September 2014

Results Provided by Timing Solutions Ltd
www.tsl-timing.com

BMCRC - MRO Championships 2014 - Rnd 8 @ Snetterton 300

EDIasia Formula 400 inc Sub 64

QUALIFYING - CLASSIFICATION

POS	NO	CL	PIC	NAME	ENTRY	TIME	ON	LAPS	GAP	DIFF	MPH
1	**11**		1	**Dan RUTH**	Kawasaki - Richard Ruth	**2:04.748**	4	6			85.67
2	**99**		2	**Francesco CAVALLI**	Honda - UWTSD Swansea	**2:05.431**	5	6	**0.683**	0.683	85.21
3	**45**		3	**Colin MARTIN**	Kawasaki - David Simon Tuning	**2:07.981**	4	4	**3.233**	2.550	83.51
4	**43**		4	**Steve PALMER**	Kawasaki -	**2:08.924**	6	6	**4.176**	0.943	82.90
5	**116**		5	**Tom SCHOFIELD**	Kawasaki - L&S Interiors	**2:10.344**	4	6	**5.596**	1.420	81.99
6	**51**		6	**Emma JARMAN**	Kawasaki -	**2:10.881**	5	6	**6.133**	0.537	81.66
7	**71**		7	**Daniel ANDERSON**	Kawasaki - Subtech Precision	**2:11.669**	6	6	**6.921**	0.788	81.17
8	**2**		8	**Andrew GILL**	Yamaha -	**2:11.960**	5	6	**7.212**	0.291	80.99
9	**78**	S	1	**Keith POVAH**	Honda - www.78plate.com	**2:14.198**	6	6	**9.450**	2.238	79.64
10	**86**		9	**Mathew SCOTT**	Kawasaki -	**2:15.038**	6	6	**10.290**	0.840	79.14
11	**50**	S	2	**Graham HIGLETT**	Kawasaki - Face to Face Finance	**2:15.765**	6	6	**11.017**	0.727	78.72
12	**52**		10	**Gary JARMAN**	Kawasaki -	**2:16.248**	6	6	**11.500**	0.483	78.44
13	**27**		11	**Wes SMITH**	Kawasaki -	**2:16.507**	5	6	**11.759**	0.259	78.29
14	**170**	S	3	**Peter THORNTON**	Kawasaki - Cadmatic	**2:17.165**	3	3	**12.417**	0.658	77.92
15	**143**		12	**Scott PICKLES**	Kawasaki -	**2:17.556**	4	6	**12.808**	0.391	77.69
16	**33**	S	4	**Carl JOHNSTONE**	Yamaha - EDIasia/Predator Motorsport	**2:18.568**	6	6	**13.820**	1.012	77.13
17	**54**		13	**Eric GORRIDGE**	Kawasaki -	**2:18.598**	6	6	**13.850**	0.030	77.11
18	**47**		14	**Allan CLARK**	Kawasaki - A.Clark Builders	**2:18.718**	3	6	**13.970**	0.120	77.04
19	**39**	S	5	**Dan WRIGHT**	Yamaha - Steve King	**2:19.189**	3	6	**14.441**	0.471	76.78
20	**123**	S	6	**Mark STEPHENSON**	Kawasaki -	**2:19.200**	6	6	**14.452**	0.011	76.78
21	**58**		15	**Steve YOUNG**	Kawasaki - Cadmatic	**2:19.938**	6	6	**15.190**	0.738	76.37
22	**127**	S	7	**Adam GREEN**	Kawasaki - RAFMSA	**2:20.069**	6	6	**15.321**	0.131	76.30
23	**18**		16	**Michael BLAKE**	Kawasaki -	**2:20.606**	5	5	**15.858**	0.537	76.01
24	**90**	S	8	**Eddy JAVORI**	Kawasaki -	**2:23.540**	3	5	**18.792**	2.934	74.46
25	**24**		17	**Harley GODZISZ**	Honda - Jon Boy Services	**2:23.858**	5	5	**19.110**	0.318	74.29
26	**59**	S	9	**Danielle COOPER**	Kawasaki -	**2:28.548**	5	5	**23.800**	4.690	71.95
27	**14**	S	10	**Doug EDMONDSON**	Yamaha - Wave Racing	**2:33.888**	4	4	**29.140**	5.340	69.45
28	**190**	S	11	**Mark ELLERAY**	Yamaha - Abbot Solutions	**2:34.113**	2	3	**29.365**	0.225	69.35
29	**6**	S	12	**Martin PEARSON**	Honda - ASL Powerstream	**2:34.986**	5	5	**30.238**	0.873	68.96
30	**3**		18	**Pete RANDALL**	Kawasaki -	**2:36.370**	5	5	**31.622**	1.384	68.35
31	**178**	S	13	**Virginia POWER**	Kawasaki -	**2:39.849**	3	4	**35.101**	3.479	66.86
32	**85**		19	**James ROBINSON**	Kawasaki - Clare Palastanga Ceramics			0			

Weather / Track : Cloudy / Dry

These results are provisional until the conclusion of any judicial and technical matters.

Snetterton 300
Circuit Length = 2.9689 miles
Start: 09:00 Flag 09:12 End: 09:15

Clerk Of Course :		Timekeeper :

Results can be found at www.tsl-timing.com

Printed - 09:23 Saturday, 06 September 2014

BMCRC - MRO Championships 2014 - Rnd 8 @ Snetterton 300

EDIasia Formula 400 inc Sub 64

QUALIFYING - LAP ANALYSIS

DIFF = Difference To Personal Best Lap

P1 11 Dan RUTH

LAP	LAP TIME		DIFF	MPH	TIME OF DAY
1 -	2:13.130		8.382	80.28	09:02:39.184
2 -	2:07.412	(3)	2.664	83.88	09:04:46.596
3 -	2:05.523	(2)	0.775	85.14	09:06:52.119
4 -	***2:04.748***	**(1)**		***85.67***	***09:08:56.867***
5 -	2:25.019	**P**	20.271	73.70	09:11:21.886
6 -	2:11.660		6.912	81.17	09:13:33.546

P2 99 Francesco CAVALLI

LAP	LAP TIME		DIFF	MPH	TIME OF DAY
1 -	2:12.919		7.488	80.41	09:02:37.385
2 -	2:07.581		2.150	83.77	09:04:44.966
3 -	2:06.440	(2)	1.009	84.53	09:06:51.406
4 -	2:06.940	(3)	1.509	84.19	09:08:58.346
5 -	***2:05.431***	**(1)**		***85.21***	***09:11:03.777***
6 -	2:08.708		3.277	83.04	09:13:12.485

P3 45 Colin MARTIN

LAP	LAP TIME		DIFF	MPH	TIME OF DAY
1 -	2:19.894		11.913	76.40	09:02:48.615
2 -	2:11.196	(3)	3.215	81.46	09:04:59.811
3 -	2:08.292	(2)	0.311	83.31	09:07:08.103
4 -	***2:07.981***	**(1)**		***83.51***	***09:09:16.084***

P4 43 Steve PALMER

LAP	LAP TIME		DIFF	MPH	TIME OF DAY
1 -	2:19.784		10.860	76.46	09:02:46.535
2 -	2:11.829		2.905	81.07	09:04:58.364
3 -	2:11.197	(3)	2.273	81.46	09:07:09.561
4 -	2:09.538	(2)	0.614	82.50	09:09:19.099
5 -	2:13.326		4.402	80.16	09:11:32.425
6 -	***2:08.924***	**(1)**		***82.90***	***09:13:41.349***

P5 116 Tom SCHOFIELD

LAP	LAP TIME		DIFF	MPH	TIME OF DAY
1 -	2:22.831		12.487	74.83	09:02:50.139
2 -	2:11.935		1.591	81.01	09:05:02.074
3 -	2:12.106		1.762	80.90	09:07:14.180
4 -	***2:10.344***	**(1)**		***81.99***	***09:09:24.524***
5 -	2:10.864	(2)	0.520	81.67	09:11:35.388
6 -	2:11.491	(3)	1.147	81.28	09:13:46.879

P6 51 Emma JARMAN

LAP	LAP TIME		DIFF	MPH	TIME OF DAY
1 -	2:18.624		7.743	77.10	09:02:43.952
2 -	2:15.762		4.881	78.72	09:04:59.714
3 -	2:13.390		2.509	80.12	09:07:13.104
4 -	2:11.965	(3)	1.084	80.99	09:09:25.069
5 -	***2:10.881***	**(1)**		***81.66***	***09:11:35.950***
6 -	2:11.146	(2)	0.265	81.49	09:13:47.096

P7 71 Daniel ANDERSON

LAP	LAP TIME		DIFF	MPH	TIME OF DAY
1 -	2:34.292		22.623	69.27	09:03:26.673
2 -	2:18.800		7.131	77.00	09:05:45.473
3 -	2:14.934		3.265	79.20	09:08:00.407
4 -	2:13.782	(3)	2.113	79.89	09:10:14.189

DIFF = Difference To Personal Best Lap

5 -	2:13.704	(2)	2.035	79.93	09:12:27.893
6 -	***2:11.669***	**(1)**		***81.17***	***09:14:39.562***

P8 2 Andrew GILL

LAP	LAP TIME		DIFF	MPH	TIME OF DAY
1 -	2:23.110		11.150	74.68	09:02:50.135
2 -	2:13.663		1.703	79.96	09:05:03.798
3 -	2:14.063		2.103	79.72	09:07:17.861
4 -	2:13.042	(2)	1.082	80.33	09:09:30.903
5 -	***2:11.960***	**(1)**		***80.99***	***09:11:42.863***
6 -	2:13.088	(3)	1.128	80.30	09:13:55.951

P9 78 Keith POVAH

LAP	LAP TIME		DIFF	MPH	TIME OF DAY
1 -	2:22.368		8.170	75.07	09:02:50.036
2 -	2:16.253		2.055	78.44	09:05:06.289
3 -	2:16.325		2.127	78.40	09:07:22.614
4 -	2:16.225	(3)	2.027	78.45	09:09:38.839
5 -	2:14.927	(2)	0.729	79.21	09:11:53.766
6 -	***2:14.198***	**(1)**		***79.64***	***09:14:07.964***

P10 86 Mathew SCOTT

LAP	LAP TIME		DIFF	MPH	TIME OF DAY
1 -	2:30.811		15.773	70.87	09:03:05.606
2 -	2:20.502		5.464	76.07	09:05:26.108
3 -	2:19.613	(3)	4.575	76.55	09:07:45.721
4 -	2:18.460	(2)	3.422	77.19	09:10:04.181
5 -	2:21.962		6.924	75.28	09:12:26.143
6 -	***2:15.038***	**(1)**		***79.14***	***09:14:41.181***

P11 50 Graham HIGLETT

LAP	LAP TIME		DIFF	MPH	TIME OF DAY
1 -	2:34.800		19.035	69.04	09:03:07.794
2 -	2:18.338		2.573	77.26	09:05:26.132
3 -	2:20.059		4.294	76.31	09:07:46.191
4 -	2:16.535	(3)	0.770	78.28	09:10:02.726
5 -	2:16.452	(2)	0.687	78.32	09:12:19.178
6 -	***2:15.765***	**(1)**		***78.72***	***09:14:34.943***

P12 52 Gary JARMAN

LAP	LAP TIME		DIFF	MPH	TIME OF DAY
1 -	2:25.764		9.516	73.32	09:02:54.905
2 -	2:23.098		6.850	74.69	09:05:18.003
3 -	2:29.419		13.171	71.53	09:07:47.422
4 -	2:18.618	(3)	2.370	77.10	09:10:06.040
5 -	2:17.535	(2)	1.287	77.71	09:12:23.575
6 -	***2:16.248***	**(1)**		***78.44***	***09:14:39.823***

P13 27 Wes SMITH

LAP	LAP TIME		DIFF	MPH	TIME OF DAY
1 -	2:29.880		13.373	71.31	09:02:58.484
2 -	2:20.505		3.998	76.06	09:05:18.989
3 -	2:18.520	(3)	2.013	77.15	09:07:37.509
4 -	2:19.969		3.462	76.36	09:09:57.478
5 -	***2:16.507***	**(1)**		***78.29***	***09:12:13.985***
6 -	2:17.297	(2)	0.790	77.84	09:14:31.282

Weather / Track : Cloudy / Dry

Snetterton 300
Circuit Length = 2.9689 miles
Start: 09:00 Flag 09:12 End: 09:15

BMCRC - MRO Championships 2014 - Rnd 8 @ Snetterton 300

EDIasia Formula 400 inc Sub 64

QUALIFYING - LAP ANALYSIS

DIFF = Difference To Personal Best Lap

P14 170 Peter THORNTON

LAP	LAP TIME		DIFF	MPH	TIME OF DAY
1 -	2:24.776	(3)	7.611	73.82	09:02:58.836
2 -	2:17.904	(2)	0.739	77.50	09:05:16.740
3 -	***2:17.165***	**(1)**		***77.92***	***09:07:33.905***

P15 143 Scott PICKLES

LAP	LAP TIME		DIFF	MPH	TIME OF DAY
1 -	2:27.302		9.746	72.55	09:02:57.704
2 -	2:17.691	(2)	0.135	77.62	09:05:15.395
3 -	2:18.067	(3)	0.511	77.41	09:07:33.462
4 -	***2:17.556***	**(1)**		***77.69***	***09:09:51.018***
5 -	2:18.555		0.999	77.13	09:12:09.573
6 -	2:24.322		6.766	74.05	09:14:33.895

P16 33 Carl JOHNSTONE

LAP	LAP TIME		DIFF	MPH	TIME OF DAY
1 -	2:35.273		16.705	68.83	09:03:09.111
2 -	2:19.327	(3)	0.759	76.71	09:05:28.438
3 -	2:19.293	(2)	0.725	76.73	09:07:47.731
4 -	2:19.641		1.073	76.53	09:10:07.372
5 -	2:21.159		2.591	75.71	09:12:28.531
6 -	***2:18.568***	**(1)**		***77.13***	***09:14:47.099***

P17 54 Eric GORRIDGE

LAP	LAP TIME		DIFF	MPH	TIME OF DAY
1 -	2:30.456		11.858	71.03	09:02:59.748
2 -	2:23.296		4.698	74.58	09:05:23.044
3 -	2:22.111	(3)	3.513	75.20	09:07:45.155
4 -	2:20.675	(2)	2.077	75.97	09:10:05.830
5 -	2:23.299		4.701	74.58	09:12:29.129
6 -	***2:18.598***	**(1)**		***77.11***	***09:14:47.727***

P18 47 Allan CLARK

LAP	LAP TIME		DIFF	MPH	TIME OF DAY
1 -	2:35.427		16.709	68.76	09:03:09.681
2 -	2:19.984		1.266	76.35	09:05:29.665
3 -	***2:18.718***	**(1)**		***77.04***	***09:07:48.383***
4 -	2:19.586		0.868	76.56	09:10:07.969
5 -	2:19.422	(3)	0.704	76.65	09:12:27.391
6 -	2:18.946	(2)	0.228	76.92	09:14:46.337

P19 39 Dan WRIGHT

LAP	LAP TIME		DIFF	MPH	TIME OF DAY
1 -	2:24.852		5.663	73.78	09:02:49.886
2 -	2:21.006	(3)	1.817	75.79	09:05:10.892
3 -	***2:19.189***	**(1)**		***76.78***	***09:07:30.081***
4 -	2:21.027		1.838	75.78	09:09:51.108
5 -	2:21.642		2.453	75.45	09:12:12.750
6 -	2:19.497	(2)	0.308	76.61	09:14:32.247

P20 123 Mark STEPHENSON

LAP	LAP TIME		DIFF	MPH	TIME OF DAY
1 -	2:31.008		11.808	70.77	09:03:04.731
2 -	2:20.840	(3)	1.640	75.88	09:05:25.571
3 -	2:22.333		3.133	75.09	09:07:47.904
4 -	2:20.200	(2)	1.000	76.23	09:10:08.104
5 -	2:22.023		2.823	75.25	09:12:30.127

DIFF = Difference To Personal Best Lap

6 -	***2:19.200***	**(1)**		***76.78***	***09:14:49.327***

P21 58 Steve YOUNG

LAP	LAP TIME		DIFF	MPH	TIME OF DAY
1 -	2:34.889		14.951	69.00	09:03:10.401
2 -	2:22.844		2.906	74.82	09:05:33.245
3 -	2:21.032	(3)	1.094	75.78	09:07:54.277
4 -	2:21.003	(2)	1.065	75.80	09:10:15.280
5 -	2:21.128		1.190	75.73	09:12:36.408
6 -	***2:19.938***	**(1)**		***76.37***	***09:14:56.346***

P22 127 Adam GREEN

LAP	LAP TIME		DIFF	MPH	TIME OF DAY
1 -	2:39.891		19.822	66.84	09:03:14.236
2 -	2:24.383		4.314	74.02	09:05:38.619
3 -	2:21.797		1.728	75.37	09:08:00.416
4 -	2:20.346	(3)	0.277	76.15	09:10:20.762
5 -	2:20.343	(2)	0.274	76.15	09:12:41.105
6 -	***2:20.069***	**(1)**		***76.30***	***09:15:01.174***

P23 18 Michael BLAKE

LAP	LAP TIME		DIFF	MPH	TIME OF DAY
1 -	2:55.042		34.436	61.06	09:04:21.966
2 -	2:27.938		7.332	72.24	09:06:49.904
3 -	2:24.275	(2)	3.669	74.08	09:09:14.179
4 -	2:24.593	(3)	3.987	73.91	09:11:38.772
5 -	***2:20.606***	**(1)**		***76.01***	***09:13:59.378***

P24 90 Eddy JAVORI

LAP	LAP TIME		DIFF	MPH	TIME OF DAY
1 -	2:36.673		13.133	68.21	09:03:14.451
2 -	2:24.344	(2)	0.804	74.04	09:05:38.795
3 -	***2:23.540***	**(1)**		***74.46***	***09:08:02.335***
4 -	2:25.163		1.623	73.62	09:10:27.498
5 -	2:24.538	(3)	0.998	73.94	09:12:52.036

P25 24 Harley GODZISZ

LAP	LAP TIME		DIFF	MPH	TIME OF DAY
1 -	2:30.523		6.665	71.00	09:05:01.178
2 -	2:24.581	(3)	0.723	73.92	09:07:25.759
3 -	2:24.278	(2)	0.420	74.07	09:09:50.037
4 -	2:24.745		0.887	73.84	09:12:14.782
5 -	***2:23.858***	**(1)**		***74.29***	***09:14:38.640***

P26 59 Danielle COOPER

LAP	LAP TIME		DIFF	MPH	TIME OF DAY
1 -	2:45.217		16.669	64.69	09:03:23.607
2 -	2:38.545		9.997	67.41	09:06:02.152
3 -	2:30.090	(2)	1.542	71.21	09:08:32.242
4 -	2:31.734	(3)	3.186	70.43	09:11:03.976
5 -	***2:28.548***	**(1)**		***71.95***	***09:13:32.524***

P27 14 Doug EDMONDSON

LAP	LAP TIME		DIFF	MPH	TIME OF DAY
1 -	3:03.744		29.856	58.16	09:03:37.161
2 -	2:54.025	(3)	20.137	61.41	09:06:31.186
3 -	2:37.429	(2)	3.541	67.89	09:09:08.615
4 -	***2:33.888***	**(1)**		***69.45***	***09:11:42.503***

Weather / Track : Cloudy / Dry

Snetterton 300
Circuit Length = 2.9689 miles
Start: 09:00 Flag 09:12 End: 09:15

BMCRC - MRO Championships 2014 - Rnd 8 @ Snetterton 300

EDIasia Formula 400 inc Sub 64

QUALIFYING - LAP ANALYSIS

DIFF = Difference To Personal Best Lap

P28 190 Mark ELLERAY

LAP	LAP TIME		DIFF	MPH	TIME OF DAY
1 -	2:53.757	**(3)**	19.644	61.51	09:03:27.646
2 -	***2:34.113***	**(1)**		***69.35***	***09:06:01.759***
3 -	2:37.621	**(2)**	3.508	67.80	09:08:39.380

P29 6 Martin PEARSON

LAP	LAP TIME		DIFF	MPH	TIME OF DAY
1 -	2:51.986		17.000	62.14	09:03:23.186
2 -	2:39.107		4.121	67.17	09:06:02.293
3 -	2:36.153	**(2)**	1.167	68.44	09:08:38.446
4 -	2:36.524	**(3)**	1.538	68.28	09:11:14.970
5 -	***2:34.986***	**(1)**		***68.96***	***09:13:49.956***

P30 3 Pete RANDALL

LAP	LAP TIME		DIFF	MPH	TIME OF DAY
1 -	2:51.815		15.445	62.20	09:04:35.505
2 -	2:41.835		5.465	66.04	09:07:17.340
3 -	2:40.832	**(3)**	4.462	66.45	09:09:58.172
4 -	2:38.092	**(2)**	1.722	67.60	09:12:36.264
5 -	***2:36.370***	**(1)**		***68.35***	***09:15:12.634***

P31 178 Virginia POWER

LAP	LAP TIME		DIFF	MPH	TIME OF DAY
1 -	3:13.048		33.199	55.36	09:05:40.407
2 -	2:44.379	**(3)**	4.530	65.02	09:08:24.786
3 -	***2:39.849***	**(1)**		***66.86***	***09:11:04.635***
4 -	2:40.158	**(2)**	0.309	66.73	09:13:44.793

Weather / Track : Cloudy / Dry

Snetterton 300
Circuit Length = 2.9689 miles
Start: 09:00 Flag 09:12 End: 09:15

BMCRC - MRO Championships 2014 - Rnd 8 @ Snetterton 300

EDIasia Formula 400 inc Sub 64

RACE 1 - GRID



Snetterton 300
Circuit Length = 2.9689 miles

These results are provisional until the conclusion of any judicial and technical matters.

Clerk Of Course :		Timekeeper :

Results can be found at www.tsl-timing.com

Printed - 09:25 Saturday, 06 September 2014

TSL SPORTS TIMING
TIMING SOLUTIONS LTD

BMCRC - MRO Championships 2014 - Rnd 8 @ Snetterton 300

EDIasia Formula 400 inc Sub 64

RACE 1 - CLASSIFICATION

POS	NO	CL	PIC	NAME	ENTRY	LAPS	TIME	GAP	DIFF	MPH	BEST	ON
1	**11**		1	Dan RUTH	Kawasaki - Richard Ruth	**5**	10:28.772			84.99	**2:04.016**	5
2	**99**		2	Francesco CAVALLI	Honda - UWTSD Swansea	**5**	10:29.773	**1.001**	1.001	84.85	**2:04.364**	4
3	**43**		3	Steve PALMER	Kawasaki -	**5**	10:30.257	**1.485**	0.484	84.79	**2:04.696**	3
4	**45**		4	Colin MARTIN	Kawasaki - David Simon Tuning	**5**	10:39.081	**10.309**	8.824	83.62	**2:04.512**	2
5	**116**		5	Tom SCHOFIELD	Kawasaki - L&S Interiors	**5**	10:51.769	**22.997**	12.688	81.99	**2:07.630**	3
6	**51**		6	Emma JARMAN	Kawasaki -	**5**	10:57.219	**28.447**	5.450	81.31	**2:09.185**	2
7	**2**		7	Andrew GILL	Yamaha -	**5**	10:57.227	**28.455**	0.008	81.31	**2:09.675**	2
8	**86**		8	Mathew SCOTT	Kawasaki -	**5**	11:08.853	**40.081**	11.626	79.89	**2:10.974**	4
9	**50**	S	1	Graham HIGLETT	Kawasaki - Face to Face Finance	**5**	11:09.903	**41.131**	1.050	79.77	**2:11.871**	4
10	**52**		9	Gary JARMAN	Kawasaki -	**5**	11:10.041	**41.269**	0.138	79.75	**2:10.784**	5
11	**78**	S	2	Keith POVAH	Honda - www.78plate.com	**5**	11:10.164	**41.392**	0.123	79.74	**2:11.402**	4
12	**143**		10	Scott PICKLES	Kawasaki -	**5**	11:12.880	**44.108**	2.716	79.42	**2:11.669**	5
13	**27**		11	Wes SMITH	Kawasaki -	**5**	11:15.042	**46.270**	2.162	79.16	**2:12.422**	4
14	**33**	S	3	Carl JOHNSTONE	Yamaha - EDIasia/Predator Motorsport	**5**	11:22.915	**54.143**	7.873	78.25	**2:14.060**	2
15	**123**	S	4	Mark STEPHENSON	Kawasaki -	**5**	11:30.200	**1:01.428**	7.285	77.42	**2:14.371**	3
16	**127**	S	5	Adam GREEN	Kawasaki - RAFMSA	**5**	11:39.956	**1:11.184**	9.756	76.34	**2:17.291**	4
17	**47**		12	Allan CLARK	Kawasaki - A.Clark Builders	**5**	11:40.339	**1:11.567**	0.383	76.30	**2:17.337**	3
18	**58**		13	Steve YOUNG	Kawasaki - Cadmatic	**5**	11:49.834	**1:21.062**	9.495	75.28	**2:18.006**	3
19	**85**		14	James ROBINSON	Kawasaki - Clare Palastanga Ceramics	**5**	11:52.817	**1:24.045**	2.983	74.97	**2:17.701**	4
20	**24**		15	Harley GODZISZ	Honda - Jon Boy Services	**5**	11:54.016	**1:25.244**	1.199	74.84	**2:18.404**	4
21	**18**		16	Michael BLAKE	Kawasaki -	**5**	11:54.415	**1:25.643**	0.399	74.80	**2:19.125**	4
22	**59**	S	6	Danielle COOPER	Kawasaki -	**5**	12:14.055	**1:45.283**	19.640	72.80	**2:23.626**	2
23	**178**	S	7	Virginia POWER	Kawasaki -	**5**	12:45.671	**2:16.899**	31.616	69.79	**2:28.238**	3
24	**3**		17	Pete RANDALL	Kawasaki -	**4**	10:31.684	**1 Lap**	1 Lap	67.67	**2:34.871**	2
25	**190**	S	8	Mark ELLERAY	Yamaha - Abbot Solutions	**4**	10:34.722	**1 Lap**	3.038	67.35	**2:34.395**	2

NOT CLASSIFIED

DNF	**71**			Daniel ANDERSON	Kawasaki - Subtech Precision	**4**	8:55.146	**1 Lap**		79.88	**2:12.246**	2
DNF	**90**	S		Eddy JAVORI	Kawasaki -	**4**	9:20.704	**1 Lap**	25.558	76.24	**2:17.240**	2
DNF	**54**			Eric GORRIDGE	Kawasaki -	**3**	6:55.918	**2 Laps**	1 Lap	77.09	**2:15.161**	3
DNF	**170**	S		Peter THORNTON	Kawasaki - Cadmatic	**0**						
DQ	**39**	S		Dan WRIGHT	Yamaha - Steve King	**0**						
DQ	**14**	S		Doug EDMONDSON	Yamaha - Wave Racing	**0**						
DQ	**6**	S		Martin PEARSON	Honda - ASL Powerstream	**0**						

FASTEST LAP

	11		Dan RUTH	Kawasaki - Richard Ruth	**5**	2:04.016	86.18 mph	138.69 kph
	78	S	Keith POVAH	Honda - www.78plate.com	**4**	2:11.402	81.33 mph	130.90 kph

No's 6, 14 & 39 disqualified for a technical infringement

Weather / Track : Cloudy / Dry

These results are provisional until the conclusion of any judicial and technical matters.

Snetterton 300
Circuit Length = 2.9689 miles
Start: 11:39 Flag 11:49 End: 11:52

Clerk Of Course :		Timekeeper :

Results can be found at www.tsl-timing.com

Printed - 12:45 Saturday, 06 September 2014

BMCRC - MRO Championships 2014 - Rnd 8 @ Snetterton 300

EDIasia Formula 400 inc Sub 64

RACE 1 - LAP CHART

LAP 1 @ 11:41:16.061

NO	BEHIND	LAP TIME
11		2:10.304
99	0.478	2:10.782
43	0.637	2:10.941
45	1.420	2:11.724
2	5.024	2:15.328
116	5.321	2:15.625
51	6.368	2:16.672
71	7.467	2:17.771
86	9.441	2:19.745
52	9.979	2:20.283
50	10.583	2:20.887
78	11.119	2:21.423
33	11.570	2:21.874
143	12.299	2:22.603
27	12.614	2:22.918
123	13.815	2:24.119
39	13.881	2:24.185
54	14.836	2:25.140
14	15.544	2:25.848
90	16.248	2:26.552
127	17.623	2:27.927
47	18.544	2:28.848
59	21.364	2:31.668
18	22.355	2:32.659
58	22.391	2:32.695
24	27.043	2:37.347
85	27.408	2:37.712
3	33.578	2:43.882
178	34.466	2:44.770
6	35.788	2:46.092
190	35.838	2:46.142

LAP 2 @ 11:43:20.955

NO	BEHIND	LAP TIME
11		2:04.894
99	0.416	2:04.832
43	0.710	2:04.967
45	1.038	2:04.512
116	8.461	2:08.034
2	9.805	2:09.675
51	10.659	2:09.185
71	14.819	2:12.246
86	17.281	2:12.734
50	18.100	2:12.411
52	19.039	2:13.954
78	19.098	2:12.873
143	20.400	2:12.995
33	20.736	2:14.060
27	20.823	2:13.103
123	23.619	2:14.698
39	24.736	2:15.749
54	25.559	2:15.617
14	26.400	2:15.750
90	28.594	2:17.240
47	31.094	2:17.444
127	31.511	2:18.782
58	37.815	2:20.318
18	38.666	2:21.205
59	40.096	2:23.626
85	41.137	2:18.623
24	41.225	2:19.076
178	1:01.770	2:32.198
3	1:03.555	2:34.871
190	1:05.339	2:34.395
6	1:07.099	2:36.205

LAP 3 @ 11:45:25.632

NO	BEHIND	LAP TIME
11		2:04.677
99	0.378	2:04.639
43	0.729	2:04.696
45	1.084	2:04.723
116	11.414	2:07.630
51	16.156	2:10.174
2	16.188	2:11.060
71	22.459	2:12.317
50	25.876	2:12.453
86	26.037	2:13.433
78	27.072	2:12.651
52	27.780	2:13.418
143	29.032	2:13.309
27	29.138	2:12.992
33	30.240	2:14.181
123	33.313	2:14.371
39	35.986	2:15.927
54	36.043	2:15.161
14	37.913	2:16.190
90	42.980	2:19.063
47	43.754	2:17.337
127	44.751	2:17.917
58	51.144	2:18.006
18	54.066	2:20.077
24	55.589	2:19.041
85	56.625	2:20.165
59	1:01.047	2:25.628
178	1:25.331	2:28.238
3	1:36.231	2:37.353
6	1:38.661	2:36.239
190	1:39.096	2:38.434

LAP 4 @ 11:47:30.374

NO	BEHIND	LAP TIME
99		2:04.364
11	0.139	2:04.881
43	0.892	2:04.905
45	1.199	2:04.857
116	15.303	2:08.631
51	22.259	2:10.845
2	22.286	2:10.840
71	30.529	2:12.812
86	32.269	2:10.974
50	33.005	2:11.871
78	33.732	2:11.402
52	34.640	2:11.602
143	36.594	2:12.304
27	36.818	2:12.422
33	39.821	2:14.323
123	43.324	2:14.753
39	48.544	2:17.300
14	48.692	2:15.521
90	56.087	2:17.849
47	56.514	2:17.502
127	57.300	2:17.291
58	1:05.733	2:19.331
18	1:08.449	2:19.125
24	1:09.251	2:18.404
85	1:09.584	2:17.701
59	1:22.836	2:26.531
178	1:50.687	2:30.098

LAP 5 @ 11:49:34.529

NO	BEHIND	LAP TIME
11		2:04.016
99	1.001	2:05.156
43	1.485	2:04.748
3	1 Lap	2:35.578
6	1 Lap	2:35.650
190	1 Lap	2:35.751
45	10.309	2:13.265
116	22.997	2:11.849
2	28.435	2:10.304
51	28.447	2:10.343
86	40.081	2:11.967
50	41.131	2:12.281
52	41.269	2:10.784
78	41.392	2:11.815
143	44.108	2:11.669
27	46.270	2:13.607
33	54.143	2:18.477
39	1:00.045	2:15.656
14	1:00.403	2:15.866
123	1:01.428	2:22.259
127	1:11.184	2:18.039
47	1:11.567	2:19.208
58	1:21.062	2:19.484
85	1:24.045	2:18.616
24	1:25.244	2:20.148
18	1:25.643	2:21.349
59	1:45.283	2:26.602
178	2:16.899	2:30.367

Weather / Track : Cloudy / Dry

Snetterton 300
Circuit Length = 2.9689 miles
Start: 11:39 Flag 11:49 End: 11:52

Results can be found at www.tsl-timing.com

Printed - 11:53 Saturday, 06 September 2014

BMCRC - MRO Championships 2014 - Rnd 8 @ Snetterton 300

EDIasia Formula 400 inc Sub 64

RACE 1 - LAP ANALYSIS

DIFF = Difference To Personal Best Lap

P1 11 Dan RUTH

LAP	LAP TIME	DIFF	MPH	TIME OF DAY
1 -	2:10.304	6.288	82.02	11:41:16.061
2 -	2:04.894	0.878	85.57	11:43:20.955
3 -	2:04.677 **(2)**	0.661	85.72	11:45:25.632
4 -	2:04.881 **(3)**	0.865	85.58	11:47:30.513
5 -	***2:04.016*** **(1)**		***86.18***	***11:49:34.529***

P2 99 Francesco CAVALLI

LAP	LAP TIME	DIFF	MPH	TIME OF DAY
1 -	2:10.782	6.418	81.72	11:41:16.539
2 -	2:04.832 **(3)**	0.468	85.61	11:43:21.371
3 -	2:04.639 **(2)**	0.275	85.75	11:45:26.010
4 -	***2:04.364*** **(1)**		***85.94***	***11:47:30.374***
5 -	2:05.156	0.792	85.39	11:49:35.530

P3 43 Steve PALMER

LAP	LAP TIME	DIFF	MPH	TIME OF DAY
1 -	2:10.941	6.245	81.62	11:41:16.698
2 -	2:04.967	0.271	85.52	11:43:21.665
3 -	***2:04.696*** **(1)**		***85.71***	***11:45:26.361***
4 -	2:04.905 **(3)**	0.209	85.56	11:47:31.266
5 -	2:04.748 **(2)**	0.052	85.67	11:49:36.014

P4 45 Colin MARTIN

LAP	LAP TIME	DIFF	MPH	TIME OF DAY
1 -	2:11.724	7.212	81.13	11:41:17.481
2 -	***2:04.512*** **(1)**		***85.83***	***11:43:21.993***
3 -	2:04.723 **(2)**	0.211	85.69	11:45:26.716
4 -	2:04.857 **(3)**	0.345	85.60	11:47:31.573
5 -	2:13.265	8.753	80.20	11:49:44.838

P5 116 Tom SCHOFIELD

LAP	LAP TIME	DIFF	MPH	TIME OF DAY
1 -	2:15.625	7.995	78.80	11:41:21.382
2 -	2:08.034 **(2)**	0.404	83.47	11:43:29.416
3 -	***2:07.630*** **(1)**		***83.74***	***11:45:37.046***
4 -	2:08.631 **(3)**	1.001	83.09	11:47:45.677
5 -	2:11.849	4.219	81.06	11:49:57.526

P6 51 Emma JARMAN

LAP	LAP TIME	DIFF	MPH	TIME OF DAY
1 -	2:16.672	7.487	78.20	11:41:22.429
2 -	***2:09.185*** **(1)**		***82.73***	***11:43:31.614***
3 -	2:10.174 **(2)**	0.989	82.10	11:45:41.788
4 -	2:10.845	1.660	81.68	11:47:52.633
5 -	2:10.343 **(3)**	1.158	81.99	11:50:02.976

P7 2 Andrew GILL

LAP	LAP TIME	DIFF	MPH	TIME OF DAY
1 -	2:15.328	5.653	78.97	11:41:21.085
2 -	***2:09.675*** **(1)**		***82.42***	***11:43:30.760***
3 -	2:11.060	1.385	81.55	11:45:41.820
4 -	2:10.840 **(3)**	1.165	81.68	11:47:52.660
5 -	2:10.304 **(2)**	0.629	82.02	11:50:02.964

DIFF = Difference To Personal Best Lap

P8 86 Mathew SCOTT

LAP	LAP TIME	DIFF	MPH	TIME OF DAY
1 -	2:19.745	8.771	76.48	11:41:25.502
2 -	2:12.734 **(3)**	1.760	80.52	11:43:38.236
3 -	2:13.433	2.459	80.10	11:45:51.669
4 -	***2:10.974*** **(1)**		***81.60***	***11:48:02.643***
5 -	2:11.967 **(2)**	0.993	80.99	11:50:14.610

P9 50 Graham HIGLETT

LAP	LAP TIME	DIFF	MPH	TIME OF DAY
1 -	2:20.887	9.016	75.86	11:41:26.644
2 -	2:12.411 **(3)**	0.540	80.71	11:43:39.055
3 -	2:12.453	0.582	80.69	11:45:51.508
4 -	***2:11.871*** **(1)**		***81.04***	***11:48:03.379***
5 -	2:12.281 **(2)**	0.410	80.79	11:50:15.660

P10 52 Gary JARMAN

LAP	LAP TIME	DIFF	MPH	TIME OF DAY
1 -	2:20.283	9.499	76.18	11:41:26.040
2 -	2:13.954	3.170	79.78	11:43:39.994
3 -	2:13.418 **(3)**	2.634	80.10	11:45:53.412
4 -	2:11.602 **(2)**	0.818	81.21	11:48:05.014
5 -	***2:10.784*** **(1)**		***81.72***	***11:50:15.798***

P11 78 Keith POVAH

LAP	LAP TIME	DIFF	MPH	TIME OF DAY
1 -	2:21.423	10.021	75.57	11:41:27.180
2 -	2:12.873	1.471	80.43	11:43:40.053
3 -	2:12.651 **(3)**	1.249	80.57	11:45:52.704
4 -	***2:11.402*** **(1)**		***81.33***	***11:48:04.106***
5 -	2:11.815 **(2)**	0.413	81.08	11:50:15.921

P12 143 Scott PICKLES

LAP	LAP TIME	DIFF	MPH	TIME OF DAY
1 -	2:22.603	10.934	74.94	11:41:28.360
2 -	2:12.995 **(3)**	1.326	80.36	11:43:41.355
3 -	2:13.309	1.640	80.17	11:45:54.664
4 -	2:12.304 **(2)**	0.635	80.78	11:48:06.968
5 -	***2:11.669*** **(1)**		***81.17***	***11:50:18.637***

P13 27 Wes SMITH

LAP	LAP TIME	DIFF	MPH	TIME OF DAY
1 -	2:22.918	10.496	74.78	11:41:28.675
2 -	2:13.103 **(3)**	0.681	80.29	11:43:41.778
3 -	2:12.992 **(2)**	0.570	80.36	11:45:54.770
4 -	***2:12.422*** **(1)**		***80.71***	***11:48:07.192***
5 -	2:13.607	1.185	79.99	11:50:20.799

P14 33 Carl JOHNSTONE

LAP	LAP TIME	DIFF	MPH	TIME OF DAY
1 -	2:21.874	7.814	75.33	11:41:27.631
2 -	***2:14.060*** **(1)**		***79.72***	***11:43:41.691***
3 -	2:14.181 **(2)**	0.121	79.65	11:45:55.872
4 -	2:14.323 **(3)**	0.263	79.57	11:48:10.195
5 -	2:18.477	4.417	77.18	11:50:28.672

Weather / Track : Cloudy / Dry

Snetterton 300
Circuit Length = 2.9689 miles
Start: 11:39 Flag 11:49 End: 11:52

BMCRC - MRO Championships 2014 - Rnd 8 @ Snetterton 300

EDIasia Formula 400 inc Sub 64

RACE 1 - LAP ANALYSIS

DIFF = Difference To Personal Best Lap

P15 39 Dan WRIGHT

LAP	LAP TIME		DIFF	MPH	TIME OF DAY
1 -	2:24.185		8.529	74.12	11:41:29.942
2 -	2:15.749	(2)	0.093	78.73	11:43:45.691
3 -	2:15.927	(3)	0.271	78.63	11:46:01.618
4 -	2:17.300		1.644	77.84	11:48:18.918
5 -	***2:15.656***	**(1)**		***78.78***	***11:50:34.574***

P16 14 Doug EDMONDSON

LAP	LAP TIME		DIFF	MPH	TIME OF DAY
1 -	2:25.848		10.327	73.28	11:41:31.605
2 -	2:15.750	(2)	0.229	78.73	11:43:47.355
3 -	2:16.190		0.669	78.47	11:46:03.545
4 -	***2:15.521***	**(1)**		***78.86***	***11:48:19.066***
5 -	2:15.866	(3)	0.345	78.66	11:50:34.932

P17 123 Mark STEPHENSON

LAP	LAP TIME		DIFF	MPH	TIME OF DAY
1 -	2:24.119		9.748	74.16	11:41:29.876
2 -	2:14.698	(2)	0.327	79.34	11:43:44.574
3 -	***2:14.371***	**(1)**		***79.54***	***11:45:58.945***
4 -	2:14.753	(3)	0.382	79.31	11:48:13.698
5 -	2:22.259		7.888	75.13	11:50:35.957

P18 127 Adam GREEN

LAP	LAP TIME		DIFF	MPH	TIME OF DAY
1 -	2:27.927		10.636	72.25	11:41:33.684
2 -	2:18.782		1.491	77.01	11:43:52.466
3 -	2:17.917	(2)	0.626	77.49	11:46:10.383
4 -	***2:17.291***	**(1)**		***77.84***	***11:48:27.674***
5 -	2:18.039	(3)	0.748	77.42	11:50:45.713

P19 47 Allan CLARK

LAP	LAP TIME		DIFF	MPH	TIME OF DAY
1 -	2:28.848		11.511	71.80	11:41:34.605
2 -	2:17.444	(2)	0.107	77.76	11:43:52.049
3 -	***2:17.337***	**(1)**		***77.82***	***11:46:09.386***
4 -	2:17.502	(3)	0.165	77.73	11:48:26.888
5 -	2:19.208		1.871	76.77	11:50:46.096

P20 58 Steve YOUNG

LAP	LAP TIME		DIFF	MPH	TIME OF DAY
1 -	2:32.695		14.689	69.99	11:41:38.452
2 -	2:20.318		2.312	76.17	11:43:58.770
3 -	***2:18.006***	**(1)**		***77.44***	***11:46:16.776***
4 -	2:19.331	(2)	1.325	76.71	11:48:36.107
5 -	2:19.484	(3)	1.478	76.62	11:50:55.591

P21 85 James ROBINSON

LAP	LAP TIME		DIFF	MPH	TIME OF DAY
1 -	2:37.712		20.011	67.76	11:41:43.469
2 -	2:18.623	(3)	0.922	77.10	11:44:02.092
3 -	2:20.165		2.464	76.25	11:46:22.257
4 -	***2:17.701***	**(1)**		***77.61***	***11:48:39.958***
5 -	2:18.616	(2)	0.915	77.10	11:50:58.574

DIFF = Difference To Personal Best Lap

P22 24 Harley GODZISZ

LAP	LAP TIME		DIFF	MPH	TIME OF DAY
1 -	2:37.347		18.943	67.92	11:41:43.104
2 -	2:19.076	(3)	0.672	76.85	11:44:02.180
3 -	2:19.041	(2)	0.637	76.86	11:46:21.221
4 -	***2:18.404***	**(1)**		***77.22***	***11:48:39.625***
5 -	2:20.148		1.744	76.26	11:50:59.773

P23 18 Michael BLAKE

LAP	LAP TIME		DIFF	MPH	TIME OF DAY
1 -	2:32.659		13.534	70.01	11:41:38.416
2 -	2:21.205	(3)	2.080	75.69	11:43:59.621
3 -	2:20.077	(2)	0.952	76.30	11:46:19.698
4 -	***2:19.125***	**(1)**		***76.82***	***11:48:38.823***
5 -	2:21.349		2.224	75.61	11:51:00.172

P24 59 Danielle COOPER

LAP	LAP TIME		DIFF	MPH	TIME OF DAY
1 -	2:31.668		8.042	70.46	11:41:37.425
2 -	***2:23.626***	**(1)**		***74.41***	***11:44:01.051***
3 -	2:25.628	(2)	2.002	73.39	11:46:26.679
4 -	2:26.531	(3)	2.905	72.94	11:48:53.210
5 -	2:26.602		2.976	72.90	11:51:19.812

P25 178 Virginia POWER

LAP	LAP TIME		DIFF	MPH	TIME OF DAY
1 -	2:44.770		16.532	64.86	11:41:50.527
2 -	2:32.198		3.960	70.22	11:44:22.725
3 -	***2:28.238***	**(1)**		***72.10***	***11:46:50.963***
4 -	2:30.098	(2)	1.860	71.20	11:49:21.061
5 -	2:30.367	(3)	2.129	71.07	11:51:51.428

P26 3 Pete RANDALL

LAP	LAP TIME		DIFF	MPH	TIME OF DAY
1 -	2:43.882		9.011	65.21	11:41:49.639
2 -	***2:34.871***	**(1)**		***69.01***	***11:44:24.510***
3 -	2:37.353	(3)	2.482	67.92	11:47:01.863
4 -	2:35.578	(2)	0.707	68.69	11:49:37.441

P27 6 Martin PEARSON

LAP	LAP TIME		DIFF	MPH	TIME OF DAY
1 -	2:46.092		10.442	64.35	11:41:51.849
2 -	2:36.205	(2)	0.555	68.42	11:44:28.054
3 -	2:36.239	(3)	0.589	68.40	11:47:04.293
4 -	***2:35.650***	**(1)**		***68.66***	***11:49:39.943***

P28 190 Mark ELLERAY

LAP	LAP TIME		DIFF	MPH	TIME OF DAY
1 -	2:46.142		11.747	64.33	11:41:51.899
2 -	***2:34.395***	**(1)**		***69.22***	***11:44:26.294***
3 -	2:38.434	(3)	4.039	67.46	11:47:04.728
4 -	2:35.751	(2)	1.356	68.62	11:49:40.479

P29 71 Daniel ANDERSON

LAP	LAP TIME		DIFF	MPH	TIME OF DAY
1 -	2:17.771		5.525	77.57	11:41:23.528
2 -	***2:12.246***	**(1)**		***80.81***	***11:43:35.774***

Weather / Track : Cloudy / Dry

Snetterton 300
Circuit Length = 2.9689 miles
Start: 11:39 Flag 11:49 End: 11:52

BMCRC - MRO Championships 2014 - Rnd 8 @ Snetterton 300

EDIasia Formula 400 inc Sub 64

RACE 1 - LAP ANALYSIS

DIFF = Difference To Personal Best Lap

3 -	2:12.317 **(2)**	0.071	80.77	11:45:48.091
4 -	2:12.812 **(3)**	0.566	80.47	11:48:00.903

P30 90 Eddy JAVORI

LAP	LAP TIME	DIFF	MPH	TIME OF DAY
1 -	2:26.552	9.312	72.92	11:41:32.309
2 -	***2:17.240*** **(1)**		***77.87***	***11:43:49.549***
3 -	2:19.063 **(3)**	1.823	76.85	11:46:08.612
4 -	2:17.849 **(2)**	0.609	77.53	11:48:26.461

P31 54 Eric GORRIDGE

LAP	LAP TIME	DIFF	MPH	TIME OF DAY
1 -	2:25.140 **(3)**	9.979	73.63	11:41:30.897
2 -	2:15.617 **(2)**	0.456	78.81	11:43:46.514
3 -	***2:15.161*** **(1)**		***79.07***	***11:46:01.675***

Weather / Track : Cloudy / Dry

Snetterton 300
Circuit Length = 2.9689 miles
Start: 11:39 Flag 11:49 End: 11:52

BMCRC - MRO Championships 2014 - Rnd 8 @ Snetterton 300

EDIasia Formula 400 inc Sub 64

RACE 11 - GRID



Snetterton 300
Circuit Length = 2.9689 miles

These results are provisional until the conclusion of any judicial and technical matters.

Clerk Of Course :		Timekeeper :

Results can be found at www.tsl-timing.com

Printed - 12:47 Saturday, 06 September 2014

BMCRC - MRO Championships 2014 - Rnd 8 @ Snetterton 300

EDIasia Formula 400 inc Sub 64

RACE 11 - CLASSIFICATION

POS	NO	CL	PIC	NAME	ENTRY	LAPS	TIME	GAP	DIFF	MPH	BEST	ON
1	**11**		1	Dan RUTH	Kawasaki - Richard Ruth	**5**	10:31.177			84.66	**2:04.821**	5
2	**99**		2	Francesco CAVALLI	Honda - UWTSD Swansea	**5**	10:31.422	**0.245**	0.245	84.63	**2:04.928**	5
3	**43**		3	Steve PALMER	Kawasaki -	**5**	10:31.812	**0.635**	0.390	84.58	**2:04.521**	3
4	**45**		4	Colin MARTIN	Kawasaki - David Simon Tuning	**5**	10:47.216	**16.039**	15.404	82.56	**2:05.716**	2
5	**51**		5	Emma JARMAN	Kawasaki -	**5**	10:56.971	**25.794**	9.755	81.34	**2:09.467**	2
6	**2**		6	Andrew GILL	Yamaha -	**5**	10:58.419	**27.242**	1.448	81.16	**2:09.623**	2
7	**86**		7	Mathew SCOTT	Kawasaki -	**5**	11:09.138	**37.961**	10.719	79.86	**2:12.697**	3
8	**78**	S	1	Keith POVAH	Honda - www.78plate.com	**5**	11:11.823	**40.646**	2.685	79.54	**2:12.460**	2
9	**143**		8	Scott PICKLES	Kawasaki -	**5**	11:13.501	**42.324**	1.678	79.34	**2:11.034**	2
10	**52**		9	Gary JARMAN	Kawasaki -	**5**	11:19.950	**48.773**	6.449	78.59	**2:14.074**	3
11	**27**		10	Wes SMITH	Kawasaki -	**5**	11:27.532	**56.355**	7.582	77.72	**2:13.671**	4
12	**33**	S	2	Carl JOHNSTONE	Yamaha - EDIasia/Predator Motorsport	**5**	11:29.917	**58.740**	2.385	77.45	**2:16.018**	2
13	**14**	S	3	Doug EDMONDSON	Yamaha - Wave Racing	**5**	11:30.096	**58.919**	0.179	77.43	**2:15.317**	4
14	**123**	S	4	Mark STEPHENSON	Kawasaki -	**5**	11:33.165	**1:01.988**	3.069	77.09	**2:15.239**	3
15	**127**	S	5	Adam GREEN	Kawasaki - RAFMSA	**5**	11:36.319	**1:05.142**	3.154	76.74	**2:16.375**	5
16	**85**		11	James ROBINSON	Kawasaki - Clare Palastanga Ceramics	**5**	11:37.690	**1:06.513**	1.371	76.59	**2:16.657**	5
17	**116**		12	Tom SCHOFIELD	Kawasaki - L&S Interiors	**5**	11:39.704	**1:08.527**	2.014	76.37	**2:07.776**	2
18	**47**		13	Allan CLARK	Kawasaki - A.Clark Builders	**5**	11:39.917	**1:08.740**	0.213	76.35	**2:16.096**	5
19	**18**		14	Michael BLAKE	Kawasaki -	**5**	11:41.781	**1:10.604**	1.864	76.14	**2:17.600**	3
20	**54**		15	Eric GORRIDGE	Kawasaki -	**5**	11:45.640	**1:14.463**	3.859	75.73	**2:17.428**	4
21	**24**		16	Harley GODZISZ	Honda - Jon Boy Services	**5**	11:56.703	**1:25.526**	11.063	74.56	**2:19.409**	2
22	**90**	S	6	Eddy JAVORI	Kawasaki -	**5**	12:00.664	**1:29.487**	3.961	74.15	**2:19.503**	5
23	**58**		17	Steve YOUNG	Kawasaki - Cadmatic	**5**	12:01.355	**1:30.178**	0.691	74.08	**2:19.761**	5
24	**59**	S	7	Danielle COOPER	Kawasaki -	**5**	12:18.925	**1:47.748**	17.570	72.32	**2:25.166**	3
25	**6**	S	8	Martin PEARSON	Honda - ASL Powerstream	**5**	13:04.039	**2:32.862**	45.114	68.16	**2:34.031**	5
26	**3**		18	Pete RANDALL	Kawasaki -	**4**	10:32.014	**1 Lap**	1 Lap	67.64	**2:34.994**	3
27	**178**	S	9	Virginia POWER	Kawasaki -	**4**	10:33.068	**1 Lap**	1.054	67.53	**2:34.164**	2

NOT CLASSIFIED

DNF	**39**	S		Dan WRIGHT	Yamaha - Steve King	**4**	9:36.832	**1 Lap**		74.11	**2:18.284**	3
DNF	**50**	S		Graham HIGLETT	Kawasaki - Face to Face Finance	**3**	6:46.463	**2 Laps**	1 Lap	78.88	**2:12.948**	2
DNF	**170**	S		Peter THORNTON	Kawasaki - Cadmatic	**3**	6:58.811	**2 Laps**	12.348	76.56	**2:15.802**	2
DNF	**71**			Daniel ANDERSON	Kawasaki - Subtech Precision	**0**						

FASTEST LAP

	43		Steve PALMER	Kawasaki -	**3**	2:04.521	85.83 mph	138.13 kph
	78	S	Keith POVAH	Honda - www.78plate.com	**2**	2:12.460	80.68 mph	129.85 kph

Weather / Track : Cloudy / Dry

These results are provisional until the conclusion of any judicial and technical matters.

Snetterton 300
Circuit Length = 2.9689 miles
Start: 16:08 Flag 16:19 End: 16:21

Clerk Of Course :		Timekeeper :

Results can be found at www.tsl-timing.com

Printed - 16:21 Saturday, 06 September 2014

TIMING SOLUTIONS LTD

BMCRC - MRO Championships 2014 - Rnd 8 @ Snetterton 300

EDIasia Formula 400 inc Sub 64

RACE 11 - LAP CHART

LAP 1	@ 16:10:50.050	
NO	BEHIND	LAP TIME
99		2:10.545
11	0.335	2:10.880
43	0.899	2:11.444
45	2.354	2:12.899
116	4.433	2:14.978
2	5.422	2:15.967
51	5.898	2:16.443
86	7.321	2:17.866
50	8.634	2:19.179
78	9.291	2:19.836
143	10.662	2:21.207
52	11.100	2:21.645
27	12.757	2:23.302
33	13.947	2:24.492
85	15.356	2:25.901
127	15.908	2:26.453
14	15.922	2:26.467
170	16.317	2:26.862
123	16.691	2:27.236
24	17.149	2:27.694
54	17.898	2:28.443
47	17.968	2:28.513
18	18.644	2:29.189
59	21.079	2:31.624
39	24.967	2:35.512
90	25.364	2:35.909
58	26.371	2:36.916
3	30.308	2:40.853
6	33.455	2:44.000
178	33.766	2:44.311

LAP 2	@ 16:12:55.303	
NO	BEHIND	LAP TIME
99		2:05.253
11	0.384	2:05.302
43	0.995	2:05.349
45	2.817	2:05.716
116	6.956	2:07.776
2	9.792	2:09.623
51	10.112	2:09.467
86	14.872	2:12.804
50	16.329	2:12.948
143	16.443	2:11.034
78	16.498	2:12.460
52	20.048	2:14.201
27	21.763	2:14.259
33	24.712	2:16.018
170	26.866	2:15.802
14	27.383	2:16.714
85	28.640	2:18.537
123	28.745	2:17.307
127	28.771	2:18.116
24	31.305	2:19.409
18	32.199	2:18.808
47	32.659	2:19.944
54	37.020	2:24.375
39	41.059	2:21.345
59	41.659	2:25.833
90	42.754	2:22.643
58	43.616	2:22.498
3	1:02.214	2:37.159
178	1:02.677	2:34.164
6	1:03.823	2:35.621

LAP 3	@ 16:15:00.311	
NO	BEHIND	LAP TIME
99		2:05.008
11	0.450	2:05.074
43	0.508	2:04.521
45	4.908	2:07.099
116	10.738	2:08.790
2	15.123	2:10.339
51	15.161	2:10.057
86	22.561	2:12.697
143	25.196	2:13.761
78	25.616	2:14.126
50	25.657	2:14.336
52	29.114	2:14.074
27	30.456	2:13.701
33	36.371	2:16.667
170	38.005	2:16.147
14	38.157	2:15.782
123	38.976	2:15.239
127	41.666	2:17.903
85	41.927	2:18.295
18	44.791	2:17.600
47	45.044	2:17.393
54	49.954	2:17.942
24	52.788	2:26.491
39	54.335	2:18.284
90	1:00.211	2:22.465
58	1:00.577	2:21.969
59	1:01.817	2:25.166
3	1:32.200	2:34.994
6	1:34.050	2:35.235
178	1:34.384	2:36.715

LAP 4	@ 16:17:05.861	
NO	BEHIND	LAP TIME
11		2:05.100
99	0.138	2:05.688
43	0.480	2:05.522
45	8.198	2:08.840
116	14.278	2:09.090
51	20.713	2:11.102
2	21.389	2:11.816
86	30.040	2:13.029
143	32.649	2:13.003
78	32.769	2:12.703
52	38.038	2:14.474
27	38.577	2:13.671
33	47.384	2:16.563
14	47.924	2:15.317
123	50.611	2:17.185
127	53.588	2:17.472
85	54.677	2:18.300
18	57.060	2:17.819
47	57.465	2:17.971
54	1:01.832	2:17.428
24	1:09.062	2:21.824
39	1:10.476	2:21.691
90	1:14.805	2:20.144
58	1:15.238	2:20.211
59	1:24.112	2:27.845
6	2:03.652	2:35.152

LAP 5	@ 16:19:10.682	
NO	BEHIND	LAP TIME
11		2:04.821
99	0.245	2:04.928
43	0.635	2:04.976
3	1 Lap	2:39.008
178	1 Lap	2:37.878
45	16.039	2:12.662
51	25.794	2:09.902
2	27.242	2:10.674
86	37.961	2:12.742
78	40.646	2:12.698
143	42.324	2:14.496
52	48.773	2:15.556
27	56.355	2:22.599
33	58.740	2:16.177
14	58.919	2:15.816
123	1:01.988	2:16.198
127	1:05.142	2:16.375
85	1:06.513	2:16.657
116	1:08.527	2:59.070
47	1:08.740	2:16.096
18	1:10.604	2:18.365
54	1:14.463	2:17.452
24	1:25.526	2:21.285
90	1:29.487	2:19.503
58	1:30.178	2:19.761
59	1:47.748	2:28.457
6	2:32.862	2:34.031

Weather / Track : Cloudy / Dry

Snetterton 300
Circuit Length = 2.9689 miles
Start: 16:08 Flag 16:19 End: 16:21

Results can be found at www.tsl-timing.com

Printed - 16:23 Saturday, 06 September 2014

BMCRC - MRO Championships 2014 - Rnd 8 @ Snetterton 300

EDIasia Formula 400 inc Sub 64

RACE 11 - LAP ANALYSIS

DIFF = Difference To Personal Best Lap

P1 11 Dan RUTH

LAP	LAP TIME		DIFF	MPH	TIME OF DAY
1 -	2:10.880		6.059	81.66	16:10:50.385
2 -	2:05.302		0.481	85.29	16:12:55.687
3 -	2:05.074	(2)	0.253	85.45	16:15:00.761
4 -	2:05.100	(3)	0.279	85.43	16:17:05.861
5 -	***2:04.821***	**(1)**		***85.62***	***16:19:10.682***

P2 99 Francesco CAVALLI

LAP	LAP TIME		DIFF	MPH	TIME OF DAY
1 -	2:10.545		5.617	81.87	16:10:50.050
2 -	2:05.253	(3)	0.325	85.33	16:12:55.303
3 -	2:05.008	(2)	0.080	85.49	16:15:00.311
4 -	2:05.688		0.760	85.03	16:17:05.999
5 -	***2:04.928***	**(1)**		***85.55***	***16:19:10.927***

P3 43 Steve PALMER

LAP	LAP TIME		DIFF	MPH	TIME OF DAY
1 -	2:11.444		6.923	81.31	16:10:50.949
2 -	2:05.349	(3)	0.828	85.26	16:12:56.298
3 -	***2:04.521***	**(1)**		***85.83***	***16:15:00.819***
4 -	2:05.522		1.001	85.14	16:17:06.341
5 -	2:04.976	(2)	0.455	85.52	16:19:11.317

P4 45 Colin MARTIN

LAP	LAP TIME		DIFF	MPH	TIME OF DAY
1 -	2:12.899		7.183	80.42	16:10:52.404
2 -	***2:05.716***	**(1)**		***85.01***	***16:12:58.120***
3 -	2:07.099	(2)	1.383	84.09	16:15:05.219
4 -	2:08.840	(3)	3.124	82.95	16:17:14.059
5 -	2:12.662		6.946	80.56	16:19:26.721

P5 51 Emma JARMAN

LAP	LAP TIME		DIFF	MPH	TIME OF DAY
1 -	2:16.443		6.976	78.33	16:10:55.948
2 -	***2:09.467***	**(1)**		***82.55***	***16:13:05.415***
3 -	2:10.057	(3)	0.590	82.17	16:15:15.472
4 -	2:11.102		1.635	81.52	16:17:26.574
5 -	2:09.902	(2)	0.435	82.27	16:19:36.476

P6 2 Andrew GILL

LAP	LAP TIME		DIFF	MPH	TIME OF DAY
1 -	2:15.967		6.344	78.60	16:10:55.472
2 -	***2:09.623***	**(1)**		***82.45***	***16:13:05.095***
3 -	2:10.339	(2)	0.716	82.00	16:15:15.434
4 -	2:11.816		2.193	81.08	16:17:27.250
5 -	2:10.674	(3)	1.051	81.79	16:19:37.924

P7 86 Mathew SCOTT

LAP	LAP TIME		DIFF	MPH	TIME OF DAY
1 -	2:17.866		5.169	77.52	16:10:57.371
2 -	2:12.804	(3)	0.107	80.48	16:13:10.175
3 -	***2:12.697***	**(1)**		***80.54***	***16:15:22.872***
4 -	2:13.029		0.332	80.34	16:17:35.901
5 -	2:12.742	(2)	0.045	80.51	16:19:48.643

DIFF = Difference To Personal Best Lap

P8 78 Keith POVAH

LAP	LAP TIME		DIFF	MPH	TIME OF DAY
1 -	2:19.836		7.376	76.43	16:10:59.341
2 -	***2:12.460***	**(1)**		***80.68***	***16:13:11.801***
3 -	2:14.126		1.666	79.68	16:15:25.927
4 -	2:12.703	(3)	0.243	80.54	16:17:38.630
5 -	2:12.698	(2)	0.238	80.54	16:19:51.328

P9 143 Scott PICKLES

LAP	LAP TIME		DIFF	MPH	TIME OF DAY
1 -	2:21.207		10.173	75.69	16:11:00.712
2 -	***2:11.034***	**(1)**		***81.56***	***16:13:11.746***
3 -	2:13.761	(3)	2.727	79.90	16:15:25.507
4 -	2:13.003	(2)	1.969	80.35	16:17:38.510
5 -	2:14.496		3.462	79.46	16:19:53.006

P10 52 Gary JARMAN

LAP	LAP TIME		DIFF	MPH	TIME OF DAY
1 -	2:21.645		7.571	75.45	16:11:01.150
2 -	2:14.201	(2)	0.127	79.64	16:13:15.351
3 -	***2:14.074***	**(1)**		***79.71***	***16:15:29.425***
4 -	2:14.474	(3)	0.400	79.48	16:17:43.899
5 -	2:15.556		1.482	78.84	16:19:59.455

P11 27 Wes SMITH

LAP	LAP TIME		DIFF	MPH	TIME OF DAY
1 -	2:23.302		9.631	74.58	16:11:02.807
2 -	2:14.259	(3)	0.588	79.60	16:13:17.066
3 -	2:13.701	(2)	0.030	79.94	16:15:30.767
4 -	***2:13.671***	**(1)**		***79.95***	***16:17:44.438***
5 -	2:22.599		8.928	74.95	16:20:07.037

P12 33 Carl JOHNSTONE

LAP	LAP TIME		DIFF	MPH	TIME OF DAY
1 -	2:24.492		8.474	73.96	16:11:03.997
2 -	***2:16.018***	**(1)**		***78.57***	***16:13:20.015***
3 -	2:16.667		0.649	78.20	16:15:36.682
4 -	2:16.563	(3)	0.545	78.26	16:17:53.245
5 -	2:16.177	(2)	0.159	78.48	16:20:09.422

P13 14 Doug EDMONDSON

LAP	LAP TIME		DIFF	MPH	TIME OF DAY
1 -	2:26.467		11.150	72.97	16:11:05.972
2 -	2:16.714		1.397	78.17	16:13:22.686
3 -	2:15.782	(2)	0.465	78.71	16:15:38.468
4 -	***2:15.317***	**(1)**		***78.98***	***16:17:53.785***
5 -	2:15.816	(3)	0.499	78.69	16:20:09.601

P14 123 Mark STEPHENSON

LAP	LAP TIME		DIFF	MPH	TIME OF DAY
1 -	2:27.236		11.997	72.59	16:11:06.741
2 -	2:17.307		2.068	77.84	16:13:24.048
3 -	***2:15.239***	**(1)**		***79.03***	***16:15:39.287***
4 -	2:17.185	(3)	1.946	77.90	16:17:56.472
5 -	2:16.198	(2)	0.959	78.47	16:20:12.670

Weather / Track : Cloudy / Dry

Snetterton 300
Circuit Length = 2.9689 miles
Start: 16:08 Flag 16:19 End: 16:21

BMCRC - MRO Championships 2014 - Rnd 8 @ Snetterton 300

EDIasia Formula 400 inc Sub 64

RACE 11 - LAP ANALYSIS

DIFF = Difference To Personal Best Lap

P15 127 Adam GREEN

LAP	LAP TIME		DIFF	MPH	TIME OF DAY
1 -	2:26.453		10.078	72.97	16:11:05.958
2 -	2:18.116		1.741	77.38	16:13:24.074
3 -	2:17.903	(3)	1.528	77.50	16:15:41.977
4 -	2:17.472	(2)	1.097	77.74	16:17:59.449
5 -	***2:16.375***	**(1)**		***78.37***	***16:20:15.824***

P16 85 James ROBINSON

LAP	LAP TIME		DIFF	MPH	TIME OF DAY
1 -	2:25.901		9.244	73.25	16:11:05.406
2 -	2:18.537		1.880	77.14	16:13:23.943
3 -	2:18.295	(2)	1.638	77.28	16:15:42.238
4 -	2:18.300	(3)	1.643	77.28	16:18:00.538
5 -	***2:16.657***	**(1)**		***78.21***	***16:20:17.195***

P17 116 Tom SCHOFIELD

LAP	LAP TIME		DIFF	MPH	TIME OF DAY
1 -	2:14.978		7.202	79.18	16:10:54.483
2 -	***2:07.776***	**(1)**		***83.64***	***16:13:02.259***
3 -	2:08.790	(2)	1.014	82.98	16:15:11.049
4 -	2:09.090	(3)	1.314	82.79	16:17:20.139
5 -	2:59.070		51.294	59.68	16:20:19.209

P18 47 Allan CLARK

LAP	LAP TIME		DIFF	MPH	TIME OF DAY
1 -	2:28.513		12.417	71.96	16:11:08.018
2 -	2:19.944		3.848	76.37	16:13:27.962
3 -	2:17.393	(2)	1.297	77.79	16:15:45.355
4 -	2:17.971	(3)	1.875	77.46	16:18:03.326
5 -	***2:16.096***	**(1)**		***78.53***	***16:20:19.422***

P19 18 Michael BLAKE

LAP	LAP TIME		DIFF	MPH	TIME OF DAY
1 -	2:29.189		11.589	71.64	16:11:08.694
2 -	2:18.808		1.208	76.99	16:13:27.502
3 -	***2:17.600***	**(1)**		***77.67***	***16:15:45.102***
4 -	2:17.819	(2)	0.219	77.55	16:18:02.921
5 -	2:18.365	(3)	0.765	77.24	16:20:21.286

P20 54 Eric GORRIDGE

LAP	LAP TIME		DIFF	MPH	TIME OF DAY
1 -	2:28.443		11.015	72.00	16:11:07.948
2 -	2:24.375		6.947	74.03	16:13:32.323
3 -	2:17.942	(3)	0.514	77.48	16:15:50.265
4 -	***2:17.428***	**(1)**		***77.77***	***16:18:07.693***
5 -	2:17.452	(2)	0.024	77.75	16:20:25.145

P21 24 Harley GODZISZ

LAP	LAP TIME		DIFF	MPH	TIME OF DAY
1 -	2:27.694		8.285	72.36	16:11:07.199
2 -	***2:19.409***	**(1)**		***76.66***	***16:13:26.608***
3 -	2:26.491		7.082	72.96	16:15:53.099
4 -	2:21.824	(3)	2.415	75.36	16:18:14.923
5 -	2:21.285	(2)	1.876	75.64	16:20:36.208

DIFF = Difference To Personal Best Lap

P22 90 Eddy JAVORI

LAP	LAP TIME		DIFF	MPH	TIME OF DAY
1 -	2:35.909		16.406	68.55	16:11:15.414
2 -	2:22.643		3.140	74.92	16:13:38.057
3 -	2:22.465	(3)	2.962	75.02	16:16:00.522
4 -	2:20.144	(2)	0.641	76.26	16:18:20.666
5 -	***2:19.503***	**(1)**		***76.61***	***16:20:40.169***

P23 58 Steve YOUNG

LAP	LAP TIME		DIFF	MPH	TIME OF DAY
1 -	2:36.916		17.155	68.11	16:11:16.421
2 -	2:22.498		2.737	75.00	16:13:38.919
3 -	2:21.969	(3)	2.208	75.28	16:16:00.888
4 -	2:20.211	(2)	0.450	76.22	16:18:21.099
5 -	***2:19.761***	**(1)**		***76.47***	***16:20:40.860***

P24 59 Danielle COOPER

LAP	LAP TIME		DIFF	MPH	TIME OF DAY
1 -	2:31.624		6.458	70.49	16:11:11.129
2 -	2:25.833	(2)	0.667	73.28	16:13:36.962
3 -	***2:25.166***	**(1)**		***73.62***	***16:16:02.128***
4 -	2:27.845	(3)	2.679	72.29	16:18:29.973
5 -	2:28.457		3.291	71.99	16:20:58.430

P25 6 Martin PEARSON

LAP	LAP TIME		DIFF	MPH	TIME OF DAY
1 -	2:44.000		9.969	65.17	16:11:23.505
2 -	2:35.621		1.590	68.68	16:13:59.126
3 -	2:35.235	(3)	1.204	68.85	16:16:34.361
4 -	2:35.152	(2)	1.121	68.88	16:19:09.513
5 -	***2:34.031***	**(1)**		***69.38***	***16:21:43.544***

P26 3 Pete RANDALL

LAP	LAP TIME		DIFF	MPH	TIME OF DAY
1 -	2:40.853		5.859	66.44	16:11:20.358
2 -	2:37.159	(2)	2.165	68.00	16:13:57.517
3 -	***2:34.994***	**(1)**		***68.95***	***16:16:32.511***
4 -	2:39.008	(3)	4.014	67.21	16:19:11.519

P27 178 Virginia POWER

LAP	LAP TIME		DIFF	MPH	TIME OF DAY
1 -	2:44.311		10.147	65.04	16:11:23.816
2 -	***2:34.164***	**(1)**		***69.32***	***16:13:57.980***
3 -	2:36.715	(2)	2.551	68.20	16:16:34.695
4 -	2:37.878	(3)	3.714	67.69	16:19:12.573

P28 39 Dan WRIGHT

LAP	LAP TIME		DIFF	MPH	TIME OF DAY
1 -	2:35.512		17.228	68.72	16:11:15.017
2 -	2:21.345	(2)	3.061	75.61	16:13:36.362
3 -	***2:18.284***	**(1)**		***77.29***	***16:15:54.646***
4 -	2:21.691	(3)	3.407	75.43	16:18:16.337

P29 50 Graham HIGLETT

LAP	LAP TIME		DIFF	MPH	TIME OF DAY
1 -	2:19.179	(3)	6.231	76.79	16:10:58.684
2 -	***2:12.948***	**(1)**		***80.39***	***16:13:11.632***

Weather / Track : Cloudy / Dry

Snetterton 300
Circuit Length = 2.9689 miles
Start: 16:08 Flag 16:19 End: 16:21

BMCRC - MRO Championships 2014 - Rnd 8 @ Snetterton 300

EDIasia Formula 400 inc Sub 64

RACE 11 - LAP ANALYSIS

DIFF = Difference To Personal Best Lap

3 -	2:14.336 **(2)**	1.388	79.56	16:15:25.968

P30 170 Peter THORNTON

LAP	LAP TIME	DIFF	MPH	TIME OF DAY
1 -	2:26.862 **(3)**	11.060	72.77	16:11:06.367
2 -	***2:15.802*** **(1)**		***78.70***	***16:13:22.169***
3 -	2:16.147 **(2)**	0.345	78.50	16:15:38.316

Weather / Track : Cloudy / Dry

Snetterton 300
Circuit Length = 2.9689 miles
Start: 16:08 Flag 16:19 End: 16:21

BMCRC - MRO Championships 2014 - Rnd 8 @ Snetterton 300

EDIasia Formula 400 inc Sub 64

RACE 1 - GRID

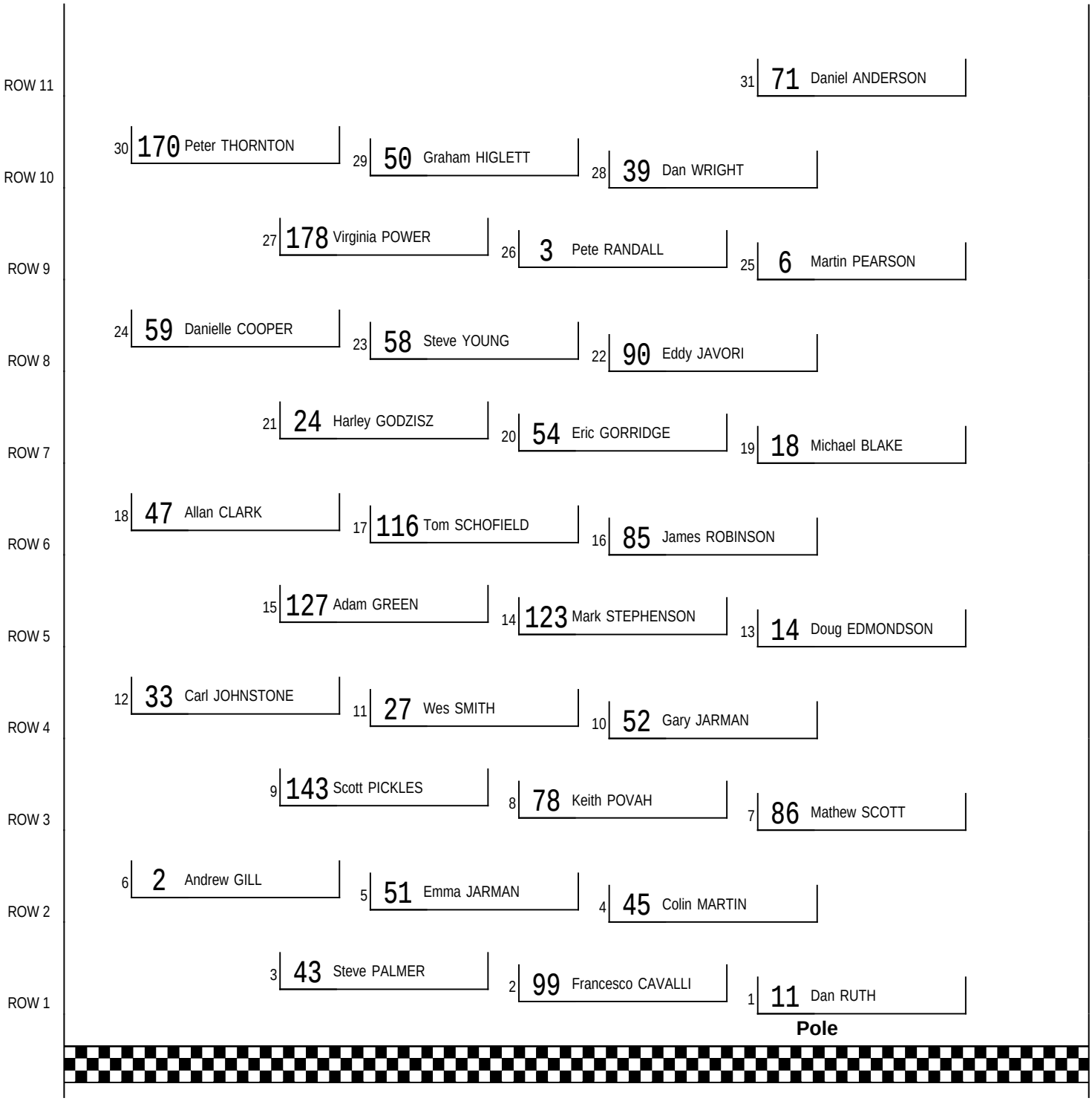

Snetterton 300
Circuit Length = 2.9689 miles

These results are provisional until the conclusion of any judicial and technical matters.

Clerk Of Course :		Timekeeper :

Results can be found at www.tsl-timing.com

Printed - 16:24 Saturday, 06 September 2014

TSL SPORTS TIMING
TIMING SOLUTIONS LTD

BMCRC - MRO Championships 2014 - Rnd 8 @ Snetterton 300

EDIasia Formula 400 inc Sub 64

RACE 1 - CLASSIFICATION

POS	NO	CL	PIC	NAME	ENTRY	LAPS	TIME	GAP	DIFF	MPH	BEST	ON
1	**11**		1	Dan RUTH	Kawasaki - Richard Ruth	**7**	14:45.390			84.50	**2:04.107**	7
2	**43**		2	Steve PALMER	Kawasaki -	**7**	14:45.599	**0.209**	0.209	84.48	**2:04.329**	7
3	**99**		3	Francesco CAVALLI	Honda - UWTSD Swansea	**7**	14:45.862	**0.472**	0.263	84.45	**2:04.166**	7
4	**45**		4	Colin MARTIN	Kawasaki - David Simon Tuning	**7**	15:05.112	**19.722**	19.250	82.66	**2:06.190**	3
5	**51**		5	Emma JARMAN	Kawasaki -	**7**	15:15.222	**29.832**	10.110	81.74	**2:08.759**	7
6	**116**		6	Tom SCHOFIELD	Kawasaki - L&S Interiors	**7**	15:15.407	**30.017**	0.185	81.73	**2:08.932**	3
7	**2**		7	Andrew GILL	Yamaha -	**7**	15:18.672	**33.282**	3.265	81.43	**2:09.728**	7
8	**86**		8	Mathew SCOTT	Kawasaki -	**7**	15:27.714	**42.324**	9.042	80.64	**2:10.401**	6
9	**143**		9	Scott PICKLES	Kawasaki -	**7**	15:31.131	**45.741**	3.417	80.35	**2:11.497**	4
10	**50**	S	1	Graham HIGLETT	Kawasaki - Face to Face Finance	**7**	15:46.513	**1:01.123**	15.382	79.04	**2:12.273**	5
11	**78**	S	2	Keith POVAH	Honda - www.78plate.com	**7**	15:46.585	**1:01.195**	0.072	79.03	**2:13.346**	7
12	**27**		10	Wes SMITH	Kawasaki -	**7**	15:54.516	**1:09.126**	7.931	78.38	**2:13.844**	4
13	**39**	S	3	Dan WRIGHT	Yamaha - Steve King	**7**	15:58.036	**1:12.646**	3.520	78.09	**2:14.043**	4
14	**170**	S	4	Peter THORNTON	Kawasaki - Cadmatic	**7**	15:59.986	**1:14.596**	1.950	77.93	**2:14.399**	7
15	**54**		11	Eric GORRIDGE	Kawasaki -	**7**	16:01.606	**1:16.216**	1.620	77.80	**2:14.908**	6
16	**127**	S	5	Adam GREEN	Kawasaki - RAFMSA	**7**	16:01.960	**1:16.570**	0.354	77.77	**2:14.286**	7
17	**123**	S	6	Mark STEPHENSON	Kawasaki -	**7**	16:03.869	**1:18.479**	1.909	77.62	**2:16.080**	7
18	**47**		12	Allan CLARK	Kawasaki - A.Clark Builders	**7**	16:04.198	**1:18.808**	0.329	77.59	**2:15.619**	7
19	**18**		13	Michael BLAKE	Kawasaki -	**7**	16:14.830	**1:29.440**	10.632	76.74	**2:16.532**	4
20	**33**	S	7	Carl JOHNSTONE	Yamaha - EDIasia/Predator Motorsport	**7**	16:26.979	**1:41.589**	12.149	75.80	**2:19.171**	2
21	**24**	S	8	Harley GODZISZ	Honda - Jon Boy Services	**7**	16:30.990	**1:45.600**	4.011	75.49	**2:19.337**	2
22	**58**		14	Steve YOUNG	Kawasaki - Cadmatic	**7**	16:53.398	**2:08.008**	22.408	73.82	**2:20.145**	7
23	**90**	S	9	Eddy JAVORI	Kawasaki -	**7**	17:08.578	**2:23.188**	15.180	72.73	**2:23.980**	2
24	**59**	S	10	Danielle COOPER	Kawasaki -	**6**	14:49.815	**1 Lap**	1 Lap	72.06	**2:23.153**	2
25	**178**	S	11	Virginia POWER	Kawasaki -	**6**	15:09.785	**1 Lap**	19.970	70.48	**2:26.913**	4
26	**3**		15	Pete RANDALL	Kawasaki -	**6**	15:34.653	**1 Lap**	24.868	68.61	**2:34.263**	4

NOT CLASSIFIED

DNF	**85**			James ROBINSON	Kawasaki - Clare Palastanga Ceramics	**3**	7:16.212	**4 Laps**	3 Laps	73.50	**2:21.150**	2
DNF	**52**			Gary JARMAN	Kawasaki -	**2**	4:35.013	**5 Laps**	1 Lap	77.72	**2:13.507**	2
DNF	**6**	S		Martin PEARSON	Honda - ASL Powerstream	**2**	5:28.299	**5 Laps**	53.286	65.11	**2:39.908**	2
DNF	**190**	S		Mark ELLERAY	Yamaha - Abbot Solutions	**2**	5:30.824	**5 Laps**	2.525	64.61	**2:40.491**	2

FASTEST LAP

	11		Dan RUTH	Kawasaki - Richard Ruth	**7**	2:04.107	86.11 mph	138.59 kph
	50	S	Graham HIGLETT	Kawasaki - Face to Face Finance	**5**	2:12.273	80.80 mph	130.04 kph

Weather / Track : Cloudy / Dry

These results are provisional until the conclusion of any judicial and technical matters.

Snetterton 300
Circuit Length = 2.9689 miles
Start: 09:48 Flag 10:03 End: 10:06

Clerk Of Course :		Timekeeper :

Results can be found at www.tsl-timing.com

Printed - 10:06 Sunday, 07 September 2014

TSL SPORTS TIMING
TIMING SOLUTIONS LTD

BMCRC - MRO Championships 2014 - Rnd 8 @ Snetterton 300

EDIasia Formula 400 inc Sub 64

RACE 1 - LAP CHART

LAP 1 @ 09:50:50.643

NO	BEHIND	LAP TIME
11		2:11.902
99	0.594	2:12.496
43	0.626	2:12.528
45	0.954	2:12.856
51	4.304	2:16.206
2	4.546	2:16.448
116	6.105	2:18.007
143	7.074	2:18.976
86	7.455	2:19.357
78	8.959	2:20.861
52	9.604	2:21.506
27	11.911	2:23.813
33	12.919	2:24.821
47	12.936	2:24.838
123	13.396	2:25.298
54	13.513	2:25.415
50	14.494	2:26.396
127	14.576	2:26.478
170	14.899	2:26.801
39	15.573	2:27.475
24	16.128	2:28.030
18	17.566	2:29.468
85	19.803	2:31.705
59	21.311	2:33.213
90	22.560	2:34.462
58	23.943	2:35.845
3	28.845	2:40.747
178	33.552	2:45.454
6	36.489	2:48.391
190	38.431	2:50.333

LAP 2 @ 09:52:57.350

NO	BEHIND	LAP TIME
43		2:06.081
11	0.097	2:06.804
99	0.239	2:06.352
45	0.470	2:06.223
51	9.648	2:12.051
116	9.824	2:10.426
2	10.450	2:12.611
86	12.417	2:11.669
143	12.445	2:12.078
78	16.135	2:13.883
52	16.404	2:13.507
27	21.218	2:16.014
50	22.399	2:14.612
170	23.740	2:15.548
123	23.763	2:17.074
47	24.635	2:18.406
54	25.081	2:18.275
33	25.383	2:19.171
127	26.017	2:18.148
39	26.068	2:17.202
24	28.758	2:19.337
18	29.030	2:18.171
85	34.246	2:21.150
59	37.757	2:23.153
90	39.833	2:23.980
58	44.384	2:27.148
3	56.977	2:34.839
178	58.305	2:31.460
6	1:09.690	2:39.908
190	1:12.215	2:40.491

LAP 3 @ 09:55:03.501

NO	BEHIND	LAP TIME
43		2:06.151
99	0.188	2:06.100
11	0.302	2:06.356
45	0.509	2:06.190
116	12.605	2:08.932
51	14.059	2:10.562
2	14.361	2:10.062
86	17.185	2:10.919
143	18.405	2:12.111
78	23.854	2:13.870
50	30.295	2:14.047
27	30.606	2:15.539
170	32.312	2:14.723
123	34.045	2:16.433
47	35.322	2:16.838
39	35.760	2:15.843
54	36.033	2:17.103
127	36.784	2:16.918
33	38.585	2:19.353
18	42.605	2:19.726
24	42.985	2:20.378
85	51.452	2:23.357
59	57.125	2:25.519
90	58.350	2:24.668
58	1:03.687	2:25.454
178	1:23.303	2:31.149
3	1:26.271	2:35.445

LAP 4 @ 09:57:08.965

NO	BEHIND	LAP TIME
11		2:05.162
43	0.943	2:06.407
99	1.076	2:06.352
45	6.712	2:11.667
116	16.926	2:09.785
51	17.385	2:08.790
2	18.792	2:09.895
86	23.971	2:12.250
143	24.438	2:11.497
78	33.082	2:14.692
50	38.529	2:13.698
27	38.986	2:13.844
170	42.765	2:15.917
39	44.339	2:14.043
123	44.988	2:16.407
47	45.753	2:15.895
54	45.799	2:15.230
127	46.662	2:15.342
33	52.755	2:19.634
18	53.673	2:16.532
24	57.123	2:19.602
59	1:17.443	2:25.782
90	1:19.769	2:26.883
58	1:20.584	2:22.361
178	1:44.752	2:26.913
3	1:55.070	2:34.263

LAP 5 @ 09:59:14.841

NO	BEHIND	LAP TIME
11		2:05.876
99	0.199	2:04.999
43	0.345	2:05.278
45	8.834	2:07.998
116	20.356	2:09.306
51	20.653	2:09.144
2	22.963	2:10.047
86	30.218	2:12.123
143	30.859	2:12.297
78	41.957	2:14.751
50	44.926	2:12.273
27	47.389	2:14.279
39	52.875	2:14.412
170	54.508	2:17.619
123	55.246	2:16.134
54	55.477	2:15.554
127	56.082	2:15.296
47	56.536	2:16.659
18	1:05.566	2:17.769
33	1:06.967	2:20.088
24	1:12.804	2:21.557
58	1:36.959	2:22.251
90	1:41.984	2:28.091
59	1:48.233	2:36.666

LAP 6 @ 10:01:20.011

NO	BEHIND	LAP TIME
43		2:04.825
11	0.013	2:05.183
99	0.426	2:05.397
178	1 Lap	2:27.052
45	12.095	2:08.431
3	1 Lap	2:34.650
116	24.799	2:09.613
51	25.193	2:09.710
2	27.674	2:09.881
86	35.449	2:10.401
143	37.335	2:11.646
78	51.969	2:15.182
50	52.154	2:12.398
27	57.466	2:15.247
39	1:02.334	2:14.629
170	1:04.317	2:14.979
54	1:05.215	2:14.908
127	1:06.404	2:15.492
123	1:06.519	2:16.443
47	1:07.309	2:15.943
18	1:17.001	2:16.605
33	1:22.092	2:20.295
24	1:28.721	2:21.087
58	1:51.983	2:20.194
90	2:02.883	2:26.069

LAP 7 @ 10:03:24.131

NO	BEHIND	LAP TIME
11		2:04.107
43	0.209	2:04.329
99	0.472	2:04.166
59	1 Lap	2:25.482
45	19.722	2:11.747
178	1 Lap	2:27.757
51	29.832	2:08.759
116	30.017	2:09.338
2	33.282	2:09.728
86	42.324	2:10.995
143	45.741	2:12.526
3	1 Lap	2:34.709
50	1:01.123	2:13.089
78	1:01.195	2:13.346
27	1:09.126	2:15.780
39	1:12.646	2:14.432
170	1:14.596	2:14.399
54	1:16.216	2:15.121
127	1:16.570	2:14.286
123	1:18.479	2:16.080
47	1:18.808	2:15.619
18	1:29.440	2:16.559
33	1:41.589	2:23.617
24	1:45.600	2:20.999
58	2:08.008	2:20.145
90	2:23.188	2:24.425

Weather / Track : Cloudy / Dry

Snetterton 300
Circuit Length = 2.9689 miles
Start: 09:48 Flag 10:03 End: 10:06

Results can be found at www.tsl-timing.com

Printed - 10:08 Sunday, 07 September 2014

BMCRC - MRO Championships 2014 - Rnd 8 @ Snetterton 300

EDIasia Formula 400 inc Sub 64

RACE 1 - LAP ANALYSIS

DIFF = Difference To Personal Best Lap

P1 11 Dan RUTH

LAP	LAP TIME		DIFF	MPH	TIME OF DAY
1 -	2:11.902		7.795	81.03	09:50:50.643
2 -	2:06.804		2.697	84.28	09:52:57.447
3 -	2:06.356		2.249	84.58	09:55:03.803
4 -	2:05.162	(2)	1.055	85.39	09:57:08.965
5 -	2:05.876		1.769	84.90	09:59:14.841
6 -	2:05.183	(3)	1.076	85.37	10:01:20.024
7 -	***2:04.107***	**(1)**		***86.11***	***10:03:24.131***

P2 43 Steve PALMER

LAP	LAP TIME		DIFF	MPH	TIME OF DAY
1 -	2:12.528		8.199	80.64	09:50:51.269
2 -	2:06.081		1.752	84.77	09:52:57.350
3 -	2:06.151		1.822	84.72	09:55:03.501
4 -	2:06.407		2.078	84.55	09:57:09.908
5 -	2:05.278	(3)	0.949	85.31	09:59:15.186
6 -	2:04.825	(2)	0.496	85.62	10:01:20.011
7 -	***2:04.329***	**(1)**		***85.96***	***10:03:24.340***

P3 99 Francesco CAVALLI

LAP	LAP TIME		DIFF	MPH	TIME OF DAY
1 -	2:12.496		8.330	80.66	09:50:51.237
2 -	2:06.352		2.186	84.58	09:52:57.589
3 -	2:06.100		1.934	84.75	09:55:03.689
4 -	2:06.352		2.186	84.58	09:57:10.041
5 -	2:04.999	(2)	0.833	85.50	09:59:15.040
6 -	2:05.397	(3)	1.231	85.23	10:01:20.437
7 -	***2:04.166***	**(1)**		***86.07***	***10:03:24.603***

P4 45 Colin MARTIN

LAP	LAP TIME		DIFF	MPH	TIME OF DAY
1 -	2:12.856		6.666	80.44	09:50:51.597
2 -	2:06.223	(2)	0.033	84.67	09:52:57.820
3 -	***2:06.190***	**(1)**		***84.69***	***09:55:04.010***
4 -	2:11.667		5.477	81.17	09:57:15.677
5 -	2:07.998	(3)	1.808	83.50	09:59:23.675
6 -	2:08.431		2.241	83.22	10:01:32.106
7 -	2:11.747		5.557	81.12	10:03:43.853

P5 51 Emma JARMAN

LAP	LAP TIME		DIFF	MPH	TIME OF DAY
1 -	2:16.206		7.447	78.46	09:50:54.947
2 -	2:12.051		3.292	80.93	09:53:06.998
3 -	2:10.562		1.803	81.86	09:55:17.560
4 -	2:08.790	(2)	0.031	82.98	09:57:26.350
5 -	2:09.144	(3)	0.385	82.76	09:59:35.494
6 -	2:09.710		0.951	82.39	10:01:45.204
7 -	***2:08.759***	**(1)**		***83.00***	***10:03:53.963***

P6 116 Tom SCHOFIELD

LAP	LAP TIME		DIFF	MPH	TIME OF DAY
1 -	2:18.007		9.075	77.44	09:50:56.748
2 -	2:10.426		1.494	81.94	09:53:07.174
3 -	***2:08.932***	**(1)**		***82.89***	***09:55:16.106***
4 -	2:09.785		0.853	82.35	09:57:25.891
5 -	2:09.306	(2)	0.374	82.65	09:59:35.197
6 -	2:09.613		0.681	82.46	10:01:44.810
7 -	2:09.338	(3)	0.406	82.63	10:03:54.148

DIFF = Difference To Personal Best Lap

P7 2 Andrew GILL

LAP	LAP TIME		DIFF	MPH	TIME OF DAY
1 -	2:16.448		6.720	78.33	09:50:55.189
2 -	2:12.611		2.883	80.59	09:53:07.800
3 -	2:10.062		0.334	82.17	09:55:17.862
4 -	2:09.895	(3)	0.167	82.28	09:57:27.757
5 -	2:10.047		0.319	82.18	09:59:37.804
6 -	2:09.881	(2)	0.153	82.29	10:01:47.685
7 -	***2:09.728***	**(1)**		***82.38***	***10:03:57.413***

P8 86 Mathew SCOTT

LAP	LAP TIME		DIFF	MPH	TIME OF DAY
1 -	2:19.357		8.956	76.69	09:50:58.098
2 -	2:11.669		1.268	81.17	09:53:09.767
3 -	2:10.919	(2)	0.518	81.63	09:55:20.686
4 -	2:12.250		1.849	80.81	09:57:32.936
5 -	2:12.123		1.722	80.89	09:59:45.059
6 -	***2:10.401***	**(1)**		***81.96***	***10:01:55.460***
7 -	2:10.995	(3)	0.594	81.59	10:04:06.455

P9 143 Scott PICKLES

LAP	LAP TIME		DIFF	MPH	TIME OF DAY
1 -	2:18.976		7.479	76.90	09:50:57.717
2 -	2:12.078	(3)	0.581	80.92	09:53:09.795
3 -	2:12.111		0.614	80.90	09:55:21.906
4 -	***2:11.497***	**(1)**		***81.28***	***09:57:33.403***
5 -	2:12.297		0.800	80.78	09:59:45.700
6 -	2:11.646	(2)	0.149	81.18	10:01:57.346
7 -	2:12.526		1.029	80.64	10:04:09.872

P10 50 Graham HIGLETT

LAP	LAP TIME		DIFF	MPH	TIME OF DAY
1 -	2:26.396		14.123	73.00	09:51:05.137
2 -	2:14.612		2.339	79.39	09:53:19.749
3 -	2:14.047		1.774	79.73	09:55:33.796
4 -	2:13.698		1.425	79.94	09:57:47.494
5 -	***2:12.273***	**(1)**		***80.80***	***09:59:59.767***
6 -	2:12.398	(2)	0.125	80.72	10:02:12.165
7 -	2:13.089	(3)	0.816	80.30	10:04:25.254

P11 78 Keith POVAH

LAP	LAP TIME		DIFF	MPH	TIME OF DAY
1 -	2:20.861		7.515	75.87	09:50:59.602
2 -	2:13.883	(3)	0.537	79.83	09:53:13.485
3 -	2:13.870	(2)	0.524	79.83	09:55:27.355
4 -	2:14.692		1.346	79.35	09:57:42.047
5 -	2:14.751		1.405	79.31	09:59:56.798
6 -	2:15.182		1.836	79.06	10:02:11.980
7 -	***2:13.346***	**(1)**		***80.15***	***10:04:25.326***

P12 27 Wes SMITH

LAP	LAP TIME		DIFF	MPH	TIME OF DAY
1 -	2:23.813		9.969	74.31	09:51:02.554
2 -	2:16.014		2.170	78.58	09:53:18.568
3 -	2:15.539		1.695	78.85	09:55:34.107
4 -	***2:13.844***	**(1)**		***79.85***	***09:57:47.951***
5 -	2:14.279	(2)	0.435	79.59	10:00:02.230
6 -	2:15.247	(3)	1.403	79.02	10:02:17.477

Weather / Track : Cloudy / Dry

Snetterton 300
Circuit Length = 2.9689 miles
Start: 09:48 Flag 10:03 End: 10:06

BMCRC - MRO Championships 2014 - Rnd 8 @ Snetterton 300

EDIasia Formula 400 inc Sub 64

RACE 1 - LAP ANALYSIS

DIFF = Difference To Personal Best Lap

7 -	2:15.780	1.936	78.71	10:04:33.257

P13 39 Dan WRIGHT

LAP	LAP TIME	DIFF	MPH	TIME OF DAY
1 -	2:27.475	13.432	72.47	09:51:06.216
2 -	2:17.202	3.159	77.90	09:53:23.418
3 -	2:15.843	1.800	78.67	09:55:39.261
4 -	***2:14.043*** **(1)**		***79.73***	***09:57:53.304***
5 -	2:14.412 **(2)**	0.369	79.51	10:00:07.716
6 -	2:14.629	0.586	79.38	10:02:22.345
7 -	2:14.432 **(3)**	0.389	79.50	10:04:36.777

P14 170 Peter THORNTON

LAP	LAP TIME	DIFF	MPH	TIME OF DAY
1 -	2:26.801	12.402	72.80	09:51:05.542
2 -	2:15.548	1.149	78.85	09:53:21.090
3 -	2:14.723 **(2)**	0.324	79.33	09:55:35.813
4 -	2:15.917	1.518	78.63	09:57:51.730
5 -	2:17.619	3.220	77.66	10:00:09.349
6 -	2:14.979 **(3)**	0.580	79.18	10:02:24.328
7 -	***2:14.399*** **(1)**		***79.52***	***10:04:38.727***

P15 54 Eric GORRIDGE

LAP	LAP TIME	DIFF	MPH	TIME OF DAY
1 -	2:25.415	10.507	73.50	09:51:04.156
2 -	2:18.275	3.367	77.29	09:53:22.431
3 -	2:17.103	2.195	77.95	09:55:39.534
4 -	2:15.230 **(3)**	0.322	79.03	09:57:54.764
5 -	2:15.554	0.646	78.84	10:00:10.318
6 -	***2:14.908*** **(1)**		***79.22***	***10:02:25.226***
7 -	2:15.121 **(2)**	0.213	79.10	10:04:40.347

P16 127 Adam GREEN

LAP	LAP TIME	DIFF	MPH	TIME OF DAY
1 -	2:26.478	12.192	72.96	09:51:05.219
2 -	2:18.148	3.862	77.36	09:53:23.367
3 -	2:16.918	2.632	78.06	09:55:40.285
4 -	2:15.342 **(3)**	1.056	78.97	09:57:55.627
5 -	2:15.296 **(2)**	1.010	78.99	10:00:10.923
6 -	2:15.492	1.206	78.88	10:02:26.415
7 -	***2:14.286*** **(1)**		***79.59***	***10:04:40.701***

P17 123 Mark STEPHENSON

LAP	LAP TIME	DIFF	MPH	TIME OF DAY
1 -	2:25.298	9.218	73.55	09:51:04.039
2 -	2:17.074	0.994	77.97	09:53:21.113
3 -	2:16.433	0.353	78.33	09:55:37.546
4 -	2:16.407 **(3)**	0.327	78.35	09:57:53.953
5 -	2:16.134 **(2)**	0.054	78.51	10:00:10.087
6 -	2:16.443	0.363	78.33	10:02:26.530
7 -	***2:16.080*** **(1)**		***78.54***	***10:04:42.610***

P18 47 Allan CLARK

LAP	LAP TIME	DIFF	MPH	TIME OF DAY
1 -	2:24.838	9.219	73.79	09:51:03.579
2 -	2:18.406	2.787	77.22	09:53:21.985
3 -	2:16.838	1.219	78.10	09:55:38.823
4 -	2:15.895 **(2)**	0.276	78.64	09:57:54.718
5 -	2:16.659	1.040	78.20	10:00:11.377

DIFF = Difference To Personal Best Lap

6 -	2:15.943 **(3)**	0.324	78.62	10:02:27.320
7 -	***2:15.619*** **(1)**		***78.80***	***10:04:42.939***

P19 18 Michael BLAKE

LAP	LAP TIME	DIFF	MPH	TIME OF DAY
1 -	2:29.468	12.936	71.50	09:51:08.209
2 -	2:18.171	1.639	77.35	09:53:26.380
3 -	2:19.726	3.194	76.49	09:55:46.106
4 -	***2:16.532*** **(1)**		***78.28***	***09:58:02.638***
5 -	2:17.769	1.237	77.57	10:00:20.407
6 -	2:16.605 **(3)**	0.073	78.24	10:02:37.012
7 -	2:16.559 **(2)**	0.027	78.26	10:04:53.571

P20 33 Carl JOHNSTONE

LAP	LAP TIME	DIFF	MPH	TIME OF DAY
1 -	2:24.821	5.650	73.80	09:51:03.562
2 -	***2:19.171*** **(1)**		***76.79***	***09:53:22.733***
3 -	2:19.353 **(2)**	0.182	76.69	09:55:42.086
4 -	2:19.634 **(3)**	0.463	76.54	09:58:01.720
5 -	2:20.088	0.917	76.29	10:00:21.808
6 -	2:20.295	1.124	76.18	10:02:42.103
7 -	2:23.617	4.446	74.42	10:05:05.720

P21 24 Harley GODZISZ

LAP	LAP TIME	DIFF	MPH	TIME OF DAY
1 -	2:28.030	8.693	72.20	09:51:06.771
2 -	***2:19.337*** **(1)**		***76.70***	***09:53:26.108***
3 -	2:20.378 **(3)**	1.041	76.13	09:55:46.486
4 -	2:19.602 **(2)**	0.265	76.56	09:58:06.088
5 -	2:21.557	2.220	75.50	10:00:27.645
6 -	2:21.087	1.750	75.75	10:02:48.732
7 -	2:20.999	1.662	75.80	10:05:09.731

P22 58 Steve YOUNG

LAP	LAP TIME	DIFF	MPH	TIME OF DAY
1 -	2:35.845	15.700	68.58	09:51:14.586
2 -	2:27.148	7.003	72.63	09:53:41.734
3 -	2:25.454	5.309	73.48	09:56:07.188
4 -	2:22.361	2.216	75.07	09:58:29.549
5 -	2:22.251 **(3)**	2.106	75.13	10:00:51.800
6 -	2:20.194 **(2)**	0.049	76.23	10:03:11.994
7 -	***2:20.145*** **(1)**		***76.26***	***10:05:32.139***

P23 90 Eddy JAVORI

LAP	LAP TIME	DIFF	MPH	TIME OF DAY
1 -	2:34.462	10.482	69.19	09:51:13.203
2 -	***2:23.980*** **(1)**		***74.23***	***09:53:37.183***
3 -	2:24.668 **(3)**	0.688	73.88	09:56:01.851
4 -	2:26.883	2.903	72.76	09:58:28.734
5 -	2:28.091	4.111	72.17	10:00:56.825
6 -	2:26.069	2.089	73.17	10:03:22.894
7 -	2:24.425 **(2)**	0.445	74.00	10:05:47.319

P24 59 Danielle COOPER

LAP	LAP TIME	DIFF	MPH	TIME OF DAY
1 -	2:33.213	10.060	69.75	09:51:11.954
2 -	***2:23.153*** **(1)**		***74.66***	***09:53:35.107***
3 -	2:25.519 **(3)**	2.366	73.44	09:56:00.626
4 -	2:25.782	2.629	73.31	09:58:26.408

Weather / Track : Cloudy / Dry

Snetterton 300
Circuit Length = 2.9689 miles
Start: 09:48 Flag 10:03 End: 10:06

BMCRC - MRO Championships 2014 - Rnd 8 @ Snetterton 300

EDIasia Formula 400 inc Sub 64

RACE 1 - LAP ANALYSIS

DIFF = Difference To Personal Best Lap

5 -	2:36.666	13.513	68.22	10:01:03.074
6 -	2:25.482 **(2)**	2.329	73.46	10:03:28.556

P25 178 Virginia POWER

LAP	LAP TIME	DIFF	MPH	TIME OF DAY
1 -	2:45.454	18.541	64.59	09:51:24.195
2 -	2:31.460	4.547	70.56	09:53:55.655
3 -	2:31.149	4.236	70.71	09:56:26.804
4 -	***2:26.913*** **(1)**		***72.75***	***09:58:53.717***
5 -	2:27.052 **(2)**	0.139	72.68	10:01:20.769
6 -	2:27.757 **(3)**	0.844	72.33	10:03:48.526

P26 3 Pete RANDALL

LAP	LAP TIME	DIFF	MPH	TIME OF DAY
1 -	2:40.747	6.484	66.49	09:51:19.488
2 -	2:34.839	0.576	69.02	09:53:54.327
3 -	2:35.445	1.182	68.75	09:56:29.772
4 -	***2:34.263*** **(1)**		***69.28***	***09:59:04.035***
5 -	2:34.650 **(2)**	0.387	69.11	10:01:38.685
6 -	2:34.709 **(3)**	0.446	69.08	10:04:13.394

P27 85 James ROBINSON

LAP	LAP TIME	DIFF	MPH	TIME OF DAY
1 -	2:31.705 **(3)**	10.555	70.45	09:51:10.446
2 -	***2:21.150*** **(1)**		***75.72***	***09:53:31.596***
3 -	2:23.357 **(2)**	2.207	74.55	09:55:54.953

P28 52 Gary JARMAN

LAP	LAP TIME	DIFF	MPH	TIME OF DAY
1 -	2:21.506 **(2)**	7.999	75.53	09:51:00.247
2 -	***2:13.507*** **(1)**		***80.05***	***09:53:13.754***

P29 6 Martin PEARSON

LAP	LAP TIME	DIFF	MPH	TIME OF DAY
1 -	2:48.391 **(2)**	8.483	63.47	09:51:27.132
2 -	***2:39.908*** **(1)**		***66.83***	***09:54:07.040***

P30 190 Mark ELLERAY

LAP	LAP TIME	DIFF	MPH	TIME OF DAY
1 -	2:50.333 **(2)**	9.842	62.74	09:51:29.074
2 -	***2:40.491*** **(1)**		***66.59***	***09:54:09.565***

Weather / Track : Cloudy / Dry

Snetterton 300
Circuit Length = 2.9689 miles
Start: 09:48 Flag 10:03 End: 10:06

BMCRC - MRO Championships 2014 - Rnd 8 @ Snetterton 300

EDIasia Formula 400 inc Sub 64

RACE 11 - GRID



Snetterton 300
Circuit Length = 2.9689 miles

These results are provisional until the conclusion of any judicial and technical matters.

Clerk Of Course :		Timekeeper :

Results can be found at www.tsl-timing.com

Printed - 10:09 Sunday, 07 September 2014

BMCRC - MRO Championships 2014 - Rnd 8 @ Snetterton 300

EDIasia Formula 400 inc Sub 64

RACE 11 - CLASSIFICATION

POS	NO	CL	PIC	NAME	ENTRY	LAPS	TIME	GAP	DIFF	MPH	BEST	ON
1	**99**		1	Francesco CAVALLI	Honda - UWTSD Swansea	**7**	14:40.990			84.92	**2:04.375**	7
2	**11**		2	Dan RUTH	Kawasaki - Richard Ruth	**7**	14:41.534	**0.544**	0.544	84.87	**2:04.181**	7
3	**43**		3	Steve PALMER	Kawasaki -	**7**	14:56.210	**15.220**	14.676	83.48	**2:06.300**	5
4	**45**		4	Colin MARTIN	Kawasaki - David Simon Tuning	**7**	14:56.283	**15.293**	0.073	83.47	**2:06.612**	4
5	**116**		5	Tom SCHOFIELD	Kawasaki - L&S Interiors	**7**	15:01.664	**20.674**	5.381	82.97	**2:06.929**	3
6	**51**		6	Emma JARMAN	Kawasaki -	**7**	15:15.738	**34.748**	14.074	81.70	**2:08.933**	7
7	**86**		7	Mathew SCOTT	Kawasaki -	**7**	15:16.796	**35.806**	1.058	81.60	**2:09.371**	6
8	**2** *		8	Andrew GILL	Yamaha -	**7**	15:25.005	**44.015**	8.209	80.88	**2:08.874**	6
9	**78**	S	1	Keith POVAH	Honda - www.78plate.com	**7**	15:32.135	**51.145**	7.130	80.26	**2:11.012**	5
10	**50**	S	2	Graham HIGLETT	Kawasaki - Face to Face Finance	**7**	15:32.188	**51.198**	0.053	80.25	**2:11.289**	5
11	**143**		9	Scott PICKLES	Kawasaki -	**7**	15:36.442	**55.452**	4.254	79.89	**2:10.792**	3
12	**27**		10	Wes SMITH	Kawasaki -	**7**	15:50.053	**1:09.063**	13.611	78.74	**2:13.505**	7
13	**127**	S	3	Adam GREEN	Kawasaki - RAFMSA	**7**	15:53.048	**1:12.058**	2.995	78.50	**2:13.880**	5
14	**54**		11	Eric GORRIDGE	Kawasaki -	**7**	15:54.256	**1:13.266**	1.208	78.40	**2:13.431**	7
15	**170**	S	4	Peter THORNTON	Kawasaki - Cadmatic	**7**	16:00.206	**1:19.216**	5.950	77.91	**2:15.377**	2
16	**33**	S	5	Carl JOHNSTONE	Yamaha - EDIasia/Predator Motorsport	**7**	16:07.219	**1:26.229**	7.013	77.35	**2:14.565**	5
17	**123**	S	6	Mark STEPHENSON	Kawasaki -	**7**	16:13.065	**1:32.075**	5.846	76.88	**2:15.455**	4
18	**47**		12	Allan CLARK	Kawasaki - A.Clark Builders	**7**	16:19.838	**1:38.848**	6.773	76.35	**2:17.029**	7
19	**18**		13	Michael BLAKE	Kawasaki -	**7**	16:21.160	**1:40.170**	1.322	76.25	**2:17.692**	4
20	**52**		14	Gary JARMAN	Kawasaki -	**7**	16:21.371	**1:40.381**	0.211	76.23	**2:17.220**	6
21	**24**	S	7	Harley GODZISZ	Honda - Jon Boy Services	**7**	16:27.790	**1:46.800**	6.419	75.74	**2:19.097**	6
22	**58**		15	Steve YOUNG	Kawasaki - Cadmatic	**7**	16:44.263	**2:03.273**	16.473	74.49	**2:21.286**	3
23	**59**	S	8	Danielle COOPER	Kawasaki -	**7**	16:59.138	**2:18.148**	14.875	73.41	**2:23.444**	3
24	**3**		16	Pete RANDALL	Kawasaki -	**6**	15:19.181	**1 Lap**	1 Lap	69.76	**2:30.676**	6

NOT CLASSIFIED

DNF	**178**	S		Virginia POWER	Kawasaki -	**3**	7:41.814	**4 Laps**	3 Laps	69.43	**2:31.018**	3
DNF	**39**	S		Dan WRIGHT	Yamaha - Steve King	**2**	4:43.147	**5 Laps**	1 Lap	75.49	**2:17.756**	2
DNF	**6**	S		Martin PEARSON	Honda - ASL Powerstream	**1**	2:44.210	**6 Laps**	1 Lap	65.08	**2:44.210**	1

FASTEST LAP

11		Dan RUTH	Kawasaki - Richard Ruth	**7**	2:04.181	86.06 mph	138.51 kph
78	S	Keith POVAH	Honda - www.78plate.com	**5**	2:11.012	81.58 mph	131.29 kph

No. 2 - 10 second jump start penalty

Weather / Track : Cloudy / Dry

These results are provisional until the conclusion of any judicial and technical matters.

Snetterton 300
Circuit Length = 2.9689 miles
Start: 14:25 Flag 14:39 End: 14:42

Clerk Of Course :		Timekeeper :

Results can be found at www.tsl-timing.com

Printed - 14:47 Sunday, 07 September 2014

TSL SPORTS TIMING
TIMING SOLUTIONS LTD

BMCRC - MRO Championships 2014 - Rnd 8 @ Snetterton 300

EDIasia Formula 400 inc Sub 64

RACE 11 - LAP CHART

LAP 1 @ 14:27:31.472

NO	BEHIND	LAP TIME
99		2:11.540
11	0.158	2:11.698
45	0.795	2:12.335
43	2.261	2:13.801
116	2.615	2:14.155
51	4.550	2:16.090
2	4.912	2:16.452
143	5.940	2:17.480
86	6.307	2:17.847
50	8.845	2:20.385
78	9.372	2:20.912
27	10.153	2:21.693
170	10.983	2:22.523
127	13.153	2:24.693
39	13.851	2:25.391
54	14.079	2:25.619
123	14.948	2:26.488
24	15.055	2:26.595
52	15.466	2:27.006
33	16.307	2:27.847
18	16.677	2:28.217
47	16.714	2:28.254
58	19.258	2:30.798
59	21.407	2:32.947
3	26.880	2:38.420
178	26.952	2:38.492
6	32.670	2:44.210

LAP 2 @ 14:29:36.893

NO	BEHIND	LAP TIME
99		2:05.421
11	0.582	2:05.845
45	2.376	2:07.002
43	4.317	2:07.477
116	4.819	2:07.625
51	9.011	2:09.882
2	10.559	2:11.068
86	11.146	2:10.260
143	11.989	2:11.470
50	15.105	2:11.681
78	15.938	2:11.987
27	19.857	2:15.125
170	20.939	2:15.377
127	23.643	2:15.911
54	24.982	2:16.324
39	26.186	2:17.756
123	28.796	2:19.269
24	29.128	2:19.494
52	29.858	2:19.813
33	30.006	2:19.120
18	30.658	2:19.402
47	31.132	2:19.839
58	36.030	2:22.193
59	39.552	2:23.566
3	52.505	2:31.046
178	53.835	2:32.304

LAP 3 @ 14:31:42.087

NO	BEHIND	LAP TIME
99		2:05.194
11	0.564	2:05.176
45	4.050	2:06.868
43	6.315	2:07.192
116	6.554	2:06.929
51	14.320	2:10.503
2	15.644	2:10.279
86	16.223	2:10.271
143	17.587	2:10.792
50	21.896	2:11.985
78	22.421	2:11.677
27	29.488	2:14.825
170	32.001	2:16.256
127	32.994	2:14.545
54	34.685	2:14.897
123	39.831	2:16.229
33	42.421	2:17.609
24	43.123	2:19.189
18	43.833	2:18.369
47	44.882	2:18.944
52	44.966	2:20.302
58	52.122	2:21.286
59	57.802	2:23.444
3	1:19.176	2:31.865
178	1:19.659	2:31.018

LAP 4 @ 14:33:46.609

NO	BEHIND	LAP TIME
99		2:04.522
11	0.964	2:04.922
45	6.140	2:06.612
43	8.420	2:06.627
116	9.356	2:07.324
51	20.712	2:10.914
2	20.868	2:09.746
86	21.571	2:09.870
143	26.049	2:12.984
50	28.894	2:11.520
78	29.520	2:11.621
27	40.175	2:15.209
127	42.774	2:14.302
170	43.019	2:15.540
54	44.408	2:14.245
123	50.764	2:15.455
33	53.244	2:15.345
18	57.003	2:17.692
24	58.442	2:19.841
52	59.132	2:18.688
47	59.696	2:19.336
58	1:09.508	2:21.908
59	1:17.234	2:23.954
3	1:45.740	2:31.086

LAP 5 @ 14:35:51.523

NO	BEHIND	LAP TIME
99		2:04.914
11	0.692	2:04.642
45	9.226	2:08.000
43	9.806	2:06.300
116	12.860	2:08.418
2	25.188	2:09.234
51	26.193	2:10.395
86	26.346	2:09.689
143	35.124	2:13.989
50	35.269	2:11.289
78	35.618	2:11.012
27	50.567	2:15.306
127	51.740	2:13.880
54	54.719	2:15.225
170	55.342	2:17.237
123	1:01.965	2:16.115
33	1:02.895	2:14.565
18	1:10.860	2:18.771
52	1:13.224	2:19.006
47	1:13.789	2:19.007
24	1:14.363	2:20.835
58	1:27.202	2:22.608
59	1:36.884	2:24.564

LAP 6 @ 14:37:56.547

NO	BEHIND	LAP TIME
99		2:05.024
11	0.738	2:05.070
3	1 Lap	2:36.088
43	12.231	2:07.449
45	12.576	2:08.374
116	16.310	2:08.474
2	29.038	2:08.874
51	30.190	2:09.021
86	30.693	2:09.371
50	42.922	2:12.677
78	43.119	2:12.525
143	44.736	2:14.636
27	59.933	2:14.390
127	1:01.824	2:15.108
54	1:04.210	2:14.515
170	1:06.541	2:16.223
33	1:12.999	2:15.128
123	1:14.495	2:17.554
52	1:25.420	2:17.220
47	1:26.194	2:17.429
18	1:26.805	2:20.969
24	1:28.436	2:19.097
58	1:44.956	2:22.778
59	1:56.384	2:24.524

LAP 7 @ 14:40:00.922

NO	BEHIND	LAP TIME
99		2:04.375
11	0.544	2:04.181
43	15.220	2:07.364
45	15.293	2:07.092
116	20.674	2:08.739
2	34.015	2:09.352
51	34.748	2:08.933
86	35.806	2:09.488
3	1 Lap	2:30.676
78	51.145	2:12.401
50	51.198	2:12.651
143	55.452	2:15.091
27	1:09.063	2:13.505
127	1:12.058	2:14.609
54	1:13.266	2:13.431
170	1:19.216	2:17.050
33	1:26.229	2:17.605
123	1:32.075	2:21.955
47	1:38.848	2:17.029
18	1:40.170	2:17.740
52	1:40.381	2:19.336
24	1:46.800	2:22.739
58	2:03.273	2:22.692
59	2:18.148	2:26.139

Weather / Track : Cloudy / Dry

Snetterton 300
Circuit Length = 2.9689 miles
Start: 14:25 Flag 14:39 End: 14:42

Results can be found at www.tsl-timing.com

Printed - 14:48 Sunday, 07 September 2014

BMCRC - MRO Championships 2014 - Rnd 8 @ Snetterton 300

EDIasia Formula 400 inc Sub 64

RACE 11 - LAP ANALYSIS

DIFF = Difference To Personal Best Lap

P1 99 Francesco CAVALLI

LAP	LAP TIME		DIFF	MPH	TIME OF DAY
1 -	2:11.540		7.165	81.25	14:27:31.472
2 -	2:05.421		1.046	85.21	14:29:36.893
3 -	2:05.194		0.819	85.37	14:31:42.087
4 -	2:04.522	(2)	0.147	85.83	14:33:46.609
5 -	2:04.914	(3)	0.539	85.56	14:35:51.523
6 -	2:05.024		0.649	85.48	14:37:56.547
7 -	***2:04.375***	**(1)**		***85.93***	***14:40:00.922***

P2 11 Dan RUTH

LAP	LAP TIME		DIFF	MPH	TIME OF DAY
1 -	2:11.698		7.517	81.15	14:27:31.630
2 -	2:05.845		1.664	84.93	14:29:37.475
3 -	2:05.176		0.995	85.38	14:31:42.651
4 -	2:04.922	(3)	0.741	85.55	14:33:47.573
5 -	2:04.642	(2)	0.461	85.75	14:35:52.215
6 -	2:05.070		0.889	85.45	14:37:57.285
7 -	***2:04.181***	**(1)**		***86.06***	***14:40:01.466***

P3 43 Steve PALMER

LAP	LAP TIME		DIFF	MPH	TIME OF DAY
1 -	2:13.801		7.501	79.88	14:27:33.733
2 -	2:07.477		1.177	83.84	14:29:41.210
3 -	2:07.192	(3)	0.892	84.03	14:31:48.402
4 -	2:06.627	(2)	0.327	84.40	14:33:55.029
5 -	***2:06.300***	**(1)**		***84.62***	***14:36:01.329***
6 -	2:07.449		1.149	83.86	14:38:08.778
7 -	2:07.364		1.064	83.91	14:40:16.142

P4 45 Colin MARTIN

LAP	LAP TIME		DIFF	MPH	TIME OF DAY
1 -	2:12.335		5.723	80.76	14:27:32.267
2 -	2:07.002	(3)	0.390	84.15	14:29:39.269
3 -	2:06.868	(2)	0.256	84.24	14:31:46.137
4 -	***2:06.612***	**(1)**		***84.41***	***14:33:52.749***
5 -	2:08.000		1.388	83.50	14:36:00.749
6 -	2:08.374		1.762	83.25	14:38:09.123
7 -	2:07.092		0.480	84.09	14:40:16.215

P5 116 Tom SCHOFIELD

LAP	LAP TIME		DIFF	MPH	TIME OF DAY
1 -	2:14.155		7.226	79.66	14:27:34.087
2 -	2:07.625	(3)	0.696	83.74	14:29:41.712
3 -	***2:06.929***	**(1)**		***84.20***	***14:31:48.641***
4 -	2:07.324	(2)	0.395	83.94	14:33:55.965
5 -	2:08.418		1.489	83.22	14:36:04.383
6 -	2:08.474		1.545	83.19	14:38:12.857
7 -	2:08.739		1.810	83.02	14:40:21.596

P6 51 Emma JARMAN

LAP	LAP TIME		DIFF	MPH	TIME OF DAY
1 -	2:16.090		7.157	78.53	14:27:36.022
2 -	2:09.882	(3)	0.949	82.29	14:29:45.904
3 -	2:10.503		1.570	81.89	14:31:56.407
4 -	2:10.914		1.981	81.64	14:34:07.321
5 -	2:10.395		1.462	81.96	14:36:17.716
6 -	2:09.021	(2)	0.088	82.83	14:38:26.737
7 -	***2:08.933***	**(1)**		***82.89***	***14:40:35.670***

DIFF = Difference To Personal Best Lap

P7 86 Mathew SCOTT

LAP	LAP TIME		DIFF	MPH	TIME OF DAY
1 -	2:17.847		8.476	77.53	14:27:37.779
2 -	2:10.260		0.889	82.05	14:29:48.039
3 -	2:10.271		0.900	82.04	14:31:58.310
4 -	2:09.870		0.499	82.29	14:34:08.180
5 -	2:09.689	(3)	0.318	82.41	14:36:17.869
6 -	***2:09.371***	**(1)**		***82.61***	***14:38:27.240***
7 -	2:09.488	(2)	0.117	82.54	14:40:36.728

P8 2 Andrew GILL

LAP	LAP TIME		DIFF	MPH	TIME OF DAY
1 -	2:16.452		7.578	78.32	14:27:36.384
2 -	2:11.068		2.194	81.54	14:29:47.452
3 -	2:10.279		1.405	82.03	14:31:57.731
4 -	2:09.746		0.872	82.37	14:34:07.477
5 -	2:09.234	(2)	0.360	82.70	14:36:16.711
6 -	***2:08.874***	**(1)**		***82.93***	***14:38:25.585***
7 -	2:09.352	(3)	0.478	82.62	14:40:34.937

P9 78 Keith POVAH

LAP	LAP TIME		DIFF	MPH	TIME OF DAY
1 -	2:20.912		9.900	75.84	14:27:40.844
2 -	2:11.987		0.975	80.97	14:29:52.831
3 -	2:11.677	(3)	0.665	81.16	14:32:04.508
4 -	2:11.621	(2)	0.609	81.20	14:34:16.129
5 -	***2:11.012***	**(1)**		***81.58***	***14:36:27.141***
6 -	2:12.525		1.513	80.64	14:38:39.666
7 -	2:12.401		1.389	80.72	14:40:52.067

P10 50 Graham HIGLETT

LAP	LAP TIME		DIFF	MPH	TIME OF DAY
1 -	2:20.385		9.096	76.13	14:27:40.317
2 -	2:11.681	(3)	0.392	81.16	14:29:51.998
3 -	2:11.985		0.696	80.97	14:32:03.983
4 -	2:11.520	(2)	0.231	81.26	14:34:15.503
5 -	***2:11.289***	**(1)**		***81.40***	***14:36:26.792***
6 -	2:12.677		1.388	80.55	14:38:39.469
7 -	2:12.651		1.362	80.57	14:40:52.120

P11 143 Scott PICKLES

LAP	LAP TIME		DIFF	MPH	TIME OF DAY
1 -	2:17.480		6.688	77.74	14:27:37.412
2 -	2:11.470	(2)	0.678	81.29	14:29:48.882
3 -	***2:10.792***	**(1)**		***81.71***	***14:31:59.674***
4 -	2:12.984	(3)	2.192	80.37	14:34:12.658
5 -	2:13.989		3.197	79.76	14:36:26.647
6 -	2:14.636		3.844	79.38	14:38:41.283
7 -	2:15.091		4.299	79.11	14:40:56.374

P12 27 Wes SMITH

LAP	LAP TIME		DIFF	MPH	TIME OF DAY
1 -	2:21.693		8.188	75.43	14:27:41.625
2 -	2:15.125		1.620	79.09	14:29:56.750
3 -	2:14.825	(3)	1.320	79.27	14:32:11.575
4 -	2:15.209		1.704	79.04	14:34:26.784
5 -	2:15.306		1.801	78.99	14:36:42.090
6 -	2:14.390	(2)	0.885	79.53	14:38:56.480

Weather / Track : Cloudy / Dry

Snetterton 300
Circuit Length = 2.9689 miles
Start: 14:25 Flag 14:39 End: 14:42

BMCRC - MRO Championships 2014 - Rnd 8 @ Snetterton 300

EDIasia Formula 400 inc Sub 64

RACE 11 - LAP ANALYSIS

DIFF = Difference To Personal Best Lap

7 -	***2:13.505*** **(1)**		***80.05***	***14:41:09.985***

P13 127 Adam GREEN

LAP	LAP TIME		DIFF	MPH	TIME OF DAY
1 -	2:24.693		10.813	73.86	14:27:44.625
2 -	2:15.911		2.031	78.64	14:30:00.536
3 -	2:14.545	**(3)**	0.665	79.43	14:32:15.081
4 -	2:14.302	**(2)**	0.422	79.58	14:34:29.383
5 -	***2:13.880***	**(1)**		***79.83***	***14:36:43.263***
6 -	2:15.108		1.228	79.10	14:38:58.371
7 -	2:14.609		0.729	79.40	14:41:12.980

P14 54 Eric GORRIDGE

LAP	LAP TIME		DIFF	MPH	TIME OF DAY
1 -	2:25.619		12.188	73.39	14:27:45.551
2 -	2:16.324		2.893	78.40	14:30:01.875
3 -	2:14.897		1.466	79.23	14:32:16.772
4 -	2:14.245	**(2)**	0.814	79.61	14:34:31.017
5 -	2:15.225		1.794	79.03	14:36:46.242
6 -	2:14.515	**(3)**	1.084	79.45	14:39:00.757
7 -	***2:13.431***	**(1)**		***80.10***	***14:41:14.188***

P15 170 Peter THORNTON

LAP	LAP TIME		DIFF	MPH	TIME OF DAY
1 -	2:22.523		7.146	74.99	14:27:42.455
2 -	***2:15.377***	**(1)**		***78.95***	***14:29:57.832***
3 -	2:16.256		0.879	78.44	14:32:14.088
4 -	2:15.540	**(2)**	0.163	78.85	14:34:29.628
5 -	2:17.237		1.860	77.88	14:36:46.865
6 -	2:16.223	**(3)**	0.846	78.46	14:39:03.088
7 -	2:17.050		1.673	77.98	14:41:20.138

P16 33 Carl JOHNSTONE

LAP	LAP TIME		DIFF	MPH	TIME OF DAY
1 -	2:27.847		13.282	72.29	14:27:47.779
2 -	2:19.120		4.555	76.82	14:30:06.899
3 -	2:17.609		3.044	77.66	14:32:24.508
4 -	2:15.345	**(3)**	0.780	78.96	14:34:39.853
5 -	***2:14.565***	**(1)**		***79.42***	***14:36:54.418***
6 -	2:15.128	**(2)**	0.563	79.09	14:39:09.546
7 -	2:17.605		3.040	77.67	14:41:27.151

P17 123 Mark STEPHENSON

LAP	LAP TIME		DIFF	MPH	TIME OF DAY
1 -	2:26.488		11.033	72.96	14:27:46.420
2 -	2:19.269		3.814	76.74	14:30:05.689
3 -	2:16.229	**(3)**	0.774	78.45	14:32:21.918
4 -	***2:15.455***	**(1)**		***78.90***	***14:34:37.373***
5 -	2:16.115	**(2)**	0.660	78.52	14:36:53.488
6 -	2:17.554		2.099	77.70	14:39:11.042
7 -	2:21.955		6.500	75.29	14:41:32.997

P18 47 Allan CLARK

LAP	LAP TIME		DIFF	MPH	TIME OF DAY
1 -	2:28.254		11.225	72.09	14:27:48.186
2 -	2:19.839		2.810	76.43	14:30:08.025
3 -	2:18.944	**(3)**	1.915	76.92	14:32:26.969
4 -	2:19.336		2.307	76.70	14:34:46.305
5 -	2:19.007		1.978	76.88	14:37:05.312

DIFF = Difference To Personal Best Lap

6 -	2:17.429	**(2)**	0.400	77.77	14:39:22.741
7 -	***2:17.029***	**(1)**		***77.99***	***14:41:39.770***

P19 18 Michael BLAKE

LAP	LAP TIME		DIFF	MPH	TIME OF DAY
1 -	2:28.217		10.525	72.11	14:27:48.149
2 -	2:19.402		1.710	76.67	14:30:07.551
3 -	2:18.369	**(3)**	0.677	77.24	14:32:25.920
4 -	***2:17.692***	**(1)**		***77.62***	***14:34:43.612***
5 -	2:18.771		1.079	77.01	14:37:02.383
6 -	2:20.969		3.277	75.81	14:39:23.352
7 -	2:17.740	**(2)**	0.048	77.59	14:41:41.092

P20 52 Gary JARMAN

LAP	LAP TIME		DIFF	MPH	TIME OF DAY
1 -	2:27.006		9.786	72.70	14:27:46.938
2 -	2:19.813		2.593	76.44	14:30:06.751
3 -	2:20.302		3.082	76.17	14:32:27.053
4 -	2:18.688	**(2)**	1.468	77.06	14:34:45.741
5 -	2:19.006	**(3)**	1.786	76.88	14:37:04.747
6 -	***2:17.220***	**(1)**		***77.89***	***14:39:21.967***
7 -	2:19.336		2.116	76.70	14:41:41.303

P21 24 Harley GODZISZ

LAP	LAP TIME		DIFF	MPH	TIME OF DAY
1 -	2:26.595		7.498	72.90	14:27:46.527
2 -	2:19.494	**(3)**	0.397	76.62	14:30:06.021
3 -	2:19.189	**(2)**	0.092	76.78	14:32:25.210
4 -	2:19.841		0.744	76.43	14:34:45.051
5 -	2:20.835		1.738	75.89	14:37:05.886
6 -	***2:19.097***	**(1)**		***76.83***	***14:39:24.983***
7 -	2:22.739		3.642	74.87	14:41:47.722

P22 58 Steve YOUNG

LAP	LAP TIME		DIFF	MPH	TIME OF DAY
1 -	2:30.798		9.512	70.87	14:27:50.730
2 -	2:22.193	**(3)**	0.907	75.16	14:30:12.923
3 -	***2:21.286***	**(1)**		***75.64***	***14:32:34.209***
4 -	2:21.908	**(2)**	0.622	75.31	14:34:56.117
5 -	2:22.608		1.322	74.94	14:37:18.725
6 -	2:22.778		1.492	74.85	14:39:41.503
7 -	2:22.692		1.406	74.90	14:42:04.195

P23 59 Danielle COOPER

LAP	LAP TIME		DIFF	MPH	TIME OF DAY
1 -	2:32.947		9.503	69.88	14:27:52.879
2 -	2:23.566	**(2)**	0.122	74.44	14:30:16.445
3 -	***2:23.444***	**(1)**		***74.51***	***14:32:39.889***
4 -	2:23.954	**(3)**	0.510	74.24	14:35:03.843
5 -	2:24.564		1.120	73.93	14:37:28.407
6 -	2:24.524		1.080	73.95	14:39:52.931
7 -	2:26.139		2.695	73.13	14:42:19.070

P24 3 Pete RANDALL

LAP	LAP TIME		DIFF	MPH	TIME OF DAY
1 -	2:38.420		7.744	67.46	14:27:58.352
2 -	2:31.046	**(2)**	0.370	70.76	14:30:29.398
3 -	2:31.865		1.189	70.37	14:33:01.263
4 -	2:31.086	**(3)**	0.410	70.74	14:35:32.349

Weather / Track : Cloudy / Dry

Snetterton 300
Circuit Length = 2.9689 miles
Start: 14:25 Flag 14:39 End: 14:42

BMCRC - MRO Championships 2014 - Rnd 8 @ Snetterton 300

EDIasia Formula 400 inc Sub 64

RACE 11 - LAP ANALYSIS

DIFF = Difference To Personal Best Lap

5 -	2:36.088	5.412	68.47	14:38:08.437
6 -	***2:30.676*** **(1)**		***70.93***	***14:40:39.113***

P25 178 Virginia POWER

LAP	LAP TIME	DIFF	MPH	TIME OF DAY
1 -	2:38.492 **(3)**	7.474	67.43	14:27:58.424
2 -	2:32.304 **(2)**	1.286	70.17	14:30:30.728
3 -	***2:31.018*** **(1)**		***70.77***	***14:33:01.746***

P26 39 Dan WRIGHT

LAP	LAP TIME	DIFF	MPH	TIME OF DAY
1 -	2:25.391 **(2)**	7.635	73.51	14:27:45.323
2 -	***2:17.756*** **(1)**		***77.58***	***14:30:03.079***

P27 6 Martin PEARSON

LAP	LAP TIME	DIFF	MPH	TIME OF DAY
1 -	***2:44.210*** **(1)**		***65.08***	***14:28:04.142***

Weather / Track : Cloudy / Dry

Snetterton 300
Circuit Length = 2.9689 miles
Start: 14:25 Flag 14:39 End: 14:42

MRO 600 inc Clubman & Rookie 600

Snetterton 300

6th & 7th September 2014

Results Provided by Timing Solutions Ltd
www.tsl-timing.com

BMCRC - MRO Championships 2014 - Rnd 8 @ Snetterton 300

Team Respro MRO 600 inc Clubman & Rookie 600

QUALIFYING - CLASSIFICATION

POS	NO	CL	PIC	NAME	ENTRY	TIME	ON	LAPS	GAP	DIFF	MPH
1	**52**		1	**Tommy PHILP**	Yamaha - Berkshire M/Cycles	**1:58.142**	6	6			90.46
2	**5**		2	**John LEA**	Triumph - P.G. Lea Plumbing	**1:58.199**	4	7	**0.057**	0.057	90.42
3	**29**		3	**Mark LISTER**	Kawasaki - Team LCS	**1:58.899**	7	7	**0.757**	0.700	89.89
4	**124**		4	**Tommy MOUNTAIN**	Kawasaki -	**1:59.146**	2	6	**1.004**	0.247	89.70
5	**66**	C	1	**Joe GOGGINS**	Yamaha - Lexicon Racing	**2:00.137**	4	7	**1.995**	0.991	88.96
6	**69**		5	**Phil SETON**	Yamaha - Seton Tuning	**2:00.950**	4	6	**2.808**	0.813	88.36
7	**41**		6	**Luke HARRIS**	Kawasaki - Steve Jordan/Nexx/ePayme	**2:01.180**	4	4	**3.038**	0.230	88.20
8	**57**	C	2	**James PUTTRELL**	Yamaha -	**2:01.227**	4	6	**3.085**	0.047	88.16
9	**173**	R	1	**Stephen DRAPER**	Suzuki - Draper Racing	**2:01.500**	4	6	**3.358**	0.273	87.96
10	**87**	C	3	**Rob EYRE**	Triumph -	**2:01.805**	4	6	**3.663**	0.305	87.74
11	**8**	R	2	**Grant NEWSTEAD**	Yamaha - Tinklers Motorcycles	**2:02.028**	6	6	**3.886**	0.223	87.58
12	**159**	C	4	**Matthew TRUELOVE**	Suzuki -	**2:02.186**	6	6	**4.044**	0.158	87.47
13	**97**	C	5	**Ben GALLAWAY**	Yamaha - Cornerstone Garage	**2:03.908**	4	4	**5.766**	1.722	86.25
14	**40**		7	**Dave SHELVEY**	Suzuki - Seton Tuning	**2:04.141**	6	6	**5.999**	0.233	86.09
15	**77**	R	3	**Richard HICKLING**	Honda -	**2:04.719**	6	6	**6.577**	0.578	85.69
16	**59**	C	6	**Simon TUCKER**	Yamaha - Area 51 Racing	**2:04.925**	6	6	**6.783**	0.206	85.55
17	**75**	C	7	**Paul GALLAWAY**	Yamaha - Cornerstone Garage/TSS	**2:04.953**	6	6	**6.811**	0.028	85.53
18	**166**	R	4	**Dominic PETTIT**	Honda -	**2:05.330**	6	6	**7.188**	0.377	85.27
19	**112**		8	**James NAGY**	Yamaha - Haybuck Motorcycles	**2:05.382**	4	6	**7.240**	0.052	85.24
20	**192**	R	5	**Sam FRENCH**	Triumph -	**2:05.502**	6	6	**7.360**	0.120	85.16
21	**92**	C	8	**Ian NEWBY**	Kawasaki -	**2:05.714**	6	6	**7.572**	0.212	85.01
22	**141**	C	9	**Ramone DURRANI**	Yamaha - mywallet.com	**2:05.769**	6	6	**7.627**	0.055	84.98
23	**61**	C	10	**Olly SAVAGE**	Kawasaki - Validus - IVC	**2:06.057**	3	6	**7.915**	0.288	84.78
24	**74**	R	6	**Joe MORPHETT**	Yamaha -	**2:06.093**	6	6	**7.951**	0.036	84.76
25	**161**	R	7	**Ben SMITH**	Yamaha -	**2:06.471**	4	6	**8.329**	0.378	84.51
26	**142**	R	8	**Mick WHALLEY**	Triumph - Freshfruit	**2:07.902**	4	6	**9.760**	1.431	83.56
27	**55**	C	11	**David MILLS**	Suzuki - Area 51 Racing	**2:09.034**	4	5	**10.892**	1.132	82.83
28	**56**	R	9	**Michael MILLS**	Yamaha - Area 51 Racing	**2:09.410**	4	6	**11.268**	0.376	82.59
29	**90**	R	10	**Ben COTGROVE**	Yamaha -	**2:09.621**	6	6	**11.479**	0.211	82.45
30	**120**	R	11	**David COMBRINCK**	Kawasaki -	**2:10.120**	4	6	**11.978**	0.499	82.14
31	**147**	C	12	**Sean CHASTON**	Yamaha - Hyside M/C's	**2:10.232**	6	6	**12.090**	0.112	82.06
32	**9**	R	12	**Chris LAY**	Yamaha -	**2:10.748**	6	6	**12.606**	0.516	81.74
33	**18**	R	13	**Jaques HESSE**	Kawasaki -	**2:11.204**	4	6	**13.062**	0.456	81.46
34	**95**	R	14	**James CARTER**	Yamaha -	**2:11.267**	4	5	**13.125**	0.063	81.42
35	**39**	R	15	**Emma SELWAY**	Yamaha -	**2:12.662**	6	6	**14.520**	1.395	80.56
36	**51**	R	16	**Andy DURANT**	Honda -	**2:12.815**	3	6	**14.673**	0.153	80.47
37	**152**	R	17	**Paul GARNER**	Yamaha - Area 51 Racing	**2:13.142**	3	4	**15.000**	0.327	80.27
38	**47**	R	18	**David COURT**	Kawasaki -	**2:14.549**	5	6	**16.407**	1.407	79.43
39	**122**	R	19	**Paul WILSON**	Yamaha -	**2:16.637**	5	6	**18.495**	2.088	78.22
40	**94**	R	20	**Michael WINDSOR**	Honda -	**2:19.470**	5	6	**21.328**	2.833	76.63
41	**30**	R	21	**Duncan GROVE**	Yamaha -	**2:26.793**	3	5	**28.651**	7.323	72.81
42	**386**	R	22	**Jayme ROSS**	Yamaha -	**2:30.037**	2	3	**31.895**	3.244	71.23

Weather / Track : Cloudy / Dry

These results are provisional until the conclusion of any judicial and technical matters.

Snetterton 300
Circuit Length = 2.9689 miles
Start: 09:32 Flag 09:45 End: 09:47

Clerk Of Course :		Timekeeper :

Results can be found at www.tsl-timing.com

Printed - 09:48 Saturday, 06 September 2014

BMCRC - MRO Championships 2014 - Rnd 8 @ Snetterton 300

Team Respro MRO 600 inc Clubman & Rookie 600

QUALIFYING - LAP ANALYSIS

DIFF = Difference To Personal Best Lap

P1 52 Tommy PHILP

LAP	LAP TIME		DIFF	MPH	TIME OF DAY
1 -	2:11.640		13.498	81.19	09:35:24.083
2 -	2:03.556		5.414	86.50	09:37:27.639
3 -	2:01.386		3.244	88.05	09:39:29.025
4 -	1:59.535	(3)	1.393	89.41	09:41:28.560
5 -	1:59.421	(2)	1.279	89.49	09:43:27.981
6 -	***1:58.142***	**(1)**		***90.46***	***09:45:26.123***

P2 5 John LEA

LAP	LAP TIME		DIFF	MPH	TIME OF DAY
1 -	2:06.719		8.520	84.34	09:34:56.156
2 -	2:00.463		2.264	88.72	09:36:56.619
3 -	1:58.547	(3)	0.348	90.15	09:38:55.166
4 -	***1:58.199***	**(1)**		***90.42***	***09:40:53.365***
5 -	1:59.060		0.861	89.77	09:42:52.425
6 -	1:58.281	(2)	0.082	90.36	09:44:50.706
7 -	1:59.265		1.066	89.61	09:46:49.971

P3 29 Mark LISTER

LAP	LAP TIME		DIFF	MPH	TIME OF DAY
1 -	2:07.309		8.410	83.95	09:34:55.712
2 -	2:00.378		1.479	88.78	09:36:56.090
3 -	1:59.645		0.746	89.33	09:38:55.735
4 -	1:59.524	(3)	0.625	89.42	09:40:55.259
5 -	1:59.596		0.697	89.36	09:42:54.855
6 -	1:59.371	(2)	0.472	89.53	09:44:54.226
7 -	***1:58.899***	**(1)**		***89.89***	***09:46:53.125***

P4 124 Tommy MOUNTAIN

LAP	LAP TIME		DIFF	MPH	TIME OF DAY
1 -	2:05.907		6.761	84.88	09:35:49.550
2 -	***1:59.146***	**(1)**		***89.70***	***09:37:48.696***
3 -	2:00.383	(2)	1.237	88.78	09:39:49.079
4 -	2:02.179		3.033	87.47	09:41:51.258
5 -	2:04.801		5.655	85.64	09:43:56.059
6 -	2:01.140	(3)	1.994	88.22	09:45:57.199

P5 66 Joe GOGGINS

LAP	LAP TIME		DIFF	MPH	TIME OF DAY
1 -	2:08.234		8.097	83.34	09:34:56.063
2 -	2:02.194		2.057	87.46	09:36:58.257
3 -	2:00.675	(2)	0.538	88.56	09:38:58.932
4 -	***2:00.137***	**(1)**		***88.96***	***09:40:59.069***
5 -	2:01.946		1.809	87.64	09:43:01.015
6 -	2:01.835		1.698	87.72	09:45:02.850
7 -	2:01.023	(3)	0.886	88.31	09:47:03.873

P6 69 Phil SETON

LAP	LAP TIME		DIFF	MPH	TIME OF DAY
1 -	3:38.046	**P**	1:37.096	49.01	09:36:25.682
2 -	2:10.535		9.585	81.87	09:38:36.217
3 -	2:02.055		1.105	87.56	09:40:38.272
4 -	***2:00.950***	**(1)**		***88.36***	***09:42:39.222***
5 -	2:01.229	(2)	0.279	88.16	09:44:40.451
6 -	2:02.016	(3)	1.066	87.59	09:46:42.467

DIFF = Difference To Personal Best Lap

P7 41 Luke HARRIS

LAP	LAP TIME		DIFF	MPH	TIME OF DAY
1 -	2:11.019		9.839	81.57	09:35:01.820
2 -	2:03.888	(3)	2.708	86.27	09:37:05.708
3 -	2:02.063	(2)	0.883	87.56	09:39:07.771
4 -	***2:01.180***	**(1)**		***88.20***	***09:41:08.951***

P8 57 James PUTTRELL

LAP	LAP TIME		DIFF	MPH	TIME OF DAY
1 -	2:12.964		11.737	80.38	09:35:01.760
2 -	2:02.774		1.547	87.05	09:37:04.534
3 -	2:01.908	(3)	0.681	87.67	09:39:06.442
4 -	***2:01.227***	**(1)**		***88.16***	***09:41:07.669***
5 -	2:01.465	(2)	0.238	87.99	09:43:09.134
6 -	2:02.526		1.299	87.23	09:45:11.660

P9 173 Stephen DRAPER

LAP	LAP TIME		DIFF	MPH	TIME OF DAY
1 -	2:11.187		9.687	81.47	09:35:01.191
2 -	2:04.136		2.636	86.09	09:37:05.327
3 -	2:01.849	(2)	0.349	87.71	09:39:07.176
4 -	***2:01.500***	**(1)**		***87.96***	***09:41:08.676***
5 -	2:02.247		0.747	87.43	09:43:10.923
6 -	2:02.103	(3)	0.603	87.53	09:45:13.026

P10 87 Rob EYRE

LAP	LAP TIME		DIFF	MPH	TIME OF DAY
1 -	2:16.865		15.060	78.09	09:35:15.406
2 -	2:05.414		3.609	85.22	09:37:20.820
3 -	2:02.781	(3)	0.976	87.04	09:39:23.601
4 -	***2:01.805***	**(1)**		***87.74***	***09:41:25.406***
5 -	2:02.767	(2)	0.962	87.05	09:43:28.173
6 -	2:03.127		1.322	86.80	09:45:31.300

P11 8 Grant NEWSTEAD

LAP	LAP TIME		DIFF	MPH	TIME OF DAY
1 -	2:13.969		11.941	79.78	09:35:36.030
2 -	2:05.913		3.885	84.88	09:37:41.943
3 -	2:04.649		2.621	85.74	09:39:46.592
4 -	2:03.951	(2)	1.923	86.22	09:41:50.543
5 -	2:04.515	(3)	2.487	85.83	09:43:55.058
6 -	***2:02.028***	**(1)**		***87.58***	***09:45:57.086***

P12 159 Matthew TRUELOVE

LAP	LAP TIME		DIFF	MPH	TIME OF DAY
1 -	2:15.590		13.404	78.82	09:35:05.576
2 -	2:05.976		3.790	84.84	09:37:11.552
3 -	2:03.525		1.339	86.52	09:39:15.077
4 -	2:03.258	(2)	1.072	86.71	09:41:18.335
5 -	2:03.348	(3)	1.162	86.64	09:43:21.683
6 -	***2:02.186***	**(1)**		***87.47***	***09:45:23.869***

P13 97 Ben GALLAWAY

LAP	LAP TIME		DIFF	MPH	TIME OF DAY
1 -	2:17.258		13.350	77.86	09:35:10.067
2 -	2:05.821	(3)	1.913	84.94	09:37:15.888
3 -	2:04.295	(2)	0.387	85.98	09:39:20.183
4 -	***2:03.908***	**(1)**		***86.25***	***09:41:24.091***

Weather / Track : Cloudy / Dry

Snetterton 300
Circuit Length = 2.9689 miles
Start: 09:32 Flag 09:45 End: 09:47

BMCRC - MRO Championships 2014 - Rnd 8 @ Snetterton 300

Team Respro MRO 600 inc Clubman & Rookie 600

QUALIFYING - LAP ANALYSIS

DIFF = Difference To Personal Best Lap

P14 40 Dave SHELVEY

LAP	LAP TIME	DIFF	MPH	TIME OF DAY
1 -	2:15.433	11.292	78.91	09:36:05.381
2 -	2:09.870	5.729	82.29	09:38:15.251
3 -	2:08.048	3.907	83.46	09:40:23.299
4 -	2:06.424 **(3)**	2.283	84.54	09:42:29.723
5 -	2:06.068 **(2)**	1.927	84.78	09:44:35.791
6 -	***2:04.141*** **(1)**		***86.09***	***09:46:39.932***

P15 77 Richard HICKLING

LAP	LAP TIME	DIFF	MPH	TIME OF DAY
1 -	2:22.614	17.895	74.94	09:35:19.475
2 -	2:17.762	13.043	77.58	09:37:37.237
3 -	2:13.501	8.782	80.05	09:39:50.738
4 -	2:06.980 **(2)**	2.261	84.17	09:41:57.718
5 -	2:07.402 **(3)**	2.683	83.89	09:44:05.120
6 -	***2:04.719*** **(1)**		***85.69***	***09:46:09.839***

P16 59 Simon TUCKER

LAP	LAP TIME	DIFF	MPH	TIME OF DAY
1 -	2:17.243	12.318	77.87	09:35:10.240
2 -	2:10.915	5.990	81.64	09:37:21.155
3 -	2:06.262	1.337	84.65	09:39:27.417
4 -	2:05.785 **(3)**	0.860	84.97	09:41:33.202
5 -	2:05.243 **(2)**	0.318	85.33	09:43:38.445
6 -	***2:04.925*** **(1)**		***85.55***	***09:45:43.370***

P17 75 Paul GALLAWAY

LAP	LAP TIME	DIFF	MPH	TIME OF DAY
1 -	2:14.672	9.719	79.36	09:35:26.257
2 -	2:10.164	5.211	82.11	09:37:36.421
3 -	2:08.176 **(3)**	3.223	83.38	09:39:44.597
4 -	2:07.949 **(2)**	2.996	83.53	09:41:52.546
5 -	2:11.290	6.337	81.40	09:44:03.836
6 -	***2:04.953*** **(1)**		***85.53***	***09:46:08.789***

P18 166 Dominic PETTIT

LAP	LAP TIME	DIFF	MPH	TIME OF DAY
1 -	2:17.902	12.572	77.50	09:35:10.698
2 -	2:11.789	6.459	81.09	09:37:22.487
3 -	2:08.481 **(3)**	3.151	83.18	09:39:30.968
4 -	2:06.302 **(2)**	0.972	84.62	09:41:37.270
5 -	2:08.675	3.345	83.06	09:43:45.945
6 -	***2:05.330*** **(1)**		***85.27***	***09:45:51.275***

P19 112 James NAGY

LAP	LAP TIME	DIFF	MPH	TIME OF DAY
1 -	2:14.903	9.521	79.22	09:35:26.687
2 -	2:10.083	4.701	82.16	09:37:36.770
3 -	2:09.433	4.051	82.57	09:39:46.203
4 -	***2:05.382*** **(1)**		***85.24***	***09:41:51.585***
5 -	2:08.491 **(3)**	3.109	83.18	09:44:00.076
6 -	2:06.130 **(2)**	0.748	84.73	09:46:06.206

P20 192 Sam FRENCH

LAP	LAP TIME	DIFF	MPH	TIME OF DAY
1 -	2:22.391	16.889	75.06	09:35:15.521

DIFF = Difference To Personal Best Lap

2 -	2:09.001	3.499	82.85	09:37:24.522
3 -	2:06.683	1.181	84.36	09:39:31.205
4 -	2:05.767 **(2)**	0.265	84.98	09:41:36.972
5 -	2:06.248 **(3)**	0.746	84.65	09:43:43.220
6 -	***2:05.502*** **(1)**		***85.16***	***09:45:48.722***

P21 92 Ian NEWBY

LAP	LAP TIME	DIFF	MPH	TIME OF DAY
1 -	2:19.125	13.411	76.82	09:35:10.030
2 -	2:12.274	6.560	80.80	09:37:22.304
3 -	2:08.061	2.347	83.46	09:39:30.365
4 -	2:06.589 **(2)**	0.875	84.43	09:41:36.954
5 -	2:07.518 **(3)**	1.804	83.81	09:43:44.472
6 -	***2:05.714*** **(1)**		***85.01***	***09:45:50.186***

P22 141 Ramone DURRANI

LAP	LAP TIME	DIFF	MPH	TIME OF DAY
1 -	2:18.539	12.770	77.14	09:35:14.662
2 -	2:08.292	2.523	83.31	09:37:22.954
3 -	2:05.994 **(2)**	0.225	84.83	09:39:28.948
4 -	2:06.005 **(3)**	0.236	84.82	09:41:34.953
5 -	2:07.967	2.198	83.52	09:43:42.920
6 -	***2:05.769*** **(1)**		***84.98***	***09:45:48.689***

P23 61 Olly SAVAGE

LAP	LAP TIME	DIFF	MPH	TIME OF DAY
1 -	2:13.545	7.488	80.03	09:35:05.183
2 -	2:07.087	1.030	84.10	09:37:12.270
3 -	***2:06.057*** **(1)**		***84.78***	***09:39:18.327***
4 -	2:06.192 **(2)**	0.135	84.69	09:41:24.519
5 -	2:07.054 **(3)**	0.997	84.12	09:43:31.573
6 -	2:08.291	2.234	83.31	09:45:39.864

P24 74 Joe MORPHETT

LAP	LAP TIME	DIFF	MPH	TIME OF DAY
1 -	2:22.924	16.831	74.78	09:35:18.944
2 -	2:09.679	3.586	82.41	09:37:28.623
3 -	2:10.528	4.435	81.88	09:39:39.151
4 -	2:06.896 **(3)**	0.803	84.22	09:41:46.047
5 -	2:06.229 **(2)**	0.136	84.67	09:43:52.276
6 -	***2:06.093*** **(1)**		***84.76***	***09:45:58.369***

P25 161 Ben SMITH

LAP	LAP TIME	DIFF	MPH	TIME OF DAY
1 -	2:20.657	14.186	75.98	09:35:17.509
2 -	2:10.678	4.207	81.78	09:37:28.187
3 -	2:09.932	3.461	82.25	09:39:38.119
4 -	***2:06.471*** **(1)**		***84.51***	***09:41:44.590***
5 -	2:07.181 **(3)**	0.710	84.03	09:43:51.771
6 -	2:06.545 **(2)**	0.074	84.46	09:45:58.316

P26 142 Mick WHALLEY

LAP	LAP TIME	DIFF	MPH	TIME OF DAY
1 -	2:25.051	17.149	73.68	09:35:22.648
2 -	2:11.033	3.131	81.56	09:37:33.681
3 -	2:09.327 **(3)**	1.425	82.64	09:39:43.008
4 -	***2:07.902*** **(1)**		***83.56***	***09:41:50.910***
5 -	2:09.486	1.584	82.54	09:44:00.396
6 -	2:09.239 **(2)**	1.337	82.70	09:46:09.635

Weather / Track : Cloudy / Dry

Snetterton 300
Circuit Length = 2.9689 miles
Start: 09:32 Flag 09:45 End: 09:47

BMCRC - MRO Championships 2014 - Rnd 8 @ Snetterton 300

Team Respro MRO 600 inc Clubman & Rookie 600

QUALIFYING - LAP ANALYSIS

DIFF = Difference To Personal Best Lap

P27 55 David MILLS

LAP	LAP TIME		DIFF	MPH	TIME OF DAY
1 -	2:21.775		12.741	75.38	09:35:16.092
2 -	2:11.588		2.554	81.22	09:37:27.680
3 -	2:10.903	(3)	1.869	81.64	09:39:38.583
4 -	***2:09.034***	**(1)**		***82.83***	***09:41:47.617***
5 -	2:09.982	(2)	0.948	82.22	09:43:57.599

P28 56 Michael MILLS

LAP	LAP TIME		DIFF	MPH	TIME OF DAY
1 -	2:23.652		14.242	74.40	09:35:19.107
2 -	2:20.323		10.913	76.16	09:37:39.430
3 -	2:10.233	(3)	0.823	82.06	09:39:49.663
4 -	***2:09.410***	**(1)**		***82.59***	***09:41:59.073***
5 -	2:10.283		0.873	82.03	09:44:09.356
6 -	2:09.782	(2)	0.372	82.35	09:46:19.138

P29 90 Ben COTGROVE

LAP	LAP TIME		DIFF	MPH	TIME OF DAY
1 -	2:22.150		12.529	75.18	09:35:16.965
2 -	2:16.699		7.078	78.18	09:37:33.664
3 -	2:13.639		4.018	79.97	09:39:47.303
4 -	2:12.466	(3)	2.845	80.68	09:41:59.769
5 -	2:10.276	(2)	0.655	82.04	09:44:10.045
6 -	***2:09.621***	**(1)**		***82.45***	***09:46:19.666***

P30 120 David COMBRINCK

LAP	LAP TIME		DIFF	MPH	TIME OF DAY
1 -	2:21.954		11.834	75.29	09:35:34.178
2 -	2:14.549		4.429	79.43	09:37:48.727
3 -	2:11.425	(3)	1.305	81.32	09:40:00.152
4 -	***2:10.120***	**(1)**		***82.14***	***09:42:10.272***
5 -	2:12.596		2.476	80.60	09:44:22.868
6 -	2:10.437	(2)	0.317	81.94	09:46:33.305

P31 147 Sean CHASTON

LAP	LAP TIME		DIFF	MPH	TIME OF DAY
1 -	2:21.522		11.290	75.52	09:35:33.688
2 -	2:14.695		4.463	79.35	09:37:48.383
3 -	2:12.218		1.986	80.83	09:40:00.601
4 -	2:11.096	(2)	0.864	81.52	09:42:11.697
5 -	2:11.812	(3)	1.580	81.08	09:44:23.509
6 -	***2:10.232***	**(1)**		***82.06***	***09:46:33.741***

P32 9 Chris LAY

LAP	LAP TIME		DIFF	MPH	TIME OF DAY
1 -	2:27.642		16.894	72.39	09:35:49.068
2 -	2:15.562		4.814	78.84	09:38:04.630
3 -	2:13.129		2.381	80.28	09:40:17.759
4 -	2:12.160	(3)	1.412	80.87	09:42:29.919
5 -	2:11.312	(2)	0.564	81.39	09:44:41.231
6 -	***2:10.748***	**(1)**		***81.74***	***09:46:51.979***

P33 18 Jaques HESSE

LAP	LAP TIME		DIFF	MPH	TIME OF DAY
1 -	2:22.766		11.562	74.86	09:35:20.051
2 -	2:14.242		3.038	79.61	09:37:34.293

DIFF = Difference To Personal Best Lap

3 -	2:12.365		1.161	80.74	09:39:46.658
4 -	***2:11.204***	**(1)**		***81.46***	***09:41:57.862***
5 -	2:11.680	(3)	0.476	81.16	09:44:09.542
6 -	2:11.632	(2)	0.428	81.19	09:46:21.174

P34 95 James CARTER

LAP	LAP TIME		DIFF	MPH	TIME OF DAY
1 -	2:24.120		12.853	74.16	09:35:15.572
2 -	2:11.709	(2)	0.442	81.14	09:37:27.281
3 -	2:12.036	(3)	0.769	80.94	09:39:39.317
4 -	***2:11.267***	**(1)**		***81.42***	***09:41:50.584***
5 -	2:14.576		3.309	79.42	09:44:05.160

P35 39 Emma SELWAY

LAP	LAP TIME		DIFF	MPH	TIME OF DAY
1 -	2:22.509		9.847	74.99	09:36:20.269
2 -	2:14.732		2.070	79.32	09:38:35.001
3 -	2:15.417		2.755	78.92	09:40:50.418
4 -	2:12.976	(2)	0.314	80.37	09:43:03.394
5 -	2:13.633	(3)	0.971	79.98	09:45:17.027
6 -	***2:12.662***	**(1)**		***80.56***	***09:47:29.689***

P36 51 Andy DURANT

LAP	LAP TIME		DIFF	MPH	TIME OF DAY
1 -	2:28.152		15.337	72.14	09:35:24.855
2 -	2:15.266	(3)	2.451	79.01	09:37:40.121
3 -	***2:12.815***	**(1)**		***80.47***	***09:39:52.936***
4 -	2:16.021		3.206	78.57	09:42:08.957
5 -	2:16.170		3.355	78.49	09:44:25.127
6 -	2:14.473	(2)	1.658	79.48	09:46:39.600

P37 152 Paul GARNER

LAP	LAP TIME		DIFF	MPH	TIME OF DAY
1 -	2:23.460		10.318	74.50	09:35:18.413
2 -	2:14.745	(2)	1.603	79.32	09:37:33.158
3 -	***2:13.142***	**(1)**		***80.27***	***09:39:46.300***
4 -	2:21.548	(3)	8.406	75.50	09:42:07.848

P38 47 David COURT

LAP	LAP TIME		DIFF	MPH	TIME OF DAY
1 -	2:16.754		2.205	78.15	09:36:04.485
2 -	2:15.397	(3)	0.848	78.93	09:38:19.882
3 -	2:18.506		3.957	77.16	09:40:38.388
4 -	2:16.648		2.099	78.21	09:42:55.036
5 -	***2:14.549***	**(1)**		***79.43***	***09:45:09.585***
6 -	2:14.767	(2)	0.218	79.30	09:47:24.352

P39 122 Paul WILSON

LAP	LAP TIME		DIFF	MPH	TIME OF DAY
1 -	2:31.337		14.700	70.62	09:35:49.944
2 -	2:21.891		5.254	75.32	09:38:11.835
3 -	2:21.775		5.138	75.38	09:40:33.610
4 -	2:19.073	(2)	2.436	76.85	09:42:52.683
5 -	***2:16.637***	**(1)**		***78.22***	***09:45:09.320***
6 -	2:19.435	(3)	2.798	76.65	09:47:28.755

Weather / Track : Cloudy / Dry

Snetterton 300
Circuit Length = 2.9689 miles
Start: 09:32 Flag 09:45 End: 09:47

BMCRC - MRO Championships 2014 - Rnd 8 @ Snetterton 300

Team Respro MRO 600 inc Clubman & Rookie 600

QUALIFYING - LAP ANALYSIS

DIFF = Difference To Personal Best Lap

P40 94 Michael WINDSOR

LAP	LAP TIME		DIFF	MPH	TIME OF DAY
1 -	2:35.063		15.593	68.92	09:35:50.686
2 -	2:25.888		6.418	73.26	09:38:16.574
3 -	2:21.168		1.698	75.71	09:40:37.742
4 -	2:20.096	**(2)**	0.626	76.29	09:42:57.838
5 -	***2:19.470***	**(1)**		***76.63***	***09:45:17.308***
6 -	2:20.820	**(3)**	1.350	75.89	09:47:38.128

P41 30 Duncan GROVE

LAP	LAP TIME		DIFF	MPH	TIME OF DAY
1 -	2:39.512		12.719	67.00	09:35:54.840
2 -	2:34.622		7.829	69.12	09:38:29.462
3 -	***2:26.793***	**(1)**		***72.81***	***09:40:56.255***
4 -	2:30.852	**(3)**	4.059	70.85	09:43:27.107
5 -	2:27.389	**(2)**	0.596	72.51	09:45:54.496

P42 386 Jayme ROSS

LAP	LAP TIME		DIFF	MPH	TIME OF DAY
1 -	2:34.064	**(2)**	4.027	69.37	09:35:49.409
2 -	***2:30.037***	**(1)**		***71.23***	***09:38:19.446***
3 -	2:34.398	**(3)**	4.361	69.22	09:40:53.844

Weather / Track : Cloudy / Dry

Snetterton 300
Circuit Length = 2.9689 miles
Start: 09:32 Flag 09:45 End: 09:47

BMCRC - MRO Championships 2014 - Rnd 8 @ Snetterton 300

Team Respro MRO 600 inc Clubman & Rookie 600

RACE 3 - GRID

ROW 14	42 2:30.037 386 Jayme ROSS	41 2:26.793 30 Duncan GROVE	40 2:19.470 94 Michael WINDSOR
ROW 13	39 2:16.637 122 Paul WILSON	38 2:14.549 47 David COURT	37 2:13.142 152 Paul GARNER
ROW 12	36 2:12.815 51 Andy DURANT	35 2:12.662 39 Emma SELWAY	34 2:11.267 95 James CARTER
ROW 11	33 2:11.204 18 Jaques HESSE	32 2:10.748 9 Chris LAY	31 2:10.232 147 Sean CHASTON
ROW 10	30 2:10.120 120 David COMBRINCK	29 2:09.621 90 Ben COTGROVE	28 2:09.410 56 Michael MILLS
ROW 9	27 2:09.034 55 David MILLS	26 2:07.902 142 Mick WHALLEY	25 2:06.471 161 Ben SMITH
ROW 8	24 2:06.093 74 Joe MORPHETT	23 2:06.057 61 Olly SAVAGE	22 2:05.769 141 Ramone DURRANI
ROW 7	21 2:05.714 92 Ian NEWBY	20 2:05.502 192 Sam FRENCH	19 2:05.382 112 James NAGY
ROW 6	18 2:05.330 166 Dominic PETTIT	17 2:04.953 75 Paul GALLAWAY	16 2:04.925 59 Simon TUCKER
ROW 5	15 2:04.719 77 Richard HICKLING	14 2:04.141 40 Dave SHELVEY	13 2:03.908 97 Ben GALLAWAY
ROW 4	12 2:02.186 159 Matthew TRUELOVE	11 2:02.028 8 Grant NEWSTEAD	10 2:01.805 87 Rob EYRE
ROW 3	9 2:01.500 173 Stephen DRAPER	8 2:01.227 57 James PUTTRELL	7 2:01.180 41 Luke HARRIS
ROW 2	6 2:00.950 69 Phil SETON	5 2:00.137 66 Joe GOGGINS	4 1:59.146 124 Tommy MOUNTAIN
ROW 1	3 1:58.899 29 Mark LISTER	2 1:58.199 5 John LEA	1 1:58.142 52 Tommy PHILP

Pole

Snetterton 300
Circuit Length = 2.9689 miles

These results are provisional until the conclusion of any judicial and technical matters.

Clerk Of Course :		Timekeeper :

Results can be found at www.tsl-timing.com

Printed - 09:49 Saturday, 06 September 2014

BMCRC - MRO Championships 2014 - Rnd 8 @ Snetterton 300

Team Respro MRO 600 inc Clubman & Rookie 600

RACE 3 - CLASSIFICATION

POS	NO	CL	PIC	NAME	ENTRY	LAPS	TIME	GAP	DIFF	MPH	BEST	ON
1	**5**		1	John LEA	Triumph - P.G. Lea Plumbing	**5**	9:54.281			89.92	**1:56.964**	4
2	**52**		2	Tommy PHILP	Yamaha - Berkshire M/Cycles	**5**	9:54.554	**0.273**	0.273	89.88	**1:56.765**	4
3	**124**		3	Tommy MOUNTAIN	Kawasaki -	**5**	10:03.789	**9.508**	9.235	88.50	**1:59.051**	2
4	**57**	C	1	James PUTTRELL	Yamaha -	**5**	10:09.393	**15.112**	5.604	87.69	**2:00.260**	4
5	**173**	R	1	Stephen DRAPER	Suzuki - Draper Racing	**5**	10:09.480	**15.199**	0.087	87.68	**2:00.442**	5
6	**97**	C	2	Ben GALLAWAY	Yamaha - Cornerstone Garage	**5**	10:10.091	**15.810**	0.611	87.59	**2:00.215**	5
7	**66**	C	3	Joe GOGGINS	Yamaha - Lexicon Racing	**5**	10:10.288	**16.007**	0.197	87.56	**2:00.541**	4
8	**87**	C	4	Rob EYRE	Triumph -	**5**	10:11.262	**16.981**	0.974	87.42	**2:00.475**	5
9	**159**	C	5	Matthew TRUELOVE	Suzuki -	**5**	10:11.962	**17.681**	0.700	87.32	**2:00.285**	5
10	**8**	R	2	Grant NEWSTEAD	Yamaha - Tinklers Motorcycles	**5**	10:18.693	**24.412**	6.731	86.37	**2:01.050**	3
11	**59**	C	6	Simon TUCKER	Yamaha - Area 51 Racing	**5**	10:19.059	**24.778**	0.366	86.32	**2:02.008**	4
12	**69**		4	Phil SETON	Yamaha - Seton Tuning	**5**	10:27.056	**32.775**	7.997	85.22	**2:00.690**	5
13	**29**		5	Mark LISTER	Kawasaki - Team LCS	**5**	10:27.137	**32.856**	0.081	85.21	**2:00.146**	5
14	**141**	C	7	Ramone DURRANI	Yamaha - mywallet.com	**5**	10:27.750	**33.469**	0.613	85.12	**2:01.687**	5
15	**74**	R	3	Joe MORPHETT	Yamaha -	**5**	10:29.801	**35.520**	2.051	84.85	**2:02.701**	5
16	**40**		6	Dave SHELVEY	Suzuki - Seton Tuning	**5**	10:29.856	**35.575**	0.055	84.84	**2:03.675**	5
17	**192**	R	4	Sam FRENCH	Triumph -	**5**	10:30.320	**36.039**	0.464	84.78	**2:01.853**	5
18	**112**		7	James NAGY	Yamaha - Haybuck Motorcycles	**5**	10:30.662	**36.381**	0.342	84.73	**2:02.932**	5
19	**77**	R	5	Richard HICKLING	Honda -	**5**	10:30.931	**36.650**	0.269	84.70	**2:02.342**	5
20	**75**	C	8	Paul GALLAWAY	Yamaha - Cornerstone Garage/TSS	**5**	10:34.667	**40.386**	3.736	84.20	**2:04.733**	5
21	**61**	C	9	Olly SAVAGE	Kawasaki - Validus - IVC	**5**	10:36.812	**42.531**	2.145	83.91	**2:04.141**	5
22	**161**	R	6	Ben SMITH	Yamaha -	**5**	10:37.232	**42.951**	0.420	83.86	**2:04.178**	5
23	**92**	C	10	Ian NEWBY	Kawasaki -	**5**	10:41.126	**46.845**	3.894	83.35	**2:05.938**	4
24	**166**	R	7	Dominic PETTIT	Honda -	**5**	10:47.366	**53.085**	6.240	82.55	**2:04.446**	5
25	**95**	R	8	James CARTER	Yamaha -	**5**	10:52.973	**58.692**	5.607	81.84	**2:07.566**	2
26	**56**	R	9	Michael MILLS	Yamaha - Area 51 Racing	**5**	10:56.962	**1:02.681**	3.989	81.34	**2:08.529**	4
27	**9**	R	10	Chris LAY	Yamaha -	**5**	10:57.791	**1:03.510**	0.829	81.24	**2:08.675**	3
28	**90**	R	11	Ben COTGROVE	Yamaha -	**5**	10:58.236	**1:03.955**	0.445	81.18	**2:08.016**	5
29	**55**	C	11	David MILLS	Suzuki - Area 51 Racing	**5**	10:59.272	**1:04.991**	1.036	81.05	**2:08.671**	4
30	**120**	R	12	David COMBRINCK	Kawasaki -	**5**	11:01.073	**1:06.792**	1.801	80.83	**2:08.647**	5
31	**152**	R	13	Paul GARNER	Yamaha - Area 51 Racing	**5**	11:02.524	**1:08.243**	1.451	80.66	**2:08.914**	3
32	**142**	R	14	Mick WHALLEY	Triumph - Freshfruit	**5**	11:05.679	**1:11.398**	3.155	80.27	**2:09.079**	5
33	**39**	R	15	Emma SELWAY	Yamaha -	**5**	11:08.200	**1:13.919**	2.521	79.97	**2:10.506**	4
34	**47**	R	16	David COURT	Kawasaki -	**5**	11:12.391	**1:18.110**	4.191	79.47	**2:11.169**	5
35	**51**	R	17	Andy DURANT	Honda -	**5**	11:26.557	**1:32.276**	14.166	77.83	**2:13.517**	5
36	**122**	R	18	Paul WILSON	Yamaha -	**5**	11:38.111	**1:43.830**	11.554	76.54	**2:16.548**	2
37	**30**	R	19	Duncan GROVE	Yamaha -	**5**	11:47.172	**1:52.891**	9.061	75.56	**2:17.198**	4
38	**18**	R	20	Jaques HESSE	Kawasaki -	**5**	11:52.719	**1:58.438**	5.547	74.98	**2:10.119**	3
39	**94**	R	21	Michael WINDSOR	Honda -	**5**	12:01.271	**2:06.990**	8.552	74.09	**2:19.105**	2
40	**386**	R	22	Jayme ROSS	Yamaha -	**4**	9:53.768	**1 Lap**	1 Lap	72.00	**2:25.589**	4

FASTEST LAP

52		Tommy PHILP	Yamaha - Berkshire M/Cycles	**4**	1:56.765	91.53 mph	147.31 kph
97	C	Ben GALLAWAY	Yamaha - Cornerstone Garage	**5**	2:00.215	88.90 mph	143.08 kph
173	R	Stephen DRAPER	Suzuki - Draper Racing	**5**	2:00.442	88.74 mph	142.81 kph

Weather / Track : Cloudy / Dry

These results are provisional until the conclusion of any judicial and technical matters.

Snetterton 300
Circuit Length = 2.9689 miles
Start: 13:31 Flag 13:41 End: 13:43

Clerk Of Course :		Timekeeper :

Results can be found at www.tsl-timing.com

Printed - 13:44 Saturday, 06 September 2014

BMCRC - MRO Championships 2014 - Rnd 8 @ Snetterton 300

Team Respro MRO 600 inc Clubman & Rookie 600

RACE 3 - LAP CHART

LAP 1	@ 13:33:42.206	
NO	BEHIND	LAP TIME
52		2:03.766
5	0.064	2:03.830
124	1.215	2:04.981
66	2.687	2:06.453
173	2.860	2:06.626
57	3.170	2:06.936
97	3.922	2:07.688
87	4.810	2:08.576
159	4.940	2:08.706
8	5.179	2:08.945
59	6.324	2:10.090
40	7.913	2:11.679
75	8.073	2:11.839
74	8.697	2:12.463
112	8.833	2:12.599
69	8.999	2:12.765
77	9.761	2:13.527
192	10.577	2:14.343
141	10.769	2:14.535
61	12.048	2:15.814
92	12.385	2:16.151
161	12.556	2:16.322
56	16.402	2:20.168
95	16.578	2:20.344
29	16.774	2:20.540
166	17.046	2:20.812
90	17.317	2:21.083
9	18.248	2:22.014
55	18.534	2:22.300
18	19.102	2:22.868
120	19.263	2:23.029
39	19.803	2:23.569
152	20.327	2:24.093
47	20.394	2:24.160
142	20.533	2:24.299
122	22.947	2:26.713
94	24.620	2:28.386
51	25.282	2:29.048
30	29.827	2:33.593
386	31.737	2:35.503

LAP 2	@ 13:35:39.997	
NO	BEHIND	LAP TIME
5		1:57.727
52	0.018	1:57.809
124	2.475	1:59.051
173	5.802	2:00.733
66	6.434	2:01.538
57	6.592	2:01.213
97	6.998	2:00.867
87	7.952	2:00.933
159	8.251	2:01.102
8	9.073	2:01.685
59	11.187	2:02.654
40	14.950	2:04.828
75	15.502	2:05.220
74	16.265	2:05.359
112	16.407	2:05.365
77	17.176	2:05.206
141	17.302	2:04.324
192	17.954	2:05.168
69	19.189	2:07.981
61	20.334	2:06.077
161	20.593	2:05.828
29	21.237	2:02.254
92	21.308	2:06.714
95	26.353	2:07.566
56	28.942	2:10.331
166	29.232	2:09.977
9	29.781	2:09.324
90	30.088	2:10.562
55	30.473	2:09.730
120	31.321	2:09.849
152	32.287	2:09.751
39	33.733	2:11.721
18	33.806	2:12.495
142	34.570	2:11.828
47	35.959	2:13.356
122	41.704	2:16.548
51	42.174	2:14.683
94	45.934	2:19.105
30	52.023	2:19.987
386	1:00.551	2:26.605

LAP 3	@ 13:37:37.543	
NO	BEHIND	LAP TIME
5		1:57.546
52	0.773	1:58.301
124	4.109	1:59.180
57	9.349	2:00.303
173	9.443	2:01.187
66	9.676	2:00.788
97	10.108	2:00.656
87	10.891	2:00.485
159	11.245	2:00.540
8	12.577	2:01.050
59	15.933	2:02.292
40	22.263	2:04.859
74	23.545	2:04.826
75	23.849	2:05.893
141	24.051	2:04.295
112	24.325	2:05.464
69	24.832	2:03.189
192	24.927	2:04.519
77	25.321	2:05.691
29	25.778	2:02.087
61	27.879	2:05.091
161	28.223	2:05.176
92	29.875	2:06.113
95	37.432	2:08.625
166	37.776	2:06.090
56	40.120	2:08.724
9	40.910	2:08.675
90	42.352	2:09.810
55	42.761	2:09.834
120	43.566	2:09.791
152	43.655	2:08.914
18	46.379	2:10.119
39	46.943	2:10.756
142	47.251	2:10.227
47	50.247	2:11.834
51	59.910	2:15.282
122	1:00.816	2:16.658
94	1:08.377	2:19.989
30	1:13.470	2:18.993
386	1:29.076	2:26.071

LAP 4	@ 13:39:34.507	
NO	BEHIND	LAP TIME
5		1:56.964
52	0.574	1:56.765
124	7.152	2:00.007
57	12.645	2:00.260
173	12.971	2:00.492
66	13.253	2:00.541
97	13.809	2:00.665
87	14.720	2:00.793
159	15.610	2:01.329
8	20.759	2:05.146
59	20.977	2:02.008
141	29.996	2:02.909
40	30.114	2:04.815
69	30.299	2:02.431
29	30.924	2:02.110
74	31.033	2:04.452
112	31.663	2:04.302
192	32.400	2:04.437
77	32.522	2:04.165
75	33.867	2:06.982
61	36.604	2:05.689
161	36.987	2:05.728
92	38.849	2:05.938
166	46.853	2:06.041
95	48.401	2:07.933
56	51.685	2:08.529
9	52.621	2:08.675
90	54.153	2:08.765
55	54.468	2:08.671
120	56.359	2:09.757
152	56.788	2:10.097
39	1:00.485	2:10.506
142	1:00.533	2:10.246
47	1:05.155	2:11.872
51	1:16.973	2:14.027
122	1:22.396	2:18.544
94	1:32.457	2:21.044
30	1:33.704	2:17.198
18	1:43.051	2:53.636
386	1:57.701	2:25.589

LAP 5	@ 13:41:32.721	
NO	BEHIND	LAP TIME
5		1:58.214
52	0.273	1:57.913
124	9.508	2:00.570
57	15.112	2:00.681
173	15.199	2:00.442
97	15.810	2:00.215
66	16.007	2:00.968
87	16.981	2:00.475
159	17.681	2:00.285
8	24.412	2:01.867
59	24.778	2:02.015
69	32.775	2:00.690
29	32.856	2:00.146
141	33.469	2:01.687
74	35.520	2:02.701
40	35.575	2:03.675
192	36.039	2:01.853
112	36.381	2:02.932
77	36.650	2:02.342
75	40.386	2:04.733
61	42.531	2:04.141
161	42.951	2:04.178
92	46.845	2:06.210
166	53.085	2:04.446
95	58.692	2:08.505
56	1:02.681	2:09.210
9	1:03.510	2:09.103
90	1:03.955	2:08.016
55	1:04.991	2:08.737
120	1:06.792	2:08.647
152	1:08.243	2:09.669
142	1:11.398	2:09.079
39	1:13.919	2:11.648
47	1:18.110	2:11.169
51	1:32.276	2:13.517
122	1:43.830	2:19.648
30	1:52.891	2:17.401
18	1:58.438	2:13.601
94	2:06.990	2:32.747

Weather / Track : Cloudy / Dry

Snetterton 300
Circuit Length = 2.9689 miles
Start: 13:31 Flag 13:41 End: 13:43

Results can be found at www.tsl-timing.com

Printed - 13:46 Saturday, 06 September 2014

BMCRC - MRO Championships 2014 - Rnd 8 @ Snetterton 300

Team Respro MRO 600 inc Clubman & Rookie 600

RACE 3 - LAP ANALYSIS

DIFF = Difference To Personal Best Lap

P1 5 John LEA

LAP	LAP TIME		DIFF	MPH	TIME OF DAY
1 -	2:03.830		6.866	86.31	13:33:42.270
2 -	1:57.727	**(3)**	0.763	90.78	13:35:39.997
3 -	1:57.546	**(2)**	0.582	90.92	13:37:37.543
4 -	***1:56.964***	**(1)**		***91.37***	***13:39:34.507***
5 -	1:58.214		1.250	90.41	13:41:32.721

P2 52 Tommy PHILP

LAP	LAP TIME		DIFF	MPH	TIME OF DAY
1 -	2:03.766		7.001	86.35	13:33:42.206
2 -	1:57.809	**(2)**	1.044	90.72	13:35:40.015
3 -	1:58.301		1.536	90.34	13:37:38.316
4 -	***1:56.765***	**(1)**		***91.53***	***13:39:35.081***
5 -	1:57.913	**(3)**	1.148	90.64	13:41:32.994

P3 124 Tommy MOUNTAIN

LAP	LAP TIME		DIFF	MPH	TIME OF DAY
1 -	2:04.981		5.930	85.51	13:33:43.421
2 -	***1:59.051***	**(1)**		***89.77***	***13:35:42.472***
3 -	1:59.180	**(2)**	0.129	89.68	13:37:41.652
4 -	2:00.007	**(3)**	0.956	89.06	13:39:41.659
5 -	2:00.570		1.519	88.64	13:41:42.229

P4 57 James PUTTRELL

LAP	LAP TIME		DIFF	MPH	TIME OF DAY
1 -	2:06.936		6.676	84.20	13:33:45.376
2 -	2:01.213		0.953	88.17	13:35:46.589
3 -	2:00.303	**(2)**	0.043	88.84	13:37:46.892
4 -	***2:00.260***	**(1)**		***88.87***	***13:39:47.152***
5 -	2:00.681	**(3)**	0.421	88.56	13:41:47.833

P5 173 Stephen DRAPER

LAP	LAP TIME		DIFF	MPH	TIME OF DAY
1 -	2:06.626		6.184	84.40	13:33:45.066
2 -	2:00.733	**(3)**	0.291	88.52	13:35:45.799
3 -	2:01.187		0.745	88.19	13:37:46.986
4 -	2:00.492	**(2)**	0.050	88.70	13:39:47.478
5 -	***2:00.442***	**(1)**		***88.74***	***13:41:47.920***

P6 97 Ben GALLAWAY

LAP	LAP TIME		DIFF	MPH	TIME OF DAY
1 -	2:07.688		7.473	83.70	13:33:46.128
2 -	2:00.867		0.652	88.42	13:35:46.995
3 -	2:00.656	**(2)**	0.441	88.58	13:37:47.651
4 -	2:00.665	**(3)**	0.450	88.57	13:39:48.316
5 -	***2:00.215***	**(1)**		***88.90***	***13:41:48.531***

P7 66 Joe GOGGINS

LAP	LAP TIME		DIFF	MPH	TIME OF DAY
1 -	2:06.453		5.912	84.52	13:33:44.893
2 -	2:01.538		0.997	87.94	13:35:46.431
3 -	2:00.788	**(2)**	0.247	88.48	13:37:47.219
4 -	***2:00.541***	**(1)**		***88.66***	***13:39:47.760***
5 -	2:00.968	**(3)**	0.427	88.35	13:41:48.728

DIFF = Difference To Personal Best Lap

P8 87 Rob EYRE

LAP	LAP TIME		DIFF	MPH	TIME OF DAY
1 -	2:08.576		8.101	83.12	13:33:47.016
2 -	2:00.933		0.458	88.38	13:35:47.949
3 -	2:00.485	**(2)**	0.010	88.70	13:37:48.434
4 -	2:00.793	**(3)**	0.318	88.48	13:39:49.227
5 -	***2:00.475***	**(1)**		***88.71***	***13:41:49.702***

P9 159 Matthew TRUELOVE

LAP	LAP TIME		DIFF	MPH	TIME OF DAY
1 -	2:08.706		8.421	83.04	13:33:47.146
2 -	2:01.102	**(3)**	0.817	88.25	13:35:48.248
3 -	2:00.540	**(2)**	0.255	88.66	13:37:48.788
4 -	2:01.329		1.044	88.09	13:39:50.117
5 -	***2:00.285***	**(1)**		***88.85***	***13:41:50.402***

P10 8 Grant NEWSTEAD

LAP	LAP TIME		DIFF	MPH	TIME OF DAY
1 -	2:08.945		7.895	82.88	13:33:47.385
2 -	2:01.685	**(2)**	0.635	87.83	13:35:49.070
3 -	***2:01.050***	**(1)**		***88.29***	***13:37:50.120***
4 -	2:05.146		4.096	85.40	13:39:55.266
5 -	2:01.867	**(3)**	0.817	87.70	13:41:57.133

P11 59 Simon TUCKER

LAP	LAP TIME		DIFF	MPH	TIME OF DAY
1 -	2:10.090		8.082	82.15	13:33:48.530
2 -	2:02.654		0.646	87.14	13:35:51.184
3 -	2:02.292	**(3)**	0.284	87.39	13:37:53.476
4 -	***2:02.008***	**(1)**		***87.60***	***13:39:55.484***
5 -	2:02.015	**(2)**	0.007	87.59	13:41:57.499

P12 69 Phil SETON

LAP	LAP TIME		DIFF	MPH	TIME OF DAY
1 -	2:12.765		12.075	80.50	13:33:51.205
2 -	2:07.981		7.291	83.51	13:35:59.186
3 -	2:03.189	**(3)**	2.499	86.76	13:38:02.375
4 -	2:02.431	**(2)**	1.741	87.29	13:40:04.806
5 -	***2:00.690***	**(1)**		***88.55***	***13:42:05.496***

P13 29 Mark LISTER

LAP	LAP TIME		DIFF	MPH	TIME OF DAY
1 -	2:20.540		20.394	76.04	13:33:58.980
2 -	2:02.254		2.108	87.42	13:36:01.234
3 -	2:02.087	**(2)**	1.941	87.54	13:38:03.321
4 -	2:02.110	**(3)**	1.964	87.52	13:40:05.431
5 -	***2:00.146***	**(1)**		***88.95***	***13:42:05.577***

P14 141 Ramone DURRANI

LAP	LAP TIME		DIFF	MPH	TIME OF DAY
1 -	2:14.535		12.848	79.44	13:33:52.975
2 -	2:04.324		2.637	85.96	13:35:57.299
3 -	2:04.295	**(3)**	2.608	85.98	13:38:01.594
4 -	2:02.909	**(2)**	1.222	86.95	13:40:04.503
5 -	***2:01.687***	**(1)**		***87.83***	***13:42:06.190***

Weather / Track : Cloudy / Dry

Snetterton 300
Circuit Length = 2.9689 miles
Start: 13:31 Flag 13:41 End: 13:43

BMCRC - MRO Championships 2014 - Rnd 8 @ Snetterton 300

Team Respro MRO 600 inc Clubman & Rookie 600

RACE 3 - LAP ANALYSIS

DIFF = Difference To Personal Best Lap

P15 74 Joe MORPHETT

LAP	LAP TIME		DIFF	MPH	TIME OF DAY
1 -	2:12.463		9.762	80.68	13:33:50.903
2 -	2:05.359		2.658	85.25	13:35:56.262
3 -	2:04.826	(3)	2.125	85.62	13:38:01.088
4 -	2:04.452	(2)	1.751	85.88	13:40:05.540
5 -	***2:02.701***	**(1)**		***87.10***	***13:42:08.241***

P16 40 Dave SHELVEY

LAP	LAP TIME		DIFF	MPH	TIME OF DAY
1 -	2:11.679		8.004	81.16	13:33:50.119
2 -	2:04.828	(3)	1.153	85.62	13:35:54.947
3 -	2:04.859		1.184	85.60	13:37:59.806
4 -	2:04.815	(2)	1.140	85.63	13:40:04.621
5 -	***2:03.675***	**(1)**		***86.42***	***13:42:08.296***

P17 192 Sam FRENCH

LAP	LAP TIME		DIFF	MPH	TIME OF DAY
1 -	2:14.343		12.490	79.55	13:33:52.783
2 -	2:05.168		3.315	85.38	13:35:57.951
3 -	2:04.519	(3)	2.666	85.83	13:38:02.470
4 -	2:04.437	(2)	2.584	85.89	13:40:06.907
5 -	***2:01.853***	**(1)**		***87.71***	***13:42:08.760***

P18 112 James NAGY

LAP	LAP TIME		DIFF	MPH	TIME OF DAY
1 -	2:12.599		9.667	80.60	13:33:51.039
2 -	2:05.365	(3)	2.433	85.25	13:35:56.404
3 -	2:05.464		2.532	85.18	13:38:01.868
4 -	2:04.302	(2)	1.370	85.98	13:40:06.170
5 -	***2:02.932***	**(1)**		***86.94***	***13:42:09.102***

P19 77 Richard HICKLING

LAP	LAP TIME		DIFF	MPH	TIME OF DAY
1 -	2:13.527		11.185	80.04	13:33:51.967
2 -	2:05.206	(3)	2.864	85.36	13:35:57.173
3 -	2:05.691		3.349	85.03	13:38:02.864
4 -	2:04.165	(2)	1.823	86.07	13:40:07.029
5 -	***2:02.342***	**(1)**		***87.36***	***13:42:09.371***

P20 75 Paul GALLAWAY

LAP	LAP TIME		DIFF	MPH	TIME OF DAY
1 -	2:11.839		7.106	81.06	13:33:50.279
2 -	2:05.220	(2)	0.487	85.35	13:35:55.499
3 -	2:05.893	(3)	1.160	84.89	13:38:01.392
4 -	2:06.982		2.249	84.17	13:40:08.374
5 -	***2:04.733***	**(1)**		***85.68***	***13:42:13.107***

P21 61 Olly SAVAGE

LAP	LAP TIME		DIFF	MPH	TIME OF DAY
1 -	2:15.814		11.673	78.69	13:33:54.254
2 -	2:06.077		1.936	84.77	13:36:00.331
3 -	2:05.091	(2)	0.950	85.44	13:38:05.422
4 -	2:05.689	(3)	1.548	85.03	13:40:11.111
5 -	***2:04.141***	**(1)**		***86.09***	***13:42:15.252***

DIFF = Difference To Personal Best Lap

P22 161 Ben SMITH

LAP	LAP TIME		DIFF	MPH	TIME OF DAY
1 -	2:16.322		12.144	78.40	13:33:54.762
2 -	2:05.828		1.650	84.94	13:36:00.590
3 -	2:05.176	(2)	0.998	85.38	13:38:05.766
4 -	2:05.728	(3)	1.550	85.00	13:40:11.494
5 -	***2:04.178***	**(1)**		***86.07***	***13:42:15.672***

P23 92 Ian NEWBY

LAP	LAP TIME		DIFF	MPH	TIME OF DAY
1 -	2:16.151		10.213	78.50	13:33:54.591
2 -	2:06.714		0.776	84.34	13:36:01.305
3 -	2:06.113	(2)	0.175	84.75	13:38:07.418
4 -	***2:05.938***	**(1)**		***84.86***	***13:40:13.356***
5 -	2:06.210	(3)	0.272	84.68	13:42:19.566

P24 166 Dominic PETTIT

LAP	LAP TIME		DIFF	MPH	TIME OF DAY
1 -	2:20.812		16.366	75.90	13:33:59.252
2 -	2:09.977		5.531	82.23	13:36:09.229
3 -	2:06.090	(3)	1.644	84.76	13:38:15.319
4 -	2:06.041	(2)	1.595	84.79	13:40:21.360
5 -	***2:04.446***	**(1)**		***85.88***	***13:42:25.806***

P25 95 James CARTER

LAP	LAP TIME		DIFF	MPH	TIME OF DAY
1 -	2:20.344		12.778	76.15	13:33:58.784
2 -	***2:07.566***	**(1)**		***83.78***	***13:36:06.350***
3 -	2:08.625		1.059	83.09	13:38:14.975
4 -	2:07.933	(2)	0.367	83.54	13:40:22.908
5 -	2:08.505	(3)	0.939	83.17	13:42:31.413

P26 56 Michael MILLS

LAP	LAP TIME		DIFF	MPH	TIME OF DAY
1 -	2:20.168		11.639	76.25	13:33:58.608
2 -	2:10.331		1.802	82.00	13:36:08.939
3 -	2:08.724	(2)	0.195	83.03	13:38:17.663
4 -	***2:08.529***	**(1)**		***83.15***	***13:40:26.192***
5 -	2:09.210	(3)	0.681	82.71	13:42:35.402

P27 9 Chris LAY

LAP	LAP TIME		DIFF	MPH	TIME OF DAY
1 -	2:22.014		13.339	75.26	13:34:00.454
2 -	2:09.324		0.649	82.64	13:36:09.778
3 -	***2:08.675***	**(1)**		***83.06***	***13:38:18.453***
4 -	***2:08.675***	**(1)**		***83.06***	***13:40:27.128***
5 -	2:09.103	(3)	0.428	82.78	13:42:36.231

P28 90 Ben COTGROVE

LAP	LAP TIME		DIFF	MPH	TIME OF DAY
1 -	2:21.083		13.067	75.75	13:33:59.523
2 -	2:10.562		2.546	81.86	13:36:10.085
3 -	2:09.810	(3)	1.794	82.33	13:38:19.895
4 -	2:08.765	(2)	0.749	83.00	13:40:28.660
5 -	***2:08.016***	**(1)**		***83.49***	***13:42:36.676***

Weather / Track : Cloudy / Dry

Snetterton 300
Circuit Length = 2.9689 miles
Start: 13:31 Flag 13:41 End: 13:43

BMCRC - MRO Championships 2014 - Rnd 8 @ Snetterton 300

Team Respro MRO 600 inc Clubman & Rookie 600

RACE 3 - LAP ANALYSIS

DIFF = Difference To Personal Best Lap

P29 55 David MILLS

LAP	LAP TIME		DIFF	MPH	TIME OF DAY
1 -	2:22.300		13.629	75.10	13:34:00.740
2 -	2:09.730	(3)	1.059	82.38	13:36:10.470
3 -	2:09.834		1.163	82.32	13:38:20.304
4 -	***2:08.671***	**(1)**		***83.06***	***13:40:28.975***
5 -	2:08.737	**(2)**	0.066	83.02	13:42:37.712

P30 120 David COMBRINCK

LAP	LAP TIME		DIFF	MPH	TIME OF DAY
1 -	2:23.029		14.382	74.72	13:34:01.469
2 -	2:09.849		1.202	82.31	13:36:11.318
3 -	2:09.791	(3)	1.144	82.34	13:38:21.109
4 -	2:09.757	**(2)**	1.110	82.36	13:40:30.866
5 -	***2:08.647***	**(1)**		***83.08***	***13:42:39.513***

P31 152 Paul GARNER

LAP	LAP TIME		DIFF	MPH	TIME OF DAY
1 -	2:24.093		15.179	74.17	13:34:02.533
2 -	2:09.751	(3)	0.837	82.37	13:36:12.284
3 -	***2:08.914***	**(1)**		***82.90***	***13:38:21.198***
4 -	2:10.097		1.183	82.15	13:40:31.295
5 -	2:09.669	**(2)**	0.755	82.42	13:42:40.964

P32 142 Mick WHALLEY

LAP	LAP TIME		DIFF	MPH	TIME OF DAY
1 -	2:24.299		15.220	74.06	13:34:02.739
2 -	2:11.828		2.749	81.07	13:36:14.567
3 -	2:10.227	**(2)**	1.148	82.07	13:38:24.794
4 -	2:10.246	(3)	1.167	82.06	13:40:35.040
5 -	***2:09.079***	**(1)**		***82.80***	***13:42:44.119***

P33 39 Emma SELWAY

LAP	LAP TIME		DIFF	MPH	TIME OF DAY
1 -	2:23.569		13.063	74.44	13:34:02.009
2 -	2:11.721		1.215	81.14	13:36:13.730
3 -	2:10.756	**(2)**	0.250	81.74	13:38:24.486
4 -	***2:10.506***	**(1)**		***81.89***	***13:40:34.992***
5 -	2:11.648	(3)	1.142	81.18	13:42:46.640

P34 47 David COURT

LAP	LAP TIME		DIFF	MPH	TIME OF DAY
1 -	2:24.160		12.991	74.14	13:34:02.600
2 -	2:13.356		2.187	80.14	13:36:15.956
3 -	2:11.834	**(2)**	0.665	81.07	13:38:27.790
4 -	2:11.872	(3)	0.703	81.04	13:40:39.662
5 -	***2:11.169***	**(1)**		***81.48***	***13:42:50.831***

P35 51 Andy DURANT

LAP	LAP TIME		DIFF	MPH	TIME OF DAY
1 -	2:29.048		15.531	71.70	13:34:07.488
2 -	2:14.683	(3)	1.166	79.35	13:36:22.171
3 -	2:15.282		1.765	79.00	13:38:37.453
4 -	2:14.027	**(2)**	0.510	79.74	13:40:51.480
5 -	***2:13.517***	**(1)**		***80.05***	***13:43:04.997***

DIFF = Difference To Personal Best Lap

P36 122 Paul WILSON

LAP	LAP TIME		DIFF	MPH	TIME OF DAY
1 -	2:26.713		10.165	72.84	13:34:05.153
2 -	***2:16.548***	**(1)**		***78.27***	***13:36:21.701***
3 -	2:16.658	**(2)**	0.110	78.21	13:38:38.359
4 -	2:18.544	(3)	1.996	77.14	13:40:56.903
5 -	2:19.648		3.100	76.53	13:43:16.551

P37 30 Duncan GROVE

LAP	LAP TIME		DIFF	MPH	TIME OF DAY
1 -	2:33.593		16.395	69.58	13:34:12.033
2 -	2:19.987		2.789	76.35	13:36:32.020
3 -	2:18.993	(3)	1.795	76.89	13:38:51.013
4 -	***2:17.198***	**(1)**		***77.90***	***13:41:08.211***
5 -	2:17.401	**(2)**	0.203	77.78	13:43:25.612

P38 18 Jaques HESSE

LAP	LAP TIME		DIFF	MPH	TIME OF DAY
1 -	2:22.868		12.749	74.81	13:34:01.308
2 -	2:12.495	**(2)**	2.376	80.66	13:36:13.803
3 -	***2:10.119***	**(1)**		***82.14***	***13:38:23.922***
4 -	2:53.636		43.517	61.55	13:41:17.558
5 -	2:13.601	(3)	3.482	80.00	13:43:31.159

P39 94 Michael WINDSOR

LAP	LAP TIME		DIFF	MPH	TIME OF DAY
1 -	2:28.386		9.281	72.02	13:34:06.826
2 -	***2:19.105***	**(1)**		***76.83***	***13:36:25.931***
3 -	2:19.989	**(2)**	0.884	76.34	13:38:45.920
4 -	2:21.044	(3)	1.939	75.77	13:41:06.964
5 -	2:32.747		13.642	69.97	13:43:39.711

P40 386 Jayme ROSS

LAP	LAP TIME		DIFF	MPH	TIME OF DAY
1 -	2:35.503		9.914	68.73	13:34:13.943
2 -	2:26.605	(3)	1.016	72.90	13:36:40.548
3 -	2:26.071	**(2)**	0.482	73.17	13:39:06.619
4 -	***2:25.589***	**(1)**		***73.41***	***13:41:32.208***

Weather / Track : Cloudy / Dry

Snetterton 300
Circuit Length = 2.9689 miles
Start: 13:31 Flag 13:41 End: 13:43

BMCRC - MRO Championships 2014 - Rnd 8 @ Snetterton 300

Team Respro MRO 600 inc Clubman & Rookie 600

RACE 12 - GRID

ROW 14		40 386 Jayme ROSS	
ROW 13	39 94 Michael WINDSOR	38 18 Jaques HESSE	37 30 Duncan GROVE
ROW 12	36 122 Paul WILSON	35 51 Andy DURANT	34 47 David COURT
ROW 11	33 39 Emma SELWAY	32 142 Mick WHALLEY	31 152 Paul GARNER
ROW 10	30 120 David COMBRINCK	29 55 David MILLS	28 90 Ben COTGROVE
ROW 9	27 9 Chris LAY	26 56 Michael MILLS	25 95 James CARTER
ROW 8	24 166 Dominic PETTIT	23 92 Ian NEWBY	22 161 Ben SMITH
ROW 7	21 61 Olly SAVAGE	20 75 Paul GALLAWAY	19 77 Richard HICKLING
ROW 6	18 112 James NAGY	17 192 Sam FRENCH	16 40 Dave SHELVEY
ROW 5	15 74 Joe MORPHETT	14 141 Ramone DURRANI	13 29 Mark LISTER
ROW 4	12 69 Phil SETON	11 59 Simon TUCKER	10 8 Grant NEWSTEAD
ROW 3	9 159 Matthew TRUELOVE	8 87 Rob EYRE	7 66 Joe GOGGINS
ROW 2	6 97 Ben GALLAWAY	5 173 Stephen DRAPER	4 57 James PUTTRELL
ROW 1	3 124 Tommy MOUNTAIN	2 52 Tommy PHILP	1 5 John LEA

Pole

Snetterton 300
Circuit Length = 2.9689 miles

These results are provisional until the conclusion of any judicial and technical matters.

Clerk Of Course :		Timekeeper :

Results can be found at www.tsl-timing.com

Printed - 13:47 Saturday, 06 September 2014

BMCRC - MRO Championships 2014 - Rnd 8 @ Snetterton 300

Team Respro MRO 600 inc Clubman & Rookie 600

RACE 12 - CLASSIFICATION

POS	NO	CL	PIC	NAME	ENTRY	LAPS	TIME	GAP	DIFF	MPH	BEST	ON
1	**5**		1	John LEA	Triumph - P.G. Lea Plumbing	**5**	9:45.612			91.25	**1:55.561**	4
2	**52**		2	Tommy PHILP	Yamaha - Berkshire M/Cycles	**5**	9:53.617	**8.005**	8.005	90.02	**1:56.933**	2
3	**69**		3	Phil SETON	Yamaha - Seton Tuning	**5**	10:03.010	**17.398**	9.393	88.62	**1:58.700**	2
4	**57**	C	1	James PUTTRELL	Yamaha -	**5**	10:03.454	**17.842**	0.444	88.55	**1:59.151**	4
5	**124**		4	Tommy MOUNTAIN	Kawasaki -	**5**	10:05.943	**20.331**	2.489	88.19	**1:58.762**	2
6	**173**	R	1	Stephen DRAPER	Suzuki - Draper Racing	**5**	10:08.474	**22.862**	2.531	87.82	**2:00.180**	5
7	**66**	C	2	Joe GOGGINS	Yamaha - Lexicon Racing	**5**	10:09.554	**23.942**	1.080	87.67	**2:00.423**	4
8	**97**	C	3	Ben GALLAWAY	Yamaha - Cornerstone Garage	**5**	10:09.731	**24.119**	0.177	87.64	**1:59.743**	5
9	**87**	C	4	Rob EYRE	Triumph -	**5**	10:12.466	**26.854**	2.735	87.25	**2:00.878**	2
10	**8**	R	2	Grant NEWSTEAD	Yamaha - Tinklers Motorcycles	**5**	10:18.606	**32.994**	6.140	86.38	**2:00.773**	4
11	**59**	C	5	Simon TUCKER	Yamaha - Area 51 Racing	**5**	10:18.912	**33.300**	0.306	86.34	**2:01.132**	4
12	**141**	C	6	Ramone DURRANI	Yamaha - mywallet.com	**5**	10:24.661	**39.049**	5.749	85.55	**2:03.535**	2
13	**192**	R	3	Sam FRENCH	Triumph -	**5**	10:24.903	**39.291**	0.242	85.51	**2:02.494**	3
14	**75**	C	7	Paul GALLAWAY	Yamaha - Cornerstone Garage/TSS	**5**	10:25.053	**39.441**	0.150	85.49	**2:02.762**	2
15	**112**		5	James NAGY	Yamaha - Haybuck Motorcycles	**5**	10:25.301	**39.689**	0.248	85.46	**2:02.852**	3
16	**61**	C	8	Olly SAVAGE	Kawasaki - Validus - IVC	**5**	10:25.522	**39.910**	0.221	85.43	**2:02.638**	5
17	**74**	R	4	Joe MORPHETT	Yamaha -	**5**	10:26.196	**40.584**	0.674	85.34	**2:02.341**	4
18	**40**		6	Dave SHELVEY	Suzuki - Seton Tuning	**5**	10:26.538	**40.926**	0.342	85.29	**2:02.878**	3
19	**161**	R	5	Ben SMITH	Yamaha -	**5**	10:29.744	**44.132**	3.206	84.86	**2:02.947**	4
20	**92**	C	9	Ian NEWBY	Kawasaki -	**5**	10:37.085	**51.473**	7.341	83.88	**2:05.353**	2
21	**95**	R	6	James CARTER	Yamaha -	**5**	10:48.928	**1:03.316**	11.843	82.35	**2:07.476**	4
22	**77**	R	7	Richard HICKLING	Honda -	**5**	10:58.487	**1:12.875**	9.559	81.15	**2:05.861**	2
23	**56**	R	8	Michael MILLS	Yamaha - Area 51 Racing	**5**	11:00.558	**1:14.946**	2.071	80.90	**2:09.038**	5
24	**152**	R	9	Paul GARNER	Yamaha - Area 51 Racing	**5**	11:00.788	**1:15.176**	0.230	80.87	**2:09.067**	5
25	**9**	R	10	Chris LAY	Yamaha -	**5**	11:01.319	**1:15.707**	0.531	80.80	**2:08.993**	5
26	**90**	R	11	Ben COTGROVE	Yamaha -	**5**	11:01.665	**1:16.053**	0.346	80.76	**2:09.101**	5
27	**39**	R	12	Emma SELWAY	Yamaha -	**5**	11:02.194	**1:16.582**	0.529	80.70	**2:09.280**	5
28	**55**	C	10	David MILLS	Suzuki - Area 51 Racing	**5**	11:02.481	**1:16.869**	0.287	80.66	**2:08.986**	5
29	**142**	R	13	Mick WHALLEY	Triumph - Freshfruit	**5**	11:03.641	**1:18.029**	1.160	80.52	**2:09.664**	2
30	**147**	C	11	Sean CHASTON	Yamaha - Hyside M/C's	**5**	11:05.538	**1:19.926**	1.897	80.29	**2:09.438**	5
31	**47**	R	14	David COURT	Kawasaki -	**5**	11:05.680	**1:20.068**	0.142	80.27	**2:09.621**	5
32	**18**	R	15	Jaques HESSE	Kawasaki -	**5**	11:14.429	**1:28.817**	8.749	79.23	**2:11.448**	3
33	**122**	R	16	Paul WILSON	Yamaha -	**5**	11:31.750	**1:46.138**	17.321	77.25	**2:15.644**	2
34	**94**	R	17	Michael WINDSOR	Honda -	**5**	11:33.026	**1:47.414**	1.276	77.11	**2:16.276**	5
35	**51**	R	18	Andy DURANT	Honda -	**5**	11:34.415	**1:48.803**	1.389	76.95	**2:15.275**	4
36	**30**	R	19	Duncan GROVE	Yamaha -	**5**	11:44.916	**1:59.304**	10.501	75.81	**2:17.815**	3
37	**386**	R	20	Jayme ROSS	Yamaha -	**5**	12:00.659	**2:15.047**	15.743	74.15	**2:20.914**	2
					NOT CLASSIFIED							
DNF	**159**	C		Matthew TRUELOVE	Suzuki -	**4**	8:10.503	**1 Lap**	1 Lap	87.16	**2:00.316**	4
DNF	**120**	R		David COMBRINCK	Kawasaki -	**3**	6:39.863	**2 Laps**	1 Lap	80.18	**2:09.667**	3
DNF	**166**	R		Dominic PETTIT	Honda -	**1**	2:14.527	**4 Laps**	2 Laps	79.44	**2:14.527**	1
					FASTEST LAP							
	5			John LEA	Triumph - P.G. Lea Plumbing	**4**	1:55.561		92.48 mph		148.84 kph	
	57	C		James PUTTRELL	Yamaha -	**4**	1:59.151		89.70 mph		144.36 kph	
	173	R		Stephen DRAPER	Suzuki - Draper Racing	**5**	2:00.180		88.93 mph		143.12 kph	

Weather / Track : Cloudy / Dry

These results are provisional until the conclusion of any judicial and technical matters.

Snetterton 300
Circuit Length = 2.9689 miles
Start: 16:26 Flag 16:36 End: 16:38

Clerk Of Course :		Timekeeper :

Results can be found at www.tsl-timing.com

Printed - 16:38 Saturday, 06 September 2014

BMCRC - MRO Championships 2014 - Rnd 8 @ Snetterton 300

Team Respro MRO 600 inc Clubman & Rookie 600

RACE 12 - LAP CHART

LAP 1 @ 16:28:37.834		
NO	BEHIND	LAP TIME
5		2:01.752
52	0.857	2:02.609
124	1.551	2:03.303
57	3.822	2:05.574
69	4.496	2:06.248
173	4.946	2:06.698
66	4.958	2:06.710
97	5.375	2:07.127
87	6.115	2:07.867
159	6.425	2:08.177
141	6.932	2:08.684
59	7.687	2:09.439
8	8.156	2:09.908
75	8.725	2:10.477
112	9.787	2:11.539
74	9.823	2:11.575
40	10.382	2:12.134
192	10.391	2:12.143
92	11.737	2:13.489
61	11.784	2:13.536
161	12.011	2:13.763
166	12.775	2:14.527
77	13.633	2:15.385
95	14.494	2:16.246
56	17.182	2:18.934
90	17.744	2:19.496
9	18.290	2:20.042
120	18.538	2:20.290
39	18.674	2:20.426
152	18.975	2:20.727
55	19.525	2:21.277
47	20.276	2:22.028
142	20.365	2:22.117
18	21.714	2:23.466
147	22.062	2:23.814
122	22.939	2:24.691
94	24.696	2:26.448
51	25.540	2:27.292
386	29.816	2:31.568
30	29.983	2:31.735

LAP 2 @ 16:30:33.969		
NO	BEHIND	LAP TIME
5		1:56.135
52	1.655	1:56.933
124	4.178	1:58.762
69	7.061	1:58.700
57	7.315	1:59.628
173	9.290	2:00.479
66	9.868	2:01.045
87	10.858	2:00.878
97	10.879	2:01.639
159	11.379	2:01.089
141	14.332	2:03.535
59	14.557	2:03.005
8	14.830	2:02.809
75	15.352	2:02.762
112	17.123	2:03.471
40	17.992	2:03.745
192	18.331	2:04.075
74	18.748	2:05.060
61	19.390	2:03.741
92	20.955	2:05.353
161	21.072	2:05.196
77	23.359	2:05.861
95	27.586	2:09.227
56	31.684	2:10.637
120	32.309	2:09.906
152	32.619	2:09.779
9	32.626	2:10.471
90	33.051	2:11.442
39	33.477	2:10.938
142	33.894	2:09.664
55	34.487	2:11.097
47	36.536	2:12.395
18	38.054	2:12.475
147	38.255	2:12.328
122	42.448	2:15.644
94	45.578	2:17.017
51	45.972	2:16.567
30	51.669	2:17.821
386	54.595	2:20.914

LAP 3 @ 16:32:29.843		
NO	BEHIND	LAP TIME
5		1:55.874
52	3.965	1:58.184
124	8.933	2:00.629
69	10.571	1:59.384
57	10.757	1:59.316
173	14.055	2:00.639
66	14.769	2:00.775
87	15.926	2:00.942
97	15.971	2:00.966
159	16.426	2:00.921
59	22.166	2:03.483
8	22.239	2:03.283
141	22.770	2:04.312
75	23.286	2:03.808
112	24.101	2:02.852
192	24.951	2:02.494
40	24.996	2:02.878
74	25.931	2:03.057
61	26.324	2:02.808
161	29.382	2:04.184
92	31.298	2:06.217
95	39.442	2:07.730
120	46.102	2:09.667
56	47.299	2:11.489
152	47.570	2:10.825
77	47.599	2:20.114
9	48.146	2:11.394
90	48.265	2:11.088
39	48.900	2:11.297
142	49.245	2:11.225
55	49.346	2:10.733
47	51.428	2:10.766
147	52.568	2:10.187
18	53.628	2:11.448
122	1:03.892	2:17.318
94	1:06.322	2:16.618
51	1:06.461	2:16.363
30	1:13.610	2:17.815
386	1:20.808	2:22.087

LAP 4 @ 16:34:25.404		
NO	BEHIND	LAP TIME
5		1:55.561
52	5.695	1:57.291
124	13.979	2:00.607
69	14.093	1:59.083
57	14.347	1:59.151
173	18.972	2:00.478
66	19.631	2:00.423
97	20.666	2:00.256
159	21.181	2:00.316
87	21.751	2:01.386
8	27.451	2:00.773
59	27.737	2:01.132
141	31.557	2:04.348
75	31.924	2:04.199
192	32.188	2:02.798
112	32.419	2:03.879
74	32.711	2:02.341
40	33.353	2:03.918
61	33.562	2:02.799
161	36.768	2:02.947
92	41.372	2:05.635
95	51.357	2:07.476
77	1:02.147	2:10.109
56	1:02.198	2:10.460
152	1:02.399	2:10.390
9	1:03.004	2:10.419
90	1:03.242	2:10.538
39	1:03.592	2:10.253
55	1:04.173	2:10.388
142	1:04.469	2:10.785
47	1:06.737	2:10.870
147	1:06.778	2:09.771
18	1:10.834	2:12.767
122	1:25.639	2:17.308
51	1:26.175	2:15.275
94	1:27.428	2:16.667
30	1:36.418	2:18.369
386	1:48.340	2:23.093

LAP 5 @ 16:36:21.694		
NO	BEHIND	LAP TIME
5		1:56.290
52	8.005	1:58.600
69	17.398	1:59.595
57	17.842	1:59.785
124	20.331	2:02.642
173	22.862	2:00.180
66	23.942	2:00.601
97	24.119	1:59.743
87	26.854	2:01.393
8	32.994	2:01.833
59	33.300	2:01.853
141	39.049	2:03.782
192	39.291	2:03.393
75	39.441	2:03.807
112	39.689	2:03.560
61	39.910	2:02.638
74	40.584	2:04.163
40	40.926	2:03.863
161	44.132	2:03.654
92	51.473	2:06.391
95	1:03.316	2:08.249
77	1:12.875	2:07.018
56	1:14.946	2:09.038
152	1:15.176	2:09.067
9	1:15.707	2:08.993
90	1:16.053	2:09.101
39	1:16.582	2:09.280
55	1:16.869	2:08.986
142	1:18.029	2:09.850
147	1:19.926	2:09.438
47	1:20.068	2:09.621
18	1:28.817	2:14.273
122	1:46.138	2:16.789
94	1:47.414	2:16.276
51	1:48.803	2:18.918
30	1:59.304	2:19.176
386	2:15.047	2:22.997

Weather / Track : Cloudy / Dry

Snetterton 300
Circuit Length = 2.9689 miles
Start: 16:26 Flag 16:36 End: 16:38

Results can be found at www.tsl-timing.com

Printed - 16:40 Saturday, 06 September 2014

BMCRC - MRO Championships 2014 - Rnd 8 @ Snetterton 300

Team Respro MRO 600 inc Clubman & Rookie 600

RACE 12 - LAP ANALYSIS

DIFF = Difference To Personal Best Lap

P1 5 John LEA

LAP	LAP TIME		DIFF	MPH	TIME OF DAY
1 -	2:01.752		6.191	87.78	16:28:37.834
2 -	1:56.135	(3)	0.574	92.03	16:30:33.969
3 -	1:55.874	(2)	0.313	92.23	16:32:29.843
4 -	***1:55.561***	**(1)**		***92.48***	***16:34:25.404***
5 -	1:56.290		0.729	91.90	16:36:21.694

P2 52 Tommy PHILP

LAP	LAP TIME		DIFF	MPH	TIME OF DAY
1 -	2:02.609		5.676	87.17	16:28:38.691
2 -	***1:56.933***	**(1)**		***91.40***	***16:30:35.624***
3 -	1:58.184	(3)	1.251	90.43	16:32:33.808
4 -	1:57.291	(2)	0.358	91.12	16:34:31.099
5 -	1:58.600		1.667	90.11	16:36:29.699

P3 69 Phil SETON

LAP	LAP TIME		DIFF	MPH	TIME OF DAY
1 -	2:06.248		7.548	84.65	16:28:42.330
2 -	***1:58.700***	**(1)**		***90.04***	***16:30:41.030***
3 -	1:59.384	(3)	0.684	89.52	16:32:40.414
4 -	1:59.083	(2)	0.383	89.75	16:34:39.497
5 -	1:59.595		0.895	89.36	16:36:39.092

P4 57 James PUTTRELL

LAP	LAP TIME		DIFF	MPH	TIME OF DAY
1 -	2:05.574		6.423	85.11	16:28:41.656
2 -	1:59.628	(3)	0.477	89.34	16:30:41.284
3 -	1:59.316	(2)	0.165	89.57	16:32:40.600
4 -	***1:59.151***	**(1)**		***89.70***	***16:34:39.751***
5 -	1:59.785		0.634	89.22	16:36:39.536

P5 124 Tommy MOUNTAIN

LAP	LAP TIME		DIFF	MPH	TIME OF DAY
1 -	2:03.303		4.541	86.68	16:28:39.385
2 -	***1:58.762***	**(1)**		***89.99***	***16:30:38.147***
3 -	2:00.629	(3)	1.867	88.60	16:32:38.776
4 -	2:00.607	(2)	1.845	88.61	16:34:39.383
5 -	2:02.642		3.880	87.14	16:36:42.025

P6 173 Stephen DRAPER

LAP	LAP TIME		DIFF	MPH	TIME OF DAY
1 -	2:06.698		6.518	84.35	16:28:42.780
2 -	2:00.479	(3)	0.299	88.71	16:30:43.259
3 -	2:00.639		0.459	88.59	16:32:43.898
4 -	2:00.478	(2)	0.298	88.71	16:34:44.376
5 -	***2:00.180***	**(1)**		***88.93***	***16:36:44.556***

P7 66 Joe GOGGINS

LAP	LAP TIME		DIFF	MPH	TIME OF DAY
1 -	2:06.710		6.287	84.35	16:28:42.792
2 -	2:01.045		0.622	88.29	16:30:43.837
3 -	2:00.775	(3)	0.352	88.49	16:32:44.612
4 -	***2:00.423***	**(1)**		***88.75***	***16:34:45.035***
5 -	2:00.601	(2)	0.178	88.62	16:36:45.636

DIFF = Difference To Personal Best Lap

P8 97 Ben GALLAWAY

LAP	LAP TIME		DIFF	MPH	TIME OF DAY
1 -	2:07.127		7.384	84.07	16:28:43.209
2 -	2:01.639		1.896	87.86	16:30:44.848
3 -	2:00.966	(3)	1.223	88.35	16:32:45.814
4 -	2:00.256	(2)	0.513	88.87	16:34:46.070
5 -	***1:59.743***	**(1)**		***89.25***	***16:36:45.813***

P9 87 Rob EYRE

LAP	LAP TIME		DIFF	MPH	TIME OF DAY
1 -	2:07.867		6.989	83.58	16:28:43.949
2 -	***2:00.878***	**(1)**		***88.42***	***16:30:44.827***
3 -	2:00.942	(2)	0.064	88.37	16:32:45.769
4 -	2:01.386	(3)	0.508	88.05	16:34:47.155
5 -	2:01.393		0.515	88.04	16:36:48.548

P10 8 Grant NEWSTEAD

LAP	LAP TIME		DIFF	MPH	TIME OF DAY
1 -	2:09.908		9.135	82.27	16:28:45.990
2 -	2:02.809	(3)	2.036	87.03	16:30:48.799
3 -	2:03.283		2.510	86.69	16:32:52.082
4 -	***2:00.773***	**(1)**		***88.49***	***16:34:52.855***
5 -	2:01.833	(2)	1.060	87.72	16:36:54.688

P11 59 Simon TUCKER

LAP	LAP TIME		DIFF	MPH	TIME OF DAY
1 -	2:09.439		8.307	82.57	16:28:45.521
2 -	2:03.005	(3)	1.873	86.89	16:30:48.526
3 -	2:03.483		2.351	86.55	16:32:52.009
4 -	***2:01.132***	**(1)**		***88.23***	***16:34:53.141***
5 -	2:01.853	(2)	0.721	87.71	16:36:54.994

P12 141 Ramone DURRANI

LAP	LAP TIME		DIFF	MPH	TIME OF DAY
1 -	2:08.684		5.149	83.05	16:28:44.766
2 -	***2:03.535***	**(1)**		***86.51***	***16:30:48.301***
3 -	2:04.312	(3)	0.777	85.97	16:32:52.613
4 -	2:04.348		0.813	85.95	16:34:56.961
5 -	2:03.782	(2)	0.247	86.34	16:37:00.743

P13 192 Sam FRENCH

LAP	LAP TIME		DIFF	MPH	TIME OF DAY
1 -	2:12.143		9.649	80.88	16:28:48.225
2 -	2:04.075		1.581	86.14	16:30:52.300
3 -	***2:02.494***	**(1)**		***87.25***	***16:32:54.794***
4 -	2:02.798	(2)	0.304	87.03	16:34:57.592
5 -	2:03.393	(3)	0.899	86.61	16:37:00.985

P14 75 Paul GALLAWAY

LAP	LAP TIME		DIFF	MPH	TIME OF DAY
1 -	2:10.477		7.715	81.91	16:28:46.559
2 -	***2:02.762***	**(1)**		***87.06***	***16:30:49.321***
3 -	2:03.808	(3)	1.046	86.32	16:32:53.129
4 -	2:04.199		1.437	86.05	16:34:57.328
5 -	2:03.807	(2)	1.045	86.32	16:37:01.135

Weather / Track : Cloudy / Dry

Snetterton 300
Circuit Length = 2.9689 miles
Start: 16:26 Flag 16:36 End: 16:38

BMCRC - MRO Championships 2014 - Rnd 8 @ Snetterton 300

Team Respro MRO 600 inc Clubman & Rookie 600

RACE 12 - LAP ANALYSIS

DIFF = Difference To Personal Best Lap

P15 112 James NAGY

LAP	LAP TIME		DIFF	MPH	TIME OF DAY
1 -	2:11.539		8.687	81.25	16:28:47.621
2 -	2:03.471	**(2)**	0.619	86.56	16:30:51.092
3 -	***2:02.852***	**(1)**		***86.99***	***16:32:53.944***
4 -	2:03.879		1.027	86.27	16:34:57.823
5 -	2:03.560	**(3)**	0.708	86.50	16:37:01.383

P16 61 Olly SAVAGE

LAP	LAP TIME		DIFF	MPH	TIME OF DAY
1 -	2:13.536		10.898	80.03	16:28:49.618
2 -	2:03.741		1.103	86.37	16:30:53.359
3 -	2:02.808	**(3)**	0.170	87.03	16:32:56.167
4 -	2:02.799	**(2)**	0.161	87.03	16:34:58.966
5 -	***2:02.638***	**(1)**		***87.15***	***16:37:01.604***

P17 74 Joe MORPHETT

LAP	LAP TIME		DIFF	MPH	TIME OF DAY
1 -	2:11.575		9.234	81.23	16:28:47.657
2 -	2:05.060		2.719	85.46	16:30:52.717
3 -	2:03.057	**(2)**	0.716	86.85	16:32:55.774
4 -	***2:02.341***	**(1)**		***87.36***	***16:34:58.115***
5 -	2:04.163	**(3)**	1.822	86.08	16:37:02.278

P18 40 Dave SHELVEY

LAP	LAP TIME		DIFF	MPH	TIME OF DAY
1 -	2:12.134		9.256	80.88	16:28:48.216
2 -	2:03.745	**(2)**	0.867	86.37	16:30:51.961
3 -	***2:02.878***	**(1)**		***86.98***	***16:32:54.839***
4 -	2:03.918		1.040	86.25	16:34:58.757
5 -	2:03.863	**(3)**	0.985	86.28	16:37:02.620

P19 161 Ben SMITH

LAP	LAP TIME		DIFF	MPH	TIME OF DAY
1 -	2:13.763		10.816	79.90	16:28:49.845
2 -	2:05.196		2.249	85.37	16:30:55.041
3 -	2:04.184	**(3)**	1.237	86.06	16:32:59.225
4 -	***2:02.947***	**(1)**		***86.93***	***16:35:02.172***
5 -	2:03.654	**(2)**	0.707	86.43	16:37:05.826

P20 92 Ian NEWBY

LAP	LAP TIME		DIFF	MPH	TIME OF DAY
1 -	2:13.489		8.136	80.06	16:28:49.571
2 -	***2:05.353***	**(1)**		***85.26***	***16:30:54.924***
3 -	2:06.217	**(3)**	0.864	84.68	16:33:01.141
4 -	2:05.635	**(2)**	0.282	85.07	16:35:06.776
5 -	2:06.391		1.038	84.56	16:37:13.167

P21 95 James CARTER

LAP	LAP TIME		DIFF	MPH	TIME OF DAY
1 -	2:16.246		8.770	78.44	16:28:52.328
2 -	2:09.227		1.751	82.70	16:31:01.555
3 -	2:07.730	**(2)**	0.254	83.67	16:33:09.285
4 -	***2:07.476***	**(1)**		***83.84***	***16:35:16.761***
5 -	2:08.249	**(3)**	0.773	83.33	16:37:25.010

DIFF = Difference To Personal Best Lap

P22 77 Richard HICKLING

LAP	LAP TIME		DIFF	MPH	TIME OF DAY
1 -	2:15.385		9.524	78.94	16:28:51.467
2 -	***2:05.861***	**(1)**		***84.91***	***16:30:57.328***
3 -	2:20.114		14.253	76.28	16:33:17.442
4 -	2:10.109	**(3)**	4.248	82.14	16:35:27.551
5 -	2:07.018	**(2)**	1.157	84.14	16:37:34.569

P23 56 Michael MILLS

LAP	LAP TIME		DIFF	MPH	TIME OF DAY
1 -	2:18.934		9.896	76.92	16:28:55.016
2 -	2:10.637	**(3)**	1.599	81.81	16:31:05.653
3 -	2:11.489		2.451	81.28	16:33:17.142
4 -	2:10.460	**(2)**	1.422	81.92	16:35:27.602
5 -	***2:09.038***	**(1)**		***82.82***	***16:37:36.640***

P24 152 Paul GARNER

LAP	LAP TIME		DIFF	MPH	TIME OF DAY
1 -	2:20.727		11.660	75.94	16:28:56.809
2 -	2:09.779	**(2)**	0.712	82.35	16:31:06.588
3 -	2:10.825		1.758	81.69	16:33:17.413
4 -	2:10.390	**(3)**	1.323	81.97	16:35:27.803
5 -	***2:09.067***	**(1)**		***82.81***	***16:37:36.870***

P25 9 Chris LAY

LAP	LAP TIME		DIFF	MPH	TIME OF DAY
1 -	2:20.042		11.049	76.32	16:28:56.124
2 -	2:10.471	**(3)**	1.478	81.91	16:31:06.595
3 -	2:11.394		2.401	81.34	16:33:17.989
4 -	2:10.419	**(2)**	1.426	81.95	16:35:28.408
5 -	***2:08.993***	**(1)**		***82.85***	***16:37:37.401***

P26 90 Ben COTGROVE

LAP	LAP TIME		DIFF	MPH	TIME OF DAY
1 -	2:19.496		10.395	76.61	16:28:55.578
2 -	2:11.442		2.341	81.31	16:31:07.020
3 -	2:11.088	**(3)**	1.987	81.53	16:33:18.108
4 -	2:10.538	**(2)**	1.437	81.87	16:35:28.646
5 -	***2:09.101***	**(1)**		***82.78***	***16:37:37.747***

P27 39 Emma SELWAY

LAP	LAP TIME		DIFF	MPH	TIME OF DAY
1 -	2:20.426		11.146	76.11	16:28:56.508
2 -	2:10.938	**(3)**	1.658	81.62	16:31:07.446
3 -	2:11.297		2.017	81.40	16:33:18.743
4 -	2:10.253	**(2)**	0.973	82.05	16:35:28.996
5 -	***2:09.280***	**(1)**		***82.67***	***16:37:38.276***

P28 55 David MILLS

LAP	LAP TIME		DIFF	MPH	TIME OF DAY
1 -	2:21.277		12.291	75.65	16:28:57.359
2 -	2:11.097		2.111	81.52	16:31:08.456
3 -	2:10.733	**(3)**	1.747	81.75	16:33:19.189
4 -	2:10.388	**(2)**	1.402	81.97	16:35:29.577
5 -	***2:08.986***	**(1)**		***82.86***	***16:37:38.563***

Weather / Track : Cloudy / Dry

Snetterton 300
Circuit Length = 2.9689 miles
Start: 16:26 Flag 16:36 End: 16:38

BMCRC - MRO Championships 2014 - Rnd 8 @ Snetterton 300

Team Respro MRO 600 inc Clubman & Rookie 600

RACE 12 - LAP ANALYSIS

DIFF = Difference To Personal Best Lap

P29 142 Mick WHALLEY

LAP	LAP TIME		DIFF	MPH	TIME OF DAY
1 -	2:22.117		12.453	75.20	16:28:58.199
2 -	***2:09.664***	**(1)**		***82.42***	***16:31:07.863***
3 -	2:11.225		1.561	81.44	16:33:19.088
4 -	2:10.785	**(3)**	1.121	81.72	16:35:29.873
5 -	2:09.850	**(2)**	0.186	82.31	16:37:39.723

P30 147 Sean CHASTON

LAP	LAP TIME		DIFF	MPH	TIME OF DAY
1 -	2:23.814		14.376	74.31	16:28:59.896
2 -	2:12.328		2.890	80.76	16:31:12.224
3 -	2:10.187	**(3)**	0.749	82.09	16:33:22.411
4 -	2:09.771	**(2)**	0.333	82.36	16:35:32.182
5 -	***2:09.438***	**(1)**		***82.57***	***16:37:41.620***

P31 47 David COURT

LAP	LAP TIME		DIFF	MPH	TIME OF DAY
1 -	2:22.028		12.407	75.25	16:28:58.110
2 -	2:12.395		2.774	80.72	16:31:10.505
3 -	2:10.766	**(2)**	1.145	81.73	16:33:21.271
4 -	2:10.870	**(3)**	1.249	81.66	16:35:32.141
5 -	***2:09.621***	**(1)**		***82.45***	***16:37:41.762***

P32 18 Jaques HESSE

LAP	LAP TIME		DIFF	MPH	TIME OF DAY
1 -	2:23.466		12.018	74.49	16:28:59.548
2 -	2:12.475	**(2)**	1.027	80.67	16:31:12.023
3 -	***2:11.448***	**(1)**		***81.31***	***16:33:23.471***
4 -	2:12.767	**(3)**	1.319	80.50	16:35:36.238
5 -	2:14.273		2.825	79.59	16:37:50.511

P33 122 Paul WILSON

LAP	LAP TIME		DIFF	MPH	TIME OF DAY
1 -	2:24.691		9.047	73.86	16:29:00.773
2 -	***2:15.644***	**(1)**		***78.79***	***16:31:16.417***
3 -	2:17.318		1.674	77.83	16:33:33.735
4 -	2:17.308	**(3)**	1.664	77.84	16:35:51.043
5 -	2:16.789	**(2)**	1.145	78.13	16:38:07.832

P34 94 Michael WINDSOR

LAP	LAP TIME		DIFF	MPH	TIME OF DAY
1 -	2:26.448		10.172	72.98	16:29:02.530
2 -	2:17.017		0.741	78.00	16:31:19.547
3 -	2:16.618	**(2)**	0.342	78.23	16:33:36.165
4 -	2:16.667	**(3)**	0.391	78.20	16:35:52.832
5 -	***2:16.276***	**(1)**		***78.42***	***16:38:09.108***

P35 51 Andy DURANT

LAP	LAP TIME		DIFF	MPH	TIME OF DAY
1 -	2:27.292		12.017	72.56	16:29:03.374
2 -	2:16.567	**(3)**	1.292	78.26	16:31:19.941
3 -	2:16.363	**(2)**	1.088	78.37	16:33:36.304
4 -	***2:15.275***	**(1)**		***79.01***	***16:35:51.579***
5 -	2:18.918		3.643	76.93	16:38:10.497

DIFF = Difference To Personal Best Lap

P36 30 Duncan GROVE

LAP	LAP TIME		DIFF	MPH	TIME OF DAY
1 -	2:31.735		13.920	70.43	16:29:07.817
2 -	2:17.821	**(2)**	0.006	77.55	16:31:25.638
3 -	***2:17.815***	**(1)**		***77.55***	***16:33:43.453***
4 -	2:18.369	**(3)**	0.554	77.24	16:36:01.822
5 -	2:19.176		1.361	76.79	16:38:20.998

P37 386 Jayme ROSS

LAP	LAP TIME		DIFF	MPH	TIME OF DAY
1 -	2:31.568		10.654	70.51	16:29:07.650
2 -	***2:20.914***	**(1)**		***75.84***	***16:31:28.564***
3 -	2:22.087	**(2)**	1.173	75.22	16:33:50.651
4 -	2:23.093		2.179	74.69	16:36:13.744
5 -	2:22.997	**(3)**	2.083	74.74	16:38:36.741

P38 159 Matthew TRUELOVE

LAP	LAP TIME		DIFF	MPH	TIME OF DAY
1 -	2:08.177		7.861	83.38	16:28:44.259
2 -	2:01.089	**(3)**	0.773	88.26	16:30:45.348
3 -	2:00.921	**(2)**	0.605	88.38	16:32:46.269
4 -	***2:00.316***	**(1)**		***88.83***	***16:34:46.585***

P39 120 David COMBRINCK

LAP	LAP TIME		DIFF	MPH	TIME OF DAY
1 -	2:20.290	**(3)**	10.623	76.18	16:28:56.372
2 -	2:09.906	**(2)**	0.239	82.27	16:31:06.278
3 -	***2:09.667***	**(1)**		***82.42***	***16:33:15.945***

P40 166 Dominic PETTIT

LAP	LAP TIME		DIFF	MPH	TIME OF DAY
1 -	***2:14.527***	**(1)**		***79.44***	***16:28:50.609***

Weather / Track : Cloudy / Dry

Snetterton 300
Circuit Length = 2.9689 miles
Start: 16:26 Flag 16:36 End: 16:38

BMCRC - MRO Championships 2014 - Rnd 8 @ Snetterton 300

Team Respro MRO 600 inc Clubman & Rookie 600

RACE 3 - GRID



Snetterton 300
Circuit Length = 2.9689 miles

These results are provisional until the conclusion of any judicial and technical matters.

Clerk Of Course :		Timekeeper :

Results can be found at www.tsl-timing.com

Printed - 16:41 Saturday, 06 September 2014

BMCRC - MRO Championships 2014 - Rnd 8 @ Snetterton 300

Team Respro MRO 600 inc Clubman & Rookie 600

RACE 3 - CLASSIFICATION

POS	NO	CL	PIC	NAME	ENTRY	LAPS	TIME	GAP	DIFF	MPH	BEST	ON
1	**5**		1	John LEA	Triumph - P.G. Lea Plumbing	**4**	7:50.090			90.94	**1:56.212**	4
2	**52**		2	Tommy PHILP	Yamaha - Berkshire M/Cycles	**4**	7:55.792	**5.702**	5.702	89.85	**1:57.058**	3
3	**69**		3	Phil SETON	Yamaha - Seton Tuning	**4**	8:02.837	**12.747**	7.045	88.54	**1:58.565**	3
4	**173**	R	1	Stephen DRAPER	Suzuki - Draper Racing	**4**	8:03.696	**13.606**	0.859	88.38	**1:59.118**	4
5	**66**	C	1	Joe GOGGINS	Yamaha - Lexicon Racing	**4**	8:04.310	**14.220**	0.614	88.27	**1:58.872**	4
6	**57**	C	2	James PUTTRELL	Yamaha -	**4**	8:07.149	**17.059**	2.839	87.76	**1:59.775**	3
7	**97**	C	3	Ben GALLAWAY	Yamaha - Cornerstone Garage	**4**	8:07.991	**17.901**	0.842	87.60	**1:59.570**	3
8	**8**	R	2	Grant NEWSTEAD	Yamaha - Tinklers Motorcycles	**4**	8:08.216	**18.126**	0.225	87.56	**1:59.426**	4
9	**59**	C	4	Simon TUCKER	Yamaha - Area 51 Racing	**4**	8:09.056	**18.966**	0.840	87.41	**1:59.908**	3
10	**75**	C	5	Paul GALLAWAY	Yamaha - Cornerstone Garage/TSS	**4**	8:14.317	**24.227**	5.261	86.48	**2:01.053**	4
11	**87**	C	6	Rob EYRE	Triumph -	**4**	8:14.403	**24.313**	0.086	86.47	**2:01.517**	3
12	**159**	C	7	Matthew TRUELOVE	Suzuki -	**4**	8:15.296	**25.206**	0.893	86.31	**1:59.817**	4
13	**141**	C	8	Ramone DURRANI	Yamaha - mywallet.com	**4**	8:16.435	**26.345**	1.139	86.11	**2:01.314**	4
14	**61**	C	9	Olly SAVAGE	Kawasaki - Validus - IVC	**4**	8:16.888	**26.798**	0.453	86.04	**2:01.046**	4
15	**192**	R	3	Sam FRENCH	Triumph -	**4**	8:22.258	**32.168**	5.370	85.12	**2:03.518**	4
16	**161**	R	4	Ben SMITH	Yamaha -	**4**	8:22.637	**32.547**	0.379	85.05	**2:02.597**	4
17	**77**	R	5	Richard HICKLING	Honda -	**4**	8:22.693	**32.603**	0.056	85.04	**2:02.898**	4
18	**92**	C	10	Ian NEWBY	Kawasaki -	**4**	8:27.182	**37.092**	4.489	84.29	**2:03.916**	4
19	**166**	R	6	Dominic PETTIT	Honda -	**4**	8:31.188	**41.098**	4.006	83.63	**2:04.607**	4
20	**142**	R	7	Mick WHALLEY	Triumph - Freshfruit	**4**	8:33.823	**43.733**	2.635	83.20	**2:05.399**	2
21	**56**	R	8	Michael MILLS	Yamaha - Area 51 Racing	**4**	8:35.001	**44.911**	1.178	83.01	**2:06.153**	4
22	**39**	R	9	Emma SELWAY	Yamaha -	**4**	8:36.053	**45.963**	1.052	82.84	**2:06.178**	2
23	**9**	R	10	Chris LAY	Yamaha -	**4**	8:38.444	**48.354**	2.391	82.46	**2:05.852**	3
24	**90**	R	11	Ben COTGROVE	Yamaha -	**4**	8:39.257	**49.167**	0.813	82.33	**2:06.070**	4
25	**95**	R	12	James CARTER	Yamaha -	**4**	8:42.849	**52.759**	3.592	81.76	**2:06.078**	3
26	**55**	C	11	David MILLS	Suzuki - Area 51 Racing	**4**	8:51.352	**1:01.262**	8.503	80.45	**2:08.845**	4
27	**152**	R	13	Paul GARNER	Yamaha - Area 51 Racing	**4**	8:56.203	**1:06.113**	4.851	79.73	**2:10.568**	2
28	**51**	R	14	Andy DURANT	Honda -	**4**	9:00.612	**1:10.522**	4.409	79.08	**2:11.918**	4
29	**122**	R	15	Paul WILSON	Yamaha -	**4**	9:09.425	**1:19.335**	8.813	77.81	**2:14.436**	4
30	**30**	R	16	Duncan GROVE	Yamaha -	**4**	9:25.587	**1:35.497**	16.162	75.58	**2:17.006**	4

NOT CLASSIFIED

DNF	**47**	R		David COURT	Kawasaki -	**2**	4:29.497	**2 Laps**	2 Laps	79.31	**2:10.166**	2
DNF	**74**	R		Joe MORPHETT	Yamaha -	**1**	2:09.426	**3 Laps**	1 Lap	82.58	**2:09.426**	1

FASTEST LAP

5		John LEA	Triumph - P.G. Lea Plumbing	**4**	1:56.212	91.97 mph	148.01 kph	
66	C	Joe GOGGINS	Yamaha - Lexicon Racing	**4**	1:58.872	89.91 mph	144.70 kph	
173	R	Stephen DRAPER	Suzuki - Draper Racing	**4**	1:59.118	89.72 mph	144.40 kph	

Weather / Track : Cloudy / Dry

These results are provisional until the conclusion of any judicial and technical matters.

Snetterton 300
Circuit Length = 2.9689 miles
Start: 10:51 Flag 10:59 End: 11:00

Clerk Of Course :		Timekeeper :

Results can be found at www.tsl-timing.com

Printed - 11:00 Sunday, 07 September 2014

BMCRC - MRO Championships 2014 - Rnd 8 @ Snetterton 300

Team Respro MRO 600 inc Clubman & Rookie 600

RACE 3 - LAP CHART

LAP 1	@ 10:53:14.939	
NO	BEHIND	LAP TIME
5		2:00.943
52	1.338	2:02.281
173	4.848	2:05.791
66	5.171	2:06.114
69	5.483	2:06.426
57	5.653	2:06.596
59	5.836	2:06.779
97	7.317	2:08.260
8	7.821	2:08.764
75	8.190	2:09.133
87	8.287	2:09.230
74	8.483	2:09.426
141	10.018	2:10.961
192	10.074	2:11.017
161	10.685	2:11.628
61	10.885	2:11.828
92	11.432	2:12.375
159	11.623	2:12.566
77	11.663	2:12.606
95	13.474	2:14.417
56	13.550	2:14.493
166	13.901	2:14.844
142	14.070	2:15.013
39	15.970	2:16.913
90	16.581	2:17.524
9	17.091	2:18.034
152	17.484	2:18.427
47	18.388	2:19.331
55	18.595	2:19.538
51	21.496	2:22.439
122	22.673	2:23.616
30	30.248	2:31.191

LAP 2	@ 10:55:11.424	
NO	BEHIND	LAP TIME
5		1:56.485
52	2.382	1:57.529
173	7.943	1:59.580
69	8.231	1:59.233
66	8.557	1:59.871
57	9.725	2:00.557
59	9.765	2:00.414
97	11.178	2:00.346
8	11.386	2:00.050
87	13.602	2:01.800
75	14.288	2:02.583
141	15.800	2:02.267
61	16.786	2:02.386
159	17.537	2:02.399
192	17.587	2:03.998
77	19.154	2:03.976
161	19.587	2:05.387
92	20.858	2:05.911
142	22.984	2:05.399
166	23.101	2:05.685
95	23.598	2:06.609
56	24.423	2:07.358
39	25.663	2:06.178
90	28.512	2:08.416
9	29.302	2:08.696
152	31.567	2:10.568
47	32.069	2:10.166
55	32.612	2:10.502
51	37.602	2:12.591
122	41.055	2:14.867
30	52.209	2:18.446

LAP 3	@ 10:57:07.874	
NO	BEHIND	LAP TIME
5		1:56.450
52	2.990	1:57.058
69	10.346	1:58.565
173	10.700	1:59.207
66	11.560	1:59.453
57	13.050	1:59.775
59	13.223	1:59.908
97	14.298	1:59.570
8	14.912	1:59.976
87	18.669	2:01.517
75	19.386	2:01.548
141	21.243	2:01.893
159	21.601	2:00.514
61	21.964	2:01.628
192	24.862	2:03.725
77	25.917	2:03.213
161	26.162	2:03.025
92	29.388	2:04.980
142	32.188	2:05.654
166	32.703	2:06.052
95	33.226	2:06.078
56	34.970	2:06.997
39	35.592	2:06.379
9	38.704	2:05.852
90	39.309	2:07.247
55	48.629	2:12.467
152	48.798	2:13.681
51	54.816	2:13.664
122	1:01.111	2:16.506
30	1:14.703	2:18.944

LAP 4	@ 10:59:04.086	
NO	BEHIND	LAP TIME
5		1:56.212
52	5.702	1:58.924
69	12.747	1:58.613
173	13.606	1:59.118
66	14.220	1:58.872
57	17.059	2:00.221
97	17.901	1:59.815
8	18.126	1:59.426
59	18.966	2:01.955
75	24.227	2:01.053
87	24.313	2:01.856
159	25.206	1:59.817
141	26.345	2:01.314
61	26.798	2:01.046
192	32.168	2:03.518
161	32.547	2:02.597
77	32.603	2:02.898
92	37.092	2:03.916
166	41.098	2:04.607
142	43.733	2:07.757
56	44.911	2:06.153
39	45.963	2:06.583
9	48.354	2:05.862
90	49.167	2:06.070
95	52.759	2:15.745
55	1:01.262	2:08.845
152	1:06.113	2:13.527
51	1:10.522	2:11.918
122	1:19.335	2:14.436
30	1:35.497	2:17.006

Weather / Track : Cloudy / Dry

Snetterton 300
Circuit Length = 2.9689 miles
Start: 10:51 Flag 10:59 End: 11:00

Results can be found at www.tsl-timing.com

Printed - 11:01 Sunday, 07 September 2014

BMCRC - MRO Championships 2014 - Rnd 8 @ Snetterton 300

Team Respro MRO 600 inc Clubman & Rookie 600

RACE 3 - LAP ANALYSIS

DIFF = Difference To Personal Best Lap

P1 5 John LEA

LAP	LAP TIME		DIFF	MPH	TIME OF DAY
1 -	2:00.943		4.731	88.37	10:53:14.939
2 -	1:56.485	(3)	0.273	91.75	10:55:11.424
3 -	1:56.450	(2)	0.238	91.78	10:57:07.874
4 -	***1:56.212***	**(1)**		***91.97***	***10:59:04.086***

P2 52 Tommy PHILP

LAP	LAP TIME		DIFF	MPH	TIME OF DAY
1 -	2:02.281		5.223	87.40	10:53:16.277
2 -	1:57.529	(2)	0.471	90.93	10:55:13.806
3 -	***1:57.058***	**(1)**		***91.30***	***10:57:10.864***
4 -	1:58.924	(3)	1.866	89.87	10:59:09.788

P3 69 Phil SETON

LAP	LAP TIME		DIFF	MPH	TIME OF DAY
1 -	2:06.426		7.861	84.54	10:53:20.422
2 -	1:59.233	(3)	0.668	89.64	10:55:19.655
3 -	***1:58.565***	**(1)**		***90.14***	***10:57:18.220***
4 -	1:58.613	(2)	0.048	90.10	10:59:16.833

P4 173 Stephen DRAPER

LAP	LAP TIME		DIFF	MPH	TIME OF DAY
1 -	2:05.791		6.673	84.96	10:53:19.787
2 -	1:59.580	(3)	0.462	89.38	10:55:19.367
3 -	1:59.207	(2)	0.089	89.65	10:57:18.574
4 -	***1:59.118***	**(1)**		***89.72***	***10:59:17.692***

P5 66 Joe GOGGINS

LAP	LAP TIME		DIFF	MPH	TIME OF DAY
1 -	2:06.114		7.242	84.74	10:53:20.110
2 -	1:59.871	(3)	0.999	89.16	10:55:19.981
3 -	1:59.453	(2)	0.581	89.47	10:57:19.434
4 -	***1:58.872***	**(1)**		***89.91***	***10:59:18.306***

P6 57 James PUTTRELL

LAP	LAP TIME		DIFF	MPH	TIME OF DAY
1 -	2:06.596		6.821	84.42	10:53:20.592
2 -	2:00.557	(3)	0.782	88.65	10:55:21.149
3 -	***1:59.775***	**(1)**		***89.23***	***10:57:20.924***
4 -	2:00.221	(2)	0.446	88.90	10:59:21.145

P7 97 Ben GALLAWAY

LAP	LAP TIME		DIFF	MPH	TIME OF DAY
1 -	2:08.260		8.690	83.33	10:53:22.256
2 -	2:00.346	(3)	0.776	88.81	10:55:22.602
3 -	***1:59.570***	**(1)**		***89.38***	***10:57:22.172***
4 -	1:59.815	(2)	0.245	89.20	10:59:21.987

P8 8 Grant NEWSTEAD

LAP	LAP TIME		DIFF	MPH	TIME OF DAY
1 -	2:08.764		9.338	83.00	10:53:22.760
2 -	2:00.050	(3)	0.624	89.03	10:55:22.810
3 -	1:59.976	(2)	0.550	89.08	10:57:22.786
4 -	***1:59.426***	**(1)**		***89.49***	***10:59:22.212***

DIFF = Difference To Personal Best Lap

P9 59 Simon TUCKER

LAP	LAP TIME		DIFF	MPH	TIME OF DAY
1 -	2:06.779		6.871	84.30	10:53:20.775
2 -	2:00.414	(2)	0.506	88.76	10:55:21.189
3 -	***1:59.908***	**(1)**		***89.13***	***10:57:21.097***
4 -	2:01.955	(3)	2.047	87.63	10:59:23.052

P10 75 Paul GALLAWAY

LAP	LAP TIME		DIFF	MPH	TIME OF DAY
1 -	2:09.133		8.080	82.76	10:53:23.129
2 -	2:02.583	(3)	1.530	87.19	10:55:25.712
3 -	2:01.548	(2)	0.495	87.93	10:57:27.260
4 -	***2:01.053***	**(1)**		***88.29***	***10:59:28.313***

P11 87 Rob EYRE

LAP	LAP TIME		DIFF	MPH	TIME OF DAY
1 -	2:09.230		7.713	82.70	10:53:23.226
2 -	2:01.800	(2)	0.283	87.75	10:55:25.026
3 -	***2:01.517***	**(1)**		***87.95***	***10:57:26.543***
4 -	2:01.856	(3)	0.339	87.71	10:59:28.399

P12 159 Matthew TRUELOVE

LAP	LAP TIME		DIFF	MPH	TIME OF DAY
1 -	2:12.566		12.749	80.62	10:53:26.562
2 -	2:02.399	(3)	2.582	87.32	10:55:28.961
3 -	2:00.514	(2)	0.697	88.68	10:57:29.475
4 -	***1:59.817***	**(1)**		***89.20***	***10:59:29.292***

P13 141 Ramone DURRANI

LAP	LAP TIME		DIFF	MPH	TIME OF DAY
1 -	2:10.961		9.647	81.61	10:53:24.957
2 -	2:02.267	(3)	0.953	87.41	10:55:27.224
3 -	2:01.893	(2)	0.579	87.68	10:57:29.117
4 -	***2:01.314***	**(1)**		***88.10***	***10:59:30.431***

P14 61 Olly SAVAGE

LAP	LAP TIME		DIFF	MPH	TIME OF DAY
1 -	2:11.828		10.782	81.07	10:53:25.824
2 -	2:02.386	(3)	1.340	87.33	10:55:28.210
3 -	2:01.628	(2)	0.582	87.87	10:57:29.838
4 -	***2:01.046***	**(1)**		***88.29***	***10:59:30.884***

P15 192 Sam FRENCH

LAP	LAP TIME		DIFF	MPH	TIME OF DAY
1 -	2:11.017		7.499	81.57	10:53:25.013
2 -	2:03.998	(3)	0.480	86.19	10:55:29.011
3 -	2:03.725	(2)	0.207	86.38	10:57:32.736
4 -	***2:03.518***	**(1)**		***86.53***	***10:59:36.254***

P16 161 Ben SMITH

LAP	LAP TIME		DIFF	MPH	TIME OF DAY
1 -	2:11.628		9.031	81.19	10:53:25.624
2 -	2:05.387	(3)	2.790	85.24	10:55:31.011
3 -	2:03.025	(2)	0.428	86.87	10:57:34.036
4 -	***2:02.597***	**(1)**		***87.18***	***10:59:36.633***

Weather / Track : Cloudy / Dry

Snetterton 300
Circuit Length = 2.9689 miles
Start: 10:51 Flag 10:59 End: 11:00

BMCRC - MRO Championships 2014 - Rnd 8 @ Snetterton 300

Team Respro MRO 600 inc Clubman & Rookie 600

RACE 3 - LAP ANALYSIS

DIFF = Difference To Personal Best Lap

P17 77 Richard HICKLING

LAP	LAP TIME		DIFF	MPH	TIME OF DAY
1 -	2:12.606		9.708	80.60	10:53:26.602
2 -	2:03.976	(3)	1.078	86.21	10:55:30.578
3 -	2:03.213	(2)	0.315	86.74	10:57:33.791
4 -	***2:02.898***	**(1)**		***86.96***	***10:59:36.689***

P18 92 Ian NEWBY

LAP	LAP TIME		DIFF	MPH	TIME OF DAY
1 -	2:12.375		8.459	80.74	10:53:26.371
2 -	2:05.911	(3)	1.995	84.88	10:55:32.282
3 -	2:04.980	(2)	1.064	85.51	10:57:37.262
4 -	***2:03.916***	**(1)**		***86.25***	***10:59:41.178***

P19 166 Dominic PETTIT

LAP	LAP TIME		DIFF	MPH	TIME OF DAY
1 -	2:14.844		10.237	79.26	10:53:28.840
2 -	2:05.685	(2)	1.078	85.03	10:55:34.525
3 -	2:06.052	(3)	1.445	84.79	10:57:40.577
4 -	***2:04.607***	**(1)**		***85.77***	***10:59:45.184***

P20 142 Mick WHALLEY

LAP	LAP TIME		DIFF	MPH	TIME OF DAY
1 -	2:15.013		9.614	79.16	10:53:29.009
2 -	***2:05.399***	**(1)**		***85.23***	***10:55:34.408***
3 -	2:05.654	(2)	0.255	85.05	10:57:40.062
4 -	2:07.757	(3)	2.358	83.65	10:59:47.819

P21 56 Michael MILLS

LAP	LAP TIME		DIFF	MPH	TIME OF DAY
1 -	2:14.493		8.340	79.46	10:53:28.489
2 -	2:07.358	(3)	1.205	83.92	10:55:35.847
3 -	2:06.997	(2)	0.844	84.16	10:57:42.844
4 -	***2:06.153***	**(1)**		***84.72***	***10:59:48.997***

P22 39 Emma SELWAY

LAP	LAP TIME		DIFF	MPH	TIME OF DAY
1 -	2:16.913		10.735	78.06	10:53:30.909
2 -	***2:06.178***	**(1)**		***84.70***	***10:55:37.087***
3 -	2:06.379	(2)	0.201	84.57	10:57:43.466
4 -	2:06.583	(3)	0.405	84.43	10:59:50.049

P23 9 Chris LAY

LAP	LAP TIME		DIFF	MPH	TIME OF DAY
1 -	2:18.034		12.182	77.43	10:53:32.030
2 -	2:08.696	(3)	2.844	83.04	10:55:40.726
3 -	***2:05.852***	**(1)**		***84.92***	***10:57:46.578***
4 -	2:05.862	(2)	0.010	84.91	10:59:52.440

P24 90 Ben COTGROVE

LAP	LAP TIME		DIFF	MPH	TIME OF DAY
1 -	2:17.524		11.454	77.71	10:53:31.520
2 -	2:08.416	(3)	2.346	83.23	10:55:39.936
3 -	2:07.247	(2)	1.177	83.99	10:57:47.183
4 -	***2:06.070***	**(1)**		***84.77***	***10:59:53.253***

DIFF = Difference To Personal Best Lap

P25 95 James CARTER

LAP	LAP TIME		DIFF	MPH	TIME OF DAY
1 -	2:14.417	(3)	8.339	79.51	10:53:28.413
2 -	2:06.609	(2)	0.531	84.41	10:55:35.022
3 -	***2:06.078***	**(1)**		***84.77***	***10:57:41.100***
4 -	2:15.745		9.667	78.73	10:59:56.845

P26 55 David MILLS

LAP	LAP TIME		DIFF	MPH	TIME OF DAY
1 -	2:19.538		10.693	76.59	10:53:33.534
2 -	2:10.502	(2)	1.657	81.89	10:55:44.036
3 -	2:12.467	(3)	3.622	80.68	10:57:56.503
4 -	***2:08.845***	**(1)**		***82.95***	***11:00:05.348***

P27 152 Paul GARNER

LAP	LAP TIME		DIFF	MPH	TIME OF DAY
1 -	2:18.427		7.859	77.21	10:53:32.423
2 -	***2:10.568***	**(1)**		***81.85***	***10:55:42.991***
3 -	2:13.681	(3)	3.113	79.95	10:57:56.672
4 -	2:13.527	(2)	2.959	80.04	11:00:10.199

P28 51 Andy DURANT

LAP	LAP TIME		DIFF	MPH	TIME OF DAY
1 -	2:22.439		10.521	75.03	10:53:36.435
2 -	2:12.591	(2)	0.673	80.60	10:55:49.026
3 -	2:13.664	(3)	1.746	79.96	10:58:02.690
4 -	***2:11.918***	**(1)**		***81.02***	***11:00:14.608***

P29 122 Paul WILSON

LAP	LAP TIME		DIFF	MPH	TIME OF DAY
1 -	2:23.616		9.180	74.42	10:53:37.612
2 -	2:14.867	(2)	0.431	79.24	10:55:52.479
3 -	2:16.506	(3)	2.070	78.29	10:58:08.985
4 -	***2:14.436***	**(1)**		***79.50***	***11:00:23.421***

P30 30 Duncan GROVE

LAP	LAP TIME		DIFF	MPH	TIME OF DAY
1 -	2:31.191		14.185	70.69	10:53:45.187
2 -	2:18.446	(2)	1.440	77.20	10:56:03.633
3 -	2:18.944	(3)	1.938	76.92	10:58:22.577
4 -	***2:17.006***	**(1)**		***78.01***	***11:00:39.583***

P31 47 David COURT

LAP	LAP TIME		DIFF	MPH	TIME OF DAY
1 -	2:19.331	(2)	9.165	76.70	10:53:33.327
2 -	***2:10.166***	**(1)**		***82.11***	***10:55:43.493***

P32 74 Joe MORPHETT

LAP	LAP TIME		DIFF	MPH	TIME OF DAY
1 -	***2:09.426***	**(1)**		***82.58***	***10:53:23.422***

Weather / Track : Cloudy / Dry

Snetterton 300
Circuit Length = 2.9689 miles
Start: 10:51 Flag 10:59 End: 11:00

BMCRC - MRO Championships 2014 - Rnd 8 @ Snetterton 300

Team Respro MRO 600 inc Clubman & Rookie 600

RACE 12 - GRID



Snetterton 300
Circuit Length = 2.9689 miles

These results are provisional until the conclusion of any judicial and technical matters.

Clerk Of Course :		Timekeeper :

Results can be found at www.tsl-timing.com

Printed - 11:03 Sunday, 07 September 2014

BMCRC - MRO Championships 2014 - Rnd 8 @ Snetterton 300

Team Respro MRO 600 inc Clubman & Rookie 600

RACE 12 - CLASSIFICATION

POS	NO	CL	PIC	NAME	ENTRY	LAPS	TIME	GAP	DIFF	MPH	BEST	ON
1	**52**		1	Tommy PHILP	Yamaha - Berkshire M/Cycles	**7**	13:40.175			91.22	**1:55.765**	3
2	**5**		2	John LEA	Triumph - P.G. Lea Plumbing	**7**	13:44.243	**4.068**	4.068	90.76	**1:56.599**	4
3	**57**	C	1	James PUTTRELL	Yamaha -	**7**	13:53.063	**12.888**	8.820	89.80	**1:57.503**	5
4	**173**	R	1	Stephen DRAPER	Suzuki - Draper Racing	**7**	13:56.903	**16.728**	3.840	89.39	**1:57.830**	6
5	**69**		3	Phil SETON	Yamaha - Seton Tuning	**7**	14:00.907	**20.732**	4.004	88.97	**1:58.609**	4
6	**66**	C	2	Joe GOGGINS	Yamaha - Lexicon Racing	**7**	14:08.977	**28.802**	8.070	88.12	**2:00.211**	3
7	**159**	C	3	Matthew TRUELOVE	Suzuki -	**7**	14:09.717	**29.542**	0.740	88.04	**1:59.028**	7
8	**59**	C	4	Simon TUCKER	Yamaha - Area 51 Racing	**7**	14:10.656	**30.481**	0.939	87.95	**1:59.390**	7
9	**87**	C	5	Rob EYRE	Triumph -	**7**	14:12.992	**32.817**	2.336	87.71	**2:00.248**	6
10	**97**	C	6	Ben GALLAWAY	Yamaha - Cornerstone Garage	**7**	14:13.841	**33.666**	0.849	87.62	**1:59.998**	6
11	**8**	R	2	Grant NEWSTEAD	Yamaha - Tinklers Motorcycles	**7**	14:15.786	**35.611**	1.945	87.42	**2:00.578**	6
12	**61**	C	7	Olly SAVAGE	Kawasaki - Validus - IVC	**7**	14:28.814	**48.639**	13.028	86.11	**2:02.717**	2
13	**192**	R	3	Sam FRENCH	Triumph -	**7**	14:29.336	**49.161**	0.522	86.06	**2:02.423**	2
14	**75**	C	8	Paul GALLAWAY	Yamaha - Cornerstone Garage/TSS	**7**	14:29.487	**49.312**	0.151	86.04	**2:02.917**	7
15	**40**		4	Dave SHELVEY	Suzuki - Seton Tuning	**7**	14:41.845	**1:01.670**	12.358	84.84	**2:03.391**	3
16	**166**	R	4	Dominic PETTIT	Honda -	**7**	14:53.260	**1:13.085**	11.415	83.75	**2:06.045**	7
17	**92**	C	9	Ian NEWBY	Kawasaki -	**7**	14:54.006	**1:13.831**	0.746	83.68	**2:05.602**	6
18	**95**	R	5	James CARTER	Yamaha -	**7**	14:55.986	**1:15.811**	1.980	83.50	**2:04.872**	6
19	**56**	R	6	Michael MILLS	Yamaha - Area 51 Racing	**7**	15:05.658	**1:25.483**	9.672	82.61	**2:06.662**	5
20	**39**	R	7	Emma SELWAY	Yamaha -	**7**	15:06.608	**1:26.433**	0.950	82.52	**2:06.649**	7
21	**9**	R	8	Chris LAY	Yamaha -	**7**	15:08.179	**1:28.004**	1.571	82.38	**2:06.137**	7
22	**55**	C	10	David MILLS	Suzuki - Area 51 Racing	**7**	15:08.579	**1:28.404**	0.400	82.34	**2:07.491**	5
23	**74**	R	9	Joe MORPHETT	Yamaha -	**7**	15:12.735	**1:32.560**	4.156	81.96	**2:05.818**	7
24	**152**	R	10	Paul GARNER	Yamaha - Area 51 Racing	**7**	15:16.352	**1:36.177**	3.617	81.64	**2:07.939**	5
25	**90**	R	11	Ben COTGROVE	Yamaha -	**7**	15:20.160	**1:39.985**	3.808	81.30	**2:09.333**	7
26	**147**	C	11	Sean CHASTON	Yamaha - Hyside M/C's	**7**	15:35.239	**1:55.064**	15.079	79.99	**2:08.265**	6
27	**51**	R	12	Andy DURANT	Honda -	**7**	15:41.416	**2:01.241**	6.177	79.47	**2:11.598**	7
28	**30**	R	13	Duncan GROVE	Yamaha -	**6**	13:44.778	**1 Lap**	1 Lap	77.75	**2:13.385**	5
29	**94**	R	14	Michael WINDSOR	Honda -	**6**	13:50.576	**1 Lap**	5.798	77.20	**2:14.907**	4
					NOT CLASSIFIED							
DNF	**18**	R		Jaques HESSE	Kawasaki -	**6**	13:29.647	**1 Lap**		79.20	**2:12.680**	6
DNF	**124**			Tommy MOUNTAIN	Kawasaki -	**4**	8:12.997	**3 Laps**	2 Laps	86.71	**2:00.214**	3
DNF	**122**	R		Paul WILSON	Yamaha -	**3**	7:04.626	**4 Laps**	1 Lap	75.51	**2:18.087**	3
DNF	**77**	R		Richard HICKLING	Honda -	**1**	2:13.767	**6 Laps**	2 Laps	79.90	**2:13.767**	1
DNF	**141**	C		Ramone DURRANI	Yamaha - mywallet.com	**0**						
DNF	**161**	R		Ben SMITH	Yamaha -	**0**						
DNF	**142**	R		Mick WHALLEY	Triumph - Freshfruit	**0**						

FASTEST LAP

52		Tommy PHILP	Yamaha - Berkshire M/Cycles	**3**	1:55.765	92.32 mph	148.58 kph
57	C	James PUTTRELL	Yamaha -	**5**	1:57.503	90.96 mph	146.38 kph
173	R	Stephen DRAPER	Suzuki - Draper Racing	**6**	1:57.830	90.70 mph	145.97 kph

Weather / Track : Cloudy / Dry

These results are provisional until the conclusion of any judicial and technical matters.

Snetterton 300
Circuit Length = 2.9689 miles
Start: 14:51 Flag 15:05 End: 15:07

Clerk Of Course :		Timekeeper :

Results can be found at www.tsl-timing.com

Printed - 15:12 Sunday, 07 September 2014

BMCRC - MRO Championships 2014 - Rnd 8 @ Snetterton 300

Team Respro MRO 600 inc Clubman & Rookie 600

RACE 12 - LAP CHART

LAP 1 @ 14:53:34.928

NO	BEHIND	LAP TIME
52		2:02.212
5	0.252	2:02.464
57	2.384	2:04.596
69	2.394	2:04.606
66	3.441	2:05.653
173	4.110	2:06.322
97	4.866	2:07.078
87	5.201	2:07.413
59	5.816	2:08.028
159	6.313	2:08.525
8	6.747	2:08.959
75	7.086	2:09.298
61	8.440	2:10.652
124	8.470	2:10.682
192	9.428	2:11.640
77	11.555	2:13.767
166	11.716	2:13.928
92	12.485	2:14.697
56	14.769	2:16.981
95	15.300	2:17.512
74	15.795	2:18.007
40	15.810	2:18.022
39	16.124	2:18.336
55	17.605	2:19.817
90	17.910	2:20.122
9	18.349	2:20.561
152	18.381	2:20.593
18	20.316	2:22.528
147	22.707	2:24.919
94	24.793	2:27.005
51	24.895	2:27.107
122	25.681	2:27.893
30	26.400	2:28.612
18	37.582	2:13.572
147	37.616	2:11.215
51	42.505	2:13.916
94	45.178	2:16.691
30	45.865	2:15.771
122	48.021	2:18.646

LAP 2 @ 14:55:31.234

NO	BEHIND	LAP TIME
52		1:56.306
5	0.658	1:56.712
57	5.114	1:59.036
69	5.612	1:59.524
173	5.992	1:58.188
66	7.511	2:00.376
97	9.946	2:01.386
59	10.011	2:00.501
87	10.088	2:01.193
159	10.821	2:00.814
8	11.591	2:01.150
124	12.766	2:00.602
75	13.728	2:02.948
61	14.851	2:02.717
192	15.545	2:02.423
92	22.977	2:06.798
166	23.148	2:07.738
40	25.051	2:05.547
56	28.089	2:09.626
95	28.389	2:09.395
39	28.992	2:09.174
74	29.257	2:09.768
55	29.475	2:08.176
9	30.303	2:08.260
152	31.326	2:09.251
90	31.529	2:09.925

LAP 3 @ 14:57:26.999

NO	BEHIND	LAP TIME
52		1:55.765
5	1.514	1:56.621
57	7.011	1:57.662
69	8.521	1:58.674
173	8.556	1:58.329
66	11.957	2:00.211
87	15.710	2:01.387
59	15.885	2:01.639
159	15.983	2:00.927
97	16.265	2:02.084
8	16.860	2:01.034
124	17.215	2:00.214
75	21.604	2:03.641
61	21.809	2:02.723
192	22.320	2:02.540
40	32.677	2:03.391
92	33.769	2:06.557
166	33.879	2:06.496
95	39.174	2:06.550
56	42.276	2:09.952
39	42.572	2:09.345
55	42.941	2:09.231
74	43.529	2:10.037
9	43.605	2:09.067
152	44.025	2:08.464
90	46.685	2:10.921
147	53.082	2:11.231
18	56.555	2:14.738
51	58.482	2:11.742
30	1:06.221	2:16.121
94	1:06.341	2:16.928
122	1:10.343	2:18.087

LAP 4 @ 14:59:22.836

NO	BEHIND	LAP TIME
52		1:55.837
5	2.276	1:56.599
57	8.910	1:57.736
69	11.293	1:58.609
173	11.540	1:58.821
66	16.548	2:00.428
87	20.744	2:00.871
159	20.799	2:00.653
59	21.097	2:01.049
97	21.806	2:01.378
8	22.299	2:01.276
124	22.877	2:01.499
75	28.843	2:03.076
192	29.284	2:02.801
61	29.303	2:03.331
40	40.949	2:04.109
166	44.288	2:06.246
92	45.283	2:07.351
95	49.725	2:06.388
39	54.203	2:07.468
56	54.739	2:08.300
74	55.299	2:07.607
55	55.742	2:08.638
9	56.261	2:08.493
152	56.311	2:08.123
90	1:00.677	2:09.829
147	1:06.410	2:09.165
18	1:13.748	2:13.030
51	1:14.697	2:12.052
30	1:24.973	2:14.589
94	1:25.411	2:14.907

LAP 5 @ 15:01:18.929

NO	BEHIND	LAP TIME
52		1:56.093
5	3.014	1:56.831
57	10.320	1:57.503
69	13.843	1:58.643
173	13.873	1:58.426
66	21.256	2:00.801
159	24.940	2:00.234
59	25.638	2:00.634
87	26.051	2:01.400
97	26.868	2:01.155
8	27.185	2:00.979
61	36.783	2:03.573
192	36.995	2:03.804
75	37.407	2:04.657
40	48.407	2:03.551
166	54.955	2:06.760
92	55.679	2:06.489
95	59.727	2:06.095
39	1:05.060	2:06.950
56	1:05.308	2:06.662
74	1:06.107	2:06.901
55	1:07.140	2:07.491
9	1:07.425	2:07.257
152	1:08.157	2:07.939
90	1:14.462	2:09.878
147	1:18.696	2:08.379
18	1:30.754	2:13.099
51	1:31.195	2:12.591
30	1:42.265	2:13.385
94	1:45.619	2:16.301

LAP 6 @ 15:03:15.182

NO	BEHIND	LAP TIME
52		1:56.253
5	3.924	1:57.163
57	11.984	1:57.917
173	15.450	1:57.830
69	16.627	1:59.037
66	26.066	2:01.063
159	28.223	1:59.536
59	28.800	1:59.415
87	30.046	2:00.248
97	30.613	1:59.998
8	31.510	2:00.578
192	43.614	2:02.872
61	43.624	2:03.094
75	44.104	2:02.950
40	55.683	2:03.529
166	1:04.749	2:06.047
92	1:05.028	2:05.602
95	1:08.346	2:04.872
56	1:16.227	2:07.172
39	1:17.493	2:08.686
55	1:18.392	2:07.505
9	1:19.576	2:08.404
152	1:22.751	2:10.847
74	1:24.451	2:14.597
90	1:28.361	2:10.152
147	1:30.708	2:08.265
18	1:47.181	2:12.680
51	1:47.352	2:12.410

LAP 7 @ 15:05:12.891

NO	BEHIND	LAP TIME
52		1:57.709
5	4.068	1:57.853
30	1 Lap	2:16.300
94	1 Lap	2:18.744
57	12.888	1:58.613
173	16.728	1:58.987
69	20.732	2:01.814
66	28.802	2:00.445
159	29.542	1:59.028
59	30.481	1:59.390
87	32.817	2:00.480
97	33.666	2:00.762
8	35.611	2:01.810
61	48.639	2:02.724
192	49.161	2:03.256
75	49.312	2:02.917
40	1:01.670	2:03.696
166	1:13.085	2:06.045
92	1:13.831	2:06.512
95	1:15.811	2:05.174
56	1:25.483	2:06.965
39	1:26.433	2:06.649
9	1:28.004	2:06.137
55	1:28.404	2:07.721
74	1:32.560	2:05.818
152	1:36.177	2:11.135
90	1:39.985	2:09.333
147	1:55.064	2:22.065
51	2:01.241	2:11.598

Weather / Track : Cloudy / Dry

Snetterton 300
Circuit Length = 2.9689 miles
Start: 14:51 Flag 15:05 End: 15:07

Results can be found at www.tsl-timing.com

Printed - 15:13 Sunday, 07 September 2014

BMCRC - MRO Championships 2014 - Rnd 8 @ Snetterton 300

Team Respro MRO 600 inc Clubman & Rookie 600

RACE 12 - LAP ANALYSIS

DIFF = Difference To Personal Best Lap

P1 52 Tommy PHILP

LAP	LAP TIME		DIFF	MPH	TIME OF DAY
1 -	2:02.212		6.447	87.45	14:53:34.928
2 -	1:56.306		0.541	91.89	14:55:31.234
3 -	***1:55.765***	**(1)**		***92.32***	***14:57:26.999***
4 -	1:55.837	**(2)**	0.072	92.26	14:59:22.836
5 -	1:56.093	**(3)**	0.328	92.06	15:01:18.929
6 -	1:56.253		0.488	91.93	15:03:15.182
7 -	1:57.709		1.944	90.80	15:05:12.891

P2 5 John LEA

LAP	LAP TIME		DIFF	MPH	TIME OF DAY
1 -	2:02.464		5.865	87.27	14:53:35.180
2 -	1:56.712	**(3)**	0.113	91.57	14:55:31.892
3 -	1:56.621	**(2)**	0.022	91.64	14:57:28.513
4 -	***1:56.599***	**(1)**		***91.66***	***14:59:25.112***
5 -	1:56.831		0.232	91.48	15:01:21.943
6 -	1:57.163		0.564	91.22	15:03:19.106
7 -	1:57.853		1.254	90.68	15:05:16.959

P3 57 James PUTTRELL

LAP	LAP TIME		DIFF	MPH	TIME OF DAY
1 -	2:04.596		7.093	85.78	14:53:37.312
2 -	1:59.036		1.533	89.78	14:55:36.348
3 -	1:57.662	**(2)**	0.159	90.83	14:57:34.010
4 -	1:57.736	**(3)**	0.233	90.78	14:59:31.746
5 -	***1:57.503***	**(1)**		***90.96***	***15:01:29.249***
6 -	1:57.917		0.414	90.64	15:03:27.166
7 -	1:58.613		1.110	90.10	15:05:25.779

P4 173 Stephen DRAPER

LAP	LAP TIME		DIFF	MPH	TIME OF DAY
1 -	2:06.322		8.492	84.60	14:53:39.038
2 -	1:58.188	**(2)**	0.358	90.43	14:55:37.226
3 -	1:58.329	**(3)**	0.499	90.32	14:57:35.555
4 -	1:58.821		0.991	89.95	14:59:34.376
5 -	1:58.426		0.596	90.25	15:01:32.802
6 -	***1:57.830***	**(1)**		***90.70***	***15:03:30.632***
7 -	1:58.987		1.157	89.82	15:05:29.619

P5 69 Phil SETON

LAP	LAP TIME		DIFF	MPH	TIME OF DAY
1 -	2:04.606		5.997	85.77	14:53:37.322
2 -	1:59.524		0.915	89.42	14:55:36.846
3 -	1:58.674	**(3)**	0.065	90.06	14:57:35.520
4 -	***1:58.609***	**(1)**		***90.11***	***14:59:34.129***
5 -	1:58.643	**(2)**	0.034	90.08	15:01:32.772
6 -	1:59.037		0.428	89.78	15:03:31.809
7 -	2:01.814		3.205	87.74	15:05:33.623

P6 66 Joe GOGGINS

LAP	LAP TIME		DIFF	MPH	TIME OF DAY
1 -	2:05.653		5.442	85.06	14:53:38.369
2 -	2:00.376	**(2)**	0.165	88.78	14:55:38.745
3 -	***2:00.211***	**(1)**		***88.91***	***14:57:38.956***
4 -	2:00.428	**(3)**	0.217	88.75	14:59:39.384
5 -	2:00.801		0.590	88.47	15:01:40.185
6 -	2:01.063		0.852	88.28	15:03:41.248
7 -	2:00.445		0.234	88.73	15:05:41.693

DIFF = Difference To Personal Best Lap

P7 159 Matthew TRUELOVE

LAP	LAP TIME		DIFF	MPH	TIME OF DAY
1 -	2:08.525		9.497	83.15	14:53:41.241
2 -	2:00.814		1.786	88.46	14:55:42.055
3 -	2:00.927		1.899	88.38	14:57:42.982
4 -	2:00.653		1.625	88.58	14:59:43.635
5 -	2:00.234	**(3)**	1.206	88.89	15:01:43.869
6 -	1:59.536	**(2)**	0.508	89.41	15:03:43.405
7 -	***1:59.028***	**(1)**		***89.79***	***15:05:42.433***

P8 59 Simon TUCKER

LAP	LAP TIME		DIFF	MPH	TIME OF DAY
1 -	2:08.028		8.638	83.48	14:53:40.744
2 -	2:00.501	**(3)**	1.111	88.69	14:55:41.245
3 -	2:01.639		2.249	87.86	14:57:42.884
4 -	2:01.049		1.659	88.29	14:59:43.933
5 -	2:00.634		1.244	88.59	15:01:44.567
6 -	1:59.415	**(2)**	0.025	89.50	15:03:43.982
7 -	***1:59.390***	**(1)**		***89.52***	***15:05:43.372***

P9 87 Rob EYRE

LAP	LAP TIME		DIFF	MPH	TIME OF DAY
1 -	2:07.413		7.165	83.88	14:53:40.129
2 -	2:01.193		0.945	88.19	14:55:41.322
3 -	2:01.387		1.139	88.04	14:57:42.709
4 -	2:00.871	**(3)**	0.623	88.42	14:59:43.580
5 -	2:01.400		1.152	88.04	15:01:44.980
6 -	***2:00.248***	**(1)**		***88.88***	***15:03:45.228***
7 -	2:00.480	**(2)**	0.232	88.71	15:05:45.708

P10 97 Ben GALLAWAY

LAP	LAP TIME		DIFF	MPH	TIME OF DAY
1 -	2:07.078		7.080	84.10	14:53:39.794
2 -	2:01.386		1.388	88.05	14:55:41.180
3 -	2:02.084		2.086	87.54	14:57:43.264
4 -	2:01.378		1.380	88.05	14:59:44.642
5 -	2:01.155	**(3)**	1.157	88.21	15:01:45.797
6 -	***1:59.998***	**(1)**		***89.06***	***15:03:45.795***
7 -	2:00.762	**(2)**	0.764	88.50	15:05:46.557

P11 8 Grant NEWSTEAD

LAP	LAP TIME		DIFF	MPH	TIME OF DAY
1 -	2:08.959		8.381	82.87	14:53:41.675
2 -	2:01.150		0.572	88.22	14:55:42.825
3 -	2:01.034	**(3)**	0.456	88.30	14:57:43.859
4 -	2:01.276		0.698	88.13	14:59:45.135
5 -	2:00.979	**(2)**	0.401	88.34	15:01:46.114
6 -	***2:00.578***	**(1)**		***88.64***	***15:03:46.692***
7 -	2:01.810		1.232	87.74	15:05:48.502

P12 61 Olly SAVAGE

LAP	LAP TIME		DIFF	MPH	TIME OF DAY
1 -	2:10.652		7.935	81.80	14:53:43.368
2 -	***2:02.717***	**(1)**		***87.09***	***14:55:46.085***
3 -	2:02.723	**(2)**	0.006	87.09	14:57:48.808
4 -	2:03.331		0.614	86.66	14:59:52.139
5 -	2:03.573		0.856	86.49	15:01:55.712
6 -	2:03.094		0.377	86.82	15:03:58.806

Weather / Track : Cloudy / Dry

Snetterton 300
Circuit Length = 2.9689 miles
Start: 14:51 Flag 15:05 End: 15:07

DIFF = Difference To Personal Best Lap

7 -	2:02.724 **(3)**	0.007	87.09	15:06:01.530

P13 192 Sam FRENCH

LAP	LAP TIME	DIFF	MPH	TIME OF DAY
1 -	2:11.640	9.217	81.19	14:53:44.356
2 -	***2:02.423*** **(1)**		***87.30***	***14:55:46.779***
3 -	2:02.540 **(2)**	0.117	87.22	14:57:49.319
4 -	2:02.801 **(3)**	0.378	87.03	14:59:52.120
5 -	2:03.804	1.381	86.33	15:01:55.924
6 -	2:02.872	0.449	86.98	15:03:58.796
7 -	2:03.256	0.833	86.71	15:06:02.052

P14 75 Paul GALLAWAY

LAP	LAP TIME	DIFF	MPH	TIME OF DAY
1 -	2:09.298	6.381	82.66	14:53:42.014
2 -	2:02.948 **(2)**	0.031	86.93	14:55:44.962
3 -	2:03.641	0.724	86.44	14:57:48.603
4 -	2:03.076	0.159	86.84	14:59:51.679
5 -	2:04.657	1.740	85.73	15:01:56.336
6 -	2:02.950 **(3)**	0.033	86.93	15:03:59.286
7 -	***2:02.917*** **(1)**		***86.95***	***15:06:02.203***

P15 40 Dave SHELVEY

LAP	LAP TIME	DIFF	MPH	TIME OF DAY
1 -	2:18.022	14.631	77.43	14:53:50.738
2 -	2:05.547	2.156	85.13	14:55:56.285
3 -	***2:03.391*** **(1)**		***86.61***	***14:57:59.676***
4 -	2:04.109	0.718	86.11	15:00:03.785
5 -	2:03.551 **(3)**	0.160	86.50	15:02:07.336
6 -	2:03.529 **(2)**	0.138	86.52	15:04:10.865
7 -	2:03.696	0.305	86.40	15:06:14.561

P16 166 Dominic PETTIT

LAP	LAP TIME	DIFF	MPH	TIME OF DAY
1 -	2:13.928	7.883	79.80	14:53:46.644
2 -	2:07.738	1.693	83.67	14:55:54.382
3 -	2:06.496	0.451	84.49	14:58:00.878
4 -	2:06.246 **(3)**	0.201	84.66	15:00:07.124
5 -	2:06.760	0.715	84.31	15:02:13.884
6 -	2:06.047 **(2)**	0.002	84.79	15:04:19.931
7 -	***2:06.045*** **(1)**		***84.79***	***15:06:25.976***

P17 92 Ian NEWBY

LAP	LAP TIME	DIFF	MPH	TIME OF DAY
1 -	2:14.697	9.095	79.34	14:53:47.413
2 -	2:06.798	1.196	84.29	14:55:54.211
3 -	2:06.557	0.955	84.45	14:58:00.768
4 -	2:07.351	1.749	83.92	15:00:08.119
5 -	2:06.489 **(2)**	0.887	84.49	15:02:14.608
6 -	***2:05.602*** **(1)**		***85.09***	***15:04:20.210***
7 -	2:06.512 **(3)**	0.910	84.48	15:06:26.722

P18 95 James CARTER

LAP	LAP TIME	DIFF	MPH	TIME OF DAY
1 -	2:17.512	12.640	77.72	14:53:50.228
2 -	2:09.395	4.523	82.60	14:55:59.623
3 -	2:06.550	1.678	84.45	14:58:06.173
4 -	2:06.388	1.516	84.56	15:00:12.561
5 -	2:06.095 **(3)**	1.223	84.76	15:02:18.656

DIFF = Difference To Personal Best Lap

6 -	***2:04.872*** **(1)**		***85.59***	***15:04:23.528***
7 -	2:05.174 **(2)**	0.302	85.38	15:06:28.702

P19 56 Michael MILLS

LAP	LAP TIME	DIFF	MPH	TIME OF DAY
1 -	2:16.981	10.319	78.02	14:53:49.697
2 -	2:09.626	2.964	82.45	14:55:59.323
3 -	2:09.952	3.290	82.24	14:58:09.275
4 -	2:08.300	1.638	83.30	15:00:17.575
5 -	***2:06.662*** **(1)**		***84.38***	***15:02:24.237***
6 -	2:07.172 **(3)**	0.510	84.04	15:04:31.409
7 -	2:06.965 **(2)**	0.303	84.18	15:06:38.374

P20 39 Emma SELWAY

LAP	LAP TIME	DIFF	MPH	TIME OF DAY
1 -	2:18.336	11.687	77.26	14:53:51.052
2 -	2:09.174	2.525	82.74	14:56:00.226
3 -	2:09.345	2.696	82.63	14:58:09.571
4 -	2:07.468 **(3)**	0.819	83.84	15:00:17.039
5 -	2:06.950 **(2)**	0.301	84.19	15:02:23.989
6 -	2:08.686	2.037	83.05	15:04:32.675
7 -	***2:06.649*** **(1)**		***84.39***	***15:06:39.324***

P21 9 Chris LAY

LAP	LAP TIME	DIFF	MPH	TIME OF DAY
1 -	2:20.561	14.424	76.03	14:53:53.277
2 -	2:08.260 **(3)**	2.123	83.33	14:56:01.537
3 -	2:09.067	2.930	82.81	14:58:10.604
4 -	2:08.493	2.356	83.18	15:00:19.097
5 -	2:07.257 **(2)**	1.120	83.98	15:02:26.354
6 -	2:08.404	2.267	83.23	15:04:34.758
7 -	***2:06.137*** **(1)**		***84.73***	***15:06:40.895***

P22 55 David MILLS

LAP	LAP TIME	DIFF	MPH	TIME OF DAY
1 -	2:19.817	12.326	76.44	14:53:52.533
2 -	2:08.176	0.685	83.38	14:56:00.709
3 -	2:09.231	1.740	82.70	14:58:09.940
4 -	2:08.638	1.147	83.08	15:00:18.578
5 -	***2:07.491*** **(1)**		***83.83***	***15:02:26.069***
6 -	2:07.505 **(2)**	0.014	83.82	15:04:33.574
7 -	2:07.721 **(3)**	0.230	83.68	15:06:41.295

P23 74 Joe MORPHETT

LAP	LAP TIME	DIFF	MPH	TIME OF DAY
1 -	2:18.007	12.189	77.44	14:53:50.723
2 -	2:09.768	3.950	82.36	14:56:00.491
3 -	2:10.037	4.219	82.19	14:58:10.528
4 -	2:07.607 **(3)**	1.789	83.75	15:00:18.135
5 -	2:06.901 **(2)**	1.083	84.22	15:02:25.036
6 -	2:14.597	8.779	79.40	15:04:39.633
7 -	***2:05.818*** **(1)**		***84.94***	***15:06:45.451***

P24 152 Paul GARNER

LAP	LAP TIME	DIFF	MPH	TIME OF DAY
1 -	2:20.593	12.654	76.02	14:53:53.309
2 -	2:09.251	1.312	82.69	14:56:02.560
3 -	2:08.464 **(3)**	0.525	83.19	14:58:11.024
4 -	2:08.123 **(2)**	0.184	83.42	15:00:19.147

Weather / Track : Cloudy / Dry

Snetterton 300
Circuit Length = 2.9689 miles
Start: 14:51 Flag 15:05 End: 15:07

BMCRC - MRO Championships 2014 - Rnd 8 @ Snetterton 300

Team Respro MRO 600 inc Clubman & Rookie 600

RACE 12 - LAP ANALYSIS

DIFF = Difference To Personal Best Lap

5 -	***2:07.939***	***(1)***		***83.54***	***15:02:27.086***
6 -	2:10.847		2.908	81.68	15:04:37.933
7 -	2:11.135		3.196	81.50	15:06:49.068

P25 90 Ben COTGROVE

LAP	LAP TIME		DIFF	MPH	TIME OF DAY
1 -	2:20.122		10.789	76.27	14:53:52.838
2 -	2:09.925		0.592	82.26	14:56:02.763
3 -	2:10.921		1.588	81.63	14:58:13.684
4 -	2:09.829	**(2)**	0.496	82.32	15:00:23.513
5 -	2:09.878	**(3)**	0.545	82.29	15:02:33.391
6 -	2:10.152		0.819	82.11	15:04:43.543
7 -	***2:09.333***	***(1)***		***82.64***	***15:06:52.876***

P26 147 Sean CHASTON

LAP	LAP TIME		DIFF	MPH	TIME OF DAY
1 -	2:24.919		16.654	73.75	14:53:57.635
2 -	2:11.215		2.950	81.45	14:56:08.850
3 -	2:11.231		2.966	81.44	14:58:20.081
4 -	2:09.165	**(3)**	0.900	82.74	15:00:29.246
5 -	2:08.379	**(2)**	0.114	83.25	15:02:37.625
6 -	***2:08.265***	***(1)***		***83.32***	***15:04:45.890***
7 -	2:22.065		13.800	75.23	15:07:07.955

P27 51 Andy DURANT

LAP	LAP TIME		DIFF	MPH	TIME OF DAY
1 -	2:27.107		15.509	72.65	14:53:59.823
2 -	2:13.916		2.318	79.81	14:56:13.739
3 -	2:11.742	**(2)**	0.144	81.12	14:58:25.481
4 -	2:12.052	**(3)**	0.454	80.93	15:00:37.533
5 -	2:12.591		0.993	80.60	15:02:50.124
6 -	2:12.410		0.812	80.71	15:05:02.534
7 -	***2:11.598***	***(1)***		***81.21***	***15:07:14.132***

P28 30 Duncan GROVE

LAP	LAP TIME		DIFF	MPH	TIME OF DAY
1 -	2:28.612		15.227	71.91	14:54:01.328
2 -	2:15.771	**(3)**	2.386	78.72	14:56:17.099
3 -	2:16.121		2.736	78.51	14:58:33.220
4 -	2:14.589	**(2)**	1.204	79.41	15:00:47.809
5 -	***2:13.385***	***(1)***		***80.12***	***15:03:01.194***
6 -	2:16.300		2.915	78.41	15:05:17.494

P29 94 Michael WINDSOR

LAP	LAP TIME		DIFF	MPH	TIME OF DAY
1 -	2:27.005		12.098	72.70	14:53:59.721
2 -	2:16.691	**(3)**	1.784	78.19	14:56:16.412
3 -	2:16.928		2.021	78.05	14:58:33.340
4 -	***2:14.907***	***(1)***		***79.22***	***15:00:48.247***
5 -	2:16.301	**(2)**	1.394	78.41	15:03:04.548
6 -	2:18.744		3.837	77.03	15:05:23.292

P30 18 Jaques HESSE

LAP	LAP TIME		DIFF	MPH	TIME OF DAY
1 -	2:22.528		9.848	74.98	14:53:55.244
2 -	2:13.572		0.892	80.01	14:56:08.816
3 -	2:14.738		2.058	79.32	14:58:23.554
4 -	2:13.030	**(2)**	0.350	80.34	15:00:36.584
5 -	2:13.099	**(3)**	0.419	80.30	15:02:49.683

DIFF = Difference To Personal Best Lap

6 -	***2:12.680***	***(1)***		***80.55***	***15:05:02.363***

P31 124 Tommy MOUNTAIN

LAP	LAP TIME		DIFF	MPH	TIME OF DAY
1 -	2:10.682		10.468	81.78	14:53:43.398
2 -	2:00.602	**(2)**	0.388	88.62	14:55:44.000
3 -	***2:00.214***	***(1)***		***88.90***	***14:57:44.214***
4 -	2:01.499	**(3)**	1.285	87.96	14:59:45.713

P32 122 Paul WILSON

LAP	LAP TIME		DIFF	MPH	TIME OF DAY
1 -	2:27.893	**(3)**	9.806	72.26	14:54:00.609
2 -	2:18.646	**(2)**	0.559	77.08	14:56:19.255
3 -	***2:18.087***	***(1)***		***77.40***	***14:58:37.342***

P33 77 Richard HICKLING

LAP	LAP TIME		DIFF	MPH	TIME OF DAY
1 -	***2:13.767***	***(1)***		***79.90***	***14:53:46.483***

Weather / Track : Cloudy / Dry

Snetterton 300
Circuit Length = 2.9689 miles
Start: 14:51 Flag 15:05 End: 15:07

MRO Minitwins inc Juniors

Snetterton 300

6th & 7th September 2014

Results Provided by Timing Solutions Ltd
www.tsl-timing.com

BMCRC - MRO Championships 2014 - Rnd 8 @ Snetterton 300

MRO Minitwins inc Juniors

QUALIFYING - CLASSIFICATION - AMENDED

HOYL INSURANCE

POS	NO	CL	PIC	NAME	ENTRY	TIME	ON	LAPS	GAP	DIFF	MPH
1	**30**		1	**Richard GOODE**	Suzuki - WPS/Geoff Hand Auto	**2:05.206**	7	7			85.36
2	**22**		2	**Jake POVAH**	Suzuki - www.78plate.com	**2:06.152**	6	6	**0.946**	0.946	84.72
3	**195**		3	**Ali BLACK**	Suzuki -	**2:07.115**	6	6	**1.909**	0.963	84.08
4	**40**		4	**Paul WILBY**	Suzuki - Nutsmoto	**2:07.391**	6	6	**2.185**	0.276	83.89
5	**95**		5	**Grant ROBERTSON**	Suzuki - NP Motorcycles	**2:07.834**	6	6	**2.628**	0.443	83.60
6	**92**		6	**Matt LAST**	Suzuki - PST/Beck & Pollitzer	**2:08.106**	6	6	**2.900**	0.272	83.43
7	**5**		7	**Barry MANTELL**	Suzuki -	**2:08.626**	5	6	**3.420**	0.520	83.09
8	**35**	J	1	**Tyler WALSH**	Suzuki - GBR Powerlines	**2:08.728**	5	5	**3.522**	0.102	83.02
9	**112**	J	2	**James NAGY**	Suzuki - Haybuck M/Cycles	**2:08.890**	4	5	**3.684**	0.162	82.92
10	**32**	J	3	**Mark PIPER**	Suzuki -	**2:08.957**	4	6	**3.751**	0.067	82.88
11	**98**		8	**Steve TOPPING**	Suzuki -	**2:09.142**	3	6	**3.936**	0.185	82.76
12	**82**		9	**Matt HINNELLS**	Suzuki -	**2:09.301**	4	6	**4.095**	0.159	82.66
13	**4**		10	**Tim NEAVE**	CF Moto -	**2:10.103**	2	4	**4.897**	0.802	82.15
14	**52**		11	**Paul JOHNSTON**	Suzuki - Epayme	**2:10.196**	6	6	**4.990**	0.093	82.09
15	**19**		12	**Kevin LILLEY**	Suzuki - TC Repair & Supply	**2:10.676**	4	6	**5.470**	0.480	81.79
16	**94**		13	**Oliver READ**	Suzuki - Dad	**2:10.908**	3	6	**5.702**	0.232	81.64
17	**124**	J	4	**Kurtis BUTLER**	Suzuki - PGVM/3VK	**2:10.910**	4	6	**5.704**	0.002	81.64
18	**65**		14	**Richard BUTT**	Suzuki - KJ Shelley Builders	**2:11.127**	6	6	**5.921**	0.217	81.50
19	**58**		15	**Steve COSTIN**	Suzuki -	**2:11.309**	4	6	**6.103**	0.182	81.39
20	**69**		16	**Tony RUSSO**	Suzuki - Titan Elevators	**2:11.899**	4	6	**6.693**	0.590	81.03
21	**51**		17	**Theo RUTTER**	Suzuki -	**2:12.292**	6	6	**7.086**	0.393	80.79
22	**3**	J	5	**Marcus NEWALL**	Suzuki -	**2:12.410**	6	6	**7.204**	0.118	80.71
23	**37**		18	**Stephen WILSON**	Suzuki -	**2:12.422**	6	6	**7.216**	0.012	80.71
24	**50**		19	**Andrew LING**	Suzuki -	**2:12.522**	4	6	**7.316**	0.100	80.65
25	**28**		20	**Dominic VEASEY**	Suzuki -	**2:13.717**	3	6	**8.511**	1.195	79.93
26	**81**		21	**Malvern MAY**	Suzuki -	**2:13.808**	4	5	**8.602**	0.091	79.87
27	**118**		22	**James PLUMMER**	Suzuki -	**2:13.858**	4	4	**8.652**	0.050	79.84
28	**39**		23	**Rob WILLIAMS**	Suzuki -	**2:15.467**	4	6	**10.261**	1.609	78.89
29	**169**		24	**Verity MILES**	Suzuki - Bike Shop-Long Eaton	**2:18.326**	4	6	**13.120**	2.859	77.26
30	**20**		25	**Jose TOUCEDA**	Suzuki -	**2:19.208**	5	6	**14.002**	0.882	76.77
31	**63**		26	**Steve SMULOVIC**	Suzuki -	**2:19.234**	4	6	**14.028**	0.026	76.76
32	**25**		27	**Grant WALDER**	Suzuki -	**2:27.619**	2	2	**22.413**	8.385	72.40
33	**115**	J	6	**Harry TRUELOVE**	Suzuki -	**2:32.169**	1	3	**26.963**	4.550	70.23
DQ	**59**			**Matthew TRUELOVE**	Suzuki -						

No 59 - Disqualified for a technical infringement

Weather / Track : Cloudy / Dry

These results are provisional until the conclusion of any judicial and technical matters.

Snetterton 300
Circuit Length = 2.9689 miles
Start: 10:06 Flag 10:20 End: 10:22

Clerk Of Course :		Timekeeper :

Results can be found at www.tsl-timing.com

Printed - 11:23 Saturday, 06 September 2014

BRITISH MOTOR CYCLE RACING CLUB

TSL SPORTS TIMING TIMING SOLUTIONS LTD

MRO

BMCRC - MRO Championships 2014 - Rnd 8 @ Snetterton 300

MRO Minitwins inc Juniors

QUALIFYING - LAP ANALYSIS

DIFF = Difference To Personal Best Lap

P1 30 Richard GOODE

LAP	LAP TIME		DIFF	MPH	TIME OF DAY
1 -	2:11.025		5.819	81.57	10:09:19.235
2 -	2:07.468		2.262	83.84	10:11:26.703
3 -	2:07.115		1.909	84.08	10:13:33.818
4 -	2:06.056	(2)	0.850	84.78	10:15:39.874
5 -	2:06.895		1.689	84.22	10:17:46.769
6 -	2:06.104	(3)	0.898	84.75	10:19:52.873
7 -	***2:05.206***	**(1)**		***85.36***	***10:21:58.079***

P2 22 Jake POVAH

LAP	LAP TIME		DIFF	MPH	TIME OF DAY
1 -	2:13.730		7.578	79.92	10:09:46.260
2 -	2:10.051		3.899	82.18	10:11:56.311
3 -	2:08.232		2.080	83.34	10:14:04.543
4 -	2:07.122	(3)	0.970	84.07	10:16:11.665
5 -	2:06.354	(2)	0.202	84.58	10:18:18.019
6 -	***2:06.152***	**(1)**		***84.72***	***10:20:24.171***

P3 59 Matthew TRUELOVE

LAP	LAP TIME		DIFF	MPH	TIME OF DAY
1 -	2:14.671		8.495	79.36	10:09:25.801
2 -	2:07.574		1.398	83.77	10:11:33.375
3 -	2:12.956		6.780	80.38	10:13:46.331
4 -	***2:06.176***	**(1)**		***84.70***	***10:15:52.507***
5 -	2:07.239	(2)	1.063	84.00	10:17:59.746
6 -	2:07.514	(3)	1.338	83.81	10:20:07.260

P4 195 Ali BLACK

LAP	LAP TIME		DIFF	MPH	TIME OF DAY
1 -	2:13.513		6.398	80.05	10:09:23.185
2 -	2:09.182		2.067	82.73	10:11:32.367
3 -	2:09.821		2.706	82.32	10:13:42.188
4 -	2:07.999	(2)	0.884	83.50	10:15:50.187
5 -	2:08.092	(3)	0.977	83.44	10:17:58.279
6 -	***2:07.115***	**(1)**		***84.08***	***10:20:05.394***

P5 40 Paul WILBY

LAP	LAP TIME		DIFF	MPH	TIME OF DAY
1 -	2:13.788		6.397	79.88	10:09:23.731
2 -	2:09.624		2.233	82.45	10:11:33.355
3 -	2:08.506	(3)	1.115	83.17	10:13:41.861
4 -	2:08.049	(2)	0.658	83.46	10:15:49.910
5 -	2:08.648		1.257	83.08	10:17:58.558
6 -	***2:07.391***	**(1)**		***83.89***	***10:20:05.949***

P6 95 Grant ROBERTSON

LAP	LAP TIME		DIFF	MPH	TIME OF DAY
1 -	2:13.338		5.504	80.15	10:09:22.872
2 -	2:09.623		1.789	82.45	10:11:32.495
3 -	2:09.429		1.595	82.57	10:13:41.924
4 -	2:08.944	(3)	1.110	82.88	10:15:50.868
5 -	2:08.767	(2)	0.933	83.00	10:17:59.635
6 -	***2:07.834***	**(1)**		***83.60***	***10:20:07.469***

P7 92 Matt LAST

LAP	LAP TIME		DIFF	MPH	TIME OF DAY
1 -	2:12.770		4.664	80.50	10:09:23.551

DIFF = Difference To Personal Best Lap

2 -	2:09.172		1.066	82.74	10:11:32.723
3 -	2:08.733	(3)	0.627	83.02	10:13:41.456
4 -	2:08.636	(2)	0.530	83.08	10:15:50.092
5 -	2:08.899		0.793	82.91	10:17:58.991
6 -	***2:08.106***	**(1)**		***83.43***	***10:20:07.097***

P8 5 Barry MANTELL

LAP	LAP TIME		DIFF	MPH	TIME OF DAY
1 -	2:20.630		12.004	76.00	10:09:57.972
2 -	2:12.341		3.715	80.76	10:12:10.313
3 -	2:10.631		2.005	81.81	10:14:20.944
4 -	2:10.224	(3)	1.598	82.07	10:16:31.168
5 -	***2:08.626***	**(1)**		***83.09***	***10:18:39.794***
6 -	2:08.973	(2)	0.347	82.87	10:20:48.767

P9 35 Tyler WALSH

LAP	LAP TIME		DIFF	MPH	TIME OF DAY
1 -	2:20.534		11.806	76.05	10:09:34.607
2 -	2:11.513		2.785	81.27	10:11:46.120
3 -	2:10.062	(3)	1.334	82.17	10:13:56.182
4 -	2:08.879	(2)	0.151	82.93	10:16:05.061
5 -	***2:08.728***	**(1)**		***83.02***	***10:18:13.789***

P10 112 James NAGY

LAP	LAP TIME		DIFF	MPH	TIME OF DAY
1 -	2:13.437		4.547	80.09	10:09:24.901
2 -	2:09.063	(2)	0.173	82.81	10:11:33.964
3 -	2:09.368	(3)	0.478	82.61	10:13:43.332
4 -	***2:08.890***	**(1)**		***82.92***	***10:15:52.222***
5 -	2:09.447		0.557	82.56	10:18:01.669

P11 32 Mark PIPER

LAP	LAP TIME		DIFF	MPH	TIME OF DAY
1 -	2:16.970		8.013	78.03	10:10:42.985
2 -	2:12.794	(3)	3.837	80.48	10:12:55.779
3 -	2:09.866	(2)	0.909	82.30	10:15:05.645
4 -	***2:08.957***	**(1)**		***82.88***	***10:17:14.602***
5 -	2:22.906		13.949	74.79	10:19:37.508
6 -	2:12.964		4.007	80.38	10:21:50.472

P12 98 Steve TOPPING

LAP	LAP TIME		DIFF	MPH	TIME OF DAY
1 -	2:14.420		5.278	79.51	10:09:24.564
2 -	2:10.155	(2)	1.013	82.11	10:11:34.719
3 -	***2:09.142***	**(1)**		***82.76***	***10:13:43.861***
4 -	2:10.650		1.508	81.80	10:15:54.511
5 -	2:10.247	(3)	1.105	82.06	10:18:04.758
6 -	2:10.780		1.638	81.72	10:20:15.538

P13 82 Matt HINNELLS

LAP	LAP TIME		DIFF	MPH	TIME OF DAY
1 -	2:24.404		15.103	74.01	10:09:39.555
2 -	2:12.603		3.302	80.60	10:11:52.158
3 -	2:11.419		2.118	81.32	10:14:03.577
4 -	***2:09.301***	**(1)**		***82.66***	***10:16:12.878***
5 -	2:10.149	(2)	0.848	82.12	10:18:23.027
6 -	2:10.391	(3)	1.090	81.96	10:20:33.418

Weather / Track : Cloudy / Dry

Snetterton 300
Circuit Length = 2.9689 miles
Start: 10:06 Flag 10:20 End: 10:22

BMCRC - MRO Championships 2014 - Rnd 8 @ Snetterton 300

MRO Minitwins inc Juniors

QUALIFYING - LAP ANALYSIS

DIFF = Difference To Personal Best Lap

P14 4 Tim NEAVE

LAP	LAP TIME		DIFF	MPH	TIME OF DAY
1 -	2:17.873	(3)	7.770	77.52	10:09:54.638
2 -	***2:10.103***	**(1)**		***82.15***	***10:12:04.741***
3 -	2:11.786	(2)	1.683	81.10	10:14:16.527
4 -	2:21.905	**P**	11.802	75.31	10:16:38.432

P15 52 Paul JOHNSTON

LAP	LAP TIME		DIFF	MPH	TIME OF DAY
1 -	2:15.361		5.165	78.95	10:09:49.833
2 -	2:13.119		2.923	80.28	10:12:02.952
3 -	2:12.533		2.337	80.64	10:14:15.485
4 -	2:12.031	(3)	1.835	80.95	10:16:27.516
5 -	2:11.007	(2)	0.811	81.58	10:18:38.523
6 -	***2:10.196***	**(1)**		***82.09***	***10:20:48.719***

P16 19 Kevin LILLEY

LAP	LAP TIME		DIFF	MPH	TIME OF DAY
1 -	2:21.151		10.475	75.72	10:09:57.945
2 -	2:14.189		3.513	79.64	10:12:12.134
3 -	2:10.694	(2)	0.018	81.77	10:14:22.828
4 -	***2:10.676***	**(1)**		***81.79***	***10:16:33.504***
5 -	2:11.807		1.131	81.08	10:18:45.311
6 -	2:10.873	(3)	0.197	81.66	10:20:56.184

P17 94 Oliver READ

LAP	LAP TIME		DIFF	MPH	TIME OF DAY
1 -	2:14.933		4.025	79.21	10:09:47.251
2 -	2:11.253	(2)	0.345	81.43	10:11:58.504
3 -	***2:10.908***	**(1)**		***81.64***	***10:14:09.412***
4 -	2:12.411		1.503	80.71	10:16:21.823
5 -	2:12.516		1.608	80.65	10:18:34.339
6 -	2:12.152	(3)	1.244	80.87	10:20:46.491

P18 124 Kurtis BUTLER

LAP	LAP TIME		DIFF	MPH	TIME OF DAY
1 -	2:26.332		15.422	73.03	10:10:01.957
2 -	2:11.859	(3)	0.949	81.05	10:12:13.816
3 -	2:14.232		3.322	79.62	10:14:28.048
4 -	***2:10.910***	**(1)**		***81.64***	***10:16:38.958***
5 -	2:11.150	(2)	0.240	81.49	10:18:50.108
6 -	2:12.480		1.570	80.67	10:21:02.588

P19 65 Richard BUTT

LAP	LAP TIME		DIFF	MPH	TIME OF DAY
1 -	2:26.702		15.575	72.85	10:09:43.318
2 -	2:15.165		4.038	79.07	10:11:58.483
3 -	2:12.582	(3)	1.455	80.61	10:14:11.065
4 -	2:12.044	(2)	0.917	80.94	10:16:23.109
5 -	2:13.693		2.566	79.94	10:18:36.802
6 -	***2:11.127***	**(1)**		***81.50***	***10:20:47.929***

P20 58 Steve COSTIN

LAP	LAP TIME		DIFF	MPH	TIME OF DAY
1 -	2:22.698		11.389	74.90	10:09:37.265
2 -	2:14.824		3.515	79.27	10:11:52.089
3 -	2:12.358		1.049	80.75	10:14:04.447
4 -	***2:11.309***	**(1)**		***81.39***	***10:16:15.756***

DIFF = Difference To Personal Best Lap

5 -	2:11.424	(2)	0.115	81.32	10:18:27.180
6 -	2:12.142	(3)	0.833	80.88	10:20:39.322

P21 69 Tony RUSSO

LAP	LAP TIME		DIFF	MPH	TIME OF DAY
1 -	2:21.444		9.545	75.56	10:09:57.244
2 -	2:15.093		3.194	79.11	10:12:12.337
3 -	2:13.420		1.521	80.10	10:14:25.757
4 -	***2:11.899***	**(1)**		***81.03***	***10:16:37.656***
5 -	2:12.831	(3)	0.932	80.46	10:18:50.487
6 -	2:12.200	(2)	0.301	80.84	10:21:02.687

P22 51 Theo RUTTER

LAP	LAP TIME		DIFF	MPH	TIME OF DAY
1 -	2:24.270		11.978	74.08	10:09:36.875
2 -	2:17.140		4.848	77.93	10:11:54.015
3 -	2:13.968	(3)	1.676	79.78	10:14:07.983
4 -	2:14.369		2.077	79.54	10:16:22.352
5 -	2:12.567	(2)	0.275	80.62	10:18:34.919
6 -	***2:12.292***	**(1)**		***80.79***	***10:20:47.211***

P23 3 Marcus NEWALL

LAP	LAP TIME		DIFF	MPH	TIME OF DAY
1 -	2:23.568		11.158	74.44	10:09:36.443
2 -	2:16.213		3.803	78.46	10:11:52.656
3 -	2:14.984		2.574	79.18	10:14:07.640
4 -	2:14.296	(3)	1.886	79.58	10:16:21.936
5 -	2:13.636	(2)	1.226	79.97	10:18:35.572
6 -	***2:12.410***	**(1)**		***80.71***	***10:20:47.982***

P24 37 Stephen WILSON

LAP	LAP TIME		DIFF	MPH	TIME OF DAY
1 -	2:24.581		12.159	73.92	10:10:01.052
2 -	2:15.243		2.821	79.02	10:12:16.295
3 -	2:13.829	(2)	1.407	79.86	10:14:30.124
4 -	2:14.103	(3)	1.681	79.70	10:16:44.227
5 -	2:15.076		2.654	79.12	10:18:59.303
6 -	***2:12.422***	**(1)**		***80.71***	***10:21:11.725***

P25 50 Andrew LING

LAP	LAP TIME		DIFF	MPH	TIME OF DAY
1 -	2:24.693		12.171	73.86	10:10:01.583
2 -	2:17.056		4.534	77.98	10:12:18.639
3 -	2:13.742	(3)	1.220	79.91	10:14:32.381
4 -	***2:12.522***	**(1)**		***80.65***	***10:16:44.903***
5 -	2:16.654		4.132	78.21	10:19:01.557
6 -	2:13.469	(2)	0.947	80.07	10:21:15.026

P26 28 Dominic VEASEY

LAP	LAP TIME		DIFF	MPH	TIME OF DAY
1 -	2:22.158		8.441	75.18	10:09:57.002
2 -	2:14.932	(3)	1.215	79.21	10:12:11.934
3 -	***2:13.717***	**(1)**		***79.93***	***10:14:25.651***
4 -	2:15.113		1.396	79.10	10:16:40.764
5 -	2:14.668	(2)	0.951	79.36	10:18:55.432
6 -	2:15.385		1.668	78.94	10:21:10.817

Weather / Track : Cloudy / Dry

Snetterton 300
Circuit Length = 2.9689 miles
Start: 10:06 Flag 10:20 End: 10:22

BMCRC - MRO Championships 2014 - Rnd 8 @ Snetterton 300

MRO Minitwins inc Juniors

QUALIFYING - LAP ANALYSIS

DIFF = Difference To Personal Best Lap

P27 81 Malvern MAY

LAP	LAP TIME		DIFF	MPH	TIME OF DAY
1 -	2:25.203		11.395	73.60	10:10:01.995
2 -	2:17.323		3.515	77.83	10:12:19.318
3 -	2:14.637	**(2)**	0.829	79.38	10:14:33.955
4 -	***2:13.808***	**(1)**		***79.87***	***10:16:47.763***
5 -	2:14.736	**(3)**	0.928	79.32	10:19:02.499

P28 118 James PLUMMER

LAP	LAP TIME		DIFF	MPH	TIME OF DAY
1 -	2:28.773		14.915	71.84	10:10:04.791
2 -	2:20.384	**(3)**	6.526	76.13	10:12:25.175
3 -	2:15.686	**(2)**	1.828	78.77	10:14:40.861
4 -	***2:13.858***	**(1)**		***79.84***	***10:16:54.719***

P29 39 Rob WILLIAMS

LAP	LAP TIME		DIFF	MPH	TIME OF DAY
1 -	2:34.346		18.879	69.24	10:10:18.828
2 -	2:19.867		4.400	76.41	10:12:38.695
3 -	2:16.439	**(2)**	0.972	78.33	10:14:55.134
4 -	***2:15.467***	**(1)**		***78.89***	***10:17:10.601***
5 -	2:21.553		6.086	75.50	10:19:32.154
6 -	2:17.699	**(3)**	2.232	77.61	10:21:49.853

P30 169 Verity MILES

LAP	LAP TIME		DIFF	MPH	TIME OF DAY
1 -	2:23.471		5.145	74.49	10:09:56.862
2 -	2:22.015		3.689	75.26	10:12:18.877
3 -	2:19.079		0.753	76.84	10:14:37.956
4 -	***2:18.326***	**(1)**		***77.26***	***10:16:56.282***
5 -	2:18.951	**(3)**	0.625	76.91	10:19:15.233
6 -	2:18.483	**(2)**	0.157	77.17	10:21:33.716

P31 20 Jose TOUCEDA

LAP	LAP TIME		DIFF	MPH	TIME OF DAY
1 -	2:26.511		7.303	72.95	10:10:01.629
2 -	2:19.608	**(2)**	0.400	76.55	10:12:21.237
3 -	2:19.731	**(3)**	0.523	76.49	10:14:40.968
4 -	2:20.010		0.802	76.33	10:17:00.978
5 -	***2:19.208***	**(1)**		***76.77***	***10:19:20.186***
6 -	2:22.868		3.660	74.81	10:21:43.054

P32 63 Steve SMULOVIC

LAP	LAP TIME		DIFF	MPH	TIME OF DAY
1 -	2:35.426		16.192	68.76	10:10:10.939
2 -	2:22.599		3.365	74.95	10:12:33.538
3 -	2:19.674	**(2)**	0.440	76.52	10:14:53.212
4 -	***2:19.234***	**(1)**		***76.76***	***10:17:12.446***
5 -	2:20.583		1.349	76.02	10:19:33.029
6 -	2:20.001	**(3)**	0.767	76.34	10:21:53.030

P33 25 Grant WALDER

LAP	LAP TIME		DIFF	MPH	TIME OF DAY
1 -	2:33.535	**(2)**	5.916	69.61	10:10:15.378
2 -	***2:27.619***	**(1)**		***72.40***	***10:12:42.997***

DIFF = Difference To Personal Best Lap

P34 115 Harry TRUELOVE

LAP	LAP TIME		DIFF	MPH	TIME OF DAY
1 -	***2:32.169***	**(1)**		***70.23***	***10:09:43.378***
2 -	3:56.474	**P**	1:24.305	45.19	10:13:39.852
3 -	4:44.178	**P**	2:12.009	37.61	10:18:24.030

Weather / Track : Cloudy / Dry

Snetterton 300
Circuit Length = 2.9689 miles
Start: 10:06 Flag 10:20 End: 10:22

BMCRC - MRO Championships 2014 - Rnd 8 @ Snetterton 300

MRO Minitwins inc Juniors

RACE 5 - GRID - AMENDED

HOYL INSURANCE

ROW 11	33 115 Harry TRUELOVE 2:32.169	32 25 Grant WALDER 2:27.619	31 63 Steve SMULOVIC 2:19.234
ROW 10	30 20 Jose TOUCEDA 2:19.208	29 169 Verity MILES 2:18.326	28 39 Rob WILLIAMS 2:15.467
ROW 9	27 118 James PLUMMER 2:13.858	26 81 Malvern MAY 2:13.808	25 28 Dominic VEASEY 2:13.717
ROW 8	24 50 Andrew LING 2:12.522	23 37 Stephen WILSON 2:12.422	22 3 Marcus NEWALL 2:12.410
ROW 7	21 51 Theo RUTTER 2:12.292	20 69 Tony RUSSO 2:11.899	19 58 Steve COSTIN 2:11.309
ROW 6	18 65 Richard BUTT 2:11.127	17 124 Kurtis BUTLER 2:10.910	16 94 Oliver READ 2:10.908
ROW 5	15 19 Kevin LILLEY 2:10.676	14 52 Paul JOHNSTON 2:10.196	13 4 Tim NEAVE 2:10.103
ROW 4	12 82 Matt HINNELLS 2:09.301	11 98 Steve TOPPING 2:09.142	10 32 Mark PIPER 2:08.957
ROW 3	9 112 James NAGY 2:08.890	8 35 Tyler WALSH 2:08.728	7 5 Barry MANTELL 2:08.626
ROW 2	6 92 Matt LAST 2:08.106	5 95 Grant ROBERTSON 2:07.834	4 40 Paul WILBY 2:07.391
ROW 1	3 195 Ali BLACK 2:07.115	2 22 Jake POVAH 2:06.152	1 30 Richard GOODE 2:05.206

Pole

No 59 removed from grid

Snetterton 300
Circuit Length = 2.9689 miles

These results are provisional until the conclusion of any judicial and technical matters.

Clerk Of Course :		Timekeeper :

Results can be found at www.tsl-timing.com

Printed - 11:24 Saturday, 06 September 2014

TSL SPORTS TIMING TIMING SOLUTIONS LTD

BMCRC - MRO Championships 2014 - Rnd 8 @ Snetterton 300

MRO Minitwins inc Juniors

RACE 5 - CLASSIFICATION

HOYL INSURANCE

POS	NO	CL	PIC	NAME	ENTRY	LAPS	TIME	GAP	DIFF	MPH	BEST	ON
1	**30**		1	Richard GOODE	Suzuki - WPS/Geoff Hand Auto	**5**	10:36.600			83.94	**2:05.144**	5
2	**195**		2	Ali BLACK	Suzuki -	**5**	10:37.187	**0.587**	0.587	83.86	**2:05.328**	5
3	**40**		3	Paul WILBY	Suzuki - Nutsmoto	**5**	10:39.458	**2.858**	2.271	83.57	**2:06.219**	5
4	**22**		4	Jake POVAH	Suzuki - www.78plate.com	**5**	10:40.078	**3.478**	0.620	83.49	**2:06.462**	4
5	**95**		5	Grant ROBERTSON	Suzuki - NP Motorcycles	**5**	10:40.758	**4.158**	0.680	83.40	**2:06.678**	3
6	**112**	J	1	James NAGY	Suzuki - Haybuck M/Cycles	**5**	10:47.197	**10.597**	6.439	82.57	**2:07.559**	3
7	**124**	J	2	Kurtis BUTLER	Suzuki - PGVM/3VK	**5**	10:47.258	**10.658**	0.061	82.56	**2:07.172**	3
8	**32**	J	3	Mark PIPER	Suzuki -	**5**	10:55.978	**19.378**	8.720	81.46	**2:09.187**	4
9	**98**		6	Steve TOPPING	Suzuki -	**5**	10:56.619	**20.019**	0.641	81.38	**2:09.467**	3
10	**19**		7	Kevin LILLEY	Suzuki - TC Repair & Supply	**5**	10:56.697	**20.097**	0.078	81.37	**2:09.103**	3
11	**4**		8	Tim NEAVE	CF Moto -	**5**	10:57.179	**20.579**	0.482	81.31	**2:09.421**	2
12	**59**		9	Matthew TRUELOVE	Suzuki -	**5**	10:57.260	**20.660**	0.081	81.30	**2:08.531**	3
13	**82**		10	Matt HINNELLS	Suzuki -	**5**	10:57.633	**21.033**	0.373	81.26	**2:09.129**	3
14	**35**	J	4	Tyler WALSH	Suzuki - GBR Powerlines	**5**	10:57.735	**21.135**	0.102	81.24	**2:09.066**	2
15	**58**		11	Steve COSTIN	Suzuki -	**5**	10:59.575	**22.975**	1.840	81.02	**2:09.030**	3
16	**52**		12	Paul JOHNSTON	Suzuki - Epayme	**5**	10:59.987	**23.387**	0.412	80.97	**2:09.589**	5
17	**3**	J	5	Marcus NEWALL	Suzuki -	**5**	11:07.449	**30.849**	7.462	80.06	**2:11.854**	3
18	**37**		13	Stephen WILSON	Suzuki -	**5**	11:07.823	**31.223**	0.374	80.02	**2:09.836**	5
19	**69**		14	Tony RUSSO	Suzuki - Titan Elevators	**5**	11:08.591	**31.991**	0.768	79.92	**2:10.038**	4
20	**65**		15	Richard BUTT	Suzuki - KJ Shelley Builders	**5**	11:08.812	**32.212**	0.221	79.90	**2:10.071**	5
21	**51**		16	Theo RUTTER	Suzuki -	**5**	11:11.362	**34.762**	2.550	79.59	**2:11.525**	4
22	**81**		17	Malvern MAY	Suzuki -	**5**	11:11.885	**35.285**	0.523	79.53	**2:11.049**	4
23	**94**		18	Oliver READ	Suzuki - Dad	**5**	11:18.181	**41.581**	6.296	78.79	**2:09.798**	3
24	**169**		19	Verity MILES	Suzuki - Bike Shop-Long Eaton	**5**	11:22.602	**46.002**	4.421	78.28	**2:13.993**	5
25	**50**		20	Andrew LING	Suzuki -	**5**	11:23.333	**46.733**	0.731	78.20	**2:14.259**	2
26	**28**		21	Dominic VEASEY	Suzuki -	**5**	11:24.106	**47.506**	0.773	78.11	**2:13.711**	2
27	**39**		22	Rob WILLIAMS	Suzuki -	**5**	11:29.805	**53.205**	5.699	77.47	**2:14.176**	5
28	**63**		23	Steve SMULOVIC	Suzuki -	**5**	11:43.180	**1:06.580**	13.375	75.99	**2:16.334**	4
29	**20**		24	Jose TOUCEDA	Suzuki -	**5**	11:43.283	**1:06.683**	0.103	75.98	**2:17.028**	3
30	**25**		25	Grant WALDER	Suzuki -	**5**	11:55.921	**1:19.321**	12.638	74.64	**2:20.872**	4
					NOT CLASSIFIED							
DNF	**92**			Matt LAST	Suzuki - PST/Beck & Pollitzer	**1**	2:14.039	**4 Laps**	4 Laps	79.73	**2:14.039**	1
DNF	**5**			Barry MANTELL	Suzuki -	**0**						
DNF	**118**			James PLUMMER	Suzuki -	**0**						
DNF	**115**	J		Harry TRUELOVE	Suzuki -	**0**						

FASTEST LAP

30		Richard GOODE	Suzuki - WPS/Geoff Hand Auto	**5**	2:05.144	85.40 mph	137.44 kph	
124	J	Kurtis BUTLER	Suzuki - PGVM/3VK	**3**	2:07.172	84.04 mph	135.25 kph	

Weather / Track : Cloudy / Dry

These results are provisional until the conclusion of any judicial and technical matters.

Snetterton 300
Circuit Length = 2.9689 miles
Start: 14:09 Flag 14:20 End: 14:22

Clerk Of Course :		Timekeeper :

Results can be found at www.tsl-timing.com

Printed - 14:22 Saturday, 06 September 2014

TSL SPORTS TIMING
TIMING SOLUTIONS LTD

MRO

BMCRC - MRO Championships 2014 - Rnd 8 @ Snetterton 300

MRO Minitwins inc Juniors

RACE 5 - LAP CHART

LAP 1	@ 14:12:02.870	
NO	BEHIND	LAP TIME
40		2:12.318
195	0.441	2:12.759
30	0.738	2:13.056
95	0.943	2:13.261
22	1.181	2:13.499
92	1.721	2:14.039
112	3.039	2:15.357
4	3.540	2:15.858
98	4.489	2:16.807
32	4.917	2:17.235
124	5.018	2:17.336
35	5.913	2:18.231
19	6.044	2:18.362
82	6.643	2:18.961
3	6.875	2:19.193
52	6.902	2:19.220
94	7.425	2:19.743
59	9.089	2:21.407
58	9.111	2:21.429
51	9.633	2:21.951
81	9.930	2:22.248
65	10.176	2:22.494
69	11.251	2:23.569
37	11.314	2:23.632
28	11.719	2:24.037
50	11.962	2:24.280
169	13.012	2:25.330
39	15.441	2:27.759
20	15.952	2:28.270
25	18.138	2:30.456
63	18.611	2:30.929

LAP 2	@ 14:14:10.055	
NO	BEHIND	LAP TIME
195		2:06.744
30	0.054	2:06.501
22	0.553	2:06.557
40	0.589	2:07.774
95	1.021	2:07.263
112	4.550	2:08.696
4	5.776	2:09.421
124	5.833	2:08.000
98	6.891	2:09.587
32	7.780	2:10.048
35	7.794	2:09.066
19	8.652	2:09.793
82	9.102	2:09.644
52	10.881	2:11.164
59	11.054	2:09.150
94	11.195	2:10.955
3	11.703	2:12.013
58	12.027	2:10.101
65	16.175	2:13.184
51	16.202	2:13.754
69	16.452	2:12.386
81	16.586	2:13.841
37	17.461	2:13.332
28	18.245	2:13.711
50	19.036	2:14.259
169	19.913	2:14.086
39	25.689	2:17.433
20	26.857	2:18.090
63	30.216	2:18.790
25	32.545	2:21.592

LAP 3	@ 14:16:16.564	
NO	BEHIND	LAP TIME
30		2:06.455
195	0.301	2:06.810
40	1.000	2:06.920
22	1.024	2:06.980
95	1.190	2:06.678
112	5.600	2:07.559
124	6.496	2:07.172
4	8.720	2:09.453
98	9.849	2:09.467
19	11.246	2:09.103
32	11.511	2:10.240
82	11.722	2:09.129
35	11.771	2:10.486
59	13.076	2:08.531
52	14.130	2:09.758
94	14.484	2:09.798
58	14.548	2:09.030
3	17.048	2:11.854
69	21.052	2:11.109
65	21.078	2:11.412
51	22.010	2:12.317
37	22.069	2:11.117
81	22.704	2:12.627
28	26.279	2:14.543
50	27.053	2:14.526
169	27.716	2:14.312
39	34.899	2:15.719
20	37.376	2:17.028
63	41.762	2:18.055
25	48.101	2:22.065

LAP 4	@ 14:18:22.008	
NO	BEHIND	LAP TIME
30		2:05.444
195	0.403	2:05.546
40	1.783	2:06.227
22	2.042	2:06.462
95	2.464	2:06.718
112	7.812	2:07.656
124	8.303	2:07.251
98	15.020	2:10.615
32	15.254	2:09.187
19	15.361	2:09.559
35	15.745	2:09.418
4	15.779	2:12.503
82	16.300	2:10.022
59	16.493	2:08.861
58	18.622	2:09.518
52	18.942	2:10.256
3	23.863	2:12.259
69	25.646	2:10.038
37	26.531	2:09.906
65	27.285	2:11.651
51	28.091	2:11.525
81	28.309	2:11.049
94	33.102	2:24.062
28	36.828	2:15.993
169	37.153	2:14.881
50	37.184	2:15.575
39	44.173	2:14.718
20	51.709	2:19.777
63	52.652	2:16.334
25	1:03.529	2:20.872

LAP 5	@ 14:20:27.152	
NO	BEHIND	LAP TIME
30		2:05.144
195	0.587	2:05.328
40	2.858	2:06.219
22	3.478	2:06.580
95	4.158	2:06.838
112	10.597	2:07.929
124	10.658	2:07.499
32	19.378	2:09.268
98	20.019	2:10.143
19	20.097	2:09.880
4	20.579	2:09.944
59	20.660	2:09.311
82	21.033	2:09.877
35	21.135	2:10.534
58	22.975	2:09.497
52	23.387	2:09.589
3	30.849	2:12.130
37	31.223	2:09.836
69	31.991	2:11.489
65	32.212	2:10.071
51	34.762	2:11.815
81	35.285	2:12.120
94	41.581	2:13.623
169	46.002	2:13.993
50	46.733	2:14.693
28	47.506	2:15.822
39	53.205	2:14.176
63	1:06.580	2:19.072
20	1:06.683	2:20.118
25	1:19.321	2:20.936

Weather / Track : Cloudy / Dry

Snetterton 300
Circuit Length = 2.9689 miles
Start: 14:09 Flag 14:20 End: 14:22

Results can be found at www.tsl-timing.com

Printed - 14:23 Saturday, 06 September 2014

BMCRC - MRO Championships 2014 - Rnd 8 @ Snetterton 300

MRO Minitwins inc Juniors

RACE 5 - LAP ANALYSIS

DIFF = Difference To Personal Best Lap

P1 30 Richard GOODE

LAP	LAP TIME		DIFF	MPH	TIME OF DAY
1 -	2:13.056		7.912	80.32	14:12:03.608
2 -	2:06.501		1.357	84.49	14:14:10.109
3 -	2:06.455	(3)	1.311	84.52	14:16:16.564
4 -	2:05.444	(2)	0.300	85.20	14:18:22.008
5 -	***2:05.144***	**(1)**		***85.40***	***14:20:27.152***

P2 195 Ali BLACK

LAP	LAP TIME		DIFF	MPH	TIME OF DAY
1 -	2:12.759		7.431	80.50	14:12:03.311
2 -	2:06.744	(3)	1.416	84.32	14:14:10.055
3 -	2:06.810		1.482	84.28	14:16:16.865
4 -	2:05.546	(2)	0.218	85.13	14:18:22.411
5 -	***2:05.328***	**(1)**		***85.28***	***14:20:27.739***

P3 40 Paul WILBY

LAP	LAP TIME		DIFF	MPH	TIME OF DAY
1 -	2:12.318		6.099	80.77	14:12:02.870
2 -	2:07.774		1.555	83.64	14:14:10.644
3 -	2:06.920	(3)	0.701	84.21	14:16:17.564
4 -	2:06.227	(2)	0.008	84.67	14:18:23.791
5 -	***2:06.219***	**(1)**		***84.67***	***14:20:30.010***

P4 22 Jake POVAH

LAP	LAP TIME		DIFF	MPH	TIME OF DAY
1 -	2:13.499		7.037	80.06	14:12:04.051
2 -	2:06.557	(2)	0.095	84.45	14:14:10.608
3 -	2:06.980		0.518	84.17	14:16:17.588
4 -	***2:06.462***	**(1)**		***84.51***	***14:18:24.050***
5 -	2:06.580	(3)	0.118	84.43	14:20:30.630

P5 95 Grant ROBERTSON

LAP	LAP TIME		DIFF	MPH	TIME OF DAY
1 -	2:13.261		6.583	80.20	14:12:03.813
2 -	2:07.263		0.585	83.98	14:14:11.076
3 -	***2:06.678***	**(1)**		***84.37***	***14:16:17.754***
4 -	2:06.718	(2)	0.040	84.34	14:18:24.472
5 -	2:06.838	(3)	0.160	84.26	14:20:31.310

P6 112 James NAGY

LAP	LAP TIME		DIFF	MPH	TIME OF DAY
1 -	2:15.357		7.798	78.96	14:12:05.909
2 -	2:08.696		1.137	83.04	14:14:14.605
3 -	***2:07.559***	**(1)**		***83.78***	***14:16:22.164***
4 -	2:07.656	(2)	0.097	83.72	14:18:29.820
5 -	2:07.929	(3)	0.370	83.54	14:20:37.749

P7 124 Kurtis BUTLER

LAP	LAP TIME		DIFF	MPH	TIME OF DAY
1 -	2:17.336		10.164	77.82	14:12:07.888
2 -	2:08.000		0.828	83.50	14:14:15.888
3 -	***2:07.172***	**(1)**		***84.04***	***14:16:23.060***
4 -	2:07.251	(2)	0.079	83.99	14:18:30.311
5 -	2:07.499	(3)	0.327	83.82	14:20:37.810

DIFF = Difference To Personal Best Lap

P8 32 Mark PIPER

LAP	LAP TIME		DIFF	MPH	TIME OF DAY
1 -	2:17.235		8.048	77.88	14:12:07.787
2 -	2:10.048	(3)	0.861	82.18	14:14:17.835
3 -	2:10.240		1.053	82.06	14:16:28.075
4 -	***2:09.187***	**(1)**		***82.73***	***14:18:37.262***
5 -	2:09.268	(2)	0.081	82.68	14:20:46.530

P9 98 Steve TOPPING

LAP	LAP TIME		DIFF	MPH	TIME OF DAY
1 -	2:16.807		7.340	78.12	14:12:07.359
2 -	2:09.587	(2)	0.120	82.47	14:14:16.946
3 -	***2:09.467***	**(1)**		***82.55***	***14:16:26.413***
4 -	2:10.615		1.148	81.82	14:18:37.028
5 -	2:10.143	(3)	0.676	82.12	14:20:47.171

P10 19 Kevin LILLEY

LAP	LAP TIME		DIFF	MPH	TIME OF DAY
1 -	2:18.362		9.259	77.24	14:12:08.914
2 -	2:09.793	(3)	0.690	82.34	14:14:18.707
3 -	***2:09.103***	**(1)**		***82.78***	***14:16:27.810***
4 -	2:09.559	(2)	0.456	82.49	14:18:37.369
5 -	2:09.880		0.777	82.29	14:20:47.249

P11 4 Tim NEAVE

LAP	LAP TIME		DIFF	MPH	TIME OF DAY
1 -	2:15.858		6.437	78.67	14:12:06.410
2 -	***2:09.421***	**(1)**		***82.58***	***14:14:15.831***
3 -	2:09.453	(2)	0.032	82.56	14:16:25.284
4 -	2:12.503		3.082	80.66	14:18:37.787
5 -	2:09.944	(3)	0.523	82.25	14:20:47.731

P12 59 Matthew TRUELOVE

LAP	LAP TIME		DIFF	MPH	TIME OF DAY
1 -	2:21.407		12.876	75.58	14:12:11.959
2 -	2:09.150	(3)	0.619	82.75	14:14:21.109
3 -	***2:08.531***	**(1)**		***83.15***	***14:16:29.640***
4 -	2:08.861	(2)	0.330	82.94	14:18:38.501
5 -	2:09.311		0.780	82.65	14:20:47.812

P13 82 Matt HINNELLS

LAP	LAP TIME		DIFF	MPH	TIME OF DAY
1 -	2:18.961		9.832	76.91	14:12:09.513
2 -	2:09.644	(2)	0.515	82.44	14:14:19.157
3 -	***2:09.129***	**(1)**		***82.77***	***14:16:28.286***
4 -	2:10.022		0.893	82.20	14:18:38.308
5 -	2:09.877	(3)	0.748	82.29	14:20:48.185

P14 35 Tyler WALSH

LAP	LAP TIME		DIFF	MPH	TIME OF DAY
1 -	2:18.231		9.165	77.31	14:12:08.783
2 -	***2:09.066***	**(1)**		***82.81***	***14:14:17.849***
3 -	2:10.486	(3)	1.420	81.90	14:16:28.335
4 -	2:09.418	(2)	0.352	82.58	14:18:37.753
5 -	2:10.534		1.468	81.87	14:20:48.287

Weather / Track : Cloudy / Dry

Snetterton 300
Circuit Length = 2.9689 miles
Start: 14:09 Flag 14:20 End: 14:22

BMCRC - MRO Championships 2014 - Rnd 8 @ Snetterton 300

MRO Minitwins inc Juniors

RACE 5 - LAP ANALYSIS

DIFF = Difference To Personal Best Lap

P15 58 Steve COSTIN

LAP	LAP TIME		DIFF	MPH	TIME OF DAY
1 -	2:21.429		12.399	75.57	14:12:11.981
2 -	2:10.101		1.071	82.15	14:14:22.082
3 -	***2:09.030***	**(1)**		***82.83***	***14:16:31.112***
4 -	2:09.518	**(3)**	0.488	82.52	14:18:40.630
5 -	2:09.497	**(2)**	0.467	82.53	14:20:50.127

P16 52 Paul JOHNSTON

LAP	LAP TIME		DIFF	MPH	TIME OF DAY
1 -	2:19.220		9.631	76.77	14:12:09.772
2 -	2:11.164		1.575	81.48	14:14:20.936
3 -	2:09.758	**(2)**	0.169	82.36	14:16:30.694
4 -	2:10.256	**(3)**	0.667	82.05	14:18:40.950
5 -	***2:09.589***	**(1)**		***82.47***	***14:20:50.539***

P17 3 Marcus NEWALL

LAP	LAP TIME		DIFF	MPH	TIME OF DAY
1 -	2:19.193		7.339	76.78	14:12:09.745
2 -	2:12.013	**(2)**	0.159	80.96	14:14:21.758
3 -	***2:11.854***	**(1)**		***81.05***	***14:16:33.612***
4 -	2:12.259		0.405	80.81	14:18:45.871
5 -	2:12.130	**(3)**	0.276	80.89	14:20:58.001

P18 37 Stephen WILSON

LAP	LAP TIME		DIFF	MPH	TIME OF DAY
1 -	2:23.632		13.796	74.41	14:12:14.184
2 -	2:13.332		3.496	80.16	14:14:27.516
3 -	2:11.117	**(3)**	1.281	81.51	14:16:38.633
4 -	2:09.906	**(2)**	0.070	82.27	14:18:48.539
5 -	***2:09.836***	**(1)**		***82.31***	***14:20:58.375***

P19 69 Tony RUSSO

LAP	LAP TIME		DIFF	MPH	TIME OF DAY
1 -	2:23.569		13.531	74.44	14:12:14.121
2 -	2:12.386		2.348	80.73	14:14:26.507
3 -	2:11.109	**(2)**	1.071	81.52	14:16:37.616
4 -	***2:10.038***	**(1)**		***82.19***	***14:18:47.654***
5 -	2:11.489	**(3)**	1.451	81.28	14:20:59.143

P20 65 Richard BUTT

LAP	LAP TIME		DIFF	MPH	TIME OF DAY
1 -	2:22.494		12.423	75.00	14:12:13.046
2 -	2:13.184		3.113	80.25	14:14:26.230
3 -	2:11.412	**(2)**	1.341	81.33	14:16:37.642
4 -	2:11.651	**(3)**	1.580	81.18	14:18:49.293
5 -	***2:10.071***	**(1)**		***82.17***	***14:20:59.364***

P21 51 Theo RUTTER

LAP	LAP TIME		DIFF	MPH	TIME OF DAY
1 -	2:21.951		10.426	75.29	14:12:12.503
2 -	2:13.754		2.229	79.90	14:14:26.257
3 -	2:12.317	**(3)**	0.792	80.77	14:16:38.574
4 -	***2:11.525***	**(1)**		***81.26***	***14:18:50.099***
5 -	2:11.815	**(2)**	0.290	81.08	14:21:01.914

DIFF = Difference To Personal Best Lap

P22 81 Malvern MAY

LAP	LAP TIME		DIFF	MPH	TIME OF DAY
1 -	2:22.248		11.199	75.13	14:12:12.800
2 -	2:13.841		2.792	79.85	14:14:26.641
3 -	2:12.627	**(3)**	1.578	80.58	14:16:39.268
4 -	***2:11.049***	**(1)**		***81.55***	***14:18:50.317***
5 -	2:12.120	**(2)**	1.071	80.89	14:21:02.437

P23 94 Oliver READ

LAP	LAP TIME		DIFF	MPH	TIME OF DAY
1 -	2:19.743		9.945	76.48	14:12:10.295
2 -	2:10.955	**(2)**	1.157	81.61	14:14:21.250
3 -	***2:09.798***	**(1)**		***82.34***	***14:16:31.048***
4 -	2:24.062		14.264	74.19	14:18:55.110
5 -	2:13.623	**(3)**	3.825	79.98	14:21:08.733

P24 169 Verity MILES

LAP	LAP TIME		DIFF	MPH	TIME OF DAY
1 -	2:25.330		11.337	73.54	14:12:15.882
2 -	2:14.086	**(2)**	0.093	79.71	14:14:29.968
3 -	2:14.312	**(3)**	0.319	79.57	14:16:44.280
4 -	2:14.881		0.888	79.24	14:18:59.161
5 -	***2:13.993***	**(1)**		***79.76***	***14:21:13.154***

P25 50 Andrew LING

LAP	LAP TIME		DIFF	MPH	TIME OF DAY
1 -	2:24.280		10.021	74.07	14:12:14.832
2 -	***2:14.259***	**(1)**		***79.60***	***14:14:29.091***
3 -	2:14.526	**(2)**	0.267	79.44	14:16:43.617
4 -	2:15.575		1.316	78.83	14:18:59.192
5 -	2:14.693	**(3)**	0.434	79.35	14:21:13.885

P26 28 Dominic VEASEY

LAP	LAP TIME		DIFF	MPH	TIME OF DAY
1 -	2:24.037		10.326	74.20	14:12:14.589
2 -	***2:13.711***	**(1)**		***79.93***	***14:14:28.300***
3 -	2:14.543	**(2)**	0.832	79.43	14:16:42.843
4 -	2:15.993		2.282	78.59	14:18:58.836
5 -	2:15.822	**(3)**	2.111	78.69	14:21:14.658

P27 39 Rob WILLIAMS

LAP	LAP TIME		DIFF	MPH	TIME OF DAY
1 -	2:27.759		13.583	72.33	14:12:18.311
2 -	2:17.433		3.257	77.76	14:14:35.744
3 -	2:15.719	**(3)**	1.543	78.75	14:16:51.463
4 -	2:14.718	**(2)**	0.542	79.33	14:19:06.181
5 -	***2:14.176***	**(1)**		***79.65***	***14:21:20.357***

P28 63 Steve SMULOVIC

LAP	LAP TIME		DIFF	MPH	TIME OF DAY
1 -	2:30.929		14.595	70.81	14:12:21.481
2 -	2:18.790	**(3)**	2.456	77.00	14:14:40.271
3 -	2:18.055	**(2)**	1.721	77.41	14:16:58.326
4 -	***2:16.334***	**(1)**		***78.39***	***14:19:14.660***
5 -	2:19.072		2.738	76.85	14:21:33.732

Weather / Track : Cloudy / Dry

Snetterton 300
Circuit Length = 2.9689 miles
Start: 14:09 Flag 14:20 End: 14:22

BMCRC - MRO Championships 2014 - Rnd 8 @ Snetterton 300

MRO Minitwins inc Juniors

RACE 5 - LAP ANALYSIS

DIFF = Difference To Personal Best Lap

P29 20 Jose TOUCEDA

LAP	LAP TIME		DIFF	MPH	TIME OF DAY
1 -	2:28.270		11.242	72.08	14:12:18.822
2 -	2:18.090	**(2)**	1.062	77.39	14:14:36.912
3 -	***2:17.028***	**(1)**		***77.99***	***14:16:53.940***
4 -	2:19.777	**(3)**	2.749	76.46	14:19:13.717
5 -	2:20.118		3.090	76.27	14:21:33.835

P30 25 Grant WALDER

LAP	LAP TIME		DIFF	MPH	TIME OF DAY
1 -	2:30.456		9.584	71.03	14:12:21.008
2 -	2:21.592	**(3)**	0.720	75.48	14:14:42.600
3 -	2:22.065		1.193	75.23	14:17:04.665
4 -	***2:20.872***	**(1)**		***75.87***	***14:19:25.537***
5 -	2:20.936	**(2)**	0.064	75.83	14:21:46.473

P31 92 Matt LAST

LAP	LAP TIME		DIFF	MPH	TIME OF DAY
1 -	***2:14.039***	**(1)**		***79.73***	***14:12:04.591***

Weather / Track : Cloudy / Dry

Snetterton 300
Circuit Length = 2.9689 miles
Start: 14:09 Flag 14:20 End: 14:22

BMCRC - MRO Championships 2014 - Rnd 8 @ Snetterton 300

MRO Minitwins inc Juniors

RACE 14 - GRID

HOYL INSURANCE



Snetterton 300
Circuit Length = 2.9689 miles

These results are provisional until the conclusion of any judicial and technical matters.

Clerk Of Course :		Timekeeper :

Results can be found at www.tsl-timing.com

Printed - 14:24 Saturday, 06 September 2014

TSL SPORTS TIMING
TIMING SOLUTIONS LTD

BMCRC - MRO Championships 2014 - Rnd 8 @ Snetterton 300

MRO Minitwins inc Juniors

RACE 14 - CLASSIFICATION

HOYL INSURANCE

POS	NO	CL	PIC	NAME	ENTRY	LAPS	TIME	GAP	DIFF	MPH	BEST	ON
1	**30**		1	Richard GOODE	Suzuki - WPS/Geoff Hand Auto	**5**	10:36.608			83.94	**2:05.297**	4
2	**195**		2	Ali BLACK	Suzuki -	**5**	10:38.030	**1.422**	1.422	83.75	**2:05.988**	4
3	**40**		3	Paul WILBY	Suzuki - Nutsmoto	**5**	10:38.293	**1.685**	0.263	83.72	**2:06.029**	5
4	**124**	J	1	Kurtis BUTLER	Suzuki - PGVM/3VK	**5**	10:38.803	**2.195**	0.510	83.65	**2:05.956**	4
5	**95**		4	Grant ROBERTSON	Suzuki - NP Motorcycles	**5**	10:39.968	**3.360**	1.165	83.50	**2:06.609**	3
6	**115**	J	2	Harry TRUELOVE	Suzuki -	**5**	10:50.532	**13.924**	10.564	82.14	**2:07.262**	3
7	**32**	J	3	Mark PIPER	Suzuki -	**5**	10:50.825	**14.217**	0.293	82.11	**2:08.489**	5
8	**4**		5	Tim NEAVE	CF Moto -	**5**	10:51.261	**14.653**	0.436	82.05	**2:08.456**	5
9	**35**	J	4	Tyler WALSH	Suzuki - GBR Powerlines	**5**	10:51.720	**15.112**	0.459	81.99	**2:07.924**	3
10	**98**		6	Steve TOPPING	Suzuki -	**5**	10:51.745	**15.137**	0.025	81.99	**2:08.580**	3
11	**92**		7	Matt LAST	Suzuki - PST/Beck & Pollitzer	**5**	10:51.947	**15.339**	0.202	81.97	**2:07.568**	5
12	**82**		8	Matt HINNELLS	Suzuki -	**5**	10:52.889	**16.281**	0.942	81.85	**2:08.791**	5
13	**3**	J	5	Marcus NEWALL	Suzuki -	**5**	11:00.331	**23.723**	7.442	80.92	**2:10.360**	4
14	**5**		9	Barry MANTELL	Suzuki -	**5**	11:00.813	**24.205**	0.482	80.87	**2:08.878**	3
15	**37**		10	Stephen WILSON	Suzuki -	**5**	11:00.840	**24.232**	0.027	80.86	**2:10.185**	4
16	**69**		11	Tony RUSSO	Suzuki - Titan Elevators	**5**	11:01.104	**24.496**	0.264	80.83	**2:10.177**	3
17	**94**		12	Oliver READ	Suzuki - Dad	**5**	11:04.274	**27.666**	3.170	80.44	**2:10.436**	5
18	**52**		13	Paul JOHNSTON	Suzuki - Epayme	**5**	11:04.672	**28.064**	0.398	80.40	**2:11.010**	4
19	**65**		14	Richard BUTT	Suzuki - KJ Shelley Builders	**5**	11:06.550	**29.942**	1.878	80.17	**2:10.898**	3
20	**81**		15	Malvern MAY	Suzuki -	**5**	11:12.158	**35.550**	5.608	79.50	**2:12.097**	5
21	**51**		16	Theo RUTTER	Suzuki -	**5**	11:13.298	**36.690**	1.140	79.37	**2:12.134**	4
22	**28**		17	Dominic VEASEY	Suzuki -	**5**	11:13.971	**37.363**	0.673	79.29	**2:12.194**	4
23	**50**		18	Andrew LING	Suzuki -	**5**	11:23.428	**46.820**	9.457	78.19	**2:13.091**	4
24	**118**		19	James PLUMMER	Suzuki -	**5**	11:24.938	**48.330**	1.510	78.02	**2:12.993**	5
25	**20**		20	Jose TOUCEDA	Suzuki -	**5**	11:25.205	**48.597**	0.267	77.99	**2:14.450**	3
26	**169**		21	Verity MILES	Suzuki - Bike Shop-Long Eaton	**5**	11:28.569	**51.961**	3.364	77.61	**2:15.624**	5
27	**39**		22	Rob WILLIAMS	Suzuki -	**5**	11:28.702	**52.094**	0.133	77.59	**2:14.364**	3
28	**63**		23	Steve SMULOVIC	Suzuki -	**5**	11:34.990	**58.382**	6.288	76.89	**2:16.449**	3
29	**25**		24	Grant WALDER	Suzuki -	**5**	11:55.833	**1:19.225**	20.843	74.65	**2:20.597**	3

NOT CLASSIFIED

DNF	**22**			Jake POVAH	Suzuki - www.78plate.com	**4**	8:31.610	**1 Lap**	1 Lap	83.56	**2:05.780**	4
DNF	**19**			Kevin LILLEY	Suzuki - TC Repair & Supply	**4**	8:46.023	**1 Lap**	14.413	81.27	**2:09.665**	2
DNF	**112**	J		James NAGY	Suzuki - Haybuck M/Cycles	**1**	2:12.772	**4 Laps**	3 Laps	80.49	**2:12.772**	1
DNF	**59**			Matthew TRUELOVE	Suzuki -	**0**						

FASTEST LAP

30		Richard GOODE	Suzuki - WPS/Geoff Hand Auto	**4**	2:05.297	85.30 mph	137.28 kph
124	J	Kurtis BUTLER	Suzuki - PGVM/3VK	**4**	2:05.956	84.85 mph	136.56 kph

Weather / Track : Cloudy / Dry

These results are provisional until the conclusion of any judicial and technical matters.

Snetterton 300
Circuit Length = 2.9689 miles
Start: 17:02 Flag 17:12 End: 17:14

Clerk Of Course :		Timekeeper :

Results can be found at www.tsl-timing.com

Printed - 17:16 Saturday, 06 September 2014

BRITISH MOTOR CYCLE RACING CLUB

TSL SPORTS TIMING TIMING SOLUTIONS LTD

MRO

BMCRC - MRO Championships 2014 - Rnd 8 @ Snetterton 300

MRO Minitwins inc Juniors

RACE 14 - LAP CHART

LAP 1	@ 17:04:20.101	
NO	BEHIND	LAP TIME
195		2:12.154
30	0.328	2:12.482
22	0.523	2:12.677
112	0.618	2:12.772
40	0.755	2:12.909
95	0.808	2:12.962
124	1.114	2:13.268
4	2.927	2:15.081
32	3.078	2:15.232
98	3.620	2:15.774
82	3.721	2:15.875
3	4.786	2:16.940
19	4.811	2:16.965
35	5.140	2:17.294
52	5.777	2:17.931
37	6.137	2:18.291
69	6.221	2:18.375
115	6.647	2:18.801
92	6.681	2:18.835
5	7.476	2:19.630
51	8.503	2:20.657
94	8.705	2:20.859
65	9.377	2:21.531
81	10.066	2:22.220
28	10.320	2:22.474
169	11.369	2:23.523
20	12.415	2:24.569
50	12.469	2:24.623
118	13.428	2:25.582
63	14.201	2:26.355
39	15.497	2:27.651
25	19.599	2:31.753

LAP 2	@ 17:06:26.733	
NO	BEHIND	LAP TIME
30		2:06.304
22	0.048	2:06.157
195	0.939	2:07.571
40	0.962	2:06.839
95	1.006	2:06.830
124	1.580	2:07.098
4	4.944	2:08.649
32	5.845	2:09.399
98	6.388	2:09.400
82	6.414	2:09.325
35	7.322	2:08.814
19	7.844	2:09.665
3	8.667	2:10.513
115	8.775	2:08.760
92	8.920	2:08.871
37	10.125	2:10.620
69	10.265	2:10.676
5	11.732	2:10.888
52	11.793	2:12.648
94	13.667	2:11.594
65	14.620	2:11.875
51	16.027	2:14.156
81	16.390	2:12.956
28	17.008	2:13.320
169	21.643	2:16.906
20	22.496	2:16.713
118	22.640	2:15.844
50	22.835	2:16.998
63	24.510	2:16.941
39	24.970	2:16.105
25	34.160	2:21.193

LAP 3	@ 17:08:33.219	
NO	BEHIND	LAP TIME
30		2:06.486
22	0.558	2:06.996
195	0.740	2:06.287
40	0.794	2:06.318
95	1.129	2:06.609
124	1.162	2:06.068
4	7.321	2:08.863
32	8.281	2:08.922
98	8.482	2:08.580
35	8.760	2:07.924
82	9.071	2:09.143
115	9.551	2:07.262
92	11.028	2:08.594
19	11.080	2:09.722
3	12.880	2:10.699
37	13.883	2:10.244
69	13.956	2:10.177
5	14.124	2:08.878
52	17.206	2:11.899
94	17.806	2:10.625
65	19.032	2:10.898
81	22.550	2:12.646
51	23.067	2:13.526
28	23.574	2:13.052
20	30.460	2:14.450
50	30.526	2:14.177
169	31.879	2:16.722
118	32.248	2:16.094
39	32.848	2:14.364
63	34.473	2:16.449
25	48.271	2:20.597

LAP 4	@ 17:10:38.516	
NO	BEHIND	LAP TIME
30		2:05.297
22	1.041	2:05.780
195	1.431	2:05.988
40	1.695	2:06.198
124	1.821	2:05.956
95	2.479	2:06.647
115	11.758	2:07.504
32	11.767	2:08.783
4	12.236	2:10.212
98	12.349	2:09.164
35	12.415	2:08.952
82	13.529	2:09.755
92	13.810	2:08.079
19	15.454	2:09.671
3	17.943	2:10.360
37	18.771	2:10.185
5	18.897	2:10.070
69	18.945	2:10.286
52	22.919	2:11.010
94	23.269	2:10.760
65	24.650	2:10.915
81	29.492	2:12.239
51	29.904	2:12.134
28	30.471	2:12.194
50	38.320	2:13.091
20	39.659	2:14.496
118	41.376	2:14.425
169	42.376	2:15.794
39	42.844	2:15.293
63	46.807	2:17.631
25	1:04.026	2:21.052

LAP 5	@ 17:12:44.555	
NO	BEHIND	LAP TIME
30		2:06.039
195	1.422	2:06.030
40	1.685	2:06.029
124	2.195	2:06.413
95	3.360	2:06.920
115	13.924	2:08.205
32	14.217	2:08.489
4	14.653	2:08.456
35	15.112	2:08.736
98	15.137	2:08.827
92	15.339	2:07.568
82	16.281	2:08.791
3	23.723	2:11.819
5	24.205	2:11.347
37	24.232	2:11.500
69	24.496	2:11.590
94	27.666	2:10.436
52	28.064	2:11.184
65	29.942	2:11.331
81	35.550	2:12.097
51	36.690	2:12.825
28	37.363	2:12.931
50	46.820	2:14.539
118	48.330	2:12.993
20	48.597	2:14.977
169	51.961	2:15.624
39	52.094	2:15.289
63	58.382	2:17.614
25	1:19.225	2:21.238

Weather / Track : Cloudy / Dry

Snetterton 300
Circuit Length = 2.9689 miles
Start: 17:02 Flag 17:12 End: 17:14

Results can be found at www.tsl-timing.com

Printed - 17:16 Saturday, 06 September 2014

BMCRC - MRO Championships 2014 - Rnd 8 @ Snetterton 300

MRO Minitwins inc Juniors

RACE 14 - LAP ANALYSIS

DIFF = Difference To Personal Best Lap

P1 30 Richard GOODE

LAP	LAP TIME		DIFF	MPH	TIME OF DAY
1 -	2:12.482		7.185	80.67	17:04:20.429
2 -	2:06.304	(3)	1.007	84.62	17:06:26.733
3 -	2:06.486		1.189	84.50	17:08:33.219
4 -	***2:05.297***	**(1)**		***85.30***	***17:10:38.516***
5 -	2:06.039	**(2)**	0.742	84.79	17:12:44.555

P2 195 Ali BLACK

LAP	LAP TIME		DIFF	MPH	TIME OF DAY
1 -	2:12.154		6.166	80.87	17:04:20.101
2 -	2:07.571		1.583	83.78	17:06:27.672
3 -	2:06.287	**(3)**	0.299	84.63	17:08:33.959
4 -	***2:05.988***	**(1)**		***84.83***	***17:10:39.947***
5 -	2:06.030	**(2)**	0.042	84.80	17:12:45.977

P3 40 Paul WILBY

LAP	LAP TIME		DIFF	MPH	TIME OF DAY
1 -	2:12.909		6.880	80.41	17:04:20.856
2 -	2:06.839		0.810	84.26	17:06:27.695
3 -	2:06.318	**(3)**	0.289	84.61	17:08:34.013
4 -	2:06.198	**(2)**	0.169	84.69	17:10:40.211
5 -	***2:06.029***	**(1)**		***84.80***	***17:12:46.240***

P4 124 Kurtis BUTLER

LAP	LAP TIME		DIFF	MPH	TIME OF DAY
1 -	2:13.268		7.312	80.19	17:04:21.215
2 -	2:07.098		1.142	84.09	17:06:28.313
3 -	2:06.068	**(2)**	0.112	84.78	17:08:34.381
4 -	***2:05.956***	**(1)**		***84.85***	***17:10:40.337***
5 -	2:06.413	**(3)**	0.457	84.54	17:12:46.750

P5 95 Grant ROBERTSON

LAP	LAP TIME		DIFF	MPH	TIME OF DAY
1 -	2:12.962		6.353	80.38	17:04:20.909
2 -	2:06.830	**(3)**	0.221	84.27	17:06:27.739
3 -	***2:06.609***	**(1)**		***84.41***	***17:08:34.348***
4 -	2:06.647	**(2)**	0.038	84.39	17:10:40.995
5 -	2:06.920		0.311	84.21	17:12:47.915

P6 115 Harry TRUELOVE

LAP	LAP TIME		DIFF	MPH	TIME OF DAY
1 -	2:18.801		11.539	77.00	17:04:26.748
2 -	2:08.760		1.498	83.00	17:06:35.508
3 -	***2:07.262***	**(1)**		***83.98***	***17:08:42.770***
4 -	2:07.504	**(2)**	0.242	83.82	17:10:50.274
5 -	2:08.205	**(3)**	0.943	83.36	17:12:58.479

P7 32 Mark PIPER

LAP	LAP TIME		DIFF	MPH	TIME OF DAY
1 -	2:15.232		6.743	79.03	17:04:23.179
2 -	2:09.399		0.910	82.59	17:06:32.578
3 -	2:08.922	**(3)**	0.433	82.90	17:08:41.500
4 -	2:08.783	**(2)**	0.294	82.99	17:10:50.283
5 -	***2:08.489***	**(1)**		***83.18***	***17:12:58.772***

DIFF = Difference To Personal Best Lap

P8 4 Tim NEAVE

LAP	LAP TIME		DIFF	MPH	TIME OF DAY
1 -	2:15.081		6.625	79.12	17:04:23.028
2 -	2:08.649	**(2)**	0.193	83.07	17:06:31.677
3 -	2:08.863	**(3)**	0.407	82.94	17:08:40.540
4 -	2:10.212		1.756	82.08	17:10:50.752
5 -	***2:08.456***	**(1)**		***83.20***	***17:12:59.208***

P9 35 Tyler WALSH

LAP	LAP TIME		DIFF	MPH	TIME OF DAY
1 -	2:17.294		9.370	77.84	17:04:25.241
2 -	2:08.814	**(3)**	0.890	82.97	17:06:34.055
3 -	***2:07.924***	**(1)**		***83.55***	***17:08:41.979***
4 -	2:08.952		1.028	82.88	17:10:50.931
5 -	2:08.736	**(2)**	0.812	83.02	17:12:59.667

P10 98 Steve TOPPING

LAP	LAP TIME		DIFF	MPH	TIME OF DAY
1 -	2:15.774		7.194	78.71	17:04:23.721
2 -	2:09.400		0.820	82.59	17:06:33.121
3 -	***2:08.580***	**(1)**		***83.12***	***17:08:41.701***
4 -	2:09.164	**(3)**	0.584	82.74	17:10:50.865
5 -	2:08.827	**(2)**	0.247	82.96	17:12:59.692

P11 92 Matt LAST

LAP	LAP TIME		DIFF	MPH	TIME OF DAY
1 -	2:18.835		11.267	76.98	17:04:26.782
2 -	2:08.871		1.303	82.93	17:06:35.653
3 -	2:08.594	**(3)**	1.026	83.11	17:08:44.247
4 -	2:08.079	**(2)**	0.511	83.44	17:10:52.326
5 -	***2:07.568***	**(1)**		***83.78***	***17:12:59.894***

P12 82 Matt HINNELLS

LAP	LAP TIME		DIFF	MPH	TIME OF DAY
1 -	2:15.875		7.084	78.66	17:04:23.822
2 -	2:09.325	**(3)**	0.534	82.64	17:06:33.147
3 -	2:09.143	**(2)**	0.352	82.76	17:08:42.290
4 -	2:09.755		0.964	82.37	17:10:52.045
5 -	***2:08.791***	**(1)**		***82.98***	***17:13:00.836***

P13 3 Marcus NEWALL

LAP	LAP TIME		DIFF	MPH	TIME OF DAY
1 -	2:16.940		6.580	78.04	17:04:24.887
2 -	2:10.513	**(2)**	0.153	81.89	17:06:35.400
3 -	2:10.699	**(3)**	0.339	81.77	17:08:46.099
4 -	***2:10.360***	**(1)**		***81.98***	***17:10:56.459***
5 -	2:11.819		1.459	81.08	17:13:08.278

P14 5 Barry MANTELL

LAP	LAP TIME		DIFF	MPH	TIME OF DAY
1 -	2:19.630		10.752	76.54	17:04:27.577
2 -	2:10.888	**(3)**	2.010	81.65	17:06:38.465
3 -	***2:08.878***	**(1)**		***82.93***	***17:08:47.343***
4 -	2:10.070	**(2)**	1.192	82.17	17:10:57.413
5 -	2:11.347		2.469	81.37	17:13:08.760

Weather / Track : Cloudy / Dry

Snetterton 300
Circuit Length = 2.9689 miles
Start: 17:02 Flag 17:12 End: 17:14

BMCRC - MRO Championships 2014 - Rnd 8 @ Snetterton 300

MRO Minitwins inc Juniors

RACE 14 - LAP ANALYSIS

DIFF = Difference To Personal Best Lap

P15 37 Stephen WILSON

LAP	LAP TIME		DIFF	MPH	TIME OF DAY
1 -	2:18.291		8.106	77.28	17:04:26.238
2 -	2:10.620	(3)	0.435	81.82	17:06:36.858
3 -	2:10.244	(2)	0.059	82.06	17:08:47.102
4 -	***2:10.185***	**(1)**		***82.09***	***17:10:57.287***
5 -	2:11.500		1.315	81.27	17:13:08.787

P16 69 Tony RUSSO

LAP	LAP TIME		DIFF	MPH	TIME OF DAY
1 -	2:18.375		8.198	77.23	17:04:26.322
2 -	2:10.676	(3)	0.499	81.79	17:06:36.998
3 -	***2:10.177***	**(1)**		***82.10***	***17:08:47.175***
4 -	2:10.286	(2)	0.109	82.03	17:10:57.461
5 -	2:11.590		1.413	81.22	17:13:09.051

P17 94 Oliver READ

LAP	LAP TIME		DIFF	MPH	TIME OF DAY
1 -	2:20.859		10.423	75.87	17:04:28.806
2 -	2:11.594		1.158	81.22	17:06:40.400
3 -	2:10.625	(2)	0.189	81.82	17:08:51.025
4 -	2:10.760	(3)	0.324	81.73	17:11:01.785
5 -	***2:10.436***	**(1)**		***81.94***	***17:13:12.221***

P18 52 Paul JOHNSTON

LAP	LAP TIME		DIFF	MPH	TIME OF DAY
1 -	2:17.931		6.921	77.48	17:04:25.878
2 -	2:12.648		1.638	80.57	17:06:38.526
3 -	2:11.899	(3)	0.889	81.03	17:08:50.425
4 -	***2:11.010***	**(1)**		***81.58***	***17:11:01.435***
5 -	2:11.184	(2)	0.174	81.47	17:13:12.619

P19 65 Richard BUTT

LAP	LAP TIME		DIFF	MPH	TIME OF DAY
1 -	2:21.531		10.633	75.51	17:04:29.478
2 -	2:11.875		0.977	81.04	17:06:41.353
3 -	***2:10.898***	**(1)**		***81.65***	***17:08:52.251***
4 -	2:10.915	(2)	0.017	81.64	17:11:03.166
5 -	2:11.331	(3)	0.433	81.38	17:13:14.497

P20 81 Malvern MAY

LAP	LAP TIME		DIFF	MPH	TIME OF DAY
1 -	2:22.220		10.123	75.15	17:04:30.167
2 -	2:12.956		0.859	80.38	17:06:43.123
3 -	2:12.646	(3)	0.549	80.57	17:08:55.769
4 -	2:12.239	(2)	0.142	80.82	17:11:08.008
5 -	***2:12.097***	**(1)**		***80.91***	***17:13:20.105***

P21 51 Theo RUTTER

LAP	LAP TIME		DIFF	MPH	TIME OF DAY
1 -	2:20.657		8.523	75.98	17:04:28.604
2 -	2:14.156		2.022	79.66	17:06:42.760
3 -	2:13.526	(3)	1.392	80.04	17:08:56.286
4 -	***2:12.134***	**(1)**		***80.88***	***17:11:08.420***
5 -	2:12.825	(2)	0.691	80.46	17:13:21.245

DIFF = Difference To Personal Best Lap

P22 28 Dominic VEASEY

LAP	LAP TIME		DIFF	MPH	TIME OF DAY
1 -	2:22.474		10.280	75.01	17:04:30.421
2 -	2:13.320		1.126	80.16	17:06:43.741
3 -	2:13.052	(3)	0.858	80.33	17:08:56.793
4 -	***2:12.194***	**(1)**		***80.85***	***17:11:08.987***
5 -	2:12.931	(2)	0.737	80.40	17:13:21.918

P23 50 Andrew LING

LAP	LAP TIME		DIFF	MPH	TIME OF DAY
1 -	2:24.623		11.532	73.90	17:04:32.570
2 -	2:16.998		3.907	78.01	17:06:49.568
3 -	2:14.177	(2)	1.086	79.65	17:09:03.745
4 -	***2:13.091***	**(1)**		***80.30***	***17:11:16.836***
5 -	2:14.539	(3)	1.448	79.44	17:13:31.375

P24 118 James PLUMMER

LAP	LAP TIME		DIFF	MPH	TIME OF DAY
1 -	2:25.582		12.589	73.41	17:04:33.529
2 -	2:15.844	(3)	2.851	78.67	17:06:49.373
3 -	2:16.094		3.101	78.53	17:09:05.467
4 -	2:14.425	(2)	1.432	79.50	17:11:19.892
5 -	***2:12.993***	**(1)**		***80.36***	***17:13:32.885***

P25 20 Jose TOUCEDA

LAP	LAP TIME		DIFF	MPH	TIME OF DAY
1 -	2:24.569		10.119	73.93	17:04:32.516
2 -	2:16.713		2.263	78.17	17:06:49.229
3 -	***2:14.450***	**(1)**		***79.49***	***17:09:03.679***
4 -	2:14.496	(2)	0.046	79.46	17:11:18.175
5 -	2:14.977	(3)	0.527	79.18	17:13:33.152

P26 169 Verity MILES

LAP	LAP TIME		DIFF	MPH	TIME OF DAY
1 -	2:23.523		7.899	74.46	17:04:31.470
2 -	2:16.906		1.282	78.06	17:06:48.376
3 -	2:16.722	(3)	1.098	78.17	17:09:05.098
4 -	2:15.794	(2)	0.170	78.70	17:11:20.892
5 -	***2:15.624***	**(1)**		***78.80***	***17:13:36.516***

P27 39 Rob WILLIAMS

LAP	LAP TIME		DIFF	MPH	TIME OF DAY
1 -	2:27.651		13.287	72.38	17:04:35.598
2 -	2:16.105		1.741	78.52	17:06:51.703
3 -	***2:14.364***	**(1)**		***79.54***	***17:09:06.067***
4 -	2:15.293	(3)	0.929	78.99	17:11:21.360
5 -	2:15.289	(2)	0.925	79.00	17:13:36.649

P28 63 Steve SMULOVIC

LAP	LAP TIME		DIFF	MPH	TIME OF DAY
1 -	2:26.355		9.906	73.02	17:04:34.302
2 -	2:16.941	(2)	0.492	78.04	17:06:51.243
3 -	***2:16.449***	**(1)**		***78.33***	***17:09:07.692***
4 -	2:17.631		1.182	77.65	17:11:25.323
5 -	2:17.614	(3)	1.165	77.66	17:13:42.937

Weather / Track : Cloudy / Dry

Snetterton 300
Circuit Length = 2.9689 miles
Start: 17:02 Flag 17:12 End: 17:14

BMCRC - MRO Championships 2014 - Rnd 8 @ Snetterton 300

MRO Minitwins inc Juniors

RACE 14 - LAP ANALYSIS

DIFF = Difference To Personal Best Lap

P29 25 Grant WALDER

LAP	LAP TIME	DIFF	MPH	TIME OF DAY
1 -	2:31.753	11.156	70.43	17:04:39.700
2 -	2:21.193 **(3)**	0.596	75.69	17:07:00.893
3 -	***2:20.597*** **(1)**		***76.01***	***17:09:21.490***
4 -	2:21.052 **(2)**	0.455	75.77	17:11:42.542
5 -	2:21.238	0.641	75.67	17:14:03.780

P30 22 Jake POVAH

LAP	LAP TIME	DIFF	MPH	TIME OF DAY
1 -	2:12.677	6.897	80.55	17:04:20.624
2 -	2:06.157 **(2)**	0.377	84.72	17:06:26.781
3 -	2:06.996 **(3)**	1.216	84.16	17:08:33.777
4 -	***2:05.780*** **(1)**		***84.97***	***17:10:39.557***

P31 19 Kevin LILLEY

LAP	LAP TIME	DIFF	MPH	TIME OF DAY
1 -	2:16.965	7.300	78.03	17:04:24.912
2 -	***2:09.665*** **(1)**		***82.42***	***17:06:34.577***
3 -	2:09.722 **(3)**	0.057	82.39	17:08:44.299
4 -	2:09.671 **(2)**	0.006	82.42	17:10:53.970

P32 112 James NAGY

LAP	LAP TIME	DIFF	MPH	TIME OF DAY
1 -	***2:12.772*** **(1)**		***80.49***	***17:04:20.719***

Weather / Track : Cloudy / Dry

Snetterton 300
Circuit Length = 2.9689 miles
Start: 17:02 Flag 17:12 End: 17:14

BMCRC - MRO Championships 2014 - Rnd 8 @ Snetterton 300

MRO Minitwins inc Juniors

RACE 5 - GRID

HOYL INSURANCE

ROW 11	33 59 Matthew TRUELOVE	32 112 James NAGY	31 19 Kevin LILLEY
ROW 10	30 22 Jake POVAH	29 25 Grant WALDER	28 63 Steve SMULOVIC
ROW 9	27 39 Rob WILLIAMS	26 169 Verity MILES	25 20 Jose TOUCEDA
ROW 8	24 118 James PLUMMER	23 50 Andrew LING	22 28 Dominic VEASEY
ROW 7	21 51 Theo RUTTER	20 81 Malvern MAY	19 65 Richard BUTT
ROW 6	18 52 Paul JOHNSTON	17 94 Oliver READ	16 69 Tony RUSSO
ROW 5	15 37 Stephen WILSON	14 5 Barry MANTELL	13 3 Marcus NEWALL
ROW 4	12 82 Matt HINNELLS	11 92 Matt LAST	10 98 Steve TOPPING
ROW 3	9 35 Tyler WALSH	8 4 Tim NEAVE	7 32 Mark PIPER
ROW 2	6 115 Harry TRUELOVE	5 95 Grant ROBERTSON	4 124 Kurtis BUTLER
ROW 1	3 40 Paul WILBY	2 195 Ali BLACK	1 30 Richard GOODE

Pole

Snetterton 300
Circuit Length = 2.9689 miles

These results are provisional until the conclusion of any judicial and technical matters.

Clerk Of Course :		Timekeeper :

Results can be found at www.tsl-timing.com

Printed - 17:18 Saturday, 06 September 2014

BRITISH MOTOR CYCLE RACING CLUB
TSL SPORTS TIMING TIMING SOLUTIONS LTD
MRO

BMCRC - MRO Championships 2014 - Rnd 8 @ Snetterton 300

MRO Minitwins inc Juniors

RACE 5 - CLASSIFICATION

HOYL INSURANCE

POS	NO	CL	PIC	NAME	ENTRY	LAPS	TIME	GAP	DIFF	MPH	BEST	ON
1	**30**		1	Richard GOODE	Suzuki - WPS/Geoff Hand Auto	**6**	12:42.217			84.13	**2:04.882**	5
2	**115**	J	1	Harry TRUELOVE	Suzuki -	**6**	12:47.616	**5.399**	5.399	83.54	**2:05.890**	4
3	**95**		2	Grant ROBERTSON	Suzuki - NP Motorcycles	**6**	12:48.131	**5.914**	0.515	83.48	**2:06.139**	4
4	**59**		3	Matthew TRUELOVE	Suzuki -	**6**	12:50.092	**7.875**	1.961	83.27	**2:05.971**	5
5	**22**		4	Jake POVAH	Suzuki - www.78plate.com	**6**	12:51.309	**9.092**	1.217	83.14	**2:06.174**	5
6	**92**		5	Matt LAST	Suzuki - PST/Beck & Pollitzer	**6**	12:58.494	**16.277**	7.185	82.37	**2:07.745**	3
7	**35**	J	2	Tyler WALSH	Suzuki - GBR Powerlines	**6**	12:58.626	**16.409**	0.132	82.36	**2:07.470**	5
8	**98**		6	Steve TOPPING	Suzuki -	**6**	13:02.688	**20.471**	4.062	81.93	**2:08.983**	6
9	**4**		7	Tim NEAVE	CF Moto -	**6**	13:03.573	**21.356**	0.885	81.84	**2:07.618**	4
10	**5**		8	Barry MANTELL	Suzuki -	**6**	13:04.226	**22.009**	0.653	81.77	**2:07.962**	3
11	**32**	J	3	Mark PIPER	Suzuki -	**6**	13:04.835	**22.618**	0.609	81.70	**2:09.038**	4
12	**3**	J	4	Marcus NEWALL	Suzuki -	**6**	13:10.799	**28.582**	5.964	81.09	**2:09.108**	3
13	**94**		9	Oliver READ	Suzuki - Dad	**6**	13:11.307	**29.090**	0.508	81.04	**2:09.029**	4
14	**19**		10	Kevin LILLEY	Suzuki - TC Repair & Supply	**6**	13:11.858	**29.641**	0.551	80.98	**2:09.845**	4
15	**37**		11	Stephen WILSON	Suzuki -	**6**	13:11.978	**29.761**	0.120	80.97	**2:09.456**	5
16	**52**		12	Paul JOHNSTON	Suzuki - Epayme	**6**	13:12.132	**29.915**	0.154	80.95	**2:10.051**	6
17	**69**		13	Tony RUSSO	Suzuki - Titan Elevators	**6**	13:14.898	**32.681**	2.766	80.67	**2:10.452**	2
18	**51**		14	Theo RUTTER	Suzuki -	**6**	13:15.316	**33.099**	0.418	80.63	**2:10.148**	3
19	**65**		15	Richard BUTT	Suzuki - KJ Shelley Builders	**6**	13:19.722	**37.505**	4.406	80.18	**2:11.000**	2
20	**81**		16	Malvern MAY	Suzuki -	**6**	13:20.533	**38.316**	0.811	80.10	**2:11.249**	6
21	**28**		17	Dominic VEASEY	Suzuki -	**6**	13:24.639	**42.422**	4.106	79.69	**2:11.276**	3
22	**20**		18	Jose TOUCEDA	Suzuki -	**6**	13:27.182	**44.965**	2.543	79.44	**2:11.463**	2
23	**50**		19	Andrew LING	Suzuki -	**6**	13:36.875	**54.658**	9.693	78.50	**2:13.643**	2
24	**39**		20	Rob WILLIAMS	Suzuki -	**6**	13:37.160	**54.943**	0.285	78.47	**2:13.376**	5
25	**169**		21	Verity MILES	Suzuki - Bike Shop-Long Eaton	**6**	13:41.022	**58.805**	3.862	78.10	**2:14.645**	6
26	**25**		22	Grant WALDER	Suzuki -	**6**	14:00.581	**1:18.364**	19.559	76.29	**2:18.050**	2

NOT CLASSIFIED

DNF	**124**	J		Kurtis BUTLER	Suzuki - PGVM/3VK	**5**	10:36.344	**1 Lap**	1 Lap	83.98	**2:05.440**	4
DNF	**195**			Ali BLACK	Suzuki -	**4**	8:32.195	**2 Laps**	1 Lap	83.46	**2:05.974**	4
DNF	**118**			James PLUMMER	Suzuki -	**4**	9:00.282	**2 Laps**	28.087	79.12	**2:12.167**	4
DNF	**40**			Paul WILBY	Suzuki - Nutsmoto	**3**	6:25.035	**3 Laps**	1 Lap	83.27	**2:06.071**	3
DNF	**82**			Matt HINNELLS	Suzuki -	**0**						
DNF	**63**			Steve SMULOVIC	Suzuki -	**0**						

FASTEST LAP

30		Richard GOODE	Suzuki - WPS/Geoff Hand Auto	**5**	2:04.882	85.58 mph	137.73 kph
124	J	Kurtis BUTLER	Suzuki - PGVM/3VK	**4**	2:05.440	85.20 mph	137.12 kph

Weather / Track : Cloudy / Dry

These results are provisional until the conclusion of any judicial and technical matters.

Snetterton 300
Circuit Length = 2.9689 miles
Start: 11:30 Flag 11:42 End: 11:44

Clerk Of Course :		Timekeeper :

Results can be found at www.tsl-timing.com

Printed - 11:44 Sunday, 07 September 2014

BRITISH MOTOR CYCLE RACING CLUB

TSL SPORTS TIMING TIMING SOLUTIONS LTD

MRO

BMCRC - MRO Championships 2014 - Rnd 8 @ Snetterton 300

MRO Minitwins inc Juniors

RACE 5 - LAP CHART

LAP 1 @ 11:32:25.254

NO	BEHIND	LAP TIME
40		2:11.919
30	0.516	2:12.435
195	0.657	2:12.576
95	0.667	2:12.586
115	1.087	2:13.006
124	1.136	2:13.055
98	3.191	2:15.110
5	3.500	2:15.419
32	4.020	2:15.939
92	4.230	2:16.149
22	4.979	2:16.898
35	4.996	2:16.915
4	5.290	2:17.209
59	5.657	2:17.576
94	6.284	2:18.203
3	6.522	2:18.441
69	7.345	2:19.264
37	7.740	2:19.659
52	8.188	2:20.107
51	8.521	2:20.440
19	8.868	2:20.787
81	9.250	2:21.169
20	10.056	2:21.975
28	11.041	2:22.960
65	11.117	2:23.036
50	11.283	2:23.202
118	11.717	2:23.636
169	12.700	2:24.619
25	14.861	2:26.780
39	14.883	2:26.802

LAP 2 @ 11:34:32.299

NO	BEHIND	LAP TIME
40		2:07.045
195	0.375	2:06.763
30	0.442	2:06.971
124	0.815	2:06.724
95	0.846	2:07.224
115	1.267	2:07.225
22	5.463	2:07.529
92	6.298	2:09.113
59	6.480	2:07.868
5	6.569	2:10.114
98	6.583	2:10.437
32	6.795	2:09.820
35	6.872	2:08.921
4	8.778	2:10.533
94	8.962	2:09.723
3	9.835	2:10.358
69	10.752	2:10.452
37	11.040	2:10.345
52	11.717	2:10.574
19	11.975	2:10.152
51	12.627	2:11.151
81	13.621	2:11.416
20	14.474	2:11.463
65	15.072	2:11.000
28	15.842	2:11.846
118	16.853	2:12.181
50	17.881	2:13.643
169	20.493	2:14.838
39	22.501	2:14.663
25	25.866	2:18.050

LAP 3 @ 11:36:38.370

NO	BEHIND	LAP TIME
40		2:06.071
30	0.052	2:05.681
124	0.309	2:05.565
115	1.146	2:05.950
195	1.186	2:06.882
95	1.584	2:06.809
22	6.795	2:07.403
59	6.895	2:06.486
92	7.972	2:07.745
5	8.460	2:07.962
35	9.505	2:08.704
98	9.630	2:09.118
32	10.582	2:09.858
4	12.804	2:10.097
94	12.850	2:09.959
3	12.872	2:09.108
69	15.317	2:10.636
19	15.970	2:10.066
37	16.033	2:11.064
52	16.406	2:10.760
51	16.704	2:10.148
81	20.319	2:12.769
20	20.334	2:11.931
65	20.476	2:11.475
28	21.047	2:11.276
118	23.080	2:12.298
50	25.948	2:14.138
169	29.766	2:15.344
39	30.322	2:13.892
25	38.840	2:19.045

LAP 4 @ 11:38:44.119

NO	BEHIND	LAP TIME
124		2:05.440
30	0.216	2:05.913
115	1.287	2:05.890
195	1.411	2:05.974
95	1.974	2:06.139
59	7.326	2:06.180
22	8.068	2:07.022
92	10.036	2:07.813
35	11.720	2:07.964
5	12.298	2:09.587
98	13.317	2:09.436
32	13.871	2:09.038
4	14.673	2:07.618
94	16.130	2:09.029
3	17.198	2:10.075
19	20.066	2:09.845
69	20.541	2:10.973
37	20.690	2:10.406
52	21.096	2:10.439
51	21.298	2:10.343
65	25.755	2:11.028
81	26.725	2:12.155
20	27.573	2:12.988
28	27.749	2:12.451
118	29.498	2:12.167
50	35.181	2:14.982
169	39.343	2:15.326
39	39.364	2:14.791
25	51.335	2:18.244

LAP 5 @ 11:40:49.217

NO	BEHIND	LAP TIME
30		2:04.882
124	0.462	2:05.560
115	3.927	2:07.738
95	4.125	2:07.249
59	8.199	2:05.971
22	9.144	2:06.174
92	14.078	2:09.140
35	14.092	2:07.470
98	17.823	2:09.604
5	17.851	2:10.651
4	18.335	2:08.760
32	18.379	2:09.606
94	22.426	2:11.394
3	22.799	2:10.699
19	24.881	2:09.913
37	25.048	2:09.456
52	26.199	2:10.201
69	27.009	2:11.566
51	27.386	2:11.186
65	32.017	2:11.360
81	33.402	2:11.775
28	35.695	2:13.044
20	36.177	2:13.702
50	46.618	2:16.535
39	47.642	2:13.376
169	50.495	2:16.250
25	1:05.353	2:19.116

LAP 6 @ 11:42:55.552

NO	BEHIND	LAP TIME
30		2:06.335
115	5.399	2:07.807
95	5.914	2:08.124
59	7.875	2:06.011
22	9.092	2:06.283
92	16.277	2:08.534
35	16.409	2:08.652
98	20.471	2:08.983
4	21.356	2:09.356
5	22.009	2:10.493
32	22.618	2:10.574
3	28.582	2:12.118
94	29.090	2:12.999
19	29.641	2:11.095
37	29.761	2:11.048
52	29.915	2:10.051
69	32.681	2:12.007
51	33.099	2:12.048
65	37.505	2:11.823
81	38.316	2:11.249
28	42.422	2:13.062
20	44.965	2:15.123
50	54.658	2:14.375
39	54.943	2:13.636
169	58.805	2:14.645
25	1:18.364	2:19.346

Weather / Track : Cloudy / Dry

Snetterton 300
Circuit Length = 2.9689 miles
Start: 11:30 Flag 11:42 End: 11:44

Results can be found at www.tsl-timing.com

Printed - 11:45 Sunday, 07 September 2014

BMCRC - MRO Championships 2014 - Rnd 8 @ Snetterton 300

MRO Minitwins inc Juniors

RACE 5 - LAP ANALYSIS

DIFF = Difference To Personal Best Lap

P1 30 Richard GOODE

LAP	LAP TIME	DIFF	MPH	TIME OF DAY
1 -	2:12.435	7.553	80.70	11:32:25.770
2 -	2:06.971	2.089	84.17	11:34:32.741
3 -	2:05.681 **(2)**	0.799	85.04	11:36:38.422
4 -	2:05.913 **(3)**	1.031	84.88	11:38:44.335
5 -	***2:04.882*** **(1)**		***85.58***	***11:40:49.217***
6 -	2:06.335	1.453	84.60	11:42:55.552

P2 115 Harry TRUELOVE

LAP	LAP TIME	DIFF	MPH	TIME OF DAY
1 -	2:13.006	7.116	80.35	11:32:26.341
2 -	2:07.225 **(3)**	1.335	84.00	11:34:33.566
3 -	2:05.950 **(2)**	0.060	84.85	11:36:39.516
4 -	***2:05.890*** **(1)**		***84.90***	***11:38:45.406***
5 -	2:07.738	1.848	83.67	11:40:53.144
6 -	2:07.807	1.917	83.62	11:43:00.951

P3 95 Grant ROBERTSON

LAP	LAP TIME	DIFF	MPH	TIME OF DAY
1 -	2:12.586	6.447	80.61	11:32:25.921
2 -	2:07.224 **(3)**	1.085	84.00	11:34:33.145
3 -	2:06.809 **(2)**	0.670	84.28	11:36:39.954
4 -	***2:06.139*** **(1)**		***84.73***	***11:38:46.093***
5 -	2:07.249	1.110	83.99	11:40:53.342
6 -	2:08.124	1.985	83.41	11:43:01.466

P4 59 Matthew TRUELOVE

LAP	LAP TIME	DIFF	MPH	TIME OF DAY
1 -	2:17.576	11.605	77.68	11:32:30.911
2 -	2:07.868	1.897	83.58	11:34:38.779
3 -	2:06.486	0.515	84.50	11:36:45.265
4 -	2:06.180 **(3)**	0.209	84.70	11:38:51.445
5 -	***2:05.971*** **(1)**		***84.84***	***11:40:57.416***
6 -	2:06.011 **(2)**	0.040	84.81	11:43:03.427

P5 22 Jake POVAH

LAP	LAP TIME	DIFF	MPH	TIME OF DAY
1 -	2:16.898	10.724	78.07	11:32:30.233
2 -	2:07.529	1.355	83.80	11:34:37.762
3 -	2:07.403	1.229	83.89	11:36:45.165
4 -	2:07.022 **(3)**	0.848	84.14	11:38:52.187
5 -	***2:06.174*** **(1)**		***84.70***	***11:40:58.361***
6 -	2:06.283 **(2)**	0.109	84.63	11:43:04.644

P6 92 Matt LAST

LAP	LAP TIME	DIFF	MPH	TIME OF DAY
1 -	2:16.149	8.404	78.50	11:32:29.484
2 -	2:09.113	1.368	82.78	11:34:38.597
3 -	***2:07.745*** **(1)**		***83.66***	***11:36:46.342***
4 -	2:07.813 **(2)**	0.068	83.62	11:38:54.155
5 -	2:09.140	1.395	82.76	11:41:03.295
6 -	2:08.534 **(3)**	0.789	83.15	11:43:11.829

P7 35 Tyler WALSH

LAP	LAP TIME	DIFF	MPH	TIME OF DAY
1 -	2:16.915	9.445	78.06	11:32:30.250
2 -	2:08.921	1.451	82.90	11:34:39.171

DIFF = Difference To Personal Best Lap

3 -	2:08.704	1.234	83.04	11:36:47.875
4 -	2:07.964 **(2)**	0.494	83.52	11:38:55.839
5 -	***2:07.470*** **(1)**		***83.84***	***11:41:03.309***
6 -	2:08.652 **(3)**	1.182	83.07	11:43:11.961

P8 98 Steve TOPPING

LAP	LAP TIME	DIFF	MPH	TIME OF DAY
1 -	2:15.110	6.127	79.10	11:32:28.445
2 -	2:10.437	1.454	81.94	11:34:38.882
3 -	2:09.118 **(2)**	0.135	82.77	11:36:48.000
4 -	2:09.436 **(3)**	0.453	82.57	11:38:57.436
5 -	2:09.604	0.621	82.46	11:41:07.040
6 -	***2:08.983*** **(1)**		***82.86***	***11:43:16.023***

P9 4 Tim NEAVE

LAP	LAP TIME	DIFF	MPH	TIME OF DAY
1 -	2:17.209	9.591	77.89	11:32:30.544
2 -	2:10.533	2.915	81.88	11:34:41.077
3 -	2:10.097	2.479	82.15	11:36:51.174
4 -	***2:07.618*** **(1)**		***83.75***	***11:38:58.792***
5 -	2:08.760 **(2)**	1.142	83.00	11:41:07.552
6 -	2:09.356 **(3)**	1.738	82.62	11:43:16.908

P10 5 Barry MANTELL

LAP	LAP TIME	DIFF	MPH	TIME OF DAY
1 -	2:15.419	7.457	78.92	11:32:28.754
2 -	2:10.114 **(3)**	2.152	82.14	11:34:38.868
3 -	***2:07.962*** **(1)**		***83.52***	***11:36:46.830***
4 -	2:09.587 **(2)**	1.625	82.47	11:38:56.417
5 -	2:10.651	2.689	81.80	11:41:07.068
6 -	2:10.493	2.531	81.90	11:43:17.561

P11 32 Mark PIPER

LAP	LAP TIME	DIFF	MPH	TIME OF DAY
1 -	2:15.939	6.901	78.62	11:32:29.274
2 -	2:09.820 **(3)**	0.782	82.33	11:34:39.094
3 -	2:09.858	0.820	82.30	11:36:48.952
4 -	***2:09.038*** **(1)**		***82.82***	***11:38:57.990***
5 -	2:09.606 **(2)**	0.568	82.46	11:41:07.596
6 -	2:10.574	1.536	81.85	11:43:18.170

P12 3 Marcus NEWALL

LAP	LAP TIME	DIFF	MPH	TIME OF DAY
1 -	2:18.441	9.333	77.20	11:32:31.776
2 -	2:10.358 **(3)**	1.250	81.99	11:34:42.134
3 -	***2:09.108*** **(1)**		***82.78***	***11:36:51.242***
4 -	2:10.075 **(2)**	0.967	82.16	11:39:01.317
5 -	2:10.699	1.591	81.77	11:41:12.016
6 -	2:12.118	3.010	80.89	11:43:24.134

P13 94 Oliver READ

LAP	LAP TIME	DIFF	MPH	TIME OF DAY
1 -	2:18.203	9.174	77.33	11:32:31.538
2 -	2:09.723 **(2)**	0.694	82.39	11:34:41.261
3 -	2:09.959 **(3)**	0.930	82.24	11:36:51.220
4 -	***2:09.029*** **(1)**		***82.83***	***11:39:00.249***
5 -	2:11.394	2.365	81.34	11:41:11.643
6 -	2:12.999	3.970	80.36	11:43:24.642

Weather / Track : Cloudy / Dry

Snetterton 300
Circuit Length = 2.9689 miles
Start: 11:30 Flag 11:42 End: 11:44

BMCRC - MRO Championships 2014 - Rnd 8 @ Snetterton 300

MRO Minitwins inc Juniors

RACE 5 - LAP ANALYSIS

DIFF = Difference To Personal Best Lap

P14 19 Kevin LILLEY

LAP	LAP TIME		DIFF	MPH	TIME OF DAY
1 -	2:20.787		10.942	75.91	11:32:34.122
2 -	2:10.152		0.307	82.11	11:34:44.274
3 -	2:10.066	(3)	0.221	82.17	11:36:54.340
4 -	***2:09.845***	**(1)**		***82.31***	***11:39:04.185***
5 -	2:09.913	(2)	0.068	82.27	11:41:14.098
6 -	2:11.095		1.250	81.52	11:43:25.193

P15 37 Stephen WILSON

LAP	LAP TIME		DIFF	MPH	TIME OF DAY
1 -	2:19.659		10.203	76.52	11:32:32.994
2 -	2:10.345	(2)	0.889	81.99	11:34:43.339
3 -	2:11.064		1.608	81.54	11:36:54.403
4 -	2:10.406	(3)	0.950	81.96	11:39:04.809
5 -	***2:09.456***	**(1)**		***82.56***	***11:41:14.265***
6 -	2:11.048		1.592	81.55	11:43:25.313

P16 52 Paul JOHNSTON

LAP	LAP TIME		DIFF	MPH	TIME OF DAY
1 -	2:20.107		10.056	76.28	11:32:33.442
2 -	2:10.574		0.523	81.85	11:34:44.016
3 -	2:10.760		0.709	81.73	11:36:54.776
4 -	2:10.439	(3)	0.388	81.93	11:39:05.215
5 -	2:10.201	(2)	0.150	82.08	11:41:15.416
6 -	***2:10.051***	**(1)**		***82.18***	***11:43:25.467***

P17 69 Tony RUSSO

LAP	LAP TIME		DIFF	MPH	TIME OF DAY
1 -	2:19.264		8.812	76.74	11:32:32.599
2 -	***2:10.452***	**(1)**		***81.93***	***11:34:43.051***
3 -	2:10.636	(2)	0.184	81.81	11:36:53.687
4 -	2:10.973	(3)	0.521	81.60	11:39:04.660
5 -	2:11.566		1.114	81.23	11:41:16.226
6 -	2:12.007		1.555	80.96	11:43:28.233

P18 51 Theo RUTTER

LAP	LAP TIME		DIFF	MPH	TIME OF DAY
1 -	2:20.440		10.292	76.10	11:32:33.775
2 -	2:11.151	(3)	1.003	81.49	11:34:44.926
3 -	***2:10.148***	**(1)**		***82.12***	***11:36:55.074***
4 -	2:10.343	(2)	0.195	81.99	11:39:05.417
5 -	2:11.186		1.038	81.47	11:41:16.603
6 -	2:12.048		1.900	80.94	11:43:28.651

P19 65 Richard BUTT

LAP	LAP TIME		DIFF	MPH	TIME OF DAY
1 -	2:23.036		12.036	74.72	11:32:36.371
2 -	***2:11.000***	**(1)**		***81.58***	***11:34:47.371***
3 -	2:11.475		0.475	81.29	11:36:58.846
4 -	2:11.028	(2)	0.028	81.57	11:39:09.874
5 -	2:11.360	(3)	0.360	81.36	11:41:21.234
6 -	2:11.823		0.823	81.07	11:43:33.057

P20 81 Malvern MAY

LAP	LAP TIME		DIFF	MPH	TIME OF DAY
1 -	2:21.169		9.920	75.71	11:32:34.504
2 -	2:11.416	(2)	0.167	81.33	11:34:45.920

DIFF = Difference To Personal Best Lap

3 -	2:12.769		1.520	80.50	11:36:58.689
4 -	2:12.155		0.906	80.87	11:39:10.844
5 -	2:11.775	(3)	0.526	81.10	11:41:22.619
6 -	***2:11.249***	**(1)**		***81.43***	***11:43:33.868***

P21 28 Dominic VEASEY

LAP	LAP TIME		DIFF	MPH	TIME OF DAY
1 -	2:22.960		11.684	74.76	11:32:36.295
2 -	2:11.846	(2)	0.570	81.06	11:34:48.141
3 -	***2:11.276***	**(1)**		***81.41***	***11:36:59.417***
4 -	2:12.451	(3)	1.175	80.69	11:39:11.868
5 -	2:13.044		1.768	80.33	11:41:24.912
6 -	2:13.062		1.786	80.32	11:43:37.974

P22 20 Jose TOUCEDA

LAP	LAP TIME		DIFF	MPH	TIME OF DAY
1 -	2:21.975		10.512	75.28	11:32:35.310
2 -	***2:11.463***	**(1)**		***81.30***	***11:34:46.773***
3 -	2:11.931	(2)	0.468	81.01	11:36:58.704
4 -	2:12.988	(3)	1.525	80.36	11:39:11.692
5 -	2:13.702		2.239	79.93	11:41:25.394
6 -	2:15.123		3.660	79.09	11:43:40.517

P23 50 Andrew LING

LAP	LAP TIME		DIFF	MPH	TIME OF DAY
1 -	2:23.202		9.559	74.63	11:32:36.537
2 -	***2:13.643***	**(1)**		***79.97***	***11:34:50.180***
3 -	2:14.138	(2)	0.495	79.67	11:37:04.318
4 -	2:14.982		1.339	79.18	11:39:19.300
5 -	2:16.535		2.892	78.28	11:41:35.835
6 -	2:14.375	(3)	0.732	79.53	11:43:50.210

P24 39 Rob WILLIAMS

LAP	LAP TIME		DIFF	MPH	TIME OF DAY
1 -	2:26.802		13.426	72.80	11:32:40.137
2 -	2:14.663		1.287	79.36	11:34:54.800
3 -	2:13.892	(3)	0.516	79.82	11:37:08.692
4 -	2:14.791		1.415	79.29	11:39:23.483
5 -	***2:13.376***	**(1)**		***80.13***	***11:41:36.859***
6 -	2:13.636	(2)	0.260	79.97	11:43:50.495

P25 169 Verity MILES

LAP	LAP TIME		DIFF	MPH	TIME OF DAY
1 -	2:24.619		9.974	73.90	11:32:37.954
2 -	2:14.838	(2)	0.193	79.26	11:34:52.792
3 -	2:15.344		0.699	78.96	11:37:08.136
4 -	2:15.326	(3)	0.681	78.98	11:39:23.462
5 -	2:16.250		1.605	78.44	11:41:39.712
6 -	***2:14.645***	**(1)**		***79.37***	***11:43:54.357***

P26 25 Grant WALDER

LAP	LAP TIME		DIFF	MPH	TIME OF DAY
1 -	2:26.780		8.730	72.81	11:32:40.115
2 -	***2:18.050***	**(1)**		***77.42***	***11:34:58.165***
3 -	2:19.045	(3)	0.995	76.86	11:37:17.210
4 -	2:18.244	(2)	0.194	77.31	11:39:35.454
5 -	2:19.116		1.066	76.82	11:41:54.570
6 -	2:19.346		1.296	76.70	11:44:13.916

Weather / Track : Cloudy / Dry

Snetterton 300
Circuit Length = 2.9689 miles
Start: 11:30 Flag 11:42 End: 11:44

BMCRC - MRO Championships 2014 - Rnd 8 @ Snetterton 300

MRO Minitwins inc Juniors

RACE 5 - LAP ANALYSIS

DIFF = Difference To Personal Best Lap

P27 124 Kurtis BUTLER

LAP	LAP TIME	DIFF	MPH	TIME OF DAY
1 -	2:13.055	7.615	80.32	11:32:26.390
2 -	2:06.724	1.284	84.34	11:34:33.114
3 -	2:05.565 **(3)**	0.125	85.11	11:36:38.679
4 -	***2:05.440*** **(1)**		***85.20***	***11:38:44.119***
5 -	2:05.560 **(2)**	0.120	85.12	11:40:49.679

P28 195 Ali BLACK

LAP	LAP TIME	DIFF	MPH	TIME OF DAY
1 -	2:12.576	6.602	80.61	11:32:25.911
2 -	2:06.763 **(2)**	0.789	84.31	11:34:32.674
3 -	2:06.882 **(3)**	0.908	84.23	11:36:39.556
4 -	***2:05.974*** **(1)**		***84.84***	***11:38:45.530***

P29 118 James PLUMMER

LAP	LAP TIME	DIFF	MPH	TIME OF DAY
1 -	2:23.636	11.469	74.41	11:32:36.971
2 -	2:12.181 **(2)**	0.014	80.85	11:34:49.152
3 -	2:12.298 **(3)**	0.131	80.78	11:37:01.450
4 -	***2:12.167*** **(1)**		***80.86***	***11:39:13.617***

P30 40 Paul WILBY

LAP	LAP TIME	DIFF	MPH	TIME OF DAY
1 -	2:11.919 **(3)**	5.848	81.01	11:32:25.254
2 -	2:07.045 **(2)**	0.974	84.12	11:34:32.299
3 -	***2:06.071*** **(1)**		***84.77***	***11:36:38.370***

Weather / Track : Cloudy / Dry

Snetterton 300
Circuit Length = 2.9689 miles
Start: 11:30 Flag 11:42 End: 11:44

BMCRC - MRO Championships 2014 - Rnd 8 @ Snetterton 300

MRO Minitwins inc Juniors

RACE 14 - GRID



Snetterton 300
Circuit Length = 2.9689 miles

These results are provisional until the conclusion of any judicial and technical matters.

Clerk Of Course :		Timekeeper :

Results can be found at www.tsl-timing.com

Printed - 11:47 Sunday, 07 September 2014

BMCRC - MRO Championships 2014 - Rnd 8 @ Snetterton 300

MRO Minitwins inc Juniors

RACE 14 - CLASSIFICATION

HOYL INSURANCE

POS	NO	CL	PIC	NAME	ENTRY	LAPS	TIME	GAP	DIFF	MPH	BEST	ON
1	**59**		1	Matthew TRUELOVE	Suzuki -	**7**	14:50.419			84.02	**2:05.427**	3
2	**115**	J	1	Harry TRUELOVE	Suzuki -	**7**	14:54.837	**4.418**	4.418	83.60	**2:06.192**	3
3	**30**		2	Richard GOODE	Suzuki - WPS/Geoff Hand Auto	**7**	14:55.855	**5.436**	1.018	83.51	**2:06.000**	3
4	**92**		3	Matt LAST	Suzuki - PST/Beck & Pollitzer	**7**	14:56.078	**5.659**	0.223	83.49	**2:06.021**	3
5	**22**		4	Jake POVAH	Suzuki - www.78plate.com	**7**	14:56.133	**5.714**	0.055	83.48	**2:06.057**	3
6	**95**		5	Grant ROBERTSON	Suzuki - NP Motorcycles	**7**	14:56.213	**5.794**	0.080	83.48	**2:05.948**	3
7	**40**		6	Paul WILBY	Suzuki - Nutsmoto	**7**	15:04.812	**14.393**	8.599	82.68	**2:06.640**	6
8	**35**	J	2	Tyler WALSH	Suzuki - GBR Powerlines	**7**	15:06.662	**16.243**	1.850	82.51	**2:07.456**	5
9	**98**		7	Steve TOPPING	Suzuki -	**7**	15:08.480	**18.061**	1.818	82.35	**2:07.876**	6
10	**124**	J	3	Kurtis BUTLER	Suzuki - PGVM/3VK	**7**	15:09.303	**18.884**	0.823	82.27	**2:07.318**	7
11	**5**		8	Barry MANTELL	Suzuki -	**7**	15:09.655	**19.236**	0.352	82.24	**2:07.243**	7
12	**4**		9	Tim NEAVE	CF Moto -	**7**	15:14.322	**23.903**	4.667	81.82	**2:08.114**	5
13	**32**	J	4	Mark PIPER	Suzuki -	**7**	15:14.620	**24.201**	0.298	81.80	**2:08.785**	5
14	**3**	J	5	Marcus NEWALL	Suzuki -	**7**	15:18.756	**28.337**	4.136	81.43	**2:08.260**	7
15	**19**		10	Kevin LILLEY	Suzuki - TC Repair & Supply	**7**	15:18.765	**28.346**	0.009	81.43	**2:08.843**	5
16	**195**		11	Ali BLACK	Suzuki -	**7**	15:20.336	**29.917**	1.571	81.29	**2:07.674**	7
17	**37**		12	Stephen WILSON	Suzuki -	**7**	15:21.681	**31.262**	1.345	81.17	**2:08.229**	7
18	**69**		13	Tony RUSSO	Suzuki - Titan Elevators	**7**	15:22.804	**32.385**	1.123	81.07	**2:08.914**	3
19	**52**		14	Paul JOHNSTON	Suzuki - Epayme	**7**	15:23.034	**32.615**	0.230	81.05	**2:09.286**	7
20	**65**		15	Richard BUTT	Suzuki - KJ Shelley Builders	**7**	15:35.727	**45.308**	12.693	79.95	**2:11.780**	7
21	**28**		16	Dominic VEASEY	Suzuki -	**7**	15:39.825	**49.406**	4.098	79.60	**2:11.932**	5
22	**50**		17	Andrew LING	Suzuki -	**7**	15:49.624	**59.205**	9.799	78.78	**2:13.200**	2
23	**81**		18	Malvern MAY	Suzuki -	**7**	15:50.655	**1:00.236**	1.031	78.69	**2:11.804**	3
24	**20**		19	Jose TOUCEDA	Suzuki -	**7**	15:50.889	**1:00.470**	0.234	78.68	**2:12.320**	3
25	**39**		20	Rob WILLIAMS	Suzuki -	**7**	15:52.338	**1:01.919**	1.449	78.56	**2:12.193**	5
26	**118**		21	James PLUMMER	Suzuki -	**7**	15:52.503	**1:02.084**	0.165	78.54	**2:12.182**	5
27	**25**		22	Grant WALDER	Suzuki -	**7**	16:21.637	**1:31.218**	29.134	76.21	**2:18.137**	5
28	**169**		23	Verity MILES	Suzuki - Bike Shop-Long Eaton	**7**	16:25.585	**1:35.166**	3.948	75.91	**2:17.878**	2
29	**63**		24	Steve SMULOVIC	Suzuki -	**7**	16:52.886	**2:02.467**	27.301	73.86	**2:20.243**	6

NOT CLASSIFIED

DNF	**51**			Theo RUTTER	Suzuki -	**0**						

FASTEST LAP

59		Matthew TRUELOVE	Suzuki -	**3**	2:05.427	85.21 mph	137.13 kph	
115	J	Harry TRUELOVE	Suzuki -	**3**	2:06.192	84.69 mph	136.30 kph	

Snetterton 300
Circuit Length = 2.9689 miles
Start: 15:36 Flag 15:51 End: 15:53

Weather / Track : Cloudy / Dry

These results are provisional until the conclusion of any judicial and technical matters.

Clerk Of Course :		Timekeeper :

Results can be found at www.tsl-timing.com

Printed - 15:54 Sunday, 07 September 2014

TSL SPORTS TIMING
TIMING SOLUTIONS LTD

MRO

BMCRC - MRO Championships 2014 - Rnd 8 @ Snetterton 300

MRO Minitwins inc Juniors

RACE 14 - LAP CHART

LAP 1	@ 15:39:05.667	
NO	BEHIND	LAP TIME
59		2:14.237
115	0.387	2:14.624
22	0.499	2:14.736
30	0.812	2:15.049
95	1.346	2:15.583
92	1.832	2:16.069
4	2.441	2:16.678
98	2.674	2:16.911
5	3.783	2:18.020
35	4.287	2:18.524
32	4.641	2:18.878
3	5.467	2:19.704
19	5.588	2:19.825
40	5.797	2:20.034
195	5.914	2:20.151
124	5.988	2:20.225
52	6.866	2:21.103
37	6.953	2:21.190
65	7.837	2:22.074
81	8.215	2:22.452
28	8.842	2:23.079
69	9.238	2:23.475
50	9.415	2:23.652
169	11.714	2:25.951
118	12.367	2:26.604
20	12.382	2:26.619
39	12.857	2:27.094
25	14.631	2:28.868
63	21.995	2:36.232

LAP 2	@ 15:41:12.192	
NO	BEHIND	LAP TIME
59		2:06.525
115	0.250	2:06.388
22	0.618	2:06.644
30	0.667	2:06.380
92	1.364	2:06.057
95	1.664	2:06.843
98	5.706	2:09.557
4	6.080	2:10.164
35	6.119	2:08.357
5	6.361	2:09.103
40	6.734	2:07.462
32	6.937	2:08.821
124	9.434	2:09.971
19	9.534	2:10.471
3	9.822	2:10.880
195	9.934	2:10.545
52	11.920	2:11.579
37	12.151	2:11.723
65	13.882	2:12.570
69	13.926	2:11.213
81	14.491	2:12.801
28	14.818	2:12.501
50	16.090	2:13.200
20	20.318	2:14.461
118	21.999	2:16.157
169	23.067	2:17.878
39	23.194	2:16.862
25	26.309	2:18.203
63	39.625	2:24.155

LAP 3	@ 15:43:17.619	
NO	BEHIND	LAP TIME
59		2:05.427
115	1.015	2:06.192
30	1.240	2:06.000
22	1.248	2:06.057
92	1.958	2:06.021
95	2.185	2:05.948
35	9.139	2:08.447
40	9.172	2:07.865
98	9.866	2:09.587
4	10.667	2:10.014
5	10.701	2:09.767
32	11.300	2:09.790
124	11.805	2:07.798
195	13.616	2:09.109
19	14.328	2:10.221
3	14.414	2:10.019
52	16.658	2:10.165
37	17.003	2:10.279
69	17.413	2:08.914
81	20.868	2:11.804
65	21.424	2:12.969
28	21.535	2:12.144
50	24.495	2:13.832
20	27.211	2:12.320
118	29.496	2:12.924
39	30.262	2:12.495
169	37.794	2:20.154
25	39.528	2:18.646
63	58.887	2:24.689

LAP 4	@ 15:45:23.181	
NO	BEHIND	LAP TIME
59		2:05.562
115	2.126	2:06.673
22	2.221	2:06.535
30	2.406	2:06.728
92	2.542	2:06.146
95	3.013	2:06.390
35	11.397	2:07.820
40	11.519	2:07.909
98	12.776	2:08.472
124	14.291	2:08.048
4	14.438	2:09.333
5	14.688	2:09.549
32	15.314	2:09.576
195	18.162	2:10.108
19	18.668	2:09.902
3	19.238	2:10.386
52	21.248	2:10.152
37	21.657	2:10.216
69	21.812	2:09.961
65	28.541	2:12.679
28	29.018	2:13.045
81	29.290	2:13.984
50	34.369	2:15.436
20	34.947	2:13.298
118	37.338	2:13.404
39	38.242	2:13.542
25	52.583	2:18.617
169	53.501	2:21.269
63	1:16.542	2:23.217

LAP 5	@ 15:47:28.664	
NO	BEHIND	LAP TIME
59		2:05.483
115	3.628	2:06.985
92	3.856	2:06.797
30	3.932	2:07.009
22	4.103	2:07.365
95	4.456	2:06.926
35	13.370	2:07.456
40	13.462	2:07.426
98	15.312	2:08.019
124	17.018	2:08.210
4	17.069	2:08.114
5	17.336	2:08.131
32	18.616	2:08.785
19	22.028	2:08.843
3	23.562	2:09.807
195	23.599	2:10.920
52	25.885	2:10.120
69	25.911	2:09.582
37	26.447	2:10.273
65	34.928	2:11.870
28	35.467	2:11.932
81	35.760	2:11.953
20	43.163	2:13.699
50	43.484	2:14.598
118	44.037	2:12.182
39	44.952	2:12.193
25	1:05.237	2:18.137
169	1:08.579	2:20.561
63	1:33.881	2:22.822

LAP 6	@ 15:49:34.509	
NO	BEHIND	LAP TIME
59		2:05.845
92	4.791	2:06.780
115	4.837	2:07.054
22	5.159	2:06.901
30	5.197	2:07.110
95	5.574	2:06.963
40	14.257	2:06.640
35	15.677	2:08.152
98	17.343	2:07.876
124	18.906	2:07.733
5	19.333	2:07.842
32	21.600	2:08.829
4	21.927	2:10.703
19	25.737	2:09.554
3	27.417	2:09.700
195	29.583	2:11.829
69	29.808	2:09.742
37	30.373	2:09.771
52	30.669	2:10.629
65	40.868	2:11.785
28	42.140	2:12.518
20	52.012	2:14.694
118	52.233	2:14.041
50	52.576	2:14.937
39	52.798	2:13.691
81	53.870	2:23.955
25	1:18.593	2:19.201
169	1:23.415	2:20.681
63	1:48.279	2:20.243

LAP 7	@ 15:51:41.849	
NO	BEHIND	LAP TIME
59		2:07.340
115	4.418	2:06.921
30	5.436	2:07.579
92	5.659	2:08.208
22	5.714	2:07.895
95	5.794	2:07.560
40	14.393	2:07.476
35	16.243	2:07.906
98	18.061	2:08.058
124	18.884	2:07.318
5	19.236	2:07.243
4	23.903	2:09.316
32	24.201	2:09.941
19	28.326	2:09.929
3	28.337	2:08.260
195	29.917	2:07.674
37	31.262	2:08.229
69	32.385	2:09.917
52	32.615	2:09.286
65	45.308	2:11.780
28	49.406	2:14.606
50	59.205	2:13.969
81	1:00.236	2:13.706
20	1:00.470	2:15.798
39	1:01.919	2:16.461
118	1:02.084	2:17.191
25	1:31.218	2:19.965
169	1:35.166	2:19.091
63	2:02.467	2:21.528

Weather / Track : Cloudy / Dry

Snetterton 300
Circuit Length = 2.9689 miles
Start: 15:36 Flag 15:51 End: 15:53

Results can be found at www.tsl-timing.com

Printed - 15:55 Sunday, 07 September 2014

BMCRC - MRO Championships 2014 - Rnd 8 @ Snetterton 300

MRO Minitwins inc Juniors

RACE 14 - LAP ANALYSIS

DIFF = Difference To Personal Best Lap

P1 59 Matthew TRUELOVE

LAP	LAP TIME		DIFF	MPH	TIME OF DAY
1 -	2:14.237		8.810	79.62	15:39:05.667
2 -	2:06.525		1.098	84.47	15:41:12.192
3 -	***2:05.427***	***(1)***		***85.21***	***15:43:17.619***
4 -	2:05.562	**(3)**	0.135	85.12	15:45:23.181
5 -	2:05.483	**(2)**	0.056	85.17	15:47:28.664
6 -	2:05.845		0.418	84.93	15:49:34.509
7 -	2:07.340		1.913	83.93	15:51:41.849

P2 115 Harry TRUELOVE

LAP	LAP TIME		DIFF	MPH	TIME OF DAY
1 -	2:14.624		8.432	79.39	15:39:06.054
2 -	2:06.388	**(2)**	0.196	84.56	15:41:12.442
3 -	***2:06.192***	***(1)***		***84.69***	***15:43:18.634***
4 -	2:06.673	**(3)**	0.481	84.37	15:45:25.307
5 -	2:06.985		0.793	84.16	15:47:32.292
6 -	2:07.054		0.862	84.12	15:49:39.346
7 -	2:06.921		0.729	84.21	15:51:46.267

P3 30 Richard GOODE

LAP	LAP TIME		DIFF	MPH	TIME OF DAY
1 -	2:15.049		9.049	79.14	15:39:06.479
2 -	2:06.380	**(2)**	0.380	84.57	15:41:12.859
3 -	***2:06.000***	***(1)***		***84.82***	***15:43:18.859***
4 -	2:06.728	**(3)**	0.728	84.33	15:45:25.587
5 -	2:07.009		1.009	84.15	15:47:32.596
6 -	2:07.110		1.110	84.08	15:49:39.706
7 -	2:07.579		1.579	83.77	15:51:47.285

P4 92 Matt LAST

LAP	LAP TIME		DIFF	MPH	TIME OF DAY
1 -	2:16.069		10.048	78.54	15:39:07.499
2 -	2:06.057	**(2)**	0.036	84.78	15:41:13.556
3 -	***2:06.021***	***(1)***		***84.81***	***15:43:19.577***
4 -	2:06.146	**(3)**	0.125	84.72	15:45:25.723
5 -	2:06.797		0.776	84.29	15:47:32.520
6 -	2:06.780		0.759	84.30	15:49:39.300
7 -	2:08.208		2.187	83.36	15:51:47.508

P5 22 Jake POVAH

LAP	LAP TIME		DIFF	MPH	TIME OF DAY
1 -	2:14.736		8.679	79.32	15:39:06.166
2 -	2:06.644	**(3)**	0.587	84.39	15:41:12.810
3 -	***2:06.057***	***(1)***		***84.78***	***15:43:18.867***
4 -	2:06.535	**(2)**	0.478	84.46	15:45:25.402
5 -	2:07.365		1.308	83.91	15:47:32.767
6 -	2:06.901		0.844	84.22	15:49:39.668
7 -	2:07.895		1.838	83.56	15:51:47.563

P6 95 Grant ROBERTSON

LAP	LAP TIME		DIFF	MPH	TIME OF DAY
1 -	2:15.583		9.635	78.83	15:39:07.013
2 -	2:06.843	**(3)**	0.895	84.26	15:41:13.856
3 -	***2:05.948***	***(1)***		***84.86***	***15:43:19.804***
4 -	2:06.390	**(2)**	0.442	84.56	15:45:26.194
5 -	2:06.926		0.978	84.20	15:47:33.120
6 -	2:06.963		1.015	84.18	15:49:40.083
7 -	2:07.560		1.612	83.78	15:51:47.643

DIFF = Difference To Personal Best Lap

P7 40 Paul WILBY

LAP	LAP TIME		DIFF	MPH	TIME OF DAY
1 -	2:20.034		13.394	76.32	15:39:11.464
2 -	2:07.462	**(3)**	0.822	83.85	15:41:18.926
3 -	2:07.865		1.225	83.58	15:43:26.791
4 -	2:07.909		1.269	83.56	15:45:34.700
5 -	2:07.426	**(2)**	0.786	83.87	15:47:42.126
6 -	***2:06.640***	***(1)***		***84.39***	***15:49:48.766***
7 -	2:07.476		0.836	83.84	15:51:56.242

P8 35 Tyler WALSH

LAP	LAP TIME		DIFF	MPH	TIME OF DAY
1 -	2:18.524		11.068	77.15	15:39:09.954
2 -	2:08.357		0.901	83.26	15:41:18.311
3 -	2:08.447		0.991	83.21	15:43:26.758
4 -	2:07.820	**(2)**	0.364	83.61	15:45:34.578
5 -	***2:07.456***	***(1)***		***83.85***	***15:47:42.034***
6 -	2:08.152		0.696	83.40	15:49:50.186
7 -	2:07.906	**(3)**	0.450	83.56	15:51:58.092

P9 98 Steve TOPPING

LAP	LAP TIME		DIFF	MPH	TIME OF DAY
1 -	2:16.911		9.035	78.06	15:39:08.341
2 -	2:09.557		1.681	82.49	15:41:17.898
3 -	2:09.587		1.711	82.47	15:43:27.485
4 -	2:08.472		0.596	83.19	15:45:35.957
5 -	2:08.019	**(2)**	0.143	83.48	15:47:43.976
6 -	***2:07.876***	***(1)***		***83.58***	***15:49:51.852***
7 -	2:08.058	**(3)**	0.182	83.46	15:51:59.910

P10 124 Kurtis BUTLER

LAP	LAP TIME		DIFF	MPH	TIME OF DAY
1 -	2:20.225		12.907	76.22	15:39:11.655
2 -	2:09.971		2.653	82.23	15:41:21.626
3 -	2:07.798	**(3)**	0.480	83.63	15:43:29.424
4 -	2:08.048		0.730	83.46	15:45:37.472
5 -	2:08.210		0.892	83.36	15:47:45.682
6 -	2:07.733	**(2)**	0.415	83.67	15:49:53.415
7 -	***2:07.318***	***(1)***		***83.94***	***15:52:00.733***

P11 5 Barry MANTELL

LAP	LAP TIME		DIFF	MPH	TIME OF DAY
1 -	2:18.020		10.777	77.43	15:39:09.450
2 -	2:09.103		1.860	82.78	15:41:18.553
3 -	2:09.767		2.524	82.36	15:43:28.320
4 -	2:09.549		2.306	82.50	15:45:37.869
5 -	2:08.131	**(3)**	0.888	83.41	15:47:46.000
6 -	2:07.842	**(2)**	0.599	83.60	15:49:53.842
7 -	***2:07.243***	***(1)***		***83.99***	***15:52:01.085***

P12 4 Tim NEAVE

LAP	LAP TIME		DIFF	MPH	TIME OF DAY
1 -	2:16.678		8.564	78.19	15:39:08.108
2 -	2:10.164		2.050	82.11	15:41:18.272
3 -	2:10.014		1.900	82.20	15:43:28.286
4 -	2:09.333	**(3)**	1.219	82.64	15:45:37.619
5 -	***2:08.114***	***(1)***		***83.42***	***15:47:45.733***
6 -	2:10.703		2.589	81.77	15:49:56.436

Weather / Track : Cloudy / Dry

Snetterton 300
Circuit Length = 2.9689 miles
Start: 15:36 Flag 15:51 End: 15:53

BMCRC - MRO Championships 2014 - Rnd 8 @ Snetterton 300

MRO Minitwins inc Juniors

RACE 14 - LAP ANALYSIS

DIFF = Difference To Personal Best Lap

7 -	2:09.316 **(2)**	1.202	82.65	15:52:05.752

P13 32 Mark PIPER

LAP	LAP TIME	DIFF	MPH	TIME OF DAY
1 -	2:18.878	10.093	76.95	15:39:10.308
2 -	2:08.821 **(2)**	0.036	82.96	15:41:19.129
3 -	2:09.790	1.005	82.34	15:43:28.919
4 -	2:09.576	0.791	82.48	15:45:38.495
5 -	***2:08.785*** **(1)**		***82.99***	***15:47:47.280***
6 -	2:08.829 **(3)**	0.044	82.96	15:49:56.109
7 -	2:09.941	1.156	82.25	15:52:06.050

P14 3 Marcus NEWALL

LAP	LAP TIME	DIFF	MPH	TIME OF DAY
1 -	2:19.704	11.444	76.50	15:39:11.134
2 -	2:10.880	2.620	81.66	15:41:22.014
3 -	2:10.019	1.759	82.20	15:43:32.033
4 -	2:10.386	2.126	81.97	15:45:42.419
5 -	2:09.807 **(3)**	1.547	82.33	15:47:52.226
6 -	2:09.700 **(2)**	1.440	82.40	15:50:01.926
7 -	***2:08.260*** **(1)**		***83.33***	***15:52:10.186***

P15 19 Kevin LILLEY

LAP	LAP TIME	DIFF	MPH	TIME OF DAY
1 -	2:19.825	10.982	76.43	15:39:11.255
2 -	2:10.471	1.628	81.91	15:41:21.726
3 -	2:10.221	1.378	82.07	15:43:31.947
4 -	2:09.902 **(3)**	1.059	82.27	15:45:41.849
5 -	***2:08.843*** **(1)**		***82.95***	***15:47:50.692***
6 -	2:09.554 **(2)**	0.711	82.49	15:50:00.246
7 -	2:09.929	1.086	82.26	15:52:10.175

P16 195 Ali BLACK

LAP	LAP TIME	DIFF	MPH	TIME OF DAY
1 -	2:20.151	12.477	76.26	15:39:11.581
2 -	2:10.545	2.871	81.87	15:41:22.126
3 -	2:09.109 **(2)**	1.435	82.78	15:43:31.235
4 -	2:10.108 **(3)**	2.434	82.14	15:45:41.343
5 -	2:10.920	3.246	81.63	15:47:52.263
6 -	2:11.829	4.155	81.07	15:50:04.092
7 -	***2:07.674*** **(1)**		***83.71***	***15:52:11.766***

P17 37 Stephen WILSON

LAP	LAP TIME	DIFF	MPH	TIME OF DAY
1 -	2:21.190	12.961	75.69	15:39:12.620
2 -	2:11.723	3.494	81.14	15:41:24.343
3 -	2:10.279	2.050	82.03	15:43:34.622
4 -	2:10.216 **(3)**	1.987	82.07	15:45:44.838
5 -	2:10.273	2.044	82.04	15:47:55.111
6 -	2:09.771 **(2)**	1.542	82.36	15:50:04.882
7 -	***2:08.229*** **(1)**		***83.35***	***15:52:13.111***

P18 69 Tony RUSSO

LAP	LAP TIME	DIFF	MPH	TIME OF DAY
1 -	2:23.475	14.561	74.49	15:39:14.905
2 -	2:11.213	2.299	81.45	15:41:26.118
3 -	***2:08.914*** **(1)**		***82.90***	***15:43:35.032***
4 -	2:09.961	1.047	82.24	15:45:44.993
5 -	2:09.582 **(2)**	0.668	82.48	15:47:54.575

DIFF = Difference To Personal Best Lap

6 -	2:09.742 **(3)**	0.828	82.37	15:50:04.317
7 -	2:09.917	1.003	82.26	15:52:14.234

P19 52 Paul JOHNSTON

LAP	LAP TIME	DIFF	MPH	TIME OF DAY
1 -	2:21.103	11.817	75.74	15:39:12.533
2 -	2:11.579	2.293	81.22	15:41:24.112
3 -	2:10.165	0.879	82.11	15:43:34.277
4 -	2:10.152 **(3)**	0.866	82.11	15:45:44.429
5 -	2:10.120 **(2)**	0.834	82.14	15:47:54.549
6 -	2:10.629	1.343	81.82	15:50:05.178
7 -	***2:09.286*** **(1)**		***82.67***	***15:52:14.464***

P20 65 Richard BUTT

LAP	LAP TIME	DIFF	MPH	TIME OF DAY
1 -	2:22.074	10.294	75.22	15:39:13.504
2 -	2:12.570	0.790	80.62	15:41:26.074
3 -	2:12.969	1.189	80.38	15:43:39.043
4 -	2:12.679	0.899	80.55	15:45:51.722
5 -	2:11.870 **(3)**	0.090	81.05	15:48:03.592
6 -	2:11.785 **(2)**	0.005	81.10	15:50:15.377
7 -	***2:11.780*** **(1)**		***81.10***	***15:52:27.157***

P21 28 Dominic VEASEY

LAP	LAP TIME	DIFF	MPH	TIME OF DAY
1 -	2:23.079	11.147	74.70	15:39:14.509
2 -	2:12.501 **(3)**	0.569	80.66	15:41:27.010
3 -	2:12.144 **(2)**	0.212	80.88	15:43:39.154
4 -	2:13.045	1.113	80.33	15:45:52.199
5 -	***2:11.932*** **(1)**		***81.01***	***15:48:04.131***
6 -	2:12.518	0.586	80.65	15:50:16.649
7 -	2:14.606	2.674	79.40	15:52:31.255

P22 50 Andrew LING

LAP	LAP TIME	DIFF	MPH	TIME OF DAY
1 -	2:23.652	10.452	74.40	15:39:15.082
2 -	***2:13.200*** **(1)**		***80.24***	***15:41:28.282***
3 -	2:13.832 **(2)**	0.632	79.86	15:43:42.114
4 -	2:15.436	2.236	78.91	15:45:57.550
5 -	2:14.598	1.398	79.40	15:48:12.148
6 -	2:14.937	1.737	79.20	15:50:27.085
7 -	2:13.969 **(3)**	0.769	79.78	15:52:41.054

P23 81 Malvern MAY

LAP	LAP TIME	DIFF	MPH	TIME OF DAY
1 -	2:22.452	10.648	75.02	15:39:13.882
2 -	2:12.801 **(3)**	0.997	80.48	15:41:26.683
3 -	***2:11.804*** **(1)**		***81.09***	***15:43:38.487***
4 -	2:13.984	2.180	79.77	15:45:52.471
5 -	2:11.953 **(2)**	0.149	80.99	15:48:04.424
6 -	2:23.955	12.151	74.24	15:50:28.379
7 -	2:13.706	1.902	79.93	15:52:42.085

P24 20 Jose TOUCEDA

LAP	LAP TIME	DIFF	MPH	TIME OF DAY
1 -	2:26.619	14.299	72.89	15:39:18.049
2 -	2:14.461	2.141	79.48	15:41:32.510
3 -	***2:12.320*** **(1)**		***80.77***	***15:43:44.830***
4 -	2:13.298 **(2)**	0.978	80.18	15:45:58.128

Weather / Track : Cloudy / Dry

Snetterton 300
Circuit Length = 2.9689 miles
Start: 15:36 Flag 15:51 End: 15:53

BMCRC - MRO Championships 2014 - Rnd 8 @ Snetterton 300

MRO Minitwins inc Juniors

RACE 14 - LAP ANALYSIS

DIFF = Difference To Personal Best Lap

5 -	2:13.699	**(3)**	1.379	79.94	15:48:11.827
6 -	2:14.694		2.374	79.35	15:50:26.521
7 -	2:15.798		3.478	78.70	15:52:42.319

P25 39 Rob WILLIAMS

LAP	LAP TIME		DIFF	MPH	TIME OF DAY
1 -	2:27.094		14.901	72.66	15:39:18.524
2 -	2:16.862		4.669	78.09	15:41:35.386
3 -	2:12.495	**(2)**	0.302	80.66	15:43:47.881
4 -	2:13.542	**(3)**	1.349	80.03	15:46:01.423
5 -	***2:12.193***	**(1)**		***80.85***	***15:48:13.616***
6 -	2:13.691		1.498	79.94	15:50:27.307
7 -	2:16.461		4.268	78.32	15:52:43.768

P26 118 James PLUMMER

LAP	LAP TIME		DIFF	MPH	TIME OF DAY
1 -	2:26.604		14.422	72.90	15:39:18.034
2 -	2:16.157		3.975	78.49	15:41:34.191
3 -	2:12.924	**(2)**	0.742	80.40	15:43:47.115
4 -	2:13.404	**(3)**	1.222	80.11	15:46:00.519
5 -	***2:12.182***	**(1)**		***80.85***	***15:48:12.701***
6 -	2:14.041		1.859	79.73	15:50:26.742
7 -	2:17.191		5.009	77.90	15:52:43.933

P27 25 Grant WALDER

LAP	LAP TIME		DIFF	MPH	TIME OF DAY
1 -	2:28.868		10.731	71.79	15:39:20.298
2 -	2:18.203	**(2)**	0.066	77.33	15:41:38.501
3 -	2:18.646		0.509	77.08	15:43:57.147
4 -	2:18.617	**(3)**	0.480	77.10	15:46:15.764
5 -	***2:18.137***	**(1)**		***77.37***	***15:48:33.901***
6 -	2:19.201		1.064	76.78	15:50:53.102
7 -	2:19.965		1.828	76.36	15:53:13.067

P28 169 Verity MILES

LAP	LAP TIME		DIFF	MPH	TIME OF DAY
1 -	2:25.951		8.073	73.23	15:39:17.381
2 -	***2:17.878***	**(1)**		***77.51***	***15:41:35.259***
3 -	2:20.154	**(3)**	2.276	76.25	15:43:55.413
4 -	2:21.269		3.391	75.65	15:46:16.682
5 -	2:20.561		2.683	76.03	15:48:37.243
6 -	2:20.681		2.803	75.97	15:50:57.924
7 -	2:19.091	**(2)**	1.213	76.84	15:53:17.015

P29 63 Steve SMULOVIC

LAP	LAP TIME		DIFF	MPH	TIME OF DAY
1 -	2:36.232		15.989	68.41	15:39:27.662
2 -	2:24.155		3.912	74.14	15:41:51.817
3 -	2:24.689		4.446	73.86	15:44:16.506
4 -	2:23.217		2.974	74.62	15:46:39.723
5 -	2:22.822	**(3)**	2.579	74.83	15:49:02.545
6 -	***2:20.243***	**(1)**		***76.21***	***15:51:22.788***
7 -	2:21.528	**(2)**	1.285	75.51	15:53:44.316

Weather / Track : Cloudy / Dry

Snetterton 300
Circuit Length = 2.9689 miles
Start: 15:36 Flag 15:51 End: 15:53

MRO Powerbikes inc Clubman & Rookie 1000

Snetterton 300

6th & 7th September 2014

Results Provided by Timing Solutions Ltd
www.tsl-timing.com

BMCRC - MRO Championships 2014 - Rnd 8 @ Snetterton 300

Morello Services MRO Powerbikes inc Clubman & Rookie 1000

QUALIFYING - CLASSIFICATION

POS	NO	CL	PIC	NAME	ENTRY	TIME	ON	LAPS	GAP	DIFF	MPH
1	1		1	Peter BAKER	Kawasaki -	1:55.764	4	6			92.32
2	29		2	Mark LISTER	Kawasaki - Team LCS	1:56.658	3	6	0.894	0.894	91.61
3	155		3	Steve SMITH	BMW - Walkers	1:56.662	3	6	0.898	0.004	91.61
4	99		4	Barry CHAPMAN	BMW - Morello/Steve Jordan	1:57.226	5	7	1.462	0.564	91.17
5	30	C	1	Michael HONEY	Suzuki - Digital Barriers	1:58.635	4	5	2.871	1.409	90.09
6	3		5	Colin PARKER	Kawasaki - Global Robots	1:58.692	5	6	2.928	0.057	90.04
7	121	C	2	Roger MARSH	Kawasaki - RM Cycles	1:59.148	6	6	3.384	0.456	89.70
8	76		6	Jason BYARD	Suzuki - May Constuction	1:59.363	6	6	3.599	0.215	89.54
9	14	C	3	Bryan PARISH	Kawasaki - Allcool/Genstar	2:00.405	6	6	4.641	1.042	88.76
10	47		7	Daryl DANCE	BMW - Two Brothers Scaffolding	2:00.729	6	6	4.965	0.324	88.52
11	70		8	Greg GILFILLAN	Suzuki -	2:00.913	6	7	5.149	0.184	88.39
12	23	C	4	Mark FINCHAM	BMW - Eurotech/Bikesure	2:00.977	6	7	5.213	0.064	88.34
13	7		9	Mike SMITH	Honda -	2:01.035	5	7	5.271	0.058	88.30
14	158		10	Jamie LOVEDAY	Kawasaki -	2:01.443	3	4	5.679	0.408	88.00
15	24	C	5	Alan SMITH	Kawasaki -	2:01.601	6	7	5.837	0.158	87.89
16	110		11	Steve MURPHY	Kawasaki -	2:01.823	4	4	6.059	0.222	87.73
17	92	R	1	Mark SYKES	Suzuki - Sykes Roofing/Tech 3	2:01.868	6	6	6.104	0.045	87.70
18	38		12	Daniel LAWLOR	Suzuki - May Constuction	2:01.896	6	6	6.132	0.028	87.68
19	17	R	2	Lukas ZUCHOWSKI	Suzuki -	2:04.950	3	4	9.186	3.054	85.53
20	88	C	6	Adam FOSTER	Honda -	2:05.146	6	6	9.382	0.196	85.40
21	40	R	3	Martin RONALDSON	Kawasaki -	2:05.618	5	5	9.854	0.472	85.08
22	37	R	4	Aldo MORELLO	BMW - Morello Motorcycles	2:06.372	3	6	10.608	0.754	84.57
23	2	R	5	Scott HILLIARD	Honda -	2:06.855	4	4	11.091	0.483	84.25
24	79	R	6	Rodney HACLIN	Suzuki -	2:07.563	5	6	11.799	0.708	83.78
25	8		13	Paul DAWSON	Kawasaki -	2:07.898	6	6	12.134	0.335	83.56
26	71	C	7	Colin CLUNE	Yamaha -	2:07.924	3	6	12.160	0.026	83.55
27	276	R	7	Andrew DUNTHORNE	Yamaha - Carpentry Direct	2:08.728	3	6	12.964	0.804	83.02
28	58	C	8	Vince BUTLER	Yamaha - 3VK	2:08.872	6	6	13.108	0.144	82.93
29	63	R	8	Keith HATTON	BMW -	2:09.058	3	3	13.294	0.186	82.81
30	31	R	9	Jack CROUCHER	Kawasaki -	2:09.498	3	3	13.734	0.440	82.53
31	87	R	10	Craig BAKER	Yamaha -	2:09.967	4	6	14.203	0.469	82.23
32	85	R	11	John DAVIS	Yamaha -	2:11.056	6	6	15.292	1.089	81.55
33	131	R	12	Danny McCARTNEY	Suzuki -	2:11.352	5	6	15.588	0.296	81.36
34	39	R	13	Antony COPLEY	Kawasaki -	2:12.546	3	6	16.782	1.194	80.63
35	140	R	14	Daniel SALES	Yamaha -	2:14.111	6	6	18.347	1.565	79.69
36	5	C	9	Nick BISHOP	Suzuki -	2:14.489	3	5	18.725	0.378	79.47
37	44	R	15	Kevan BARRETT	Yamaha - LKJ Contracts	2:16.084	3	3	20.320	1.595	78.54
38	43	C	10	Julian ENTICKNAP	Suzuki -	2:16.115	3	5	20.351	0.031	78.52
39	64	R	16	Mitchell BROOKES	Ducati -	2:16.397	5	5	20.633	0.282	78.36
40	25	R	17	Matt BEALE	Yamaha -	2:18.142	4	5	22.378	1.745	77.37
41	55	R	18	Michael COPLEY	Yamaha -	2:20.049	4	6	24.285	1.907	76.31
42	46	C	11	Simon GATES	Yamaha - Team FATI Yamaha			0			

Weather / Track : Cloudy / Dry

These results are provisional until the conclusion of any judicial and technical matters.

Snetterton 300
Circuit Length = 2.9689 miles
Start: 09:16 Flag 09:29 End: 09:31

Clerk Of Course :		Timekeeper :

Results can be found at www.tsl-timing.com

Printed - 09:32 Saturday, 06 September 2014

BMCRC - MRO Championships 2014 - Rnd 8 @ Snetterton 300

Morello Services MRO Powerbikes inc Clubman & Rookie 1000

QUALIFYING - LAP ANALYSIS

DIFF = Difference To Personal Best Lap

P1 1 Peter BAKER

LAP	LAP TIME		DIFF	MPH	TIME OF DAY
1 -	2:03.458		7.694	86.57	09:19:14.876
2 -	1:57.935		2.171	90.62	09:21:12.811
3 -	1:58.056		2.292	90.53	09:23:10.867
4 -	***1:55.764***	**(1)**		***92.32***	***09:25:06.631***
5 -	1:56.843	**(3)**	1.079	91.47	09:27:03.474
6 -	1:56.467	**(2)**	0.703	91.76	09:28:59.941

P2 29 Mark LISTER

LAP	LAP TIME		DIFF	MPH	TIME OF DAY
1 -	2:04.055		7.397	86.15	09:18:37.794
2 -	1:58.147	**(3)**	1.489	90.46	09:20:35.941
3 -	***1:56.658***	**(1)**		***91.61***	***09:22:32.599***
4 -	1:59.696		3.038	89.29	09:24:32.295
5 -	2:06.952		10.294	84.18	09:26:39.247
6 -	1:57.585	**(2)**	0.927	90.89	09:28:36.832

P3 155 Steve SMITH

LAP	LAP TIME		DIFF	MPH	TIME OF DAY
1 -	2:06.052		9.390	84.79	09:18:38.979
2 -	1:59.304		2.642	89.58	09:20:38.283
3 -	***1:56.662***	**(1)**		***91.61***	***09:22:34.945***
4 -	1:58.282	**(2)**	1.620	90.36	09:24:33.227
5 -	1:58.736	**(3)**	2.074	90.01	09:26:31.963
6 -	1:59.491		2.829	89.44	09:28:31.454

P4 99 Barry CHAPMAN

LAP	LAP TIME		DIFF	MPH	TIME OF DAY
1 -	2:08.705		11.479	83.04	09:18:46.948
2 -	1:58.337		1.111	90.31	09:20:45.285
3 -	1:58.731		1.505	90.01	09:22:44.016
4 -	1:57.764	**(3)**	0.538	90.75	09:24:41.780
5 -	***1:57.226***	**(1)**		***91.17***	***09:26:39.006***
6 -	1:57.369	**(2)**	0.143	91.06	09:28:36.375
7 -	2:00.276		3.050	88.86	09:30:36.651

P5 30 Michael HONEY

LAP	LAP TIME		DIFF	MPH	TIME OF DAY
1 -	2:04.366		5.731	85.94	09:18:39.767
2 -	2:00.342	**(3)**	1.707	88.81	09:20:40.109
3 -	1:58.872	**(2)**	0.237	89.91	09:22:38.981
4 -	***1:58.635***	**(1)**		***90.09***	***09:24:37.616***
5 -	2:54.705	**P**	56.070	61.17	09:27:32.321

P6 3 Colin PARKER

LAP	LAP TIME		DIFF	MPH	TIME OF DAY
1 -	2:13.735		15.043	79.91	09:19:02.791
2 -	2:03.585		4.893	86.48	09:21:06.376
3 -	2:00.544		1.852	88.66	09:23:06.920
4 -	1:59.472	**(3)**	0.780	89.46	09:25:06.392
5 -	***1:58.692***	**(1)**		***90.04***	***09:27:05.084***
6 -	1:58.880	**(2)**	0.188	89.90	09:29:03.964

P7 121 Roger MARSH

LAP	LAP TIME		DIFF	MPH	TIME OF DAY
1 -	2:06.770		7.622	84.31	09:19:41.770
2 -	2:01.015		1.867	88.32	09:21:42.785

DIFF = Difference To Personal Best Lap

3 -	1:59.982	**(3)**	0.834	89.08	09:23:42.767
4 -	2:00.456		1.308	88.73	09:25:43.223
5 -	1:59.150	**(2)**	0.002	89.70	09:27:42.373
6 -	***1:59.148***	**(1)**		***89.70***	***09:29:41.521***

P8 76 Jason BYARD

LAP	LAP TIME		DIFF	MPH	TIME OF DAY
1 -	2:13.538		14.175	80.03	09:19:21.634
2 -	2:06.382		7.019	84.56	09:21:28.016
3 -	2:03.039		3.676	86.86	09:23:31.055
4 -	2:01.906	**(3)**	2.543	87.67	09:25:32.961
5 -	2:00.737	**(2)**	1.374	88.52	09:27:33.698
6 -	***1:59.363***	**(1)**		***89.54***	***09:29:33.061***

P9 14 Bryan PARISH

LAP	LAP TIME		DIFF	MPH	TIME OF DAY
1 -	2:10.164		9.759	82.11	09:19:27.351
2 -	2:04.865		4.460	85.59	09:21:32.216
3 -	2:01.991	**(2)**	1.586	87.61	09:23:34.207
4 -	2:02.230		1.825	87.44	09:25:36.437
5 -	2:02.049	**(3)**	1.644	87.57	09:27:38.486
6 -	***2:00.405***	**(1)**		***88.76***	***09:29:38.891***

P10 47 Daryl DANCE

LAP	LAP TIME		DIFF	MPH	TIME OF DAY
1 -	2:07.094		6.365	84.09	09:18:39.536
2 -	2:01.379	**(2)**	0.650	88.05	09:20:40.915
3 -	2:04.470		3.741	85.86	09:22:45.385
4 -	3:26.582		1:25.853	51.73	09:26:11.967
5 -	2:03.071	**(3)**	2.342	86.84	09:28:15.038
6 -	***2:00.729***	**(1)**		***88.52***	***09:30:15.767***

P11 70 Greg GILFILLAN

LAP	LAP TIME		DIFF	MPH	TIME OF DAY
1 -	2:19.021		18.108	76.88	09:19:04.935
2 -	2:04.658		3.745	85.73	09:21:09.593
3 -	2:03.557		2.644	86.50	09:23:13.150
4 -	2:02.449		1.536	87.28	09:25:15.599
5 -	2:01.513	**(3)**	0.600	87.95	09:27:17.112
6 -	***2:00.913***	**(1)**		***88.39***	***09:29:18.025***
7 -	2:01.401	**(2)**	0.488	88.03	09:31:19.426

P12 23 Mark FINCHAM

LAP	LAP TIME		DIFF	MPH	TIME OF DAY
1 -	2:14.254		13.277	79.61	09:18:51.235
2 -	2:04.607		3.630	85.77	09:20:55.842
3 -	2:03.082		2.105	86.83	09:22:58.924
4 -	2:02.030	**(3)**	1.053	87.58	09:25:00.954
5 -	2:01.414	**(2)**	0.437	88.03	09:27:02.368
6 -	***2:00.977***	**(1)**		***88.34***	***09:29:03.345***
7 -	2:04.796		3.819	85.64	09:31:08.141

P13 7 Mike SMITH

LAP	LAP TIME		DIFF	MPH	TIME OF DAY
1 -	2:16.744		15.709	78.16	09:18:53.973
2 -	2:04.420		3.385	85.90	09:20:58.393
3 -	2:02.755		1.720	87.06	09:23:01.148
4 -	2:01.346	**(3)**	0.311	88.07	09:25:02.494
5 -	***2:01.035***	**(1)**		***88.30***	***09:27:03.529***

Weather / Track : Cloudy / Dry

Snetterton 300
Circuit Length = 2.9689 miles
Start: 09:16 Flag 09:29 End: 09:31

BMCRC - MRO Championships 2014 - Rnd 8 @ Snetterton 300

Morello Services MRO Powerbikes inc Clubman & Rookie 1000

QUALIFYING - LAP ANALYSIS

DIFF = Difference To Personal Best Lap

6 -	2:01.043 **(2)**	0.008	88.29	09:29:04.572
7 -	2:03.427	2.392	86.59	09:31:07.999

P14 158 Jamie LOVEDAY

LAP	LAP TIME	DIFF	MPH	TIME OF DAY
1 -	2:10.988	9.545	81.59	09:20:03.855
2 -	2:02.874 **(2)**	1.431	86.98	09:22:06.729
3 -	***2:01.443*** **(1)**		***88.00***	***09:24:08.172***
4 -	2:04.760 **(3)**	3.317	85.66	09:26:12.932

P15 24 Alan SMITH

LAP	LAP TIME	DIFF	MPH	TIME OF DAY
1 -	2:15.205	13.604	79.05	09:18:50.198
2 -	2:05.444	3.843	85.20	09:20:55.642
3 -	2:02.714	1.113	87.09	09:22:58.356
4 -	2:04.002	2.401	86.19	09:25:02.358
5 -	2:02.440 **(3)**	0.839	87.29	09:27:04.798
6 -	***2:01.601*** **(1)**		***87.89***	***09:29:06.399***
7 -	2:02.094 **(2)**	0.493	87.53	09:31:08.493

P16 110 Steve MURPHY

LAP	LAP TIME	DIFF	MPH	TIME OF DAY
1 -	2:12.606	10.783	80.60	09:18:53.529
2 -	2:04.530 **(3)**	2.707	85.82	09:20:58.059
3 -	2:02.605 **(2)**	0.782	87.17	09:23:00.664
4 -	***2:01.823*** **(1)**		***87.73***	***09:25:02.487***

P17 92 Mark SYKES

LAP	LAP TIME	DIFF	MPH	TIME OF DAY
1 -	2:18.845	16.977	76.97	09:18:57.695
2 -	2:07.173	5.305	84.04	09:21:04.868
3 -	2:06.403	4.535	84.55	09:23:11.271
4 -	2:03.604 **(3)**	1.736	86.47	09:25:14.875
5 -	2:02.894 **(2)**	1.026	86.96	09:27:17.769
6 -	***2:01.868*** **(1)**		***87.70***	***09:29:19.637***

P18 38 Daniel LAWLOR

LAP	LAP TIME	DIFF	MPH	TIME OF DAY
1 -	2:16.641	14.745	78.22	09:19:13.694
2 -	2:09.941	8.045	82.25	09:21:23.635
3 -	2:05.273	3.377	85.31	09:23:28.908
4 -	2:03.629 **(3)**	1.733	86.45	09:25:32.537
5 -	2:02.294 **(2)**	0.398	87.39	09:27:34.831
6 -	***2:01.896*** **(1)**		***87.68***	***09:29:36.727***

P19 17 Lukas ZUCHOWSKI

LAP	LAP TIME	DIFF	MPH	TIME OF DAY
1 -	2:17.096	12.146	77.96	09:19:04.889
2 -	2:06.150 **(2)**	1.200	84.72	09:21:11.039
3 -	***2:04.950*** **(1)**		***85.53***	***09:23:15.989***
4 -	2:06.958 **(3)**	2.008	84.18	09:25:22.947

P20 88 Adam FOSTER

LAP	LAP TIME	DIFF	MPH	TIME OF DAY
1 -	2:16.804	11.658	78.12	09:19:38.920
2 -	2:09.543	4.397	82.50	09:21:48.463
3 -	2:08.755	3.609	83.01	09:23:57.218
4 -	2:07.120 **(3)**	1.974	84.07	09:26:04.338

DIFF = Difference To Personal Best Lap

5 -	2:05.251 **(2)**	0.105	85.33	09:28:09.589
6 -	***2:05.146*** **(1)**		***85.40***	***09:30:14.735***

P21 40 Martin RONALDSON

LAP	LAP TIME	DIFF	MPH	TIME OF DAY
1 -	2:26.890	21.272	72.76	09:21:35.755
2 -	2:11.963	6.345	80.99	09:23:47.718
3 -	2:09.274 **(3)**	3.656	82.67	09:25:56.992
4 -	2:07.006 **(2)**	1.388	84.15	09:28:03.998
5 -	***2:05.618*** **(1)**		***85.08***	***09:30:09.616***

P22 37 Aldo MORELLO

LAP	LAP TIME	DIFF	MPH	TIME OF DAY
1 -	2:16.859	10.487	78.09	09:18:55.082
2 -	2:09.225	2.853	82.70	09:21:04.307
3 -	***2:06.372*** **(1)**		***84.57***	***09:23:10.679***
4 -	2:06.584 **(2)**	0.212	84.43	09:25:17.263
5 -	2:06.653 **(3)**	0.281	84.38	09:27:23.916
6 -	2:07.202	0.830	84.02	09:29:31.118

P23 2 Scott HILLIARD

LAP	LAP TIME	DIFF	MPH	TIME OF DAY
1 -	2:23.782	16.927	74.33	09:20:07.693
2 -	2:13.461 **(3)**	6.606	80.08	09:22:21.154
3 -	2:08.392 **(2)**	1.537	83.24	09:24:29.546
4 -	***2:06.855*** **(1)**		***84.25***	***09:26:36.401***

P24 79 Rodney HACLIN

LAP	LAP TIME	DIFF	MPH	TIME OF DAY
1 -	2:19.552	11.989	76.58	09:19:27.580
2 -	2:14.293	6.730	79.58	09:21:41.873
3 -	2:14.865	7.302	79.25	09:23:56.738
4 -	2:09.296 **(3)**	1.733	82.66	09:26:06.034
5 -	***2:07.563*** **(1)**		***83.78***	***09:28:13.597***
6 -	2:07.898 **(2)**	0.335	83.56	09:30:21.495

P25 8 Paul DAWSON

LAP	LAP TIME	DIFF	MPH	TIME OF DAY
1 -	2:16.156	8.258	78.49	09:19:41.228
2 -	2:08.967 **(2)**	1.069	82.87	09:21:50.195
3 -	2:09.876	1.978	82.29	09:24:00.071
4 -	2:11.145	3.247	81.49	09:26:11.216
5 -	2:09.709 **(3)**	1.811	82.40	09:28:20.925
6 -	***2:07.898*** **(1)**		***83.56***	***09:30:28.823***

P26 71 Colin CLUNE

LAP	LAP TIME	DIFF	MPH	TIME OF DAY
1 -	2:21.364	13.440	75.60	09:19:53.045
2 -	2:10.561	2.637	81.86	09:22:03.606
3 -	***2:07.924*** **(1)**		***83.55***	***09:24:11.530***
4 -	2:10.252	2.328	82.05	09:26:21.782
5 -	2:09.318 **(3)**	1.394	82.64	09:28:31.100
6 -	2:08.832 **(2)**	0.908	82.96	09:30:39.932

P27 276 Andrew DUNTHORNE

LAP	LAP TIME	DIFF	MPH	TIME OF DAY
1 -	2:14.708	5.980	79.34	09:19:39.347
2 -	2:09.993 **(3)**	1.265	82.22	09:21:49.340

Weather / Track : Cloudy / Dry

Snetterton 300
Circuit Length = 2.9689 miles
Start: 09:16 Flag 09:29 End: 09:31

BMCRC - MRO Championships 2014 - Rnd 8 @ Snetterton 300

Morello Services MRO Powerbikes inc Clubman & Rookie 1000

QUALIFYING - LAP ANALYSIS

DIFF = Difference To Personal Best Lap

3 -	***2:08.728*** **(1)**			***83.02***	***09:23:58.068***
4 -	2:12.972		4.244	80.37	09:26:11.040
5 -	2:11.509		2.781	81.27	09:28:22.549
6 -	2:08.809	**(2)**	0.081	82.97	09:30:31.358

P28 58 Vince BUTLER

LAP	LAP TIME		DIFF	MPH	TIME OF DAY
1 -	2:27.450		18.578	72.48	09:19:12.973
2 -	2:16.132		7.260	78.51	09:21:29.105
3 -	2:10.479		1.607	81.91	09:23:39.584
4 -	2:09.987	**(2)**	1.115	82.22	09:25:49.571
5 -	2:10.303	**(3)**	1.431	82.02	09:27:59.874
6 -	***2:08.872***	**(1)**		***82.93***	***09:30:08.746***

P29 63 Keith HATTON

LAP	LAP TIME		DIFF	MPH	TIME OF DAY
1 -	2:35.643	**(3)**	26.585	68.67	09:19:19.478
2 -	2:11.274	**(2)**	2.216	81.41	09:21:30.752
3 -	***2:09.058***	**(1)**		***82.81***	***09:23:39.810***

P30 31 Jack CROUCHER

LAP	LAP TIME		DIFF	MPH	TIME OF DAY
1 -	2:15.708	**(3)**	6.210	78.75	09:18:52.669
2 -	2:09.833	**(2)**	0.335	82.32	09:21:02.502
3 -	***2:09.498***	**(1)**		***82.53***	***09:23:12.000***

P31 87 Craig BAKER

LAP	LAP TIME		DIFF	MPH	TIME OF DAY
1 -	2:27.631		17.664	72.39	09:19:07.629
2 -	2:15.333		5.366	78.97	09:21:22.962
3 -	2:11.992		2.025	80.97	09:23:34.954
4 -	***2:09.967***	**(1)**		***82.23***	***09:25:44.921***
5 -	2:11.721	**(2)**	1.754	81.14	09:27:56.642
6 -	2:11.956	**(3)**	1.989	80.99	09:30:08.598

P32 85 John DAVIS

LAP	LAP TIME		DIFF	MPH	TIME OF DAY
1 -	2:35.730		24.674	68.63	09:19:20.030
2 -	2:17.486		6.430	77.73	09:21:37.516
3 -	2:14.367		3.311	79.54	09:23:51.883
4 -	2:12.508	**(2)**	1.452	80.65	09:26:04.391
5 -	2:13.313	**(3)**	2.257	80.17	09:28:17.704
6 -	***2:11.056***	**(1)**		***81.55***	***09:30:28.760***

P33 131 Danny McCARTNEY

LAP	LAP TIME		DIFF	MPH	TIME OF DAY
1 -	2:18.113		6.761	77.38	09:19:45.547
2 -	2:12.652	**(3)**	1.300	80.57	09:21:58.199
3 -	2:12.053	**(2)**	0.701	80.93	09:24:10.252
4 -	2:12.929		1.577	80.40	09:26:23.181
5 -	***2:11.352***	**(1)**		***81.36***	***09:28:34.533***
6 -	2:17.241		5.889	77.87	09:30:51.774

P34 39 Antony COPLEY

LAP	LAP TIME		DIFF	MPH	TIME OF DAY
1 -	2:29.245		16.699	71.61	09:19:35.648
2 -	2:18.521		5.975	77.15	09:21:54.169
3 -	***2:12.546***	**(1)**		***80.63***	***09:24:06.715***

DIFF = Difference To Personal Best Lap

4 -	2:15.721		3.175	78.75	09:26:22.436
5 -	2:13.194	**(3)**	0.648	80.24	09:28:35.630
6 -	2:12.934	**(2)**	0.388	80.40	09:30:48.564

P35 140 Daniel SALES

LAP	LAP TIME		DIFF	MPH	TIME OF DAY
1 -	2:35.774		21.663	68.61	09:19:18.633
2 -	2:20.856		6.745	75.87	09:21:39.489
3 -	2:14.217	**(2)**	0.106	79.63	09:23:53.706
4 -	2:14.859		0.748	79.25	09:26:08.565
5 -	2:14.235	**(3)**	0.124	79.62	09:28:22.800
6 -	***2:14.111***	**(1)**		***79.69***	***09:30:36.911***

P36 5 Nick BISHOP

LAP	LAP TIME		DIFF	MPH	TIME OF DAY
1 -	2:33.339		18.850	69.70	09:19:21.443
2 -	2:19.924		5.435	76.38	09:21:41.367
3 -	***2:14.489***	**(1)**		***79.47***	***09:23:55.856***
4 -	2:15.230	**(2)**	0.741	79.03	09:26:11.086
5 -	2:17.290	**(3)**	2.801	77.85	09:28:28.376

P37 44 Kevan BARRETT

LAP	LAP TIME		DIFF	MPH	TIME OF DAY
1 -	2:34.254	**(3)**	18.170	69.28	09:19:19.071
2 -	2:18.040	**(2)**	1.956	77.42	09:21:37.111
3 -	***2:16.084***	**(1)**		***78.54***	***09:23:53.195***

P38 43 Julian ENTICKNAP

LAP	LAP TIME		DIFF	MPH	TIME OF DAY
1 -	2:26.548		10.433	72.93	09:19:22.182
2 -	2:19.563		3.448	76.58	09:21:41.745
3 -	***2:16.115***	**(1)**		***78.52***	***09:23:57.860***
4 -	2:16.809	**(3)**	0.694	78.12	09:26:14.669
5 -	2:16.460	**(2)**	0.345	78.32	09:28:31.129

P39 64 Mitchell BROOKES

LAP	LAP TIME		DIFF	MPH	TIME OF DAY
1 -	2:29.551		13.154	71.46	09:20:56.937
2 -	2:19.557		3.160	76.58	09:23:16.494
3 -	2:18.276	**(3)**	1.879	77.29	09:25:34.770
4 -	2:17.967	**(2)**	1.570	77.46	09:27:52.737
5 -	***2:16.397***	**(1)**		***78.36***	***09:30:09.134***

P40 25 Matt BEALE

LAP	LAP TIME		DIFF	MPH	TIME OF DAY
1 -	2:36.495		18.353	68.29	09:19:18.154
2 -	2:26.175		8.033	73.11	09:21:44.329
3 -	2:20.761	**(3)**	2.619	75.93	09:24:05.090
4 -	***2:18.142***	**(1)**		***77.37***	***09:26:23.232***
5 -	2:18.516	**(2)**	0.374	77.16	09:28:41.748

P41 55 Michael COPLEY

LAP	LAP TIME		DIFF	MPH	TIME OF DAY
1 -	2:28.590		8.541	71.93	09:19:34.130
2 -	2:25.212		5.163	73.60	09:21:59.342
3 -	2:22.694		2.645	74.90	09:24:22.036
4 -	***2:20.049***	**(1)**		***76.31***	***09:26:42.085***
5 -	2:20.296	**(2)**	0.247	76.18	09:29:02.381

Weather / Track : Cloudy / Dry

Snetterton 300
Circuit Length = 2.9689 miles
Start: 09:16 Flag 09:29 End: 09:31

BMCRC - MRO Championships 2014 - Rnd 8 @ Snetterton 300

Morello Services MRO Powerbikes inc Clubman & Rookie 1000

QUALIFYING - LAP ANALYSIS

DIFF = Difference To Personal Best Lap

6 -	2:20.594	**(3)**	0.545	76.02	09:31:22.975

Weather / Track : Cloudy / Dry

Snetterton 300
Circuit Length = 2.9689 miles
Start: 09:16 Flag 09:29 End: 09:31

BMCRC - MRO Championships 2014 - Rnd 8 @ Snetterton 300

Morello Services MRO Powerbikes inc Clubman & Rookie 1000

RACE 2 - GRID

ROW 14	42	46 Simon GATES	2:20.049	41	55 Michael COPLEY	2:18.142	40	25 Matt BEALE
ROW 13	2:16.397	39 64 Mitchell BROOKES	2:16.115	38	43 Julian ENTICKNAP	2:16.084	37	44 Kevan BARRETT
ROW 12	2:14.489	36 5 Nick BISHOP	2:14.111	35	140 Daniel SALES	2:12.546	34	39 Antony COPLEY
ROW 11	2:11.352	33 131 Danny McCARTNEY	2:11.056	32	85 John DAVIS	2:09.967	31	87 Craig BAKER
ROW 10	2:09.498	30 31 Jack CROUCHER	2:09.058	29	63 Keith HATTON	2:08.872	28	58 Vince BUTLER
ROW 9	2:08.728	27 276 Andrew DUNTHORNE	2:07.924	26	71 Colin CLUNE	2:07.898	25	8 Paul DAWSON
ROW 8	2:07.563	24 79 Rodney HACLIN	2:06.855	23	2 Scott HILLIARD	2:06.372	22	37 Aldo MORELLO
ROW 7	2:05.618	21 40 Martin RONALDSON	2:05.146	20	88 Adam FOSTER	2:04.950	19	17 Lukas ZUCHOWSKI
ROW 6	2:01.896	18 38 Daniel LAWLOR	2:01.868	17	92 Mark SYKES	2:01.823	16	110 Steve MURPHY
ROW 5	2:01.601	15 24 Alan SMITH	2:01.443	14	158 Jamie LOVEDAY	2:01.035	13	7 Mike SMITH
ROW 4	2:00.977	12 23 Mark FINCHAM	2:00.913	11	70 Greg GILFILLAN	2:00.729	10	47 Daryl DANCE
ROW 3	2:00.405	9 14 Bryan PARISH	1:59.363	8	76 Jason BYARD	1:59.148	7	121 Roger MARSH
ROW 2	1:58.692	6 3 Colin PARKER	1:58.635	5	30 Michael HONEY	1:57.226	4	99 Barry CHAPMAN
ROW 1	1:56.662	3 155 Steve SMITH	1:56.658	2	29 Mark LISTER	1:55.764	1	1 Peter BAKER

Pole

Snetterton 300
Circuit Length = 2.9689 miles

These results are provisional until the conclusion of any judicial and technical matters.

Clerk Of Course :		Timekeeper :

Results can be found at www.tsl-timing.com

Printed - 09:33 Saturday, 06 September 2014

TSL SPORTS TIMING
TIMING SOLUTIONS LTD

BMCRC - MRO Championships 2014 - Rnd 8 @ Snetterton 300

Morello Services MRO Powerbikes inc Clubman & Rookie 1000

RACE 2 - CLASSIFICATION

POS	NO	CL	PIC	NAME	ENTRY	LAPS	TIME	GAP	DIFF	MPH	BEST	ON
1	**1**		1	Peter BAKER	Kawasaki -	**5**	9:46.164			91.16	**1:55.955**	3
2	**121**	C	1	Roger MARSH	Kawasaki - RM Cycles	**5**	9:53.608	**7.444**	7.444	90.02	**1:57.345**	3
3	**30**	C	2	Michael HONEY	Suzuki - Digital Barriers	**5**	9:54.340	**8.176**	0.732	89.91	**1:57.563**	2
4	**155**		2	Steve SMITH	BMW - Walkers	**5**	9:58.732	**12.568**	4.392	89.25	**1:57.643**	2
5	**3**		3	Colin PARKER	Kawasaki - Global Robots	**5**	9:58.990	**12.826**	0.258	89.21	**1:58.405**	5
6	**76**		4	Jason BYARD	Suzuki - May Constuction	**5**	9:59.066	**12.902**	0.076	89.20	**1:57.838**	5
7	**47**		5	Daryl DANCE	BMW - Two Brothers Scaffolding	**5**	9:59.570	**13.406**	0.504	89.13	**1:57.680**	5
8	**7**		6	Mike SMITH	Honda -	**5**	10:00.877	**14.713**	1.307	88.93	**1:58.007**	4
9	**70**		7	Greg GILFILLAN	Suzuki -	**5**	10:02.648	**16.484**	1.771	88.67	**1:58.535**	5
10	**110**		8	Steve MURPHY	Kawasaki -	**5**	10:03.209	**17.045**	0.561	88.59	**1:58.585**	4
11	**29**		9	Mark LISTER	Kawasaki - Team LCS	**5**	10:05.019	**18.855**	1.810	88.32	**1:57.139**	5
12	**23**	C	3	Mark FINCHAM	BMW - Eurotech/Bikesure	**5**	10:09.500	**23.336**	4.481	87.67	**1:59.037**	3
13	**14**	C	4	Bryan PARISH	Kawasaki - Allcool/Genstar	**5**	10:11.871	**25.707**	2.371	87.33	**2:00.578**	3
14	**2**	R	1	Scott HILLIARD	Honda -	**5**	10:20.490	**34.326**	8.619	86.12	**2:00.444**	5
15	**88**	C	5	Adam FOSTER	Honda -	**5**	10:27.092	**40.928**	6.602	85.21	**2:03.119**	5
16	**92**	R	2	Mark SYKES	Suzuki - Sykes Roofing/Tech 3	**5**	10:27.782	**41.618**	0.690	85.12	**2:03.045**	2
17	**37**	R	3	Aldo MORELLO	BMW - Morello Motorcycles	**5**	10:28.440	**42.276**	0.658	85.03	**2:02.919**	2
18	**24**	C	6	Alan SMITH	Kawasaki -	**5**	10:28.615	**42.451**	0.175	85.01	**2:00.882**	5
19	**38**		10	Daniel LAWLOR	Suzuki - May Constuction	**5**	10:29.462	**43.298**	0.847	84.89	**2:03.272**	2
20	**8**		11	Paul DAWSON	Kawasaki -	**5**	10:31.791	**45.627**	2.329	84.58	**2:02.383**	5
21	**40**	R	4	Martin RONALDSON	Kawasaki -	**5**	10:33.170	**47.006**	1.379	84.40	**2:04.288**	5
22	**46**	C	7	Simon GATES	Yamaha - Team FATI Yamaha	**5**	10:36.197	**50.033**	3.027	83.99	**2:03.819**	5
23	**79**	R	5	Rodney HACLIN	Suzuki -	**5**	10:39.686	**53.522**	3.489	83.54	**2:05.702**	2
24	**58**	C	8	Vince BUTLER	Yamaha - 3VK	**5**	10:39.803	**53.639**	0.117	83.52	**2:05.661**	2
25	**63**	R	6	Keith HATTON	BMW -	**5**	10:41.622	**55.458**	1.819	83.28	**2:05.222**	4
26	**71**	C	9	Colin CLUNE	Yamaha -	**5**	10:41.818	**55.654**	0.196	83.26	**2:04.595**	5
27	**87**	R	7	Craig BAKER	Yamaha -	**5**	10:45.742	**59.578**	3.924	82.75	**2:05.327**	5
28	**276**	R	8	Andrew DUNTHORNE	Yamaha - Carpentry Direct	**5**	10:53.561	**1:07.397**	7.819	81.76	**2:07.629**	4
29	**85**	R	9	John DAVIS	Yamaha -	**5**	10:57.464	**1:11.300**	3.903	81.28	**2:09.643**	2
30	**131**	R	10	Danny McCARTNEY	Suzuki -	**5**	10:58.848	**1:12.684**	1.384	81.11	**2:09.126**	5
31	**39**	R	11	Antony COPLEY	Kawasaki -	**5**	11:06.344	**1:20.180**	7.496	80.19	**2:09.917**	2
32	**140**	R	12	Daniel SALES	Yamaha -	**5**	11:17.970	**1:31.806**	11.626	78.82	**2:11.526**	3
33	**43**	C	10	Julian ENTICKNAP	Suzuki -	**5**	11:19.153	**1:32.989**	1.183	78.68	**2:12.375**	3
34	**25**	R	13	Matt BEALE	Yamaha -	**5**	11:24.995	**1:38.831**	5.842	78.01	**2:13.187**	4
35	**5**	C	11	Nick BISHOP	Suzuki -	**5**	11:25.997	**1:39.833**	1.002	77.90	**2:10.963**	5
36	**55**	R	14	Michael COPLEY	Yamaha -	**5**	11:27.575	**1:41.411**	1.578	77.72	**2:12.993**	4

NOT CLASSIFIED

DNF	**44**	R		Kevan BARRETT	Yamaha - LKJ Contracts	**4**	9:16.841	**1 Lap**	1 Lap	76.77	**2:16.435**	2
DNF	**31**	R		Jack CROUCHER	Kawasaki -	**1**	2:23.427	**4 Laps**	3 Laps	74.51	**2:23.427**	1

FASTEST LAP

	1		Peter BAKER	Kawasaki -	**3**	1:55.955	92.17 mph	148.34 kph
	121	C	Roger MARSH	Kawasaki - RM Cycles	**3**	1:57.345	91.08 mph	146.58 kph
	2	R	Scott HILLIARD	Honda -	**5**	2:00.444	88.73 mph	142.81 kph

Snetterton 300
Circuit Length = 2.9689 miles
Start: 13:06 Flag 13:16 End: 13:18

Weather / Track : Cloudy / Dry

These results are provisional until the conclusion of any judicial and technical matters.

Clerk Of Course :		Timekeeper :

Results can be found at www.tsl-timing.com

Printed - 13:18 Saturday, 06 September 2014

BMCRC - MRO Championships 2014 - Rnd 8 @ Snetterton 300

Morello Services MRO Powerbikes inc Clubman & Rookie 1000

RACE 2 - LAP CHART

LAP 1 @ 13:08:28.672

NO	BEHIND	LAP TIME
1		2:01.316
30	1.540	2:02.856
121	2.267	2:03.583
3	2.986	2:04.302
76	3.416	2:04.732
47	3.977	2:05.293
155	5.126	2:06.442
70	5.255	2:06.571
7	5.928	2:07.244
110	6.058	2:07.374
14	7.138	2:08.454
23	7.428	2:08.744
37	8.312	2:09.628
92	8.999	2:10.315
2	9.728	2:11.044
38	10.717	2:12.033
88	11.249	2:12.565
40	12.402	2:13.718
58	12.851	2:14.167
29	13.025	2:14.341
79	14.495	2:15.811
87	16.178	2:17.494
8	16.367	2:17.683
46	16.390	2:17.706
85	17.105	2:18.421
63	17.174	2:18.490
71	17.514	2:18.830
24	17.628	2:18.944
276	17.941	2:19.257
131	19.337	2:20.653
39	20.142	2:21.458
31	22.111	2:23.427
44	24.792	2:26.108
43	25.318	2:26.634
140	25.571	2:26.887
55	27.033	2:28.349
25	27.086	2:28.402
5	27.752	2:29.068

LAP 2 @ 13:10:24.668

NO	BEHIND	LAP TIME
1		1:55.996
30	3.107	1:57.563
121	3.622	1:57.351
3	5.426	1:58.436
76	6.180	1:58.760
155	6.773	1:57.643
47	7.322	1:59.341
70	8.755	1:59.496
7	8.859	1:58.927
110	9.250	1:59.188
23	11.862	2:00.430
14	12.315	2:01.173
37	15.235	2:02.919
29	15.740	1:58.711
2	15.815	2:02.083
92	16.048	2:03.045
38	17.993	2:03.272
88	19.141	2:03.888
40	20.935	2:04.529
58	22.516	2:05.661
79	24.201	2:05.702
8	24.302	2:03.931
46	24.681	2:04.287
24	26.072	2:04.440
63	27.722	2:06.544
71	29.379	2:07.861
87	29.427	2:09.245
85	30.752	2:09.643
276	31.486	2:09.541
131	32.859	2:09.518
39	34.063	2:09.917
43	43.627	2:14.305
44	45.231	2:16.435
140	45.604	2:16.029
25	47.784	2:16.694
55	47.829	2:16.792
5	48.264	2:16.508

LAP 3 @ 13:12:20.623

NO	BEHIND	LAP TIME
1		1:55.955
121	5.012	1:57.345
30	5.071	1:57.919
3	8.318	1:58.847
76	9.333	1:59.108
155	9.508	1:58.690
47	10.538	1:59.171
7	11.417	1:58.513
70	12.019	1:59.219
110	12.767	1:59.472
23	14.944	1:59.037
14	16.938	2:00.578
29	17.190	1:57.405
37	25.247	2:05.967
2	25.494	2:05.634
92	25.746	2:05.653
88	26.357	2:03.171
38	26.423	2:04.385
40	30.733	2:05.753
8	32.306	2:03.959
58	32.514	2:05.953
24	33.262	2:03.145
79	34.117	2:05.871
46	34.295	2:05.569
63	37.728	2:05.961
71	38.090	2:04.666
87	40.038	2:06.566
276	43.971	2:08.440
85	44.628	2:09.831
131	46.628	2:09.724
39	50.313	2:12.205
43	1:00.047	2:12.375
140	1:01.175	2:11.526
25	1:05.162	2:13.333
44	1:06.277	2:17.001
55	1:08.287	2:16.413
5	1:08.410	2:16.101

LAP 4 @ 13:14:16.726

NO	BEHIND	LAP TIME
1		1:56.103
121	6.481	1:57.572
30	7.122	1:58.154
3	11.215	1:59.000
155	11.464	1:58.059
76	11.858	1:58.628
47	12.520	1:58.085
7	13.321	1:58.007
70	14.743	1:58.827
110	15.249	1:58.585
29	18.510	1:57.423
23	18.611	1:59.770
14	21.514	2:00.679
2	30.676	2:01.285
37	34.282	2:05.138
88	34.603	2:04.349
92	34.673	2:05.030
38	35.265	2:04.945
24	38.363	2:01.204
40	39.512	2:04.882
8	40.038	2:03.835
58	42.988	2:06.577
46	43.008	2:04.816
79	43.967	2:05.953
63	46.847	2:05.222
71	47.853	2:05.866
87	51.045	2:07.110
276	55.497	2:07.629
85	58.180	2:09.655
131	1:00.352	2:09.827
39	1:07.011	2:12.801
43	1:16.466	2:12.522
140	1:16.667	2:11.595
25	1:22.246	2:13.187
55	1:25.177	2:12.993
5	1:25.664	2:13.357
44	1:27.471	2:17.297

LAP 5 @ 13:16:13.520

NO	BEHIND	LAP TIME
1		1:56.794
121	7.444	1:57.757
30	8.176	1:57.848
155	12.568	1:57.898
3	12.826	1:58.405
76	12.902	1:57.838
47	13.406	1:57.680
7	14.713	1:58.186
70	16.484	1:58.535
110	17.045	1:58.590
29	18.855	1:57.139
23	23.336	2:01.519
14	25.707	2:00.987
2	34.326	2:00.444
88	40.928	2:03.119
92	41.618	2:03.739
37	42.276	2:04.788
24	42.451	2:00.882
38	43.298	2:04.827
8	45.627	2:02.383
40	47.006	2:04.288
46	50.033	2:03.819
79	53.522	2:06.349
58	53.639	2:07.445
63	55.458	2:05.405
71	55.654	2:04.595
87	59.578	2:05.327
276	1:07.397	2:08.694
85	1:11.300	2:09.914
131	1:12.684	2:09.126
39	1:20.180	2:09.963
140	1:31.806	2:11.933
43	1:32.989	2:13.317
25	1:38.831	2:13.379
5	1:39.833	2:10.963
55	1:41.411	2:13.028

Weather / Track : Cloudy / Dry

Snetterton 300
Circuit Length = 2.9689 miles
Start: 13:06 Flag 13:16 End: 13:18

Results can be found at www.tsl-timing.com

Printed - 13:20 Saturday, 06 September 2014

BMCRC - MRO Championships 2014 - Rnd 8 @ Snetterton 300

Morello Services MRO Powerbikes inc Clubman & Rookie 1000

RACE 2 - LAP ANALYSIS

DIFF = Difference To Personal Best Lap

P1 1 Peter BAKER

LAP	LAP TIME		DIFF	MPH	TIME OF DAY
1 -	2:01.316		5.361	88.10	13:08:28.672
2 -	1:55.996	(2)	0.041	92.14	13:10:24.668
3 -	***1:55.955***	**(1)**		***92.17***	***13:12:20.623***
4 -	1:56.103	(3)	0.148	92.05	13:14:16.726
5 -	1:56.794		0.839	91.51	13:16:13.520

P2 121 Roger MARSH

LAP	LAP TIME		DIFF	MPH	TIME OF DAY
1 -	2:03.583		6.238	86.48	13:08:30.939
2 -	1:57.351	(2)	0.006	91.07	13:10:28.290
3 -	***1:57.345***	**(1)**		***91.08***	***13:12:25.635***
4 -	1:57.572	(3)	0.227	90.90	13:14:23.207
5 -	1:57.757		0.412	90.76	13:16:20.964

P3 30 Michael HONEY

LAP	LAP TIME		DIFF	MPH	TIME OF DAY
1 -	2:02.856		5.293	86.99	13:08:30.212
2 -	***1:57.563***	**(1)**		***90.91***	***13:10:27.775***
3 -	1:57.919	(3)	0.356	90.63	13:12:25.694
4 -	1:58.154		0.591	90.45	13:14:23.848
5 -	1:57.848	(2)	0.285	90.69	13:16:21.696

P4 155 Steve SMITH

LAP	LAP TIME		DIFF	MPH	TIME OF DAY
1 -	2:06.442		8.799	84.52	13:08:33.798
2 -	***1:57.643***	**(1)**		***90.85***	***13:10:31.441***
3 -	1:58.690		1.047	90.05	13:12:30.131
4 -	1:58.059	(3)	0.416	90.53	13:14:28.190
5 -	1:57.898	(2)	0.255	90.65	13:16:26.088

P5 3 Colin PARKER

LAP	LAP TIME		DIFF	MPH	TIME OF DAY
1 -	2:04.302		5.897	85.98	13:08:31.658
2 -	1:58.436	(2)	0.031	90.24	13:10:30.094
3 -	1:58.847	(3)	0.442	89.93	13:12:28.941
4 -	1:59.000		0.595	89.81	13:14:27.941
5 -	***1:58.405***	**(1)**		***90.26***	***13:16:26.346***

P6 76 Jason BYARD

LAP	LAP TIME		DIFF	MPH	TIME OF DAY
1 -	2:04.732		6.894	85.68	13:08:32.088
2 -	1:58.760	(3)	0.922	89.99	13:10:30.848
3 -	1:59.108		1.270	89.73	13:12:29.956
4 -	1:58.628	(2)	0.790	90.09	13:14:28.584
5 -	***1:57.838***	**(1)**		***90.70***	***13:16:26.422***

P7 47 Daryl DANCE

LAP	LAP TIME		DIFF	MPH	TIME OF DAY
1 -	2:05.293		7.613	85.30	13:08:32.649
2 -	1:59.341		1.661	89.55	13:10:31.990
3 -	1:59.171	(3)	1.491	89.68	13:12:31.161
4 -	1:58.085	(2)	0.405	90.51	13:14:29.246
5 -	***1:57.680***	**(1)**		***90.82***	***13:16:26.926***

DIFF = Difference To Personal Best Lap

P8 7 Mike SMITH

LAP	LAP TIME		DIFF	MPH	TIME OF DAY
1 -	2:07.244		9.237	83.99	13:08:34.600
2 -	1:58.927		0.920	89.87	13:10:33.527
3 -	1:58.513	(3)	0.506	90.18	13:12:32.040
4 -	***1:58.007***	**(1)**		***90.57***	***13:14:30.047***
5 -	1:58.186	(2)	0.179	90.43	13:16:28.233

P9 70 Greg GILFILLAN

LAP	LAP TIME		DIFF	MPH	TIME OF DAY
1 -	2:06.571		8.036	84.44	13:08:33.927
2 -	1:59.496		0.961	89.44	13:10:33.423
3 -	1:59.219	(3)	0.684	89.65	13:12:32.642
4 -	1:58.827	(2)	0.292	89.94	13:14:31.469
5 -	***1:58.535***	**(1)**		***90.16***	***13:16:30.004***

P10 110 Steve MURPHY

LAP	LAP TIME		DIFF	MPH	TIME OF DAY
1 -	2:07.374		8.789	83.91	13:08:34.730
2 -	1:59.188	(3)	0.603	89.67	13:10:33.918
3 -	1:59.472		0.887	89.46	13:12:33.390
4 -	***1:58.585***	**(1)**		***90.13***	***13:14:31.975***
5 -	1:58.590	(2)	0.005	90.12	13:16:30.565

P11 29 Mark LISTER

LAP	LAP TIME		DIFF	MPH	TIME OF DAY
1 -	2:14.341		17.202	79.55	13:08:41.697
2 -	1:58.711		1.572	90.03	13:10:40.408
3 -	1:57.405	(2)	0.266	91.03	13:12:37.813
4 -	1:57.423	(3)	0.284	91.02	13:14:35.236
5 -	***1:57.139***	**(1)**		***91.24***	***13:16:32.375***

P12 23 Mark FINCHAM

LAP	LAP TIME		DIFF	MPH	TIME OF DAY
1 -	2:08.744		9.707	83.01	13:08:36.100
2 -	2:00.430	(3)	1.393	88.74	13:10:36.530
3 -	***1:59.037***	**(1)**		***89.78***	***13:12:35.567***
4 -	1:59.770	(2)	0.733	89.23	13:14:35.337
5 -	2:01.519		2.482	87.95	13:16:36.856

P13 14 Bryan PARISH

LAP	LAP TIME		DIFF	MPH	TIME OF DAY
1 -	2:08.454		7.876	83.20	13:08:35.810
2 -	2:01.173		0.595	88.20	13:10:36.983
3 -	***2:00.578***	**(1)**		***88.64***	***13:12:37.561***
4 -	2:00.679	(2)	0.101	88.56	13:14:38.240
5 -	2:00.987	(3)	0.409	88.34	13:16:39.227

P14 2 Scott HILLIARD

LAP	LAP TIME		DIFF	MPH	TIME OF DAY
1 -	2:11.044		10.600	81.56	13:08:38.400
2 -	2:02.083	(3)	1.639	87.54	13:10:40.483
3 -	2:05.634		5.190	85.07	13:12:46.117
4 -	2:01.285	(2)	0.841	88.12	13:14:47.402
5 -	***2:00.444***	**(1)**		***88.73***	***13:16:47.846***

Weather / Track : Cloudy / Dry

Snetterton 300
Circuit Length = 2.9689 miles
Start: 13:06 Flag 13:16 End: 13:18

BMCRC - MRO Championships 2014 - Rnd 8 @ Snetterton 300

Morello Services MRO Powerbikes inc Clubman & Rookie 1000

RACE 2 - LAP ANALYSIS

DIFF = Difference To Personal Best Lap

P15 88 Adam FOSTER

LAP	LAP TIME		DIFF	MPH	TIME OF DAY
1 -	2:12.565		9.446	80.62	13:08:39.921
2 -	2:03.888	(3)	0.769	86.27	13:10:43.809
3 -	2:03.171	(2)	0.052	86.77	13:12:46.980
4 -	2:04.349		1.230	85.95	13:14:51.329
5 -	***2:03.119***	**(1)**		***86.81***	***13:16:54.448***

P16 92 Mark SYKES

LAP	LAP TIME		DIFF	MPH	TIME OF DAY
1 -	2:10.315		7.270	82.01	13:08:37.671
2 -	***2:03.045***	**(1)**		***86.86***	***13:10:40.716***
3 -	2:05.653		2.608	85.06	13:12:46.369
4 -	2:05.030	(3)	1.985	85.48	13:14:51.399
5 -	2:03.739	(2)	0.694	86.37	13:16:55.138

P17 37 Aldo MORELLO

LAP	LAP TIME		DIFF	MPH	TIME OF DAY
1 -	2:09.628		6.709	82.45	13:08:36.984
2 -	***2:02.919***	**(1)**		***86.95***	***13:10:39.903***
3 -	2:05.967		3.048	84.84	13:12:45.870
4 -	2:05.138	(3)	2.219	85.41	13:14:51.008
5 -	2:04.788	(2)	1.869	85.64	13:16:55.796

P18 24 Alan SMITH

LAP	LAP TIME		DIFF	MPH	TIME OF DAY
1 -	2:18.944		18.062	76.92	13:08:46.300
2 -	2:04.440		3.558	85.88	13:10:50.740
3 -	2:03.145	(3)	2.263	86.79	13:12:53.885
4 -	2:01.204	(2)	0.322	88.18	13:14:55.089
5 -	***2:00.882***	**(1)**		***88.41***	***13:16:55.971***

P19 38 Daniel LAWLOR

LAP	LAP TIME		DIFF	MPH	TIME OF DAY
1 -	2:12.033		8.761	80.94	13:08:39.389
2 -	***2:03.272***	**(1)**		***86.70***	***13:10:42.661***
3 -	2:04.385	(2)	1.113	85.92	13:12:47.046
4 -	2:04.945		1.673	85.54	13:14:51.991
5 -	2:04.827	(3)	1.555	85.62	13:16:56.818

P20 8 Paul DAWSON

LAP	LAP TIME		DIFF	MPH	TIME OF DAY
1 -	2:17.683		15.300	77.62	13:08:45.039
2 -	2:03.931	(3)	1.548	86.24	13:10:48.970
3 -	2:03.959		1.576	86.22	13:12:52.929
4 -	2:03.835	(2)	1.452	86.30	13:14:56.764
5 -	***2:02.383***	**(1)**		***87.33***	***13:16:59.147***

P21 40 Martin RONALDSON

LAP	LAP TIME		DIFF	MPH	TIME OF DAY
1 -	2:13.718		9.430	79.92	13:08:41.074
2 -	2:04.529	(2)	0.241	85.82	13:10:45.603
3 -	2:05.753		1.465	84.99	13:12:51.356
4 -	2:04.882	(3)	0.594	85.58	13:14:56.238
5 -	***2:04.288***	**(1)**		***85.99***	***13:17:00.526***

DIFF = Difference To Personal Best Lap

P22 46 Simon GATES

LAP	LAP TIME		DIFF	MPH	TIME OF DAY
1 -	2:17.706		13.887	77.61	13:08:45.062
2 -	2:04.287	(2)	0.468	85.99	13:10:49.349
3 -	2:05.569		1.750	85.11	13:12:54.918
4 -	2:04.816	(3)	0.997	85.63	13:14:59.734
5 -	***2:03.819***	**(1)**		***86.32***	***13:17:03.553***

P23 79 Rodney HACLIN

LAP	LAP TIME		DIFF	MPH	TIME OF DAY
1 -	2:15.811		10.109	78.69	13:08:43.167
2 -	***2:05.702***	**(1)**		***85.02***	***13:10:48.869***
3 -	2:05.871	(2)	0.169	84.91	13:12:54.740
4 -	2:05.953	(3)	0.251	84.85	13:15:00.693
5 -	2:06.349		0.647	84.59	13:17:07.042

P24 58 Vince BUTLER

LAP	LAP TIME		DIFF	MPH	TIME OF DAY
1 -	2:14.167		8.506	79.66	13:08:41.523
2 -	***2:05.661***	**(1)**		***85.05***	***13:10:47.184***
3 -	2:05.953	(2)	0.292	84.85	13:12:53.137
4 -	2:06.577	(3)	0.916	84.43	13:14:59.714
5 -	2:07.445		1.784	83.86	13:17:07.159

P25 63 Keith HATTON

LAP	LAP TIME		DIFF	MPH	TIME OF DAY
1 -	2:18.490		13.268	77.17	13:08:45.846
2 -	2:06.544		1.322	84.46	13:10:52.390
3 -	2:05.961	(3)	0.739	84.85	13:12:58.351
4 -	***2:05.222***	**(1)**		***85.35***	***13:15:03.573***
5 -	2:05.405	(2)	0.183	85.22	13:17:08.978

P26 71 Colin CLUNE

LAP	LAP TIME		DIFF	MPH	TIME OF DAY
1 -	2:18.830		14.235	76.98	13:08:46.186
2 -	2:07.861		3.266	83.59	13:10:54.047
3 -	2:04.666	(2)	0.071	85.73	13:12:58.713
4 -	2:05.866	(3)	1.271	84.91	13:15:04.579
5 -	***2:04.595***	**(1)**		***85.78***	***13:17:09.174***

P27 87 Craig BAKER

LAP	LAP TIME		DIFF	MPH	TIME OF DAY
1 -	2:17.494		12.167	77.73	13:08:44.850
2 -	2:09.245		3.918	82.69	13:10:54.095
3 -	2:06.566	(2)	1.239	84.44	13:13:00.661
4 -	2:07.110	(3)	1.783	84.08	13:15:07.771
5 -	***2:05.327***	**(1)**		***85.28***	***13:17:13.098***

P28 276 Andrew DUNTHORNE

LAP	LAP TIME		DIFF	MPH	TIME OF DAY
1 -	2:19.257		11.628	76.75	13:08:46.613
2 -	2:09.541		1.912	82.50	13:10:56.154
3 -	2:08.440	(2)	0.811	83.21	13:13:04.594
4 -	***2:07.629***	**(1)**		***83.74***	***13:15:12.223***
5 -	2:08.694	(3)	1.065	83.05	13:17:20.917

Weather / Track : Cloudy / Dry

Snetterton 300
Circuit Length = 2.9689 miles
Start: 13:06 Flag 13:16 End: 13:18

BMCRC - MRO Championships 2014 - Rnd 8 @ Snetterton 300

Morello Services MRO Powerbikes inc Clubman & Rookie 1000

RACE 2 - LAP ANALYSIS

DIFF = Difference To Personal Best Lap

P29 85 John DAVIS

LAP	LAP TIME		DIFF	MPH	TIME OF DAY
1 -	2:18.421		8.778	77.21	13:08:45.777
2 -	***2:09.643***	**(1)**		***82.44***	***13:10:55.420***
3 -	2:09.831	**(3)**	0.188	82.32	13:13:05.251
4 -	2:09.655	**(2)**	0.012	82.43	13:15:14.906
5 -	2:09.914		0.271	82.27	13:17:24.820

P30 131 Danny McCARTNEY

LAP	LAP TIME		DIFF	MPH	TIME OF DAY
1 -	2:20.653		11.527	75.98	13:08:48.009
2 -	2:09.518	**(2)**	0.392	82.52	13:10:57.527
3 -	2:09.724	**(3)**	0.598	82.39	13:13:07.251
4 -	2:09.827		0.701	82.32	13:15:17.078
5 -	***2:09.126***	**(1)**		***82.77***	***13:17:26.204***

P31 39 Antony COPLEY

LAP	LAP TIME		DIFF	MPH	TIME OF DAY
1 -	2:21.458		11.541	75.55	13:08:48.814
2 -	***2:09.917***	**(1)**		***82.26***	***13:10:58.731***
3 -	2:12.205	**(3)**	2.288	80.84	13:13:10.936
4 -	2:12.801		2.884	80.48	13:15:23.737
5 -	2:09.963	**(2)**	0.046	82.23	13:17:33.700

P32 140 Daniel SALES

LAP	LAP TIME		DIFF	MPH	TIME OF DAY
1 -	2:26.887		15.361	72.76	13:08:54.243
2 -	2:16.029		4.503	78.57	13:11:10.272
3 -	***2:11.526***	**(1)**		***81.26***	***13:13:21.798***
4 -	2:11.595	**(2)**	0.069	81.21	13:15:33.393
5 -	2:11.933	**(3)**	0.407	81.01	13:17:45.326

P33 43 Julian ENTICKNAP

LAP	LAP TIME		DIFF	MPH	TIME OF DAY
1 -	2:26.634		14.259	72.88	13:08:53.990
2 -	2:14.305		1.930	79.58	13:11:08.295
3 -	***2:12.375***	**(1)**		***80.74***	***13:13:20.670***
4 -	2:12.522	**(2)**	0.147	80.65	13:15:33.192
5 -	2:13.317	**(3)**	0.942	80.17	13:17:46.509

P34 25 Matt BEALE

LAP	LAP TIME		DIFF	MPH	TIME OF DAY
1 -	2:28.402		15.215	72.02	13:08:55.758
2 -	2:16.694		3.507	78.18	13:11:12.452
3 -	2:13.333	**(2)**	0.146	80.16	13:13:25.785
4 -	***2:13.187***	**(1)**		***80.24***	***13:15:38.972***
5 -	2:13.379	**(3)**	0.192	80.13	13:17:52.351

P35 5 Nick BISHOP

LAP	LAP TIME		DIFF	MPH	TIME OF DAY
1 -	2:29.068		18.105	71.69	13:08:56.424
2 -	2:16.508		5.545	78.29	13:11:12.932
3 -	2:16.101	**(3)**	5.138	78.53	13:13:29.033
4 -	2:13.357	**(2)**	2.394	80.14	13:15:42.390
5 -	***2:10.963***	**(1)**		***81.61***	***13:17:53.353***

DIFF = Difference To Personal Best Lap

P36 55 Michael COPLEY

LAP	LAP TIME		DIFF	MPH	TIME OF DAY
1 -	2:28.349		15.356	72.04	13:08:55.705
2 -	2:16.792		3.799	78.13	13:11:12.497
3 -	2:16.413	**(3)**	3.420	78.35	13:13:28.910
4 -	***2:12.993***	**(1)**		***80.36***	***13:15:41.903***
5 -	2:13.028	**(2)**	0.035	80.34	13:17:54.931

P37 44 Kevan BARRETT

LAP	LAP TIME		DIFF	MPH	TIME OF DAY
1 -	2:26.108		9.673	73.15	13:08:53.464
2 -	***2:16.435***	**(1)**		***78.33***	***13:11:09.899***
3 -	2:17.001	**(2)**	0.566	78.01	13:13:26.900
4 -	2:17.297	**(3)**	0.862	77.84	13:15:44.197

P38 31 Jack CROUCHER

LAP	LAP TIME		DIFF	MPH	TIME OF DAY
1 -	***2:23.427***	**(1)**		***74.51***	***13:08:50.783***

Weather / Track : Cloudy / Dry

Snetterton 300
Circuit Length = 2.9689 miles
Start: 13:06 Flag 13:16 End: 13:18

BMCRC - MRO Championships 2014 - Rnd 8 @ Snetterton 300

Morello Services MRO Powerbikes inc Clubman & Rookie 1000

RACE 10 - GRID



Snetterton 300
Circuit Length = 2.9689 miles

These results are provisional until the conclusion of any judicial and technical matters.

Clerk Of Course :		Timekeeper :

Results can be found at www.tsl-timing.com

Printed - 13:21 Saturday, 06 September 2014

BMCRC - MRO Championships 2014 - Rnd 8 @ Snetterton 300

Morello Services MRO Powerbikes inc Clubman & Rookie 1000

RACE 10 - CLASSIFICATION

POS	NO	CL	PIC	NAME	ENTRY	LAPS	TIME	GAP	DIFF	MPH	BEST	ON
1	**1**		1	Peter BAKER	Kawasaki -	**5**	9:42.145			91.79	**1:54.832**	3
2	**155**		2	Steve SMITH	BMW - Walkers	**5**	9:43.386	**1.241**	1.241	91.60	**1:55.007**	4
3	**29**		3	Mark LISTER	Kawasaki - Team LCS	**5**	9:44.943	**2.798**	1.557	91.35	**1:55.093**	3
4	**121**	C	1	Roger MARSH	Kawasaki - RM Cycles	**5**	9:51.496	**9.351**	6.553	90.34	**1:56.749**	3
5	**76**		4	Jason BYARD	Suzuki - May Constuction	**5**	9:56.591	**14.446**	5.095	89.57	**1:57.704**	2
6	**30**	C	2	Michael HONEY	Suzuki - Digital Barriers	**5**	10:01.895	**19.750**	5.304	88.78	**1:58.370**	3
7	**70**		5	Greg GILFILLAN	Suzuki -	**5**	10:03.760	**21.615**	1.865	88.51	**1:59.336**	5
8	**47**		6	Daryl DANCE	BMW - Two Brothers Scaffolding	**5**	10:03.966	**21.821**	0.206	88.48	**1:58.654**	5
9	**7**		7	Mike SMITH	Honda -	**5**	10:04.301	**22.156**	0.335	88.43	**1:58.744**	3
10	**3**		8	Colin PARKER	Kawasaki - Global Robots	**5**	10:04.421	**22.276**	0.120	88.41	**1:58.962**	5
11	**110**		9	Steve MURPHY	Kawasaki -	**5**	10:12.880	**30.735**	8.459	87.19	**2:00.442**	3
12	**14**	C	3	Bryan PARISH	Kawasaki - Allcool/Genstar	**5**	10:13.237	**31.092**	0.357	87.14	**2:00.820**	2
13	**24**	C	4	Alan SMITH	Kawasaki -	**5**	10:18.668	**36.523**	5.431	86.37	**2:01.539**	2
14	**2**	R	1	Scott HILLIARD	Honda -	**5**	10:19.118	**36.973**	0.450	86.31	**2:02.558**	5
15	**8**		10	Paul DAWSON	Kawasaki -	**5**	10:19.528	**37.383**	0.410	86.25	**2:01.137**	5
16	**23**	C	5	Mark FINCHAM	BMW - Eurotech/Bikesure	**5**	10:19.682	**37.537**	0.154	86.23	**2:00.424**	3
17	**37**	R	2	Aldo MORELLO	BMW - Morello Motorcycles	**5**	10:27.190	**45.045**	7.508	85.20	**2:02.458**	5
18	**38**		11	Daniel LAWLOR	Suzuki - May Constuction	**5**	10:27.330	**45.185**	0.140	85.18	**2:02.819**	5
19	**46**	C	6	Simon GATES	Yamaha - Team FATI Yamaha	**5**	10:36.131	**53.986**	8.801	84.00	**2:04.007**	4
20	**88**	C	7	Adam FOSTER	Honda -	**5**	10:39.127	**56.982**	2.996	83.61	**2:03.462**	4
21	**92**	R	3	Mark SYKES	Suzuki - Sykes Roofing/Tech 3	**5**	10:39.701	**57.556**	0.574	83.53	**2:05.542**	4
22	**58**	C	8	Vince BUTLER	Yamaha - 3VK	**5**	10:40.204	**58.059**	0.503	83.47	**2:06.132**	4
23	**71**	C	9	Colin CLUNE	Yamaha -	**5**	10:40.804	**58.659**	0.600	83.39	**2:05.742**	2
24	**40**	R	4	Martin RONALDSON	Kawasaki -	**5**	10:41.414	**59.269**	0.610	83.31	**2:05.442**	4
25	**87**	R	5	Craig BAKER	Yamaha -	**5**	10:42.203	**1:00.058**	0.789	83.21	**2:04.377**	5
26	**79**	R	6	Rodney HACLIN	Suzuki -	**5**	10:49.554	**1:07.409**	7.351	82.27	**2:07.439**	3
27	**276**	R	7	Andrew DUNTHORNE	Yamaha - Carpentry Direct	**5**	10:49.674	**1:07.529**	0.120	82.25	**2:05.834**	4
28	**131**	R	8	Danny McCARTNEY	Suzuki -	**5**	11:00.571	**1:18.426**	10.897	80.90	**2:09.122**	2
29	**63**	R	9	Keith HATTON	BMW -	**5**	11:02.337	**1:20.192**	1.766	80.68	**2:07.094**	5
30	**85**	R	10	John DAVIS	Yamaha -	**5**	11:05.305	**1:23.160**	2.968	80.32	**2:09.351**	3
31	**39**	R	11	Antony COPLEY	Kawasaki -	**5**	11:05.388	**1:23.243**	0.083	80.31	**2:10.033**	5
32	**140**	R	12	Daniel SALES	Yamaha -	**5**	11:12.000	**1:29.855**	6.612	79.52	**2:11.625**	5
33	**25**	R	13	Matt BEALE	Yamaha -	**5**	11:20.089	**1:37.944**	8.089	78.57	**2:12.554**	3
34	**55**	R	14	Michael COPLEY	Yamaha -	**5**	11:22.745	**1:40.600**	2.656	78.27	**2:13.148**	4
35	**64**	R	15	Mitchell BROOKES	Ducati -	**5**	11:48.362	**2:06.217**	25.617	75.44	**2:18.500**	5

NOT CLASSIFIED

DNF	**43**	C		Julian ENTICKNAP	Suzuki -	**2**	4:44.657	**3 Laps**	3 Laps	75.09	**2:14.748**	2
DNF	**31**	R		Jack CROUCHER	Kawasaki -	**1**	2:21.387	**4 Laps**	1 Lap	75.59	**2:21.387**	1

FASTEST LAP

1		Peter BAKER	Kawasaki -	**3**	1:54.832	93.07 mph	149.79 kph	
121	C	Roger MARSH	Kawasaki - RM Cycles	**3**	1:56.749	91.54 mph	147.33 kph	
37	R	Aldo MORELLO	BMW - Morello Motorcycles	**5**	2:02.458	87.27 mph	140.46 kph	

Weather / Track : Cloudy / Dry

These results are provisional until the conclusion of any judicial and technical matters.

Snetterton 300
Circuit Length = 2.9689 miles
Start: 15:51 Flag 16:01 End: 16:03

Clerk Of Course :		Timekeeper :

Results can be found at www.tsl-timing.com

Printed - 16:03 Saturday, 06 September 2014

BMCRC - MRO Championships 2014 - Rnd 8 @ Snetterton 300

Morello Services MRO Powerbikes inc Clubman & Rookie 1000

RACE 10 - LAP CHART

LAP 1	@ 15:53:25.618	
NO	BEHIND	LAP TIME
1		2:01.245
29	1.119	2:02.364
121	1.264	2:02.509
155	1.293	2:02.538
76	2.006	2:03.251
70	4.171	2:05.416
30	4.228	2:05.473
3	4.761	2:06.006
7	5.083	2:06.328
47	5.398	2:06.643
2	7.401	2:08.646
14	7.878	2:09.123
110	8.666	2:09.911
24	9.367	2:10.612
8	10.193	2:11.438
37	10.658	2:11.903
38	10.879	2:12.124
58	12.132	2:13.377
46	12.478	2:13.723
92	12.590	2:13.835
23	14.679	2:15.924
71	15.063	2:16.308
40	15.209	2:16.454
79	16.991	2:18.236
87	17.145	2:18.390
131	19.488	2:20.733
31	20.142	2:21.387
276	20.158	2:21.403
39	20.211	2:21.456
88	20.667	2:21.912
85	20.924	2:22.169
140	23.482	2:24.727
25	25.689	2:26.934
55	25.842	2:27.087
63	28.556	2:29.801
43	28.664	2:29.909
64	28.695	2:29.940

LAP 2	@ 15:55:21.448	
NO	BEHIND	LAP TIME
1		1:55.830
29	0.914	1:55.625
155	0.948	1:55.485
121	2.259	1:56.825
76	3.880	1:57.704
30	7.124	1:58.726
70	8.390	2:00.049
3	8.431	1:59.500
47	9.068	1:59.500
7	9.590	2:00.337
14	12.868	2:00.820
110	13.380	2:00.544
2	14.235	2:02.664
24	15.076	2:01.539
8	16.311	2:01.948
37	18.013	2:03.185
38	19.781	2:04.732
23	20.811	2:01.962
58	23.361	2:07.059
92	23.511	2:06.751
46	24.598	2:07.950
71	24.975	2:05.742
40	25.811	2:06.432
87	28.599	2:07.284
79	29.039	2:07.878
88	30.154	2:05.317
131	32.780	2:09.122
276	33.000	2:08.672
39	36.206	2:11.825
85	36.537	2:11.443
140	39.653	2:12.001
25	43.012	2:13.153
63	43.149	2:10.423
55	45.393	2:15.381
43	47.582	2:14.748
64	53.438	2:20.573

LAP 3	@ 15:57:16.280	
NO	BEHIND	LAP TIME
1		1:54.832
29	1.175	1:55.093
155	1.334	1:55.218
121	4.176	1:56.749
76	7.176	1:58.128
30	10.662	1:58.370
70	12.934	1:59.376
7	13.502	1:58.744
3	13.565	1:59.966
47	13.776	1:59.540
14	18.926	2:00.890
110	18.990	2:00.442
24	21.889	2:01.645
2	21.989	2:02.586
8	24.094	2:02.615
23	26.403	2:00.424
37	27.907	2:04.726
38	28.956	2:04.007
58	35.396	2:06.867
46	35.742	2:05.976
71	35.930	2:05.787
92	36.414	2:07.735
40	37.138	2:06.159
88	39.762	2:04.440
87	39.946	2:06.179
79	41.646	2:07.439
276	45.903	2:07.735
131	47.234	2:09.286
85	51.056	2:09.351
39	52.944	2:11.570
63	56.214	2:07.897
140	56.652	2:11.831
25	1:00.734	2:12.554
55	1:04.385	2:13.824
64	1:19.136	2:20.530

LAP 4	@ 15:59:11.310	
NO	BEHIND	LAP TIME
1		1:55.030
155	1.311	1:55.007
29	1.735	1:55.590
121	6.633	1:57.487
76	10.402	1:58.256
30	14.801	1:59.169
70	17.487	1:59.583
7	17.837	1:59.365
47	18.375	1:59.629
3	18.522	1:59.987
110	24.559	2:00.599
14	24.864	2:00.968
24	29.401	2:02.542
2	29.623	2:02.664
8	31.454	2:02.390
23	32.156	2:00.783
38	37.574	2:03.648
37	37.795	2:04.918
46	44.719	2:04.007
58	46.498	2:06.132
92	46.926	2:05.542
40	47.550	2:05.442
71	48.094	2:07.194
88	48.194	2:03.462
87	50.889	2:05.973
79	54.819	2:08.203
276	56.707	2:05.834
131	1:03.339	2:11.135
85	1:06.095	2:10.069
63	1:08.306	2:07.122
39	1:08.418	2:10.504
140	1:13.438	2:11.816
25	1:19.091	2:13.387
55	1:22.503	2:13.148
64	1:42.925	2:18.819

LAP 5	@ 16:01:06.518	
NO	BEHIND	LAP TIME
1		1:55.208
155	1.241	1:55.138
29	2.798	1:56.271
121	9.351	1:57.926
76	14.446	1:59.252
30	19.750	2:00.157
70	21.615	1:59.336
47	21.821	1:58.654
7	22.156	1:59.527
3	22.276	1:58.962
110	30.735	2:01.384
14	31.092	2:01.436
24	36.523	2:02.330
2	36.973	2:02.558
8	37.383	2:01.137
23	37.537	2:00.589
37	45.045	2:02.458
38	45.185	2:02.819
46	53.986	2:04.475
88	56.982	2:03.996
92	57.556	2:05.838
58	58.059	2:06.769
71	58.659	2:05.773
40	59.269	2:06.927
87	1:00.058	2:04.377
79	1:07.409	2:07.798
276	1:07.529	2:06.030
131	1:18.426	2:10.295
63	1:20.192	2:07.094
85	1:23.160	2:12.273
39	1:23.243	2:10.033
140	1:29.855	2:11.625
25	1:37.944	2:14.061
55	1:40.600	2:13.305
64	2:06.217	2:18.500

Weather / Track : Cloudy / Dry

Snetterton 300
Circuit Length = 2.9689 miles
Start: 15:51 Flag 16:01 End: 16:03

Results can be found at www.tsl-timing.com

Printed - 16:04 Saturday, 06 September 2014

BMCRC - MRO Championships 2014 - Rnd 8 @ Snetterton 300

Morello Services MRO Powerbikes inc Clubman & Rookie 1000

RACE 10 - LAP ANALYSIS

DIFF = Difference To Personal Best Lap

P1 1 Peter BAKER

LAP	LAP TIME		DIFF	MPH	TIME OF DAY
1 -	2:01.245		6.413	88.15	15:53:25.618
2 -	1:55.830		0.998	92.27	15:55:21.448
3 -	***1:54.832***	**(1)**		***93.07***	***15:57:16.280***
4 -	1:55.030	**(2)**	0.198	92.91	15:59:11.310
5 -	1:55.208	**(3)**	0.376	92.77	16:01:06.518

P2 155 Steve SMITH

LAP	LAP TIME		DIFF	MPH	TIME OF DAY
1 -	2:02.538		7.531	87.22	15:53:26.911
2 -	1:55.485		0.478	92.54	15:55:22.396
3 -	1:55.218	**(3)**	0.211	92.76	15:57:17.614
4 -	***1:55.007***	**(1)**		***92.93***	***15:59:12.621***
5 -	1:55.138	**(2)**	0.131	92.82	16:01:07.759

P3 29 Mark LISTER

LAP	LAP TIME		DIFF	MPH	TIME OF DAY
1 -	2:02.364		7.271	87.34	15:53:26.737
2 -	1:55.625	**(3)**	0.532	92.43	15:55:22.362
3 -	***1:55.093***	**(1)**		***92.86***	***15:57:17.455***
4 -	1:55.590	**(2)**	0.497	92.46	15:59:13.045
5 -	1:56.271		1.178	91.92	16:01:09.316

P4 121 Roger MARSH

LAP	LAP TIME		DIFF	MPH	TIME OF DAY
1 -	2:02.509		5.760	87.24	15:53:26.882
2 -	1:56.825	**(2)**	0.076	91.48	15:55:23.707
3 -	***1:56.749***	**(1)**		***91.54***	***15:57:20.456***
4 -	1:57.487	**(3)**	0.738	90.97	15:59:17.943
5 -	1:57.926		1.177	90.63	16:01:15.869

P5 76 Jason BYARD

LAP	LAP TIME		DIFF	MPH	TIME OF DAY
1 -	2:03.251		5.547	86.71	15:53:27.624
2 -	***1:57.704***	**(1)**		***90.80***	***15:55:25.328***
3 -	1:58.128	**(2)**	0.424	90.47	15:57:23.456
4 -	1:58.256	**(3)**	0.552	90.38	15:59:21.712
5 -	1:59.252		1.548	89.62	16:01:20.964

P6 30 Michael HONEY

LAP	LAP TIME		DIFF	MPH	TIME OF DAY
1 -	2:05.473		7.103	85.18	15:53:29.846
2 -	1:58.726	**(2)**	0.356	90.02	15:55:28.572
3 -	***1:58.370***	**(1)**		***90.29***	***15:57:26.942***
4 -	1:59.169	**(3)**	0.799	89.68	15:59:26.111
5 -	2:00.157		1.787	88.95	16:01:26.268

P7 70 Greg GILFILLAN

LAP	LAP TIME		DIFF	MPH	TIME OF DAY
1 -	2:05.416		6.080	85.22	15:53:29.789
2 -	2:00.049		0.713	89.03	15:55:29.838
3 -	1:59.376	**(2)**	0.040	89.53	15:57:29.214
4 -	1:59.583	**(3)**	0.247	89.37	15:59:28.797
5 -	***1:59.336***	**(1)**		***89.56***	***16:01:28.133***

DIFF = Difference To Personal Best Lap

P8 47 Daryl DANCE

LAP	LAP TIME		DIFF	MPH	TIME OF DAY
1 -	2:06.643		7.989	84.39	15:53:31.016
2 -	1:59.500	**(2)**	0.846	89.44	15:55:30.516
3 -	1:59.540	**(3)**	0.886	89.41	15:57:30.056
4 -	1:59.629		0.975	89.34	15:59:29.685
5 -	***1:58.654***	**(1)**		***90.07***	***16:01:28.339***

P9 7 Mike SMITH

LAP	LAP TIME		DIFF	MPH	TIME OF DAY
1 -	2:06.328		7.584	84.60	15:53:30.701
2 -	2:00.337		1.593	88.81	15:55:31.038
3 -	***1:58.744***	**(1)**		***90.00***	***15:57:29.782***
4 -	1:59.365	**(2)**	0.621	89.54	15:59:29.147
5 -	1:59.527	**(3)**	0.783	89.41	16:01:28.674

P10 3 Colin PARKER

LAP	LAP TIME		DIFF	MPH	TIME OF DAY
1 -	2:06.006		7.044	84.82	15:53:30.379
2 -	1:59.500	**(2)**	0.538	89.44	15:55:29.879
3 -	1:59.966	**(3)**	1.004	89.09	15:57:29.845
4 -	1:59.987		1.025	89.07	15:59:29.832
5 -	***1:58.962***	**(1)**		***89.84***	***16:01:28.794***

P11 110 Steve MURPHY

LAP	LAP TIME		DIFF	MPH	TIME OF DAY
1 -	2:09.911		9.469	82.27	15:53:34.284
2 -	2:00.544	**(2)**	0.102	88.66	15:55:34.828
3 -	***2:00.442***	**(1)**		***88.74***	***15:57:35.270***
4 -	2:00.599	**(3)**	0.157	88.62	15:59:35.869
5 -	2:01.384		0.942	88.05	16:01:37.253

P12 14 Bryan PARISH

LAP	LAP TIME		DIFF	MPH	TIME OF DAY
1 -	2:09.123		8.303	82.77	15:53:33.496
2 -	***2:00.820***	**(1)**		***88.46***	***15:55:34.316***
3 -	2:00.890	**(2)**	0.070	88.41	15:57:35.206
4 -	2:00.968	**(3)**	0.148	88.35	15:59:36.174
5 -	2:01.436		0.616	88.01	16:01:37.610

P13 24 Alan SMITH

LAP	LAP TIME		DIFF	MPH	TIME OF DAY
1 -	2:10.612		9.073	81.83	15:53:34.985
2 -	***2:01.539***	**(1)**		***87.93***	***15:55:36.524***
3 -	2:01.645	**(2)**	0.106	87.86	15:57:38.169
4 -	2:02.542		1.003	87.21	15:59:40.711
5 -	2:02.330	**(3)**	0.791	87.37	16:01:43.041

P14 2 Scott HILLIARD

LAP	LAP TIME		DIFF	MPH	TIME OF DAY
1 -	2:08.646		6.088	83.08	15:53:33.019
2 -	2:02.664	**(3)**	0.106	87.13	15:55:35.683
3 -	2:02.586	**(2)**	0.028	87.18	15:57:38.269
4 -	2:02.664	**(3)**	0.106	87.13	15:59:40.933
5 -	***2:02.558***	**(1)**		***87.20***	***16:01:43.491***

Weather / Track : Cloudy / Dry

Snetterton 300
Circuit Length = 2.9689 miles
Start: 15:51 Flag 16:01 End: 16:03

BMCRC - MRO Championships 2014 - Rnd 8 @ Snetterton 300

Morello Services MRO Powerbikes inc Clubman & Rookie 1000

RACE 10 - LAP ANALYSIS

DIFF = Difference To Personal Best Lap

P15 8 Paul DAWSON

LAP	LAP TIME		DIFF	MPH	TIME OF DAY
1 -	2:11.438		10.301	81.31	15:53:35.811
2 -	2:01.948	(2)	0.811	87.64	15:55:37.759
3 -	2:02.615		1.478	87.16	15:57:40.374
4 -	2:02.390	(3)	1.253	87.32	15:59:42.764
5 -	***2:01.137***	**(1)**		***88.23***	***16:01:43.901***

P16 23 Mark FINCHAM

LAP	LAP TIME		DIFF	MPH	TIME OF DAY
1 -	2:15.924		15.500	78.63	15:53:40.297
2 -	2:01.962		1.538	87.63	15:55:42.259
3 -	***2:00.424***	**(1)**		***88.75***	***15:57:42.683***
4 -	2:00.783	(3)	0.359	88.48	15:59:43.466
5 -	2:00.589	(2)	0.165	88.63	16:01:44.055

P17 37 Aldo MORELLO

LAP	LAP TIME		DIFF	MPH	TIME OF DAY
1 -	2:11.903		9.445	81.02	15:53:36.276
2 -	2:03.185	(2)	0.727	86.76	15:55:39.461
3 -	2:04.726	(3)	2.268	85.69	15:57:44.187
4 -	2:04.918		2.460	85.56	15:59:49.105
5 -	***2:02.458***	**(1)**		***87.27***	***16:01:51.563***

P18 38 Daniel LAWLOR

LAP	LAP TIME		DIFF	MPH	TIME OF DAY
1 -	2:12.124		9.305	80.89	15:53:36.497
2 -	2:04.732		1.913	85.68	15:55:41.229
3 -	2:04.007	(3)	1.188	86.18	15:57:45.236
4 -	2:03.648	(2)	0.829	86.43	15:59:48.884
5 -	***2:02.819***	**(1)**		***87.02***	***16:01:51.703***

P19 46 Simon GATES

LAP	LAP TIME		DIFF	MPH	TIME OF DAY
1 -	2:13.723		9.716	79.92	15:53:38.096
2 -	2:07.950		3.943	83.53	15:55:46.046
3 -	2:05.976	(3)	1.969	84.84	15:57:52.022
4 -	***2:04.007***	**(1)**		***86.18***	***15:59:56.029***
5 -	2:04.475	(2)	0.468	85.86	16:02:00.504

P20 88 Adam FOSTER

LAP	LAP TIME		DIFF	MPH	TIME OF DAY
1 -	2:21.912		18.450	75.31	15:53:46.285
2 -	2:05.317		1.855	85.28	15:55:51.602
3 -	2:04.440	(3)	0.978	85.88	15:57:56.042
4 -	***2:03.462***	**(1)**		***86.56***	***15:59:59.504***
5 -	2:03.996	(2)	0.534	86.19	16:02:03.500

P21 92 Mark SYKES

LAP	LAP TIME		DIFF	MPH	TIME OF DAY
1 -	2:13.835		8.293	79.86	15:53:38.208
2 -	2:06.751	(3)	1.209	84.32	15:55:44.959
3 -	2:07.735		2.193	83.67	15:57:52.694
4 -	***2:05.542***	**(1)**		***85.13***	***15:59:58.236***
5 -	2:05.838	(2)	0.296	84.93	16:02:04.074

DIFF = Difference To Personal Best Lap

P22 58 Vince BUTLER

LAP	LAP TIME		DIFF	MPH	TIME OF DAY
1 -	2:13.377		7.245	80.13	15:53:37.750
2 -	2:07.059		0.927	84.11	15:55:44.809
3 -	2:06.867	(3)	0.735	84.24	15:57:51.676
4 -	***2:06.132***	**(1)**		***84.73***	***15:59:57.808***
5 -	2:06.769	(2)	0.637	84.31	16:02:04.577

P23 71 Colin CLUNE

LAP	LAP TIME		DIFF	MPH	TIME OF DAY
1 -	2:16.308		10.566	78.41	15:53:40.681
2 -	***2:05.742***	**(1)**		***85.00***	***15:55:46.423***
3 -	2:05.787	(3)	0.045	84.96	15:57:52.210
4 -	2:07.194		1.452	84.02	15:59:59.404
5 -	2:05.773	(2)	0.031	84.97	16:02:05.177

P24 40 Martin RONALDSON

LAP	LAP TIME		DIFF	MPH	TIME OF DAY
1 -	2:16.454		11.012	78.32	15:53:40.827
2 -	2:06.432	(3)	0.990	84.53	15:55:47.259
3 -	2:06.159	(2)	0.717	84.71	15:57:53.418
4 -	***2:05.442***	**(1)**		***85.20***	***15:59:58.860***
5 -	2:06.927		1.485	84.20	16:02:05.787

P25 87 Craig BAKER

LAP	LAP TIME		DIFF	MPH	TIME OF DAY
1 -	2:18.390		14.013	77.23	15:53:42.763
2 -	2:07.284		2.907	83.97	15:55:50.047
3 -	2:06.179	(3)	1.802	84.70	15:57:56.226
4 -	2:05.973	(2)	1.596	84.84	16:00:02.199
5 -	***2:04.377***	**(1)**		***85.93***	***16:02:06.576***

P26 79 Rodney HACLIN

LAP	LAP TIME		DIFF	MPH	TIME OF DAY
1 -	2:18.236		10.797	77.31	15:53:42.609
2 -	2:07.878	(3)	0.439	83.58	15:55:50.487
3 -	***2:07.439***	**(1)**		***83.86***	***15:57:57.926***
4 -	2:08.203		0.764	83.36	16:00:06.129
5 -	2:07.798	(2)	0.359	83.63	16:02:13.927

P27 276 Andrew DUNTHORNE

LAP	LAP TIME		DIFF	MPH	TIME OF DAY
1 -	2:21.403		15.569	75.58	15:53:45.776
2 -	2:08.672		2.838	83.06	15:55:54.448
3 -	2:07.735	(3)	1.901	83.67	15:58:02.183
4 -	***2:05.834***	**(1)**		***84.93***	***16:00:08.017***
5 -	2:06.030	(2)	0.196	84.80	16:02:14.047

P28 131 Danny McCARTNEY

LAP	LAP TIME		DIFF	MPH	TIME OF DAY
1 -	2:20.733		11.611	75.94	15:53:45.106
2 -	***2:09.122***	**(1)**		***82.77***	***15:55:54.228***
3 -	2:09.286	(2)	0.164	82.67	15:58:03.514
4 -	2:11.135		2.013	81.50	16:00:14.649
5 -	2:10.295	(3)	1.173	82.02	16:02:24.944

Weather / Track : Cloudy / Dry

Snetterton 300
Circuit Length = 2.9689 miles
Start: 15:51 Flag 16:01 End: 16:03

BMCRC - MRO Championships 2014 - Rnd 8 @ Snetterton 300

Morello Services MRO Powerbikes inc Clubman & Rookie 1000

RACE 10 - LAP ANALYSIS

DIFF = Difference To Personal Best Lap

P29 63 Keith HATTON

LAP	LAP TIME		DIFF	MPH	TIME OF DAY
1 -	2:29.801		22.707	71.34	15:53:54.174
2 -	2:10.423		3.329	81.94	15:56:04.597
3 -	2:07.897	(3)	0.803	83.56	15:58:12.494
4 -	2:07.122	(2)	0.028	84.07	16:00:19.616
5 -	***2:07.094***	**(1)**		***84.09***	***16:02:26.710***

P30 85 John DAVIS

LAP	LAP TIME		DIFF	MPH	TIME OF DAY
1 -	2:22.169		12.818	75.17	15:53:46.542
2 -	2:11.443	(3)	2.092	81.31	15:55:57.985
3 -	***2:09.351***	**(1)**		***82.62***	***15:58:07.336***
4 -	2:10.069	(2)	0.718	82.17	16:00:17.405
5 -	2:12.273		2.922	80.80	16:02:29.678

P31 39 Antony COPLEY

LAP	LAP TIME		DIFF	MPH	TIME OF DAY
1 -	2:21.456		11.423	75.55	15:53:45.829
2 -	2:11.825		1.792	81.07	15:55:57.654
3 -	2:11.570	(3)	1.537	81.23	15:58:09.224
4 -	2:10.504	(2)	0.471	81.89	16:00:19.728
5 -	***2:10.033***	**(1)**		***82.19***	***16:02:29.761***

P32 140 Daniel SALES

LAP	LAP TIME		DIFF	MPH	TIME OF DAY
1 -	2:24.727		13.102	73.84	15:53:49.100
2 -	2:12.001		0.376	80.96	15:56:01.101
3 -	2:11.831	(3)	0.206	81.07	15:58:12.932
4 -	2:11.816	(2)	0.191	81.08	16:00:24.748
5 -	***2:11.625***	**(1)**		***81.20***	***16:02:36.373***

P33 25 Matt BEALE

LAP	LAP TIME		DIFF	MPH	TIME OF DAY
1 -	2:26.934		14.380	72.74	15:53:51.307
2 -	2:13.153	(2)	0.599	80.26	15:56:04.460
3 -	***2:12.554***	**(1)**		***80.63***	***15:58:17.014***
4 -	2:13.387	(3)	0.833	80.12	16:00:30.401
5 -	2:14.061		1.507	79.72	16:02:44.462

P34 55 Michael COPLEY

LAP	LAP TIME		DIFF	MPH	TIME OF DAY
1 -	2:27.087		13.939	72.66	15:53:51.460
2 -	2:15.381		2.233	78.94	15:56:06.841
3 -	2:13.824	(3)	0.676	79.86	15:58:20.665
4 -	***2:13.148***	**(1)**		***80.27***	***16:00:33.813***
5 -	2:13.305	(2)	0.157	80.17	16:02:47.118

P35 64 Mitchell BROOKES

LAP	LAP TIME		DIFF	MPH	TIME OF DAY
1 -	2:29.940		11.440	71.28	15:53:54.313
2 -	2:20.573		2.073	76.03	15:56:14.886
3 -	2:20.530	(3)	2.030	76.05	15:58:35.416
4 -	2:18.819	(2)	0.319	76.99	16:00:54.235
5 -	***2:18.500***	**(1)**		***77.17***	***16:03:12.735***

DIFF = Difference To Personal Best Lap

P36 43 Julian ENTICKNAP

LAP	LAP TIME		DIFF	MPH	TIME OF DAY
1 -	2:29.909	(2)	15.161	71.29	15:53:54.282
2 -	***2:14.748***	**(1)**		***79.31***	***15:56:09.030***

P37 31 Jack CROUCHER

LAP	LAP TIME		DIFF	MPH	TIME OF DAY
1 -	***2:21.387***	**(1)**		***75.59***	***15:53:45.760***

Weather / Track : Cloudy / Dry

Snetterton 300
Circuit Length = 2.9689 miles
Start: 15:51 Flag 16:01 End: 16:03

BMCRC - MRO Championships 2014 - Rnd 8 @ Snetterton 300

Morello Services MRO Powerbikes inc Clubman & Rookie 1000

RACE 2 - GRID



Snetterton 300
Circuit Length = 2.9689 miles

These results are provisional until the conclusion of any judicial and technical matters.

Clerk Of Course :		Timekeeper :

Results can be found at www.tsl-timing.com

Printed - 16:05 Saturday, 06 September 2014

BMCRC - MRO Championships 2014 - Rnd 8 @ Snetterton 300

Morello Services MRO Powerbikes inc Clubman & Rookie 1000

RACE 2 - CLASSIFICATION

POS	NO	CL	PIC	NAME	ENTRY	LAPS	TIME	GAP	DIFF	MPH	BEST	ON
1	**1**		1	Peter BAKER	Kawasaki -	**7**	13:35.313			91.76	**1:53.495**	6
2	**29**		2	Mark LISTER	Kawasaki - Team LCS	**7**	13:39.840	**4.527**	4.527	91.25	**1:55.027**	6
3	**155**		3	Steve SMITH	BMW - Walkers	**7**	13:41.527	**6.214**	1.687	91.07	**1:55.475**	6
4	**70**		4	Greg GILFILLAN	Suzuki -	**7**	13:41.683	**6.370**	0.156	91.05	**1:56.026**	6
5	**121**	C	1	Roger MARSH	Kawasaki - RM Cycles	**7**	13:43.786	**8.473**	2.103	90.82	**1:56.035**	6
6	**30**	C	2	Michael HONEY	Suzuki - Digital Barriers	**7**	13:43.884	**8.571**	0.098	90.80	**1:56.294**	3
7	**3**		5	Colin PARKER	Kawasaki - Global Robots	**7**	13:57.353	**22.040**	13.469	89.34	**1:57.211**	6
8	**110**		6	Steve MURPHY	Kawasaki -	**7**	14:06.454	**31.141**	9.101	88.38	**1:59.389**	3
9	**23**	C	3	Mark FINCHAM	BMW - Eurotech/Bikesure	**7**	14:12.726	**37.413**	6.272	87.73	**1:59.226**	3
10	**76**		7	Jason BYARD	Suzuki - May Constuction	**7**	14:15.086	**39.773**	2.360	87.49	**1:58.468**	7
11	**14**	C	4	Bryan PARISH	Kawasaki - Allcool/Genstar	**7**	14:16.926	**41.613**	1.840	87.30	**2:00.444**	5
12	**24**	C	5	Alan SMITH	Kawasaki -	**7**	14:21.058	**45.745**	4.132	86.88	**2:00.606**	3
13	**88**	C	6	Adam FOSTER	Honda -	**7**	14:21.226	**45.913**	0.168	86.87	**2:00.745**	7
14	**92**	R	1	Mark SYKES	Suzuki - Sykes Roofing/Tech 3	**7**	14:28.625	**53.312**	7.399	86.13	**2:01.476**	6
15	**37**	R	2	Aldo MORELLO	BMW - Morello Motorcycles	**7**	14:32.054	**56.741**	3.429	85.79	**2:02.808**	5
16	**40**	R	3	Martin RONALDSON	Kawasaki -	**7**	14:32.095	**56.782**	0.041	85.78	**2:02.712**	5
17	**71**	C	7	Colin CLUNE	Yamaha -	**7**	14:38.870	**1:03.557**	6.775	85.12	**2:02.491**	4
18	**17**	R	4	Lukas ZUCHOWSKI	Suzuki -	**7**	14:45.478	**1:10.165**	6.608	84.49	**2:02.953**	5
19	**58**	C	8	Vince BUTLER	Yamaha - 3VK	**7**	14:46.100	**1:10.787**	0.622	84.43	**2:04.847**	2
20	**46**	C	9	Simon GATES	Yamaha - Team FATI Yamaha	**7**	14:46.522	**1:11.209**	0.422	84.39	**2:02.773**	6
21	**8**		8	Paul DAWSON	Kawasaki -	**7**	14:46.624	**1:11.311**	0.102	84.38	**2:02.034**	7
22	**31**	R	5	Jack CROUCHER	Kawasaki -	**7**	14:47.351	**1:12.038**	0.727	84.31	**2:01.609**	7
23	**63**	R	6	Keith HATTON	BMW -	**7**	14:50.426	**1:15.113**	3.075	84.02	**2:03.917**	7
24	**87**	R	7	Craig BAKER	Yamaha -	**7**	14:50.564	**1:15.251**	0.138	84.01	**2:04.905**	7
25	**276**	R	8	Andrew DUNTHORNE	Yamaha - Carpentry Direct	**7**	14:51.297	**1:15.984**	0.733	83.94	**2:03.141**	7
26	**38**		9	Daniel LAWLOR	Suzuki - May Constuction	**7**	14:52.081	**1:16.768**	0.784	83.86	**2:03.453**	7
27	**79**	R	9	Rodney HACLIN	Suzuki -	**7**	15:06.724	**1:31.411**	14.643	82.51	**2:05.647**	7
28	**85**	R	10	John DAVIS	Yamaha -	**7**	15:08.626	**1:33.313**	1.902	82.34	**2:07.407**	4
29	**131**	R	11	Danny McCARTNEY	Suzuki -	**7**	15:08.884	**1:33.571**	0.258	82.31	**2:07.482**	7
30	**39**	R	12	Antony COPLEY	Kawasaki -	**7**	15:26.950	**1:51.637**	18.066	80.71	**2:08.557**	6
31	**25**	R	13	Matt BEALE	Yamaha -	**7**	15:40.415	**2:05.102**	13.465	79.55	**2:10.290**	4
32	**140**	R	14	Daniel SALES	Yamaha -	**7**	15:42.256	**2:06.943**	1.841	79.40	**2:10.991**	4
33	**43**	C	10	Julian ENTICKNAP	Suzuki -	**7**	15:45.108	**2:09.795**	2.852	79.16	**2:12.233**	4
34	**55**	R	15	Michael COPLEY	Yamaha -	**7**	15:51.765	**2:16.452**	6.657	78.60	**2:12.964**	6
35	**5**	C	11	Nick BISHOP	Suzuki -	**6**	13:42.505	**1 Lap**	1 Lap	77.96	**2:14.067**	2

NOT CLASSIFIED

DNF	**7**			Mike SMITH	Honda -	**6**	11:53.076	**1 Lap**		89.93	**1:57.046**	3
DNF	**47**			Daryl DANCE	BMW - Two Brothers Scaffolding	**3**	6:03.727	**4 Laps**	3 Laps	88.15	**1:58.888**	2
DNF	**2**	R		Scott HILLIARD	Honda -	**3**	6:29.493	**4 Laps**	25.766	82.32	**2:06.212**	3
DNF	**18**			Dave GOWAN	Yamaha -	**0**						

FASTEST LAP

	1		Peter BAKER	Kawasaki -	**6**	1:53.495	94.17 mph	151.55 kph
	121	C	Roger MARSH	Kawasaki - RM Cycles	**6**	1:56.035	92.11 mph	148.23 kph
	92	R	Mark SYKES	Suzuki - Sykes Roofing/Tech 3	**6**	2:01.476	87.98 mph	141.59 kph

Weather / Track : Cloudy / Dry

These results are provisional until the conclusion of any judicial and technical matters.

Snetterton 300
Circuit Length = 2.9689 miles
Start: 10:10 Flag 10:24 End: 10:26

Clerk Of Course :		Timekeeper :

Results can be found at www.tsl-timing.com

Printed - 10:26 Sunday, 07 September 2014

BMCRC - MRO Championships 2014 - Rnd 8 @ Snetterton 300

Morello Services MRO Powerbikes inc Clubman & Rookie 1000

RACE 2 - LAP CHART

LAP 1 @ 10:12:40.686

NO	BEHIND	LAP TIME
70		2:02.590
121	0.608	2:03.198
155	0.700	2:03.290
29	1.017	2:03.607
30	1.318	2:03.908
47	2.978	2:05.568
7	3.160	2:05.750
3	3.167	2:05.757
23	4.798	2:07.388
1	4.848	2:07.438
110	5.176	2:07.766
14	6.130	2:08.720
88	8.204	2:10.794
24	8.569	2:11.159
37	8.889	2:11.479
40	9.247	2:11.837
58	11.939	2:14.529
92	12.721	2:15.311
87	13.029	2:15.619
76	13.323	2:15.913
71	13.366	2:15.956
2	13.639	2:16.229
46	13.979	2:16.569
17	15.096	2:17.686
63	15.128	2:17.718
85	15.984	2:18.574
131	16.264	2:18.854
8	17.706	2:20.296
31	18.002	2:20.592
39	18.035	2:20.625
276	20.286	2:22.876
38	20.377	2:22.967
43	20.524	2:23.114
79	20.727	2:23.317
140	23.083	2:25.673
25	24.313	2:26.903
55	25.243	2:27.833
5	26.414	2:29.004

LAP 2 @ 10:14:37.236

NO	BEHIND	LAP TIME
70		1:56.550
155	0.498	1:56.348
29	0.622	1:56.155
121	1.106	1:57.048
30	1.558	1:56.790
7	3.866	1:57.256
1	4.404	1:56.106
47	5.316	1:58.888
3	5.458	1:58.841
110	8.288	1:59.662
23	8.777	2:00.529
14	10.711	2:01.131
24	12.884	2:00.865
88	14.465	2:02.811
37	15.635	2:03.296
40	15.797	2:03.100
76	18.567	2:01.794
58	20.236	2:04.847
92	20.746	2:04.575
87	23.018	2:06.539
71	23.366	2:06.550
46	23.642	2:06.213
17	23.879	2:05.333
2	24.141	2:07.052
63	24.601	2:06.023
8	25.029	2:03.873
85	27.318	2:07.884
131	27.579	2:07.865
31	28.690	2:07.238
276	29.632	2:05.896
38	30.659	2:06.832
79	34.918	2:10.741
39	35.284	2:13.799
43	36.876	2:12.902
25	38.074	2:10.311
140	41.330	2:14.797
55	42.015	2:13.322
5	43.931	2:14.067

LAP 3 @ 10:16:33.734

NO	BEHIND	LAP TIME
70		1:56.498
29	0.772	1:56.648
155	0.869	1:56.869
121	1.150	1:56.542
30	1.354	1:56.294
1	2.988	1:55.082
7	4.414	1:57.046
3	7.112	1:58.152
47	8.089	1:59.271
110	11.179	1:59.389
23	11.505	1:59.226
14	15.284	2:01.071
24	16.992	2:00.606
88	19.932	2:01.965
40	22.512	2:03.213
37	22.584	2:03.447
76	22.923	2:00.854
92	26.125	2:01.877
58	28.839	2:05.101
87	31.853	2:05.333
71	31.890	2:05.022
17	31.922	2:04.541
46	32.158	2:05.014
63	32.975	2:04.872
8	33.562	2:05.031
2	33.855	2:06.212
31	37.866	2:05.674
276	39.313	2:06.179
38	39.816	2:05.655
131	39.824	2:08.743
85	41.449	2:10.629
79	45.297	2:06.877
39	50.455	2:11.669
25	52.421	2:10.845
43	55.582	2:15.204
140	58.650	2:13.818
55	59.822	2:14.305
5	1:02.239	2:14.806

LAP 4 @ 10:18:30.705

NO	BEHIND	LAP TIME
29		1:56.199
70	0.026	1:56.997
155	0.099	1:56.201
1	0.366	1:54.349
121	0.966	1:56.787
30	1.197	1:56.814
7	4.764	1:57.321
3	8.059	1:57.918
110	14.047	1:59.839
23	14.344	1:59.810
14	19.347	2:01.034
24	22.926	2:02.905
88	24.808	2:01.847
76	26.296	2:00.344
40	28.662	2:03.121
37	29.444	2:03.831
92	30.735	2:01.581
71	37.410	2:02.491
58	37.717	2:05.849
17	41.100	2:06.149
87	41.596	2:06.714
8	41.754	2:05.163
46	42.156	2:06.969
63	42.617	2:06.613
31	46.089	2:05.194
276	47.032	2:04.690
38	47.575	2:04.730
131	51.155	2:08.302
85	51.885	2:07.407
79	54.685	2:06.359
39	1:04.092	2:10.608
25	1:05.740	2:10.290
43	1:10.844	2:12.233
140	1:12.670	2:10.991
55	1:16.205	2:13.354
5	1:20.197	2:14.929

LAP 5 @ 10:20:26.068

NO	BEHIND	LAP TIME
1		1:54.997
29	0.426	1:55.789
70	0.991	1:56.328
155	2.151	1:57.415
121	2.626	1:57.023
30	2.683	1:56.849
7	7.508	1:58.107
3	10.055	1:57.359
110	18.715	2:00.031
23	19.618	2:00.637
14	24.428	2:00.444
76	29.794	1:58.861
24	29.830	2:02.267
88	30.921	2:01.476
40	36.011	2:02.712
37	36.889	2:02.808
92	37.373	2:02.001
71	44.986	2:02.939
58	47.446	2:05.092
17	48.690	2:02.953
87	51.953	2:05.720
46	52.121	2:05.328
8	52.185	2:05.794
63	53.187	2:05.933
31	54.616	2:03.890
276	56.257	2:04.588
38	56.447	2:04.235
131	1:04.318	2:08.526
85	1:04.891	2:08.369
79	1:05.061	2:05.739
39	1:19.316	2:10.587
25	1:25.380	2:15.003
43	1:29.626	2:14.145
140	1:29.833	2:12.526
55	1:33.952	2:13.110
5	1:39.325	2:14.491

LAP 6 @ 10:22:19.563

NO	BEHIND	LAP TIME
1		1:53.495
29	1.958	1:55.027
70	3.522	1:56.026
155	4.131	1:55.475
121	5.166	1:56.035
30	5.574	1:56.386
7	11.609	1:57.596
3	13.771	1:57.211
110	25.148	1:59.928
23	27.738	2:01.615
14	33.621	2:02.688
76	35.151	1:58.852
24	38.257	2:01.922
88	39.014	2:01.588
92	45.354	2:01.476
40	46.146	2:03.630
37	46.807	2:03.413
71	54.550	2:03.059
58	59.774	2:05.823
17	59.792	2:04.597
46	1:01.399	2:02.773
8	1:03.123	2:04.433
87	1:04.192	2:05.734
31	1:04.275	2:03.154
63	1:05.042	2:05.350
276	1:06.689	2:03.927
38	1:07.161	2:04.209
85	1:18.951	2:07.555
79	1:19.610	2:08.044
131	1:19.935	2:09.112
39	1:34.378	2:08.557
25	1:45.533	2:13.648
140	1:49.474	2:13.136
43	1:50.552	2:14.421
55	1:53.421	2:12.964

LAP 7 @ 10:24:13.409

NO	BEHIND	LAP TIME
1		1:53.846
29	4.527	1:56.415
155	6.214	1:55.929
70	6.370	1:56.694
5	1 Lap	2:15.208
121	8.473	1:57.153
30	8.571	1:56.843
3	22.040	2:02.115
110	31.141	1:59.839
23	37.413	2:03.521
76	39.773	1:58.468
14	41.613	2:01.838
24	45.745	2:01.334
88	45.913	2:00.745
92	53.312	2:01.804
37	56.741	2:03.780
40	56.782	2:04.482
71	1:03.557	2:02.853
17	1:10.165	2:04.219
58	1:10.787	2:04.859
46	1:11.209	2:03.656
8	1:11.311	2:02.034
31	1:12.038	2:01.609
63	1:15.113	2:03.917
87	1:15.251	2:04.905
276	1:15.984	2:03.141
38	1:16.768	2:03.453
79	1:31.411	2:05.647
85	1:33.313	2:08.208
131	1:33.571	2:07.482
39	1:51.637	2:11.105
25	2:05.102	2:13.415
140	2:06.943	2:11.315
43	2:09.795	2:13.089
55	2:16.452	2:16.877

Weather / Track : Cloudy / Dry

Snetterton 300
Circuit Length = 2.9689 miles
Start: 10:10 Flag 10:24 End: 10:26

Results can be found at www.tsl-timing.com

Printed - 10:27 Sunday, 07 September 2014

BMCRC - MRO Championships 2014 - Rnd 8 @ Snetterton 300

Morello Services MRO Powerbikes inc Clubman & Rookie 1000

RACE 2 - LAP ANALYSIS

DIFF = Difference To Personal Best Lap

P1 1 Peter BAKER

LAP	LAP TIME		DIFF	MPH	TIME OF DAY
1 -	2:07.438		13.943	83.86	10:12:45.534
2 -	1:56.106		2.611	92.05	10:14:41.640
3 -	1:55.082		1.587	92.87	10:16:36.722
4 -	1:54.349	**(3)**	0.854	93.46	10:18:31.071
5 -	1:54.997		1.502	92.94	10:20:26.068
6 -	***1:53.495***	**(1)**		***94.17***	***10:22:19.563***
7 -	1:53.846	**(2)**	0.351	93.88	10:24:13.409

P2 29 Mark LISTER

LAP	LAP TIME		DIFF	MPH	TIME OF DAY
1 -	2:03.607		8.580	86.46	10:12:41.703
2 -	1:56.155	**(3)**	1.128	92.01	10:14:37.858
3 -	1:56.648		1.621	91.62	10:16:34.506
4 -	1:56.199		1.172	91.98	10:18:30.705
5 -	1:55.789	**(2)**	0.762	92.30	10:20:26.494
6 -	***1:55.027***	**(1)**		***92.91***	***10:22:21.521***
7 -	1:56.415		1.388	91.81	10:24:17.936

P3 155 Steve SMITH

LAP	LAP TIME		DIFF	MPH	TIME OF DAY
1 -	2:03.290		7.815	86.69	10:12:41.386
2 -	1:56.348		0.873	91.86	10:14:37.734
3 -	1:56.869		1.394	91.45	10:16:34.603
4 -	1:56.201	**(3)**	0.726	91.97	10:18:30.804
5 -	1:57.415		1.940	91.02	10:20:28.219
6 -	***1:55.475***	**(1)**		***92.55***	***10:22:23.694***
7 -	1:55.929	**(2)**	0.454	92.19	10:24:19.623

P4 70 Greg GILFILLAN

LAP	LAP TIME		DIFF	MPH	TIME OF DAY
1 -	2:02.590		6.564	87.18	10:12:40.686
2 -	1:56.550		0.524	91.70	10:14:37.236
3 -	1:56.498	**(3)**	0.472	91.74	10:16:33.734
4 -	1:56.997		0.971	91.35	10:18:30.731
5 -	1:56.328	**(2)**	0.302	91.87	10:20:27.059
6 -	***1:56.026***	**(1)**		***92.11***	***10:22:23.085***
7 -	1:56.694		0.668	91.59	10:24:19.779

P5 121 Roger MARSH

LAP	LAP TIME		DIFF	MPH	TIME OF DAY
1 -	2:03.198		7.163	86.75	10:12:41.294
2 -	1:57.048		1.013	91.31	10:14:38.342
3 -	1:56.542	**(2)**	0.507	91.71	10:16:34.884
4 -	1:56.787	**(3)**	0.752	91.51	10:18:31.671
5 -	1:57.023		0.988	91.33	10:20:28.694
6 -	***1:56.035***	**(1)**		***92.11***	***10:22:24.729***
7 -	1:57.153		1.118	91.23	10:24:21.882

P6 30 Michael HONEY

LAP	LAP TIME		DIFF	MPH	TIME OF DAY
1 -	2:03.908		7.614	86.25	10:12:42.004
2 -	1:56.790	**(3)**	0.496	91.51	10:14:38.794
3 -	***1:56.294***	**(1)**		***91.90***	***10:16:35.088***
4 -	1:56.814		0.520	91.49	10:18:31.902
5 -	1:56.849		0.555	91.46	10:20:28.751
6 -	1:56.386	**(2)**	0.092	91.83	10:22:25.137
7 -	1:56.843		0.549	91.47	10:24:21.980

DIFF = Difference To Personal Best Lap

P7 3 Colin PARKER

LAP	LAP TIME		DIFF	MPH	TIME OF DAY
1 -	2:05.757		8.546	84.98	10:12:43.853
2 -	1:58.841		1.630	89.93	10:14:42.694
3 -	1:58.152		0.941	90.46	10:16:40.846
4 -	1:57.918	**(3)**	0.707	90.63	10:18:38.764
5 -	1:57.359	**(2)**	0.148	91.07	10:20:36.123
6 -	***1:57.211***	**(1)**		***91.18***	***10:22:33.334***
7 -	2:02.115		4.904	87.52	10:24:35.449

P8 110 Steve MURPHY

LAP	LAP TIME		DIFF	MPH	TIME OF DAY
1 -	2:07.766		8.377	83.65	10:12:45.862
2 -	1:59.662	**(2)**	0.273	89.31	10:14:45.524
3 -	***1:59.389***	**(1)**		***89.52***	***10:16:44.913***
4 -	1:59.839	**(3)**	0.450	89.18	10:18:44.752
5 -	2:00.031		0.642	89.04	10:20:44.783
6 -	1:59.928		0.539	89.12	10:22:44.711
7 -	1:59.839	**(3)**	0.450	89.18	10:24:44.550

P9 23 Mark FINCHAM

LAP	LAP TIME		DIFF	MPH	TIME OF DAY
1 -	2:07.388		8.162	83.90	10:12:45.484
2 -	2:00.529	**(3)**	1.303	88.67	10:14:46.013
3 -	***1:59.226***	**(1)**		***89.64***	***10:16:45.239***
4 -	1:59.810	**(2)**	0.584	89.20	10:18:45.049
5 -	2:00.637		1.411	88.59	10:20:45.686
6 -	2:01.615		2.389	87.88	10:22:47.301
7 -	2:03.521		4.295	86.52	10:24:50.822

P10 76 Jason BYARD

LAP	LAP TIME		DIFF	MPH	TIME OF DAY
1 -	2:15.913		17.445	78.63	10:12:54.009
2 -	2:01.794		3.326	87.75	10:14:55.803
3 -	2:00.854		2.386	88.43	10:16:56.657
4 -	2:00.344		1.876	88.81	10:18:57.001
5 -	1:58.861	**(3)**	0.393	89.92	10:20:55.862
6 -	1:58.852	**(2)**	0.384	89.92	10:22:54.714
7 -	***1:58.468***	**(1)**		***90.21***	***10:24:53.182***

P11 14 Bryan PARISH

LAP	LAP TIME		DIFF	MPH	TIME OF DAY
1 -	2:08.720		8.276	83.03	10:12:46.816
2 -	2:01.131		0.687	88.23	10:14:47.947
3 -	2:01.071	**(3)**	0.627	88.27	10:16:49.018
4 -	2:01.034	**(2)**	0.590	88.30	10:18:50.052
5 -	***2:00.444***	**(1)**		***88.73***	***10:20:50.496***
6 -	2:02.688		2.244	87.11	10:22:53.184
7 -	2:01.838		1.394	87.72	10:24:55.022

P12 24 Alan SMITH

LAP	LAP TIME		DIFF	MPH	TIME OF DAY
1 -	2:11.159		10.553	81.48	10:12:49.255
2 -	2:00.865	**(2)**	0.259	88.42	10:14:50.120
3 -	***2:00.606***	**(1)**		***88.61***	***10:16:50.726***
4 -	2:02.905		2.299	86.96	10:18:53.631
5 -	2:02.267		1.661	87.41	10:20:55.898
6 -	2:01.922		1.316	87.66	10:22:57.820

Weather / Track : Cloudy / Dry

Snetterton 300
Circuit Length = 2.9689 miles
Start: 10:10 Flag 10:24 End: 10:26

BMCRC - MRO Championships 2014 - Rnd 8 @ Snetterton 300

Morello Services MRO Powerbikes inc Clubman & Rookie 1000

RACE 2 - LAP ANALYSIS

DIFF = Difference To Personal Best Lap

7 -	2:01.334 **(3)**	0.728	88.08	10:24:59.154

P13 88 Adam FOSTER

LAP	LAP TIME	DIFF	MPH	TIME OF DAY
1 -	2:10.794	10.049	81.71	10:12:48.890
2 -	2:02.811	2.066	87.02	10:14:51.701
3 -	2:01.965	1.220	87.63	10:16:53.666
4 -	2:01.847	1.102	87.71	10:18:55.513
5 -	2:01.476 **(2)**	0.731	87.98	10:20:56.989
6 -	2:01.588 **(3)**	0.843	87.90	10:22:58.577
7 -	***2:00.745*** **(1)**		***88.51***	***10:24:59.322***

P14 92 Mark SYKES

LAP	LAP TIME	DIFF	MPH	TIME OF DAY
1 -	2:15.311	13.835	78.98	10:12:53.407
2 -	2:04.575	3.099	85.79	10:14:57.982
3 -	2:01.877	0.401	87.69	10:16:59.859
4 -	2:01.581 **(2)**	0.105	87.90	10:19:01.440
5 -	2:02.001	0.525	87.60	10:21:03.441
6 -	***2:01.476*** **(1)**		***87.98***	***10:23:04.917***
7 -	2:01.804 **(3)**	0.328	87.74	10:25:06.721

P15 37 Aldo MORELLO

LAP	LAP TIME	DIFF	MPH	TIME OF DAY
1 -	2:11.479	8.671	81.29	10:12:49.575
2 -	2:03.296 **(2)**	0.488	86.68	10:14:52.871
3 -	2:03.447	0.639	86.58	10:16:56.318
4 -	2:03.831	1.023	86.31	10:19:00.149
5 -	***2:02.808*** **(1)**		***87.03***	***10:21:02.957***
6 -	2:03.413 **(3)**	0.605	86.60	10:23:06.370
7 -	2:03.780	0.972	86.34	10:25:10.150

P16 40 Martin RONALDSON

LAP	LAP TIME	DIFF	MPH	TIME OF DAY
1 -	2:11.837	9.125	81.07	10:12:49.933
2 -	2:03.100 **(2)**	0.388	86.82	10:14:53.033
3 -	2:03.213	0.501	86.74	10:16:56.246
4 -	2:03.121 **(3)**	0.409	86.80	10:18:59.367
5 -	***2:02.712*** **(1)**		***87.09***	***10:21:02.079***
6 -	2:03.630	0.918	86.45	10:23:05.709
7 -	2:04.482	1.770	85.86	10:25:10.191

P17 71 Colin CLUNE

LAP	LAP TIME	DIFF	MPH	TIME OF DAY
1 -	2:15.956	13.465	78.61	10:12:54.052
2 -	2:06.550	4.059	84.45	10:15:00.602
3 -	2:05.022	2.531	85.48	10:17:05.624
4 -	***2:02.491*** **(1)**		***87.25***	***10:19:08.115***
5 -	2:02.939 **(3)**	0.448	86.93	10:21:11.054
6 -	2:03.059	0.568	86.85	10:23:14.113
7 -	2:02.853 **(2)**	0.362	86.99	10:25:16.966

P18 17 Lukas ZUCHOWSKI

LAP	LAP TIME	DIFF	MPH	TIME OF DAY
1 -	2:17.686	14.733	77.62	10:12:55.782
2 -	2:05.333	2.380	85.27	10:15:01.115
3 -	2:04.541 **(3)**	1.588	85.81	10:17:05.656
4 -	2:06.149	3.196	84.72	10:19:11.805
5 -	***2:02.953*** **(1)**		***86.92***	***10:21:14.758***

DIFF = Difference To Personal Best Lap

6 -	2:04.597	1.644	85.78	10:23:19.355
7 -	2:04.219 **(2)**	1.266	86.04	10:25:23.574

P19 58 Vince BUTLER

LAP	LAP TIME	DIFF	MPH	TIME OF DAY
1 -	2:14.529	9.682	79.44	10:12:52.625
2 -	***2:04.847*** **(1)**		***85.60***	***10:14:57.472***
3 -	2:05.101	0.254	85.43	10:17:02.573
4 -	2:05.849	1.002	84.92	10:19:08.422
5 -	2:05.092 **(3)**	0.245	85.44	10:21:13.514
6 -	2:05.823	0.976	84.94	10:23:19.337
7 -	2:04.859 **(2)**	0.012	85.60	10:25:24.196

P20 46 Simon GATES

LAP	LAP TIME	DIFF	MPH	TIME OF DAY
1 -	2:16.569	13.796	78.26	10:12:54.665
2 -	2:06.213	3.440	84.68	10:15:00.878
3 -	2:05.014 **(3)**	2.241	85.49	10:17:05.892
4 -	2:06.969	4.196	84.17	10:19:12.861
5 -	2:05.328	2.555	85.28	10:21:18.189
6 -	***2:02.773*** **(1)**		***87.05***	***10:23:20.962***
7 -	2:03.656 **(2)**	0.883	86.43	10:25:24.618

P21 8 Paul DAWSON

LAP	LAP TIME	DIFF	MPH	TIME OF DAY
1 -	2:20.296	18.262	76.18	10:12:58.392
2 -	2:03.873 **(2)**	1.839	86.28	10:15:02.265
3 -	2:05.031	2.997	85.48	10:17:07.296
4 -	2:05.163	3.129	85.39	10:19:12.459
5 -	2:05.794	3.760	84.96	10:21:18.253
6 -	2:04.433 **(3)**	2.399	85.89	10:23:22.686
7 -	***2:02.034*** **(1)**		***87.58***	***10:25:24.720***

P22 31 Jack CROUCHER

LAP	LAP TIME	DIFF	MPH	TIME OF DAY
1 -	2:20.592	18.983	76.02	10:12:58.688
2 -	2:07.238	5.629	84.00	10:15:05.926
3 -	2:05.674	4.065	85.04	10:17:11.600
4 -	2:05.194	3.585	85.37	10:19:16.794
5 -	2:03.890 **(3)**	2.281	86.27	10:21:20.684
6 -	2:03.154 **(2)**	1.545	86.78	10:23:23.838
7 -	***2:01.609*** **(1)**		***87.88***	***10:25:25.447***

P23 63 Keith HATTON

LAP	LAP TIME	DIFF	MPH	TIME OF DAY
1 -	2:17.718	13.801	77.60	10:12:55.814
2 -	2:06.023	2.106	84.81	10:15:01.837
3 -	2:04.872 **(2)**	0.955	85.59	10:17:06.709
4 -	2:06.613	2.696	84.41	10:19:13.322
5 -	2:05.933	2.016	84.87	10:21:19.255
6 -	2:05.350 **(3)**	1.433	85.26	10:23:24.605
7 -	***2:03.917*** **(1)**		***86.25***	***10:25:28.522***

P24 87 Craig BAKER

LAP	LAP TIME	DIFF	MPH	TIME OF DAY
1 -	2:15.619	10.714	78.80	10:12:53.715
2 -	2:06.539	1.634	84.46	10:15:00.254
3 -	2:05.333 **(2)**	0.428	85.27	10:17:05.587
4 -	2:06.714	1.809	84.34	10:19:12.301

Weather / Track : Cloudy / Dry

Snetterton 300
Circuit Length = 2.9689 miles
Start: 10:10 Flag 10:24 End: 10:26

BMCRC - MRO Championships 2014 - Rnd 8 @ Snetterton 300

Morello Services MRO Powerbikes inc Clubman & Rookie 1000

RACE 2 - LAP ANALYSIS

DIFF = Difference To Personal Best Lap

5 -	2:05.720 **(3)**	0.815	85.01	10:21:18.021
6 -	2:05.734	0.829	85.00	10:23:23.755
7 -	***2:04.905*** **(1)**		***85.56***	***10:25:28.660***

P25 276 Andrew DUNTHORNE

LAP	LAP TIME	DIFF	MPH	TIME OF DAY
1 -	2:22.876	19.735	74.80	10:13:00.972
2 -	2:05.896	2.755	84.89	10:15:06.868
3 -	2:06.179	3.038	84.70	10:17:13.047
4 -	2:04.690	1.549	85.71	10:19:17.737
5 -	2:04.588 **(3)**	1.447	85.78	10:21:22.325
6 -	2:03.927 **(2)**	0.786	86.24	10:23:26.252
7 -	***2:03.141*** **(1)**		***86.79***	***10:25:29.393***

P26 38 Daniel LAWLOR

LAP	LAP TIME	DIFF	MPH	TIME OF DAY
1 -	2:22.967	19.514	74.75	10:13:01.063
2 -	2:06.832	3.379	84.26	10:15:07.895
3 -	2:05.655	2.202	85.05	10:17:13.550
4 -	2:04.730	1.277	85.68	10:19:18.280
5 -	2:04.235 **(3)**	0.782	86.03	10:21:22.515
6 -	2:04.209 **(2)**	0.756	86.04	10:23:26.724
7 -	***2:03.453*** **(1)**		***86.57***	***10:25:30.177***

P27 79 Rodney HACLIN

LAP	LAP TIME	DIFF	MPH	TIME OF DAY
1 -	2:23.317	17.670	74.57	10:13:01.413
2 -	2:10.741	5.094	81.75	10:15:12.154
3 -	2:06.877	1.230	84.23	10:17:19.031
4 -	2:06.359 **(3)**	0.712	84.58	10:19:25.390
5 -	2:05.739 **(2)**	0.092	85.00	10:21:31.129
6 -	2:08.044	2.397	83.47	10:23:39.173
7 -	***2:05.647*** **(1)**		***85.06***	***10:25:44.820***

P28 85 John DAVIS

LAP	LAP TIME	DIFF	MPH	TIME OF DAY
1 -	2:18.574	11.167	77.12	10:12:56.670
2 -	2:07.884 **(3)**	0.477	83.57	10:15:04.554
3 -	2:10.629	3.222	81.82	10:17:15.183
4 -	***2:07.407*** **(1)**		***83.88***	***10:19:22.590***
5 -	2:08.369	0.962	83.26	10:21:30.959
6 -	2:07.555 **(2)**	0.148	83.79	10:23:38.514
7 -	2:08.208	0.801	83.36	10:25:46.722

P29 131 Danny McCARTNEY

LAP	LAP TIME	DIFF	MPH	TIME OF DAY
1 -	2:18.854	11.372	76.97	10:12:56.950
2 -	2:07.865 **(2)**	0.383	83.58	10:15:04.815
3 -	2:08.743	1.261	83.01	10:17:13.558
4 -	2:08.302 **(3)**	0.820	83.30	10:19:21.860
5 -	2:08.526	1.044	83.15	10:21:30.386
6 -	2:09.112	1.630	82.78	10:23:39.498
7 -	***2:07.482*** **(1)**		***83.83***	***10:25:46.980***

P30 39 Antony COPLEY

LAP	LAP TIME	DIFF	MPH	TIME OF DAY
1 -	2:20.625	12.068	76.00	10:12:58.721
2 -	2:13.799	5.242	79.88	10:15:12.520
3 -	2:11.669	3.112	81.17	10:17:24.189

DIFF = Difference To Personal Best Lap

4 -	2:10.608 **(3)**	2.051	81.83	10:19:34.797
5 -	2:10.587 **(2)**	2.030	81.84	10:21:45.384
6 -	***2:08.557*** **(1)**		***83.13***	***10:23:53.941***
7 -	2:11.105	2.548	81.52	10:26:05.046

P31 25 Matt BEALE

LAP	LAP TIME	DIFF	MPH	TIME OF DAY
1 -	2:26.903	16.613	72.75	10:13:04.999
2 -	2:10.311 **(2)**	0.021	82.01	10:15:15.310
3 -	2:10.845 **(3)**	0.555	81.68	10:17:26.155
4 -	***2:10.290*** **(1)**		***82.03***	***10:19:36.445***
5 -	2:15.003	4.713	79.16	10:21:51.448
6 -	2:13.648	3.358	79.97	10:24:05.096
7 -	2:13.415	3.125	80.11	10:26:18.511

P32 140 Daniel SALES

LAP	LAP TIME	DIFF	MPH	TIME OF DAY
1 -	2:25.673	14.682	73.37	10:13:03.769
2 -	2:14.797	3.806	79.29	10:15:18.566
3 -	2:13.818	2.827	79.87	10:17:32.384
4 -	***2:10.991*** **(1)**		***81.59***	***10:19:43.375***
5 -	2:12.526 **(3)**	1.535	80.64	10:21:55.901
6 -	2:13.136	2.145	80.27	10:24:09.037
7 -	2:11.315 **(2)**	0.324	81.39	10:26:20.352

P33 43 Julian ENTICKNAP

LAP	LAP TIME	DIFF	MPH	TIME OF DAY
1 -	2:23.114	10.881	74.68	10:13:01.210
2 -	2:12.902 **(2)**	0.669	80.42	10:15:14.112
3 -	2:15.204	2.971	79.05	10:17:29.316
4 -	***2:12.233*** **(1)**		***80.82***	***10:19:41.549***
5 -	2:14.145	1.912	79.67	10:21:55.694
6 -	2:14.421	2.188	79.51	10:24:10.115
7 -	2:13.089 **(3)**	0.856	80.30	10:26:23.204

P34 55 Michael COPLEY

LAP	LAP TIME	DIFF	MPH	TIME OF DAY
1 -	2:27.833	14.869	72.29	10:13:05.929
2 -	2:13.322 **(3)**	0.358	80.16	10:15:19.251
3 -	2:14.305	1.341	79.58	10:17:33.556
4 -	2:13.354	0.390	80.14	10:19:46.910
5 -	2:13.110 **(2)**	0.146	80.29	10:22:00.020
6 -	***2:12.964*** **(1)**		***80.38***	***10:24:12.984***
7 -	2:16.877	3.913	78.08	10:26:29.861

P35 5 Nick BISHOP

LAP	LAP TIME	DIFF	MPH	TIME OF DAY
1 -	2:29.004	14.937	71.72	10:13:07.100
2 -	***2:14.067*** **(1)**		***79.72***	***10:15:21.167***
3 -	2:14.806 **(3)**	0.739	79.28	10:17:35.973
4 -	2:14.929	0.862	79.21	10:19:50.902
5 -	2:14.491 **(2)**	0.424	79.47	10:22:05.393
6 -	2:15.208	1.141	79.04	10:24:20.601

P36 7 Mike SMITH

LAP	LAP TIME	DIFF	MPH	TIME OF DAY
1 -	2:05.750	8.704	84.99	10:12:43.846
2 -	1:57.256 **(2)**	0.210	91.15	10:14:41.102
3 -	***1:57.046*** **(1)**		***91.31***	***10:16:38.148***

Weather / Track : Cloudy / Dry

Snetterton 300
Circuit Length = 2.9689 miles
Start: 10:10 Flag 10:24 End: 10:26

BMCRC - MRO Championships 2014 - Rnd 8 @ Snetterton 300

Morello Services MRO Powerbikes inc Clubman & Rookie 1000

RACE 2 - LAP ANALYSIS

DIFF = Difference To Personal Best Lap

4 -	1:57.321 **(3)**	0.275	91.10	10:18:35.469
5 -	1:58.107	1.061	90.49	10:20:33.576
6 -	1:57.596	0.550	90.88	10:22:31.172

P37 47 Daryl DANCE

LAP	LAP TIME	DIFF	MPH	TIME OF DAY
1 -	2:05.568 **(3)**	6.680	85.11	10:12:43.664
2 -	***1:58.888*** **(1)**		***89.90***	***10:14:42.552***
3 -	1:59.271 **(2)**	0.383	89.61	10:16:41.823

P38 2 Scott HILLIARD

LAP	LAP TIME	DIFF	MPH	TIME OF DAY
1 -	2:16.229 **(3)**	10.017	78.45	10:12:54.325
2 -	2:07.052 **(2)**	0.840	84.12	10:15:01.377
3 -	***2:06.212*** **(1)**		***84.68***	***10:17:07.589***

Weather / Track : Cloudy / Dry

Snetterton 300
Circuit Length = 2.9689 miles
Start: 10:10 Flag 10:24 End: 10:26

BMCRC - MRO Championships 2014 - Rnd 8 @ Snetterton 300

Morello Services MRO Powerbikes inc Clubman & Rookie 1000

RACE 10 - GRID



Snetterton 300
Circuit Length = 2.9689 miles

These results are provisional until the conclusion of any judicial and technical matters.

Clerk Of Course :		Timekeeper :

Results can be found at www.tsl-timing.com

Printed - 10:28 Sunday, 07 September 2014

BMCRC - MRO Championships 2014 - Rnd 8 @ Snetterton 300

Morello Services MRO Powerbikes inc Clubman & Rookie 1000

RACE 10 - CLASSIFICATION

POS	NO	CL	PIC	NAME	ENTRY	LAPS	TIME	GAP	DIFF	MPH	BEST	ON
1	**1**		1	Peter BAKER	Kawasaki -	**7**	13:26.797			92.73	**1:53.947**	6
2	**155**		2	Steve SMITH	BMW - Walkers	**7**	13:32.853	**6.056**	6.056	92.04	**1:54.233**	3
3	**29**		3	Mark LISTER	Kawasaki - Team LCS	**7**	13:38.488	**11.691**	5.635	91.40	**1:55.927**	5
4	**121**	C	1	Roger MARSH	Kawasaki - RM Cycles	**7**	13:45.725	**18.928**	7.237	90.60	**1:56.613**	2
5	**30**	C	2	Michael HONEY	Suzuki - Digital Barriers	**7**	13:48.731	**21.934**	3.006	90.27	**1:56.726**	4
6	**76**		4	Jason BYARD	Suzuki - May Constuction	**7**	13:50.036	**23.239**	1.305	90.13	**1:56.808**	7
7	**3**		5	Colin PARKER	Kawasaki - Global Robots	**7**	13:50.391	**23.594**	0.355	90.09	**1:57.002**	7
8	**7**		6	Mike SMITH	Honda -	**7**	13:56.784	**29.987**	6.393	89.40	**1:58.178**	3
9	**110**		7	Steve MURPHY	Kawasaki -	**7**	13:56.978	**30.181**	0.194	89.38	**1:58.102**	4
10	**70**		8	Greg GILFILLAN	Suzuki -	**7**	13:59.707	**32.910**	2.729	89.09	**1:57.509**	6
11	**24**	C	3	Alan SMITH	Kawasaki -	**7**	14:12.559	**45.762**	12.852	87.75	**2:00.034**	5
12	**18**		9	Dave GOWAN	Yamaha -	**7**	14:19.694	**52.897**	7.135	87.02	**1:59.131**	5
13	**23**	C	4	Mark FINCHAM	BMW - Eurotech/Bikesure	**7**	14:19.733	**52.936**	0.039	87.02	**2:00.352**	2
14	**92**	R	1	Mark SYKES	Suzuki - Sykes Roofing/Tech 3	**7**	14:23.913	**57.116**	4.180	86.60	**2:01.637**	2
15	**8**		10	Paul DAWSON	Kawasaki -	**7**	14:25.684	**58.887**	1.771	86.42	**2:01.735**	7
16	**88**	C	5	Adam FOSTER	Honda -	**7**	14:26.074	**59.277**	0.390	86.38	**2:01.447**	6
17	**31**	R	2	Jack CROUCHER	Kawasaki -	**7**	14:29.588	**1:02.791**	3.514	86.03	**2:01.800**	7
18	**37**	R	3	Aldo MORELLO	BMW - Morello Motorcycles	**7**	14:29.753	**1:02.956**	0.165	86.02	**2:01.355**	5
19	**14**	C	6	Bryan PARISH	Kawasaki - Allcool/Genstar	**7**	14:34.389	**1:07.592**	4.636	85.56	**2:00.913**	4
20	**46**	C	7	Simon GATES	Yamaha - Team FATI Yamaha	**7**	14:35.878	**1:09.081**	1.489	85.41	**2:03.041**	2
21	**40**	R	4	Martin RONALDSON	Kawasaki -	**7**	14:38.210	**1:11.413**	2.332	85.19	**2:02.554**	7
22	**58**	C	8	Vince BUTLER	Yamaha - 3VK	**7**	14:40.846	**1:14.049**	2.636	84.93	**2:03.532**	7
23	**71**	C	9	Colin CLUNE	Yamaha -	**7**	14:41.162	**1:14.365**	0.316	84.90	**2:03.073**	7
24	**276**	R	5	Andrew DUNTHORNE	Yamaha - Carpentry Direct	**7**	14:45.453	**1:18.656**	4.291	84.49	**2:04.153**	7
25	**38**		11	Daniel LAWLOR	Suzuki - May Constuction	**7**	14:45.573	**1:18.776**	0.120	84.48	**2:02.721**	7
26	**17**	R	6	Lukas ZUCHOWSKI	Suzuki -	**7**	14:48.234	**1:21.437**	2.661	84.23	**2:04.477**	4
27	**87**	R	7	Craig BAKER	Yamaha -	**7**	14:52.565	**1:25.768**	4.331	83.82	**2:04.946**	7
28	**79**	R	8	Rodney HACLIN	Suzuki -	**7**	15:11.135	**1:44.338**	18.570	82.11	**2:06.424**	5
29	**131**	R	9	Danny McCARTNEY	Suzuki -	**7**	15:13.361	**1:46.564**	2.226	81.91	**2:07.984**	2
30	**39**	R	10	Antony COPLEY	Kawasaki -	**7**	15:21.841	**1:55.044**	8.480	81.15	**2:08.740**	6
31	**85**	R	11	John DAVIS	Yamaha -	**7**	15:22.625	**1:55.828**	0.784	81.09	**2:09.324**	7
32	**43**	C	10	Julian ENTICKNAP	Suzuki -	**7**	15:36.760	**2:09.963**	14.135	79.86	**2:11.962**	4
33	**140**	R	12	Daniel SALES	Yamaha -	**7**	15:36.962	**2:10.165**	0.202	79.85	**2:11.217**	2
34	**25**	R	13	Matt BEALE	Yamaha -	**7**	15:38.044	**2:11.247**	1.082	79.75	**2:11.521**	4
35	**5**	C	11	Nick BISHOP	Suzuki -	**6**	13:29.230	**1 Lap**	1 Lap	79.24	**2:11.909**	5

NOT CLASSIFIED

DNF	**2**	R		Scott HILLIARD	Honda -	**5**	10:19.298	**2 Laps**	1 Lap	86.29	**2:00.027**	5
DNF	**63**	R		Keith HATTON	BMW -	**3**	6:39.209	**4 Laps**	2 Laps	80.31	**2:06.793**	2
DNF	**44**	R		Kevan BARRETT	Yamaha - LKJ Contracts	**1**	2:38.756	**6 Laps**	2 Laps	67.32	**2:38.756**	1

FASTEST LAP

1		Peter BAKER	Kawasaki -	**6**	1:53.947	93.79 mph	150.95 kph
121	C	Roger MARSH	Kawasaki - RM Cycles	**2**	1:56.613	91.65 mph	147.50 kph
2	R	Scott HILLIARD	Honda -	**5**	2:00.027	89.04 mph	143.30 kph

Weather / Track : Cloudy / Dry

These results are provisional until the conclusion of any judicial and technical matters.

Snetterton 300
Circuit Length = 2.9689 miles
Start: 14:04 Flag 14:18 End: 14:20

Clerk Of Course :		Timekeeper :

Results can be found at www.tsl-timing.com

Printed - 14:21 Sunday, 07 September 2014

BMCRC - MRO Championships 2014 - Rnd 8 @ Snetterton 300

Morello Services MRO Powerbikes inc Clubman & Rookie 1000

RACE 10 - LAP CHART

LAP 1 @ 14:06:40.652

NO	BEHIND	LAP TIME
1		2:00.413
155	0.154	2:00.567
29	0.746	2:01.159
121	1.662	2:02.075
76	3.088	2:03.501
30	3.318	2:03.731
3	3.781	2:04.194
110	4.474	2:04.887
7	5.094	2:05.507
24	6.638	2:07.051
23	7.158	2:07.571
92	8.808	2:09.221
8	9.199	2:09.612
70	9.219	2:09.632
46	10.825	2:11.238
31	10.968	2:11.381
88	11.683	2:12.096
2	12.169	2:12.582
58	13.010	2:13.423
40	13.418	2:13.831
37	15.144	2:15.557
87	15.336	2:15.749
18	15.552	2:15.965
71	16.645	2:17.058
276	17.246	2:17.659
63	17.701	2:18.114
17	18.320	2:18.733
38	18.540	2:18.953
131	18.884	2:19.297
85	20.004	2:20.417
14	21.147	2:21.560
43	21.869	2:22.282
39	22.136	2:22.549
79	22.224	2:22.637
25	24.048	2:24.461
140	24.081	2:24.494
5	25.529	2:25.942
44	38.343	2:38.756

LAP 2 @ 14:08:35.265

NO	BEHIND	LAP TIME
1		1:54.613
155	0.747	1:55.206
29	2.308	1:56.175
121	3.662	1:56.613
76	6.276	1:57.801
30	6.690	1:57.985
3	7.120	1:57.952
110	7.964	1:58.103
7	8.661	1:58.180
24	12.451	2:00.426
23	12.897	2:00.352
70	13.175	1:58.569
92	15.832	2:01.637
8	17.477	2:02.891
46	19.253	2:03.041
31	19.524	2:03.169
88	20.272	2:03.202
2	20.519	2:02.963
37	24.060	2:03.529
18	24.504	2:03.565
40	24.707	2:05.902
58	25.835	2:07.438
87	26.041	2:05.318
71	26.410	2:04.378
276	27.273	2:04.640
14	27.662	2:01.128
17	28.654	2:04.947
63	29.881	2:06.793
38	30.505	2:06.578
131	32.255	2:07.984
85	34.780	2:09.389
79	36.931	2:09.320
39	38.514	2:10.991
43	40.231	2:12.975
140	40.685	2:11.217
25	42.400	2:12.965
5	44.044	2:13.128

LAP 3 @ 14:10:29.658

NO	BEHIND	LAP TIME
1		1:54.393
155	0.587	1:54.233
29	3.951	1:56.036
121	6.562	1:57.293
30	9.993	1:57.696
76	10.431	1:58.548
3	11.018	1:58.291
110	12.038	1:58.467
7	12.446	1:58.178
70	17.261	1:58.479
24	19.123	2:01.065
23	19.537	2:01.033
92	23.671	2:02.232
8	26.718	2:03.634
31	28.139	2:03.008
46	28.188	2:03.328
2	28.324	2:02.198
88	28.531	2:02.652
18	30.792	2:00.681
37	32.347	2:02.680
40	35.141	2:04.827
14	35.178	2:01.909
58	35.942	2:04.500
87	36.970	2:05.322
71	37.404	2:05.387
276	38.131	2:05.251
17	38.874	2:04.613
38	40.895	2:04.783
131	46.858	2:08.996
63	49.790	2:14.302
79	51.171	2:08.633
85	51.806	2:11.419
39	55.216	2:11.095
43	58.093	2:12.255
140	58.485	2:12.193
25	59.780	2:11.773
5	1:02.214	2:12.563

LAP 4 @ 14:12:23.680

NO	BEHIND	LAP TIME
1		1:54.022
155	0.980	1:54.415
29	6.065	1:56.136
121	9.247	1:56.707
30	12.697	1:56.726
76	14.138	1:57.729
3	14.590	1:57.594
110	16.118	1:58.102
7	16.772	1:58.348
70	21.053	1:57.814
24	26.580	2:01.479
23	26.987	2:01.472
92	32.239	2:02.590
2	35.830	2:01.528
8	35.872	2:03.176
18	36.498	1:59.728
31	37.410	2:03.293
88	37.903	2:03.394
46	39.503	2:05.337
37	40.258	2:01.933
14	42.069	2:00.913
40	44.676	2:03.557
58	45.784	2:03.864
71	47.449	2:04.067
276	48.735	2:04.626
17	49.329	2:04.477
38	50.779	2:03.906
87	53.405	2:10.457
131	1:01.482	2:08.646
79	1:04.612	2:07.463
85	1:08.391	2:10.607
39	1:10.058	2:08.864
43	1:16.033	2:11.962
140	1:16.419	2:11.956
25	1:17.279	2:11.521
5	1:21.156	2:12.964

LAP 5 @ 14:14:17.953

NO	BEHIND	LAP TIME
1		1:54.273
155	2.072	1:55.365
29	7.719	1:55.927
121	12.497	1:57.523
30	15.739	1:57.315
76	17.346	1:57.481
3	17.562	1:57.245
110	20.239	1:58.394
7	20.811	1:58.312
70	25.358	1:58.578
24	32.341	2:00.034
23	34.372	2:01.658
92	40.286	2:02.320
18	41.356	1:59.131
2	41.584	2:00.027
8	43.883	2:02.284
88	45.297	2:01.667
31	46.885	2:03.748
37	47.340	2:01.355
46	50.866	2:05.636
14	53.039	2:05.243
40	54.100	2:03.697
58	55.839	2:04.328
71	56.490	2:03.314
276	59.294	2:04.832
17	59.714	2:04.658
38	1:00.221	2:03.715
87	1:04.729	2:05.597
131	1:16.547	2:09.338
79	1:16.763	2:06.424
85	1:25.202	2:11.084
39	1:25.661	2:09.876
43	1:33.914	2:12.154
140	1:33.994	2:11.848
25	1:34.881	2:11.875
5	1:38.792	2:11.909

LAP 6 @ 14:16:11.900

NO	BEHIND	LAP TIME
1		1:53.947
155	3.445	1:55.320
29	9.943	1:56.171
121	16.228	1:57.678
30	19.699	1:57.907
76	21.567	1:58.168
3	21.728	1:58.113
110	25.575	1:59.283
7	25.821	1:58.957
70	28.920	1:57.509
24	39.251	2:00.857
23	43.635	2:03.210
18	47.724	2:00.315
92	48.465	2:02.126
8	52.288	2:02.352
88	52.797	2:01.447
37	55.649	2:02.256
31	56.127	2:03.189
46	1:00.440	2:03.521
14	1:00.517	2:01.425
40	1:03.995	2:03.842
58	1:05.653	2:03.761
71	1:06.428	2:03.885
276	1:09.639	2:04.292
38	1:11.191	2:04.917
17	1:11.310	2:05.543
87	1:15.958	2:05.176
79	1:30.038	2:07.222
131	1:32.106	2:09.506
39	1:40.454	2:08.740
85	1:41.640	2:10.385
43	1:53.056	2:13.089
140	1:53.239	2:13.192
25	1:53.756	2:12.822

LAP 7 @ 14:18:07.036

NO	BEHIND	LAP TIME
1		1:55.136
5	1 Lap	2:12.724
155	6.056	1:57.747
29	11.691	1:56.884
121	18.928	1:57.836
30	21.934	1:57.371
76	23.239	1:56.808
3	23.594	1:57.002
7	29.987	1:59.302
110	30.181	1:59.742
70	32.910	1:59.126
24	45.762	2:01.647
18	52.897	2:00.309
23	52.936	2:04.437
92	57.116	2:03.787
8	58.887	2:01.735
88	59.277	2:01.616
31	1:02.791	2:01.800
37	1:02.956	2:02.443
14	1:07.592	2:02.211
46	1:09.081	2:03.777
40	1:11.413	2:02.554
58	1:14.049	2:03.532
71	1:14.365	2:03.073
276	1:18.656	2:04.153
38	1:18.776	2:02.721
17	1:21.437	2:05.263
87	1:25.768	2:04.946
79	1:44.338	2:09.436
131	1:46.564	2:09.594
39	1:55.044	2:09.726
85	1:55.828	2:09.324
43	2:09.963	2:12.043
140	2:10.165	2:12.062
25	2:11.247	2:12.627

Weather / Track : Cloudy / Dry

Snetterton 300
Circuit Length = 2.9689 miles
Start: 14:04 Flag 14:18 End: 14:20

Results can be found at www.tsl-timing.com

Printed - 14:23 Sunday, 07 September 2014

BMCRC - MRO Championships 2014 - Rnd 8 @ Snetterton 300

Morello Services MRO Powerbikes inc Clubman & Rookie 1000

RACE 10 - LAP ANALYSIS

DIFF = Difference To Personal Best Lap

P1 1 Peter BAKER

LAP	LAP TIME		DIFF	MPH	TIME OF DAY
1 -	2:00.413		6.466	88.76	14:06:40.652
2 -	1:54.613		0.666	93.25	14:08:35.265
3 -	1:54.393		0.446	93.43	14:10:29.658
4 -	1:54.022	(2)	0.075	93.73	14:12:23.680
5 -	1:54.273	(3)	0.326	93.53	14:14:17.953
6 -	***1:53.947***	**(1)**		***93.79***	***14:16:11.900***
7 -	1:55.136		1.189	92.83	14:18:07.036

P2 155 Steve SMITH

LAP	LAP TIME		DIFF	MPH	TIME OF DAY
1 -	2:00.567		6.334	88.64	14:06:40.806
2 -	1:55.206	(3)	0.973	92.77	14:08:36.012
3 -	***1:54.233***	**(1)**		***93.56***	***14:10:30.245***
4 -	1:54.415	(2)	0.182	93.41	14:12:24.660
5 -	1:55.365		1.132	92.64	14:14:20.025
6 -	1:55.320		1.087	92.68	14:16:15.345
7 -	1:57.747		3.514	90.77	14:18:13.092

P3 29 Mark LISTER

LAP	LAP TIME		DIFF	MPH	TIME OF DAY
1 -	2:01.159		5.232	88.21	14:06:41.398
2 -	1:56.175		0.248	91.99	14:08:37.573
3 -	1:56.036	(2)	0.109	92.11	14:10:33.609
4 -	1:56.136	(3)	0.209	92.03	14:12:29.745
5 -	***1:55.927***	**(1)**		***92.19***	***14:14:25.672***
6 -	1:56.171		0.244	92.00	14:16:21.843
7 -	1:56.884		0.957	91.44	14:18:18.727

P4 121 Roger MARSH

LAP	LAP TIME		DIFF	MPH	TIME OF DAY
1 -	2:02.075		5.462	87.55	14:06:42.314
2 -	***1:56.613***	**(1)**		***91.65***	***14:08:38.927***
3 -	1:57.293	(3)	0.680	91.12	14:10:36.220
4 -	1:56.707	(2)	0.094	91.58	14:12:32.927
5 -	1:57.523		0.910	90.94	14:14:30.450
6 -	1:57.678		1.065	90.82	14:16:28.128
7 -	1:57.836		1.223	90.70	14:18:25.964

P5 30 Michael HONEY

LAP	LAP TIME		DIFF	MPH	TIME OF DAY
1 -	2:03.731		7.005	86.38	14:06:43.970
2 -	1:57.985		1.259	90.58	14:08:41.955
3 -	1:57.696		0.970	90.81	14:10:39.651
4 -	***1:56.726***	**(1)**		***91.56***	***14:12:36.377***
5 -	1:57.315	(2)	0.589	91.10	14:14:33.692
6 -	1:57.907		1.181	90.64	14:16:31.599
7 -	1:57.371	(3)	0.645	91.06	14:18:28.970

P6 76 Jason BYARD

LAP	LAP TIME		DIFF	MPH	TIME OF DAY
1 -	2:03.501		6.693	86.54	14:06:43.740
2 -	1:57.801		0.993	90.72	14:08:41.541
3 -	1:58.548		1.740	90.15	14:10:40.089
4 -	1:57.729	(3)	0.921	90.78	14:12:37.818
5 -	1:57.481	(2)	0.673	90.97	14:14:35.299
6 -	1:58.168		1.360	90.44	14:16:33.467
7 -	***1:56.808***	**(1)**		***91.50***	***14:18:30.275***

DIFF = Difference To Personal Best Lap

P7 3 Colin PARKER

LAP	LAP TIME		DIFF	MPH	TIME OF DAY
1 -	2:04.194		7.192	86.05	14:06:44.433
2 -	1:57.952		0.950	90.61	14:08:42.385
3 -	1:58.291		1.289	90.35	14:10:40.676
4 -	1:57.594	(3)	0.592	90.88	14:12:38.270
5 -	1:57.245	(2)	0.243	91.16	14:14:35.515
6 -	1:58.113		1.111	90.49	14:16:33.628
7 -	***1:57.002***	**(1)**		***91.34***	***14:18:30.630***

P8 7 Mike SMITH

LAP	LAP TIME		DIFF	MPH	TIME OF DAY
1 -	2:05.507		7.329	85.15	14:06:45.746
2 -	1:58.180	(2)	0.002	90.43	14:08:43.926
3 -	***1:58.178***	**(1)**		***90.44***	***14:10:42.104***
4 -	1:58.348		0.170	90.31	14:12:40.452
5 -	1:58.312	(3)	0.134	90.33	14:14:38.764
6 -	1:58.957		0.779	89.84	14:16:37.721
7 -	1:59.302		1.124	89.58	14:18:37.023

P9 110 Steve MURPHY

LAP	LAP TIME		DIFF	MPH	TIME OF DAY
1 -	2:04.887		6.785	85.58	14:06:45.126
2 -	1:58.103	(2)	0.001	90.49	14:08:43.229
3 -	1:58.467		0.365	90.21	14:10:41.696
4 -	***1:58.102***	**(1)**		***90.49***	***14:12:39.798***
5 -	1:58.394	(3)	0.292	90.27	14:14:38.192
6 -	1:59.283		1.181	89.60	14:16:37.475
7 -	1:59.742		1.640	89.25	14:18:37.217

P10 70 Greg GILFILLAN

LAP	LAP TIME		DIFF	MPH	TIME OF DAY
1 -	2:09.632		12.123	82.44	14:06:49.871
2 -	1:58.569		1.060	90.14	14:08:48.440
3 -	1:58.479	(3)	0.970	90.21	14:10:46.919
4 -	1:57.814	(2)	0.305	90.71	14:12:44.733
5 -	1:58.578		1.069	90.13	14:14:43.311
6 -	***1:57.509***	**(1)**		***90.95***	***14:16:40.820***
7 -	1:59.126		1.617	89.72	14:18:39.946

P11 24 Alan SMITH

LAP	LAP TIME		DIFF	MPH	TIME OF DAY
1 -	2:07.051		7.017	84.12	14:06:47.290
2 -	2:00.426	(2)	0.392	88.75	14:08:47.716
3 -	2:01.065		1.031	88.28	14:10:48.781
4 -	2:01.479		1.445	87.98	14:12:50.260
5 -	***2:00.034***	**(1)**		***89.04***	***14:14:50.294***
6 -	2:00.857	(3)	0.823	88.43	14:16:51.151
7 -	2:01.647		1.613	87.86	14:18:52.798

P12 18 Dave GOWAN

LAP	LAP TIME		DIFF	MPH	TIME OF DAY
1 -	2:15.965		16.834	78.60	14:06:56.204
2 -	2:03.565		4.434	86.49	14:08:59.769
3 -	2:00.681		1.550	88.56	14:11:00.450
4 -	1:59.728	(2)	0.597	89.26	14:13:00.178
5 -	***1:59.131***	**(1)**		***89.71***	***14:14:59.309***
6 -	2:00.315		1.184	88.83	14:16:59.624

Weather / Track : Cloudy / Dry

Snetterton 300
Circuit Length = 2.9689 miles
Start: 14:04 Flag 14:18 End: 14:20

BMCRC - MRO Championships 2014 - Rnd 8 @ Snetterton 300

Morello Services MRO Powerbikes inc Clubman & Rookie 1000

RACE 10 - LAP ANALYSIS

DIFF = Difference To Personal Best Lap

7 -	2:00.309 **(3)**	1.178	88.83	14:18:59.933

P13 23 Mark FINCHAM

LAP	LAP TIME	DIFF	MPH	TIME OF DAY
1 -	2:07.571	7.219	83.78	14:06:47.810
2 -	***2:00.352*** **(1)**		***88.80***	***14:08:48.162***
3 -	2:01.033 **(2)**	0.681	88.30	14:10:49.195
4 -	2:01.472 **(3)**	1.120	87.98	14:12:50.667
5 -	2:01.658	1.306	87.85	14:14:52.325
6 -	2:03.210	2.858	86.74	14:16:55.535
7 -	2:04.437	4.085	85.89	14:18:59.972

P14 92 Mark SYKES

LAP	LAP TIME	DIFF	MPH	TIME OF DAY
1 -	2:09.221	7.584	82.71	14:06:49.460
2 -	***2:01.637*** **(1)**		***87.86***	***14:08:51.097***
3 -	2:02.232 **(3)**	0.595	87.44	14:10:53.329
4 -	2:02.590	0.953	87.18	14:12:55.919
5 -	2:02.320	0.683	87.37	14:14:58.239
6 -	2:02.126 **(2)**	0.489	87.51	14:17:00.365
7 -	2:03.787	2.150	86.34	14:19:04.152

P15 8 Paul DAWSON

LAP	LAP TIME	DIFF	MPH	TIME OF DAY
1 -	2:09.612	7.877	82.46	14:06:49.851
2 -	2:02.891	1.156	86.97	14:08:52.742
3 -	2:03.634	1.899	86.44	14:10:56.376
4 -	2:03.176	1.441	86.77	14:12:59.552
5 -	2:02.284 **(2)**	0.549	87.40	14:15:01.836
6 -	2:02.352 **(3)**	0.617	87.35	14:17:04.188
7 -	***2:01.735*** **(1)**		***87.79***	***14:19:05.923***

P16 88 Adam FOSTER

LAP	LAP TIME	DIFF	MPH	TIME OF DAY
1 -	2:12.096	10.649	80.91	14:06:52.335
2 -	2:03.202	1.755	86.75	14:08:55.537
3 -	2:02.652	1.205	87.14	14:10:58.189
4 -	2:03.394	1.947	86.61	14:13:01.583
5 -	2:01.667 **(3)**	0.220	87.84	14:15:03.250
6 -	***2:01.447*** **(1)**		***88.00***	***14:17:04.697***
7 -	2:01.616 **(2)**	0.169	87.88	14:19:06.313

P17 31 Jack CROUCHER

LAP	LAP TIME	DIFF	MPH	TIME OF DAY
1 -	2:11.381	9.581	81.35	14:06:51.620
2 -	2:03.169 **(3)**	1.369	86.77	14:08:54.789
3 -	2:03.008 **(2)**	1.208	86.88	14:10:57.797
4 -	2:03.293	1.493	86.68	14:13:01.090
5 -	2:03.748	1.948	86.36	14:15:04.838
6 -	2:03.189	1.389	86.76	14:17:08.027
7 -	***2:01.800*** **(1)**		***87.75***	***14:19:09.827***

P18 37 Aldo MORELLO

LAP	LAP TIME	DIFF	MPH	TIME OF DAY
1 -	2:15.557	14.202	78.84	14:06:55.796
2 -	2:03.529	2.174	86.52	14:08:59.325
3 -	2:02.680	1.325	87.12	14:11:02.005
4 -	2:01.933 **(2)**	0.578	87.65	14:13:03.938
5 -	***2:01.355*** **(1)**		***88.07***	***14:15:05.293***

DIFF = Difference To Personal Best Lap

6 -	2:02.256 **(3)**	0.901	87.42	14:17:07.549
7 -	2:02.443	1.088	87.29	14:19:09.992

P19 14 Bryan PARISH

LAP	LAP TIME	DIFF	MPH	TIME OF DAY
1 -	2:21.560	20.647	75.50	14:07:01.799
2 -	2:01.128 **(2)**	0.215	88.23	14:09:02.927
3 -	2:01.909	0.996	87.67	14:11:04.836
4 -	***2:00.913*** **(1)**		***88.39***	***14:13:05.749***
5 -	2:05.243	4.330	85.33	14:15:10.992
6 -	2:01.425 **(3)**	0.512	88.02	14:17:12.417
7 -	2:02.211	1.298	87.45	14:19:14.628

P20 46 Simon GATES

LAP	LAP TIME	DIFF	MPH	TIME OF DAY
1 -	2:11.238	8.197	81.43	14:06:51.477
2 -	***2:03.041*** **(1)**		***86.86***	***14:08:54.518***
3 -	2:03.328 **(2)**	0.287	86.66	14:10:57.846
4 -	2:05.337	2.296	85.27	14:13:03.183
5 -	2:05.636	2.595	85.07	14:15:08.819
6 -	2:03.521 **(3)**	0.480	86.52	14:17:12.340
7 -	2:03.777	0.736	86.34	14:19:16.117

P21 40 Martin RONALDSON

LAP	LAP TIME	DIFF	MPH	TIME OF DAY
1 -	2:13.831	11.277	79.86	14:06:54.070
2 -	2:05.902	3.348	84.89	14:08:59.972
3 -	2:04.827	2.273	85.62	14:11:04.799
4 -	2:03.557 **(2)**	1.003	86.50	14:13:08.356
5 -	2:03.697 **(3)**	1.143	86.40	14:15:12.053
6 -	2:03.842	1.288	86.30	14:17:15.895
7 -	***2:02.554*** **(1)**		***87.21***	***14:19:18.449***

P22 58 Vince BUTLER

LAP	LAP TIME	DIFF	MPH	TIME OF DAY
1 -	2:13.423	9.891	80.10	14:06:53.662
2 -	2:07.438	3.906	83.86	14:09:01.100
3 -	2:04.500	0.968	85.84	14:11:05.600
4 -	2:03.864 **(3)**	0.332	86.28	14:13:09.464
5 -	2:04.328	0.796	85.96	14:15:13.792
6 -	2:03.761 **(2)**	0.229	86.36	14:17:17.553
7 -	***2:03.532*** **(1)**		***86.52***	***14:19:21.085***

P23 71 Colin CLUNE

LAP	LAP TIME	DIFF	MPH	TIME OF DAY
1 -	2:17.058	13.985	77.98	14:06:57.297
2 -	2:04.378	1.305	85.93	14:09:01.675
3 -	2:05.387	2.314	85.24	14:11:07.062
4 -	2:04.067	0.994	86.14	14:13:11.129
5 -	2:03.314 **(2)**	0.241	86.67	14:15:14.443
6 -	2:03.885 **(3)**	0.812	86.27	14:17:18.328
7 -	***2:03.073*** **(1)**		***86.84***	***14:19:21.401***

P24 276 Andrew DUNTHORNE

LAP	LAP TIME	DIFF	MPH	TIME OF DAY
1 -	2:17.659	13.506	77.64	14:06:57.898
2 -	2:04.640	0.487	85.75	14:09:02.538
3 -	2:05.251	1.098	85.33	14:11:07.789
4 -	2:04.626 **(3)**	0.473	85.76	14:13:12.415

Weather / Track : Cloudy / Dry

Snetterton 300
Circuit Length = 2.9689 miles
Start: 14:04 Flag 14:18 End: 14:20

BMCRC - MRO Championships 2014 - Rnd 8 @ Snetterton 300

Morello Services MRO Powerbikes inc Clubman & Rookie 1000

RACE 10 - LAP ANALYSIS

DIFF = Difference To Personal Best Lap

5 -	2:04.832	0.679	85.61	14:15:17.247
6 -	2:04.292 **(2)**	0.139	85.99	14:17:21.539
7 -	***2:04.153*** **(1)**		***86.08***	***14:19:25.692***

P25 38 Daniel LAWLOR

LAP	LAP TIME	DIFF	MPH	TIME OF DAY
1 -	2:18.953	16.232	76.91	14:06:59.192
2 -	2:06.578	3.857	84.43	14:09:05.770
3 -	2:04.783	2.062	85.65	14:11:10.553
4 -	2:03.906 **(3)**	1.185	86.25	14:13:14.459
5 -	2:03.715 **(2)**	0.994	86.39	14:15:18.174
6 -	2:04.917	2.196	85.56	14:17:23.091
7 -	***2:02.721*** **(1)**		***87.09***	***14:19:25.812***

P26 17 Lukas ZUCHOWSKI

LAP	LAP TIME	DIFF	MPH	TIME OF DAY
1 -	2:18.733	14.256	77.04	14:06:58.972
2 -	2:04.947	0.470	85.54	14:09:03.919
3 -	2:04.613 **(2)**	0.136	85.77	14:11:08.532
4 -	***2:04.477*** **(1)**		***85.86***	***14:13:13.009***
5 -	2:04.658 **(3)**	0.181	85.73	14:15:17.667
6 -	2:05.543	1.066	85.13	14:17:23.210
7 -	2:05.263	0.786	85.32	14:19:28.473

P27 87 Craig BAKER

LAP	LAP TIME	DIFF	MPH	TIME OF DAY
1 -	2:15.749	10.803	78.73	14:06:55.988
2 -	2:05.318 **(3)**	0.372	85.28	14:09:01.306
3 -	2:05.322	0.376	85.28	14:11:06.628
4 -	2:10.457	5.511	81.92	14:13:17.085
5 -	2:05.597	0.651	85.09	14:15:22.682
6 -	2:05.176 **(2)**	0.230	85.38	14:17:27.858
7 -	***2:04.946*** **(1)**		***85.54***	***14:19:32.804***

P28 79 Rodney HACLIN

LAP	LAP TIME	DIFF	MPH	TIME OF DAY
1 -	2:22.637	16.213	74.93	14:07:02.876
2 -	2:09.320	2.896	82.64	14:09:12.196
3 -	2:08.633	2.209	83.08	14:11:20.829
4 -	2:07.463 **(3)**	1.039	83.85	14:13:28.292
5 -	***2:06.424*** **(1)**		***84.54***	***14:15:34.716***
6 -	2:07.222 **(2)**	0.798	84.01	14:17:41.938
7 -	2:09.436	3.012	82.57	14:19:51.374

P29 131 Danny McCARTNEY

LAP	LAP TIME	DIFF	MPH	TIME OF DAY
1 -	2:19.297	11.313	76.72	14:06:59.536
2 -	***2:07.984*** **(1)**		***83.51***	***14:09:07.520***
3 -	2:08.996 **(3)**	1.012	82.85	14:11:16.516
4 -	2:08.646 **(2)**	0.662	83.08	14:13:25.162
5 -	2:09.338	1.354	82.63	14:15:34.500
6 -	2:09.506	1.522	82.52	14:17:44.006
7 -	2:09.594	1.610	82.47	14:19:53.600

P30 39 Antony COPLEY

LAP	LAP TIME	DIFF	MPH	TIME OF DAY
1 -	2:22.549	13.809	74.97	14:07:02.788
2 -	2:10.991	2.251	81.59	14:09:13.779
3 -	2:11.095	2.355	81.52	14:11:24.874

DIFF = Difference To Personal Best Lap

4 -	2:08.864 **(2)**	0.124	82.94	14:13:33.738
5 -	2:09.876	1.136	82.29	14:15:43.614
6 -	***2:08.740*** **(1)**		***83.02***	***14:17:52.354***
7 -	2:09.726 **(3)**	0.986	82.38	14:20:02.080

P31 85 John DAVIS

LAP	LAP TIME	DIFF	MPH	TIME OF DAY
1 -	2:20.417	11.093	76.11	14:07:00.656
2 -	2:09.389 **(2)**	0.065	82.60	14:09:10.045
3 -	2:11.419	2.095	81.32	14:11:21.464
4 -	2:10.607	1.283	81.83	14:13:32.071
5 -	2:11.084	1.760	81.53	14:15:43.155
6 -	2:10.385 **(3)**	1.061	81.97	14:17:53.540
7 -	***2:09.324*** **(1)**		***82.64***	***14:20:02.864***

P32 43 Julian ENTICKNAP

LAP	LAP TIME	DIFF	MPH	TIME OF DAY
1 -	2:22.282	10.320	75.11	14:07:02.521
2 -	2:12.975	1.013	80.37	14:09:15.496
3 -	2:12.255	0.293	80.81	14:11:27.751
4 -	***2:11.962*** **(1)**		***80.99***	***14:13:39.713***
5 -	2:12.154 **(3)**	0.192	80.87	14:15:51.867
6 -	2:13.089	1.127	80.30	14:18:04.956
7 -	2:12.043 **(2)**	0.081	80.94	14:20:16.999

P33 140 Daniel SALES

LAP	LAP TIME	DIFF	MPH	TIME OF DAY
1 -	2:24.494	13.277	73.96	14:07:04.733
2 -	***2:11.217*** **(1)**		***81.45***	***14:09:15.950***
3 -	2:12.193	0.976	80.85	14:11:28.143
4 -	2:11.956 **(3)**	0.739	80.99	14:13:40.099
5 -	2:11.848 **(2)**	0.631	81.06	14:15:51.947
6 -	2:13.192	1.975	80.24	14:18:05.139
7 -	2:12.062	0.845	80.93	14:20:17.201

P34 25 Matt BEALE

LAP	LAP TIME	DIFF	MPH	TIME OF DAY
1 -	2:24.461	12.940	73.98	14:07:04.700
2 -	2:12.965	1.444	80.38	14:09:17.665
3 -	2:11.773 **(2)**	0.252	81.10	14:11:29.438
4 -	***2:11.521*** **(1)**		***81.26***	***14:13:40.959***
5 -	2:11.875 **(3)**	0.354	81.04	14:15:52.834
6 -	2:12.822	1.301	80.46	14:18:05.656
7 -	2:12.627	1.106	80.58	14:20:18.283

P35 5 Nick BISHOP

LAP	LAP TIME	DIFF	MPH	TIME OF DAY
1 -	2:25.942	14.033	73.23	14:07:06.181
2 -	2:13.128	1.219	80.28	14:09:19.309
3 -	2:12.563 **(2)**	0.654	80.62	14:11:31.872
4 -	2:12.964	1.055	80.38	14:13:44.836
5 -	***2:11.909*** **(1)**		***81.02***	***14:15:56.745***
6 -	2:12.724 **(3)**	0.815	80.52	14:18:09.469

P36 2 Scott HILLIARD

LAP	LAP TIME	DIFF	MPH	TIME OF DAY
1 -	2:12.582	12.555	80.61	14:06:52.821
2 -	2:02.963	2.936	86.92	14:08:55.784
3 -	2:02.198 **(3)**	2.171	87.46	14:10:57.982

Weather / Track : Cloudy / Dry

Snetterton 300
Circuit Length = 2.9689 miles
Start: 14:04 Flag 14:18 End: 14:20

BMCRC - MRO Championships 2014 - Rnd 8 @ Snetterton 300

Morello Services MRO Powerbikes inc Clubman & Rookie 1000

RACE 10 - LAP ANALYSIS

DIFF = Difference To Personal Best Lap

4 -	2:01.528 **(2)**	1.501	87.94	14:12:59.510
5 -	***2:00.027*** **(1)**		***89.04***	***14:14:59.537***

P37 63 Keith HATTON

LAP	LAP TIME	DIFF	MPH	TIME OF DAY
1 -	2:18.114 **(3)**	11.321	77.38	14:06:58.353
2 -	***2:06.793*** **(1)**		***84.29***	***14:09:05.146***
3 -	2:14.302 **(2)**	7.509	79.58	14:11:19.448

P38 44 Kevan BARRETT

LAP	LAP TIME	DIFF	MPH	TIME OF DAY
1 -	***2:38.756*** **(1)**		***67.32***	***14:07:18.995***

Weather / Track : Cloudy / Dry

Snetterton 300
Circuit Length = 2.9689 miles
Start: 14:04 Flag 14:18 End: 14:20

BMCRC Rookie Minitwins & BMCRC Rookie 400

Snetterton 300

6th & 7th September 2014

Results Provided by Timing Solutions Ltd
www.tsl-timing.com

BMCRC - MRO Championships 2014 - Rnd 8 @ Snetterton 300

BMCRC Rookie Minitwins

QUALIFYING - CLASSIFICATION

POS	NO	CL	PIC	NAME	ENTRY	TIME	ON	LAPS	GAP	DIFF	MPH
1	**777**	RMT	1	**Mason WILLIAMS**	Suzuki -	**2:07.806**	5	6			83.62
2	**139**	RMT	2	**Byron KIRK**	Suzuki -	**2:08.810**	4	6	**1.004**	1.004	82.97
3	**55**	RMT	3	**Stuart HILL**	Suzuki - Motobreak/Jap4Performance	**2:09.375**	5	6	**1.569**	0.565	82.61
4	**120**	RMT	4	**Ben BODY**	Suzuki -	**2:09.746**	6	6	**1.940**	0.371	82.37
5	**94**	RMT	14	**Oliver READ**	Suzuki - Dad	**2:10.908**	3	6	**3.102**	1.162	81.64
6	**65**	RMT	15	**Richard BUTT**	Suzuki - KJ Shelley Builders	**2:11.127**	6	6	**3.321**	0.219	81.50
7	**58**	RMT	16	**Steve COSTIN**	Suzuki -	**2:11.309**	4	6	**3.503**	0.182	81.39
8	**7**	RMT	8	**Richard HICKLING**	Suzuki -	**2:11.792**	6	6	**3.986**	0.483	81.09
9	**118**	RMT	23	**James PLUMMER**	Suzuki -	**2:13.858**	4	4	**6.052**	2.066	79.84
10	**48**	RMT	10	**Shaun WALLIS**	Suzuki -	**2:17.851**	4	6	**10.045**	3.993	77.53
11	**11**	RMT	11	**Paul TAFFURELLI**	Suzuki - Jesfer Technology	**2:19.975**	4	6	**12.169**	2.124	76.35
12	**72**	RMT	12	**Kevin MILLER**	Suzuki - Simon & Alexa Bisson	**2:20.540**	2	6	**12.734**	0.565	76.05
13	**87**	RMT	13	**Tristan REVELL**	Suzuki -	**2:20.936**	4	4	**13.130**	0.396	75.83
14	**38**	RMT	14	**Bob COUCHMAN**	Suzuki -	**2:31.698**	3	5	**23.892**	10.762	70.45
15	**44**	RMT	15	**Peter DAVIES**	Suzuki -	**2:32.774**	1	1	**24.968**	1.076	69.96
16	**22**	RMT	16	**Darren DOWDS**	Suzuki -	**2:34.703**	1	1	**26.897**	1.929	69.08

Weather / Track : Cloudy / Dry

These results are provisional until the conclusion of any judicial and technical matters.

Snetterton 300
Circuit Length = 2.9689 miles
Start: 10:06 Flag 10:20 End: 10:22

Clerk Of Course :		Timekeeper :

Results can be found at www.tsl-timing.com

Printed - 10:26 Saturday, 06 September 2014

TSL SPORTS TIMING
TIMING SOLUTIONS LTD

BMCRC - MRO Championships 2014 - Rnd 8 @ Snetterton 300

BMCRC Rookie Minitwins

QUALIFYING - LAP ANALYSIS

DIFF = Difference To Personal Best Lap

P1 777 Mason WILLIAMS

LAP	LAP TIME		DIFF	MPH	TIME OF DAY
1 -	2:16.001		8.195	78.58	10:09:28.981
2 -	2:10.353		2.547	81.99	10:11:39.334
3 -	2:09.099	(3)	1.293	82.78	10:13:48.433
4 -	2:09.420		1.614	82.58	10:15:57.853
5 -	***2:07.806***	**(1)**		***83.62***	***10:18:05.659***
6 -	2:08.596	**(2)**	0.790	83.11	10:20:14.255

P2 139 Byron KIRK

LAP	LAP TIME		DIFF	MPH	TIME OF DAY
1 -	2:22.297		13.487	75.11	10:09:37.599
2 -	2:11.478		2.668	81.29	10:11:49.077
3 -	2:09.434	**(2)**	0.624	82.57	10:13:58.511
4 -	***2:08.810***	**(1)**		***82.97***	***10:16:07.321***
5 -	2:09.846	**(3)**	1.036	82.31	10:18:17.167
6 -	2:15.350		6.540	78.96	10:20:32.517

P3 55 Stuart HILL

LAP	LAP TIME		DIFF	MPH	TIME OF DAY
1 -	2:15.727		6.352	78.74	10:09:25.818
2 -	2:11.183		1.808	81.47	10:11:37.001
3 -	2:10.826		1.451	81.69	10:13:47.827
4 -	2:09.609	**(2)**	0.234	82.46	10:15:57.436
5 -	***2:09.375***	**(1)**		***82.61***	***10:18:06.811***
6 -	2:10.430	**(3)**	1.055	81.94	10:20:17.241

P4 120 Ben BODY

LAP	LAP TIME		DIFF	MPH	TIME OF DAY
1 -	2:18.954		9.208	76.91	10:09:31.982
2 -	2:10.282	**(3)**	0.536	82.03	10:11:42.264
3 -	2:09.819	**(2)**	0.073	82.33	10:13:52.083
4 -	2:10.926		1.180	81.63	10:16:03.009
5 -	2:10.649		0.903	81.80	10:18:13.658
6 -	***2:09.746***	**(1)**		***82.37***	***10:20:23.404***

P5 94 Oliver READ

LAP	LAP TIME		DIFF	MPH	TIME OF DAY
1 -	2:14.933		4.025	79.21	10:09:47.251
2 -	2:11.253	**(2)**	0.345	81.43	10:11:58.504
3 -	***2:10.908***	**(1)**		***81.64***	***10:14:09.412***
4 -	2:12.411		1.503	80.71	10:16:21.823
5 -	2:12.516		1.608	80.65	10:18:34.339
6 -	2:12.152	**(3)**	1.244	80.87	10:20:46.491

P6 65 Richard BUTT

LAP	LAP TIME		DIFF	MPH	TIME OF DAY
1 -	2:26.702		15.575	72.85	10:09:43.318
2 -	2:15.165		4.038	79.07	10:11:58.483
3 -	2:12.582	**(3)**	1.455	80.61	10:14:11.065
4 -	2:12.044	**(2)**	0.917	80.94	10:16:23.109
5 -	2:13.693		2.566	79.94	10:18:36.802
6 -	***2:11.127***	**(1)**		***81.50***	***10:20:47.929***

P7 58 Steve COSTIN

LAP	LAP TIME		DIFF	MPH	TIME OF DAY
1 -	2:22.698		11.389	74.90	10:09:37.265
2 -	2:14.824		3.515	79.27	10:11:52.089

DIFF = Difference To Personal Best Lap

3 -	2:12.358		1.049	80.75	10:14:04.447
4 -	***2:11.309***	**(1)**		***81.39***	***10:16:15.756***
5 -	2:11.424	**(2)**	0.115	81.32	10:18:27.180
6 -	2:12.142	**(3)**	0.833	80.88	10:20:39.322

P8 7 Richard HICKLING

LAP	LAP TIME		DIFF	MPH	TIME OF DAY
1 -	2:48.277		36.485	63.51	10:10:34.512
2 -	2:26.441		14.649	72.98	10:13:00.953
3 -	2:12.109	**(3)**	0.317	80.90	10:15:13.062
4 -	2:11.857	**(2)**	0.065	81.05	10:17:24.919
5 -	2:15.579		3.787	78.83	10:19:40.498
6 -	***2:11.792***	**(1)**		***81.09***	***10:21:52.290***

P9 118 James PLUMMER

LAP	LAP TIME		DIFF	MPH	TIME OF DAY
1 -	2:28.773		14.915	71.84	10:10:04.791
2 -	2:20.384	**(3)**	6.526	76.13	10:12:25.175
3 -	2:15.686	**(2)**	1.828	78.77	10:14:40.861
4 -	***2:13.858***	**(1)**		***79.84***	***10:16:54.719***

P10 48 Shaun WALLIS

LAP	LAP TIME		DIFF	MPH	TIME OF DAY
1 -	2:34.200		16.349	69.31	10:10:15.176
2 -	2:20.044		2.193	76.31	10:12:35.220
3 -	2:19.610	**(3)**	1.759	76.55	10:14:54.830
4 -	***2:17.851***	**(1)**		***77.53***	***10:17:12.681***
5 -	2:23.718		5.867	74.36	10:19:36.399
6 -	2:18.294	**(2)**	0.443	77.28	10:21:54.693

P11 11 Paul TAFFURELLI

LAP	LAP TIME		DIFF	MPH	TIME OF DAY
1 -	2:29.601		9.626	71.44	10:10:06.593
2 -	2:22.082		2.107	75.22	10:12:28.675
3 -	2:21.838		1.863	75.35	10:14:50.513
4 -	***2:19.975***	**(1)**		***76.35***	***10:17:10.488***
5 -	2:21.694	**(3)**	1.719	75.43	10:19:32.182
6 -	2:20.498	**(2)**	0.523	76.07	10:21:52.680

P12 72 Kevin MILLER

LAP	LAP TIME		DIFF	MPH	TIME OF DAY
1 -	2:24.072		3.532	74.18	10:09:36.360
2 -	***2:20.540***	**(1)**		***76.05***	***10:11:56.900***
3 -	2:22.120		1.580	75.20	10:14:19.020
4 -	2:21.535	**(3)**	0.995	75.51	10:16:40.555
5 -	2:21.585		1.045	75.48	10:19:02.140
6 -	2:20.707	**(2)**	0.167	75.95	10:21:22.847

P13 87 Tristan REVELL

LAP	LAP TIME		DIFF	MPH	TIME OF DAY
1 -	2:29.948		9.012	71.27	10:10:04.848
2 -	2:22.798	**(3)**	1.862	74.84	10:12:27.646
3 -	2:21.097	**(2)**	0.161	75.74	10:14:48.743
4 -	***2:20.936***	**(1)**		***75.83***	***10:17:09.679***

P14 38 Bob COUCHMAN

LAP	LAP TIME		DIFF	MPH	TIME OF DAY
1 -	2:39.134		7.436	67.16	10:10:19.321

Weather / Track : Cloudy / Dry

Snetterton 300
Circuit Length = 2.9689 miles
Start: 10:06 Flag 10:20 End: 10:22

BMCRC - MRO Championships 2014 - Rnd 8 @ Snetterton 300

BMCRC Rookie Minitwins

QUALIFYING - LAP ANALYSIS

DIFF = Difference To Personal Best Lap

2 -	2:36.867	5.169	68.13	10:12:56.188
3 -	***2:31.698*** **(1)**		***70.45***	***10:15:27.886***
4 -	2:32.914 **(3)**	1.216	69.89	10:18:00.800
5 -	2:32.476 **(2)**	0.778	70.09	10:20:33.276

P15 44 Peter DAVIES

LAP	LAP TIME	DIFF	MPH	TIME OF DAY
1 -	***2:32.774*** **(1)**		***69.96***	***10:09:48.980***

P16 22 Darren DOWDS

LAP	LAP TIME	DIFF	MPH	TIME OF DAY
1 -	***2:34.703*** **(1)**		***69.08***	***10:09:49.087***

Weather / Track : Cloudy / Dry

Snetterton 300
Circuit Length = 2.9689 miles
Start: 10:06 Flag 10:20 End: 10:22

BMCRC - MRO Championships 2014 - Rnd 8 @ Snetterton 300

BMCRC Rookie 400

QUALIFYING - CLASSIFICATION

POS	NO	CL	PIC	NAME	ENTRY	TIME	ON	LAPS	GAP	DIFF	MPH
1	**143**	R4	1	**Scott PICKLES**	Kawasaki -	**2:15.084**	2	6			79.12
2	**110**	R4	2	**Tim LOOKER**	Kawasaki -	**2:16.281**	4	6	**1.197**	1.197	78.42
3	**84**	R4	3	**Gavin SCHOFIELD**	Honda -	**2:16.756**	3	6	**1.672**	0.475	78.15
4	**176**	R4	4	**Kris FRENCH**	Kawasaki -	**2:17.634**	6	6	**2.550**	0.878	77.65
5	**3**	R4	5	**David COMBRINCK**	Kawasaki -	**2:18.803**	4	5	**3.719**	1.169	77.00
6	**24**	R4	6	**Harley GODZISZ**	Honda - Jon Boy Services	**2:21.950**	3	5	**6.866**	3.147	75.29
7	**16**	R4	7	**Andrew WILKINS**	Honda -	**2:22.343**	6	6	**7.259**	0.393	75.08
8	**187**	R4	8	**Peter HIGGINS**	Kawasaki -	**2:23.222**	4	6	**8.138**	0.879	74.62
9	**165**	R4	9	**Andrew MOXON**	Honda -	**2:24.228**	4	6	**9.144**	1.006	74.10
10	**42**	R4	10	**David ATKINS**	Honda -	**2:27.055**	4	5	**11.971**	2.827	72.68
11	**93**	R4	11	**Monica ISAAC**	Kawasaki - Fins Motorcycles	**2:27.830**	4	5	**12.746**	0.775	72.29
12	**4**	R4	12	**Nigel FRANKLIN**	Kawasaki -	**2:28.275**	4	4	**13.191**	0.445	72.08
13	**88**	R4	13	**Mark THOMPSON**	Kawasaki - Flintstone Tyres/David Simon Tuning	**2:31.385**	1	1	**16.301**	3.110	70.60
14	**95**	R4	14	**Mark MCAINEY**	Suzuki -	**2:32.728**	5	5	**17.644**	1.343	69.98
15	**178**	R4	15	**Richard MORRIS**	Suzuki -	**2:33.803**	4	5	**18.719**	1.075	69.49
16	**123**	R4	16	**Heather BELCHER**	Kawasaki -	**2:50.131**	4	5	**35.047**	16.328	62.82

Snetterton 300
Circuit Length = 2.9689 miles
Start: 10:41 Flag 10:53 End: 10:56

Weather / Track : Cloudy / Dry

These results are provisional until the conclusion of any judicial and technical matters.

Clerk Of Course :		Timekeeper :

Results can be found at www.tsl-timing.com

Printed - 11:04 Saturday, 06 September 2014

TSL SPORTS TIMING
TIMING SOLUTIONS LTD

BMCRC - MRO Championships 2014 - Rnd 8 @ Snetterton 300

BMCRC Rookie 400

QUALIFYING - LAP ANALYSIS

DIFF = Difference To Personal Best Lap

P1 143 Scott PICKLES

LAP	LAP TIME		DIFF	MPH	TIME OF DAY
1 -	2:20.950		5.866	75.82	10:43:31.357
2 -	***2:15.084***	**(1)**		***79.12***	***10:45:46.441***
3 -	2:17.268		2.184	77.86	10:48:03.709
4 -	2:16.636	**(2)**	1.552	78.22	10:50:20.345
5 -	2:17.446		2.362	77.76	10:52:37.791
6 -	2:16.883	**(3)**	1.799	78.08	10:54:54.674

P2 110 Tim LOOKER

LAP	LAP TIME		DIFF	MPH	TIME OF DAY
1 -	2:35.852		19.571	68.57	10:44:01.071
2 -	2:22.010		5.729	75.26	10:46:23.081
3 -	2:18.767		2.486	77.02	10:48:41.848
4 -	***2:16.281***	**(1)**		***78.42***	***10:50:58.129***
5 -	2:17.724	**(3)**	1.443	77.60	10:53:15.853
6 -	2:17.130	**(2)**	0.849	77.94	10:55:32.983

P3 84 Gavin SCHOFIELD

LAP	LAP TIME		DIFF	MPH	TIME OF DAY
1 -	2:26.081		9.325	73.16	10:43:35.949
2 -	2:18.332		1.576	77.26	10:45:54.281
3 -	***2:16.756***	**(1)**		***78.15***	***10:48:11.037***
4 -	2:17.929	**(3)**	1.173	77.48	10:50:28.966
5 -	2:20.135		3.379	76.26	10:52:49.101
6 -	2:17.440	**(2)**	0.684	77.76	10:55:06.541

P4 176 Kris FRENCH

LAP	LAP TIME		DIFF	MPH	TIME OF DAY
1 -	2:28.911		11.277	71.77	10:43:41.140
2 -	2:19.870		2.236	76.41	10:46:01.010
3 -	2:19.503		1.869	76.61	10:48:20.513
4 -	2:19.152	**(3)**	1.518	76.80	10:50:39.665
5 -	2:18.901	**(2)**	1.267	76.94	10:52:58.566
6 -	***2:17.634***	**(1)**		***77.65***	***10:55:16.200***

P5 3 David COMBRINCK

LAP	LAP TIME		DIFF	MPH	TIME OF DAY
1 -	2:36.421		17.618	68.32	10:43:57.437
2 -	2:22.909		4.106	74.78	10:46:20.346
3 -	2:19.744	**(2)**	0.941	76.48	10:48:40.090
4 -	***2:18.803***	**(1)**		***77.00***	***10:50:58.893***
5 -	2:20.712	**(3)**	1.909	75.95	10:53:19.605

P6 24 Harley GODZISZ

LAP	LAP TIME		DIFF	MPH	TIME OF DAY
1 -	2:24.735		2.785	73.84	10:45:05.941
2 -	2:23.732		1.782	74.36	10:47:29.673
3 -	***2:21.950***	**(1)**		***75.29***	***10:49:51.623***
4 -	2:22.768	**(2)**	0.818	74.86	10:52:14.391
5 -	2:23.162	**(3)**	1.212	74.65	10:54:37.553

P7 16 Andrew WILKINS

LAP	LAP TIME		DIFF	MPH	TIME OF DAY
1 -	2:37.293		14.950	67.95	10:43:58.889
2 -	2:29.341		6.998	71.56	10:46:28.230
3 -	2:23.173	**(3)**	0.830	74.65	10:48:51.403
4 -	2:22.716	**(2)**	0.373	74.89	10:51:14.119

DIFF = Difference To Personal Best Lap

5 -	2:23.712		1.369	74.37	10:53:37.831
6 -	***2:22.343***	**(1)**		***75.08***	***10:56:00.174***

P8 187 Peter HIGGINS

LAP	LAP TIME		DIFF	MPH	TIME OF DAY
1 -	2:34.134		10.912	69.34	10:43:53.289
2 -	2:26.687		3.465	72.86	10:46:19.976
3 -	2:25.787		2.565	73.31	10:48:45.763
4 -	***2:23.222***	**(1)**		***74.62***	***10:51:08.985***
5 -	2:25.002	**(3)**	1.780	73.70	10:53:33.987
6 -	2:24.648	**(2)**	1.426	73.89	10:55:58.635

P9 165 Andrew MOXON

LAP	LAP TIME		DIFF	MPH	TIME OF DAY
1 -	2:38.778		14.550	67.31	10:43:50.351
2 -	2:28.994		4.766	71.73	10:46:19.345
3 -	2:24.643	**(2)**	0.415	73.89	10:48:43.988
4 -	***2:24.228***	**(1)**		***74.10***	***10:51:08.216***
5 -	2:26.182		1.954	73.11	10:53:34.398
6 -	2:24.833	**(3)**	0.605	73.79	10:55:59.231

P10 42 David ATKINS

LAP	LAP TIME		DIFF	MPH	TIME OF DAY
1 -	2:47.417		20.362	63.84	10:44:11.058
2 -	2:31.326	**(3)**	4.271	70.62	10:46:42.384
3 -	2:29.767	**(2)**	2.712	71.36	10:49:12.151
4 -	***2:27.055***	**(1)**		***72.68***	***10:51:39.206***
5 -	2:36.111		9.056	68.46	10:54:15.317

P11 93 Monica ISAAC

LAP	LAP TIME		DIFF	MPH	TIME OF DAY
1 -	2:37.880		10.050	67.69	10:43:52.831
2 -	2:31.600		3.770	70.50	10:46:24.431
3 -	2:29.180	**(3)**	1.350	71.64	10:48:53.611
4 -	***2:27.830***	**(1)**		***72.29***	***10:51:21.441***
5 -	2:28.075	**(2)**	0.245	72.18	10:53:49.516

P12 4 Nigel FRANKLIN

LAP	LAP TIME		DIFF	MPH	TIME OF DAY
1 -	2:38.599		10.324	67.39	10:44:31.478
2 -	2:31.176	**(3)**	2.901	70.69	10:47:02.654
3 -	2:28.844	**(2)**	0.569	71.80	10:49:31.498
4 -	***2:28.275***	**(1)**		***72.08***	***10:51:59.773***

P13 88 Mark THOMPSON

LAP	LAP TIME		DIFF	MPH	TIME OF DAY
1 -	***2:31.385***	**(1)**		***70.60***	***10:43:51.594***

P14 95 Mark MCAINEY

LAP	LAP TIME		DIFF	MPH	TIME OF DAY
1 -	2:43.832		11.104	65.23	10:44:07.047
2 -	2:35.549		2.821	68.71	10:46:42.596
3 -	2:33.306	**(3)**	0.578	69.71	10:49:15.902
4 -	2:33.230	**(2)**	0.502	69.75	10:51:49.132
5 -	***2:32.728***	**(1)**		***69.98***	***10:54:21.860***

Weather / Track : Cloudy / Dry

Snetterton 300
Circuit Length = 2.9689 miles
Start: 10:41 Flag 10:53 End: 10:56

BMCRC - MRO Championships 2014 - Rnd 8 @ Snetterton 300

BMCRC Rookie 400

QUALIFYING - LAP ANALYSIS

DIFF = Difference To Personal Best Lap

P15 178 Richard MORRIS

LAP	LAP TIME	DIFF	MPH	TIME OF DAY
1 -	2:42.582	8.779	65.73	10:43:59.749
2 -	2:35.289 **(3)**	1.486	68.82	10:46:35.038
3 -	2:37.917	4.114	67.68	10:49:12.955
4 -	***2:33.803*** **(1)**		***69.49***	***10:51:46.758***
5 -	2:34.021 **(2)**	0.218	69.39	10:54:20.779

P16 123 Heather BELCHER

LAP	LAP TIME	DIFF	MPH	TIME OF DAY
1 -	3:17.178	27.047	54.20	10:44:37.608
2 -	2:58.362 **(3)**	8.231	59.92	10:47:35.970
3 -	2:55.036 **(2)**	4.905	61.06	10:50:31.006
4 -	***2:50.131*** **(1)**		***62.82***	***10:53:21.137***
5 -	3:00.346	10.215	59.26	10:56:21.483

Weather / Track : Cloudy / Dry

Snetterton 300
Circuit Length = 2.9689 miles
Start: 10:41 Flag 10:53 End: 10:56

BMCRC - MRO Championships 2014 - Rnd 8 @ Snetterton 300

BMCRC Rookie Minitwins & BMCRC Rookie 400

RACE 7 - GRID



Snetterton 300
Circuit Length = 2.9689 miles

These results are provisional until the conclusion of any judicial and technical matters.

Clerk Of Course :		Timekeeper :

Results can be found at www.tsl-timing.com

Printed - 11:09 Saturday, 06 September 2014

BMCRC - MRO Championships 2014 - Rnd 8 @ Snetterton 300

BMCRC Rookie Minitwins & BMCRC Rookie 400

RACE 7 - CLASSIFICATION

CLASS : R4

POS	NO	CL	NAME	ENTRY	LAPS	TIME	GAP	DIFF	MPH	BEST	ON
1	143	R4	Scott PICKLES	Kawasaki -	5	12:11.673			73.03	2:14.301	5
2	110	R4	Tim LOOKER	Kawasaki -	5	12:11.797	1:23.370	0.124	73.02	2:14.260	5
3	3	R4	David COMBRINCK	Kawasaki -	5	12:16.235	1:27.808	4.438	72.58	2:14.833	2
4	84	R4	Gavin SCHOFIELD	Honda -	5	12:25.678	1:37.251	2.221	71.66	2:16.257	3
5	24	R4	Harley GODZISZ	Honda - Jon Boy Services	5	12:31.948	1:43.521	6.270	71.06	2:18.951	4
6	176	R4	Kris FRENCH	Kawasaki -	5	12:34.400	1:45.973	2.452	70.83	2:18.024	4
7	16	R4	Andrew WILKINS	Honda -	5	12:34.939	1:46.512	0.539	70.78	2:18.259	4
8	187	R4	Peter HIGGINS	Kawasaki -	5	12:37.358	1:48.931	1.195	70.56	2:19.924	4
9	4	R4	Nigel FRANKLIN	Kawasaki -	5	12:48.904	2:00.477	11.546	69.50	2:22.560	3
10	165	R4	Andrew MOXON	Honda -	5	12:49.611	2:01.184	0.707	69.43	2:21.468	2
11	93	R4	Monica ISAAC	Kawasaki - Fins Motorcycles	5	13:05.373	2:16.946	15.762	68.04	2:24.859	4
12	42	R4	David ATKINS	Honda -	5	13:11.313	2:22.886	5.940	67.53	2:25.063	4
13	123	R4	Heather BELCHER	Kawasaki -	4	11:48.774	1 Lap	1 Lap	60.31	2:40.641	4
DNF	178	R4	Richard MORRIS	Suzuki -	3	8:25.597	2 Laps	1 Lap	63.41	2:29.038	3
DNF	95	R4	Mark McAINEY	Suzuki -	3	8:25.729	2 Laps	0.132	63.40	2:30.172	3
DNF	88	R4	Mark THOMPSON	Kawasaki - Flintstone Tyres/David Simon Tuning	0						0

CLASS : RMT

POS	NO	CL	NAME	ENTRY	LAPS	TIME	GAP	DIFF	MPH	BEST	ON
1	120	RMT	Ben BODY	Suzuki -	5	10:48.427			82.41	2:07.992	3
2	777	RMT	Mason WILLIAMS	Suzuki -	5	10:48.876	0.449	0.449	82.35	2:07.794	4
3	139	RMT	Byron KIRK	Suzuki -	5	10:53.221	4.794	4.345	81.81	2:08.622	5
4	94	RMT	Oliver READ	Suzuki - Dad	5	10:55.104	6.677	1.883	81.57	2:09.191	5
5	65	RMT	Richard BUTT	Suzuki - KJ Shelley Builders	5	10:58.307	9.880	3.203	81.17	2:10.229	3
6	7	RMT	Richard HICKLING	Suzuki -	5	11:04.467	16.040	6.160	80.42	2:11.131	5
7	58	RMT	Steve COSTIN	Suzuki -	5	11:13.673	25.246	9.206	79.32	2:09.772	2
8	118	RMT	James PLUMMER	Suzuki -	5	11:23.815	35.388	10.142	78.15	2:14.682	4
9	48	RMT	Shaun WALLIS	Suzuki -	5	11:36.697	48.270	12.882	76.70	2:17.336	2
10	11	RMT	Paul TAFFURELLI	Suzuki - Jesfer Technology	5	11:36.773	48.346	0.076	76.69	2:16.363	3
11	72	RMT	Kevin MILLER	Suzuki - Simon & Alexa Bisson	5	11:39.237	50.810	2.464	76.42	2:17.497	4
12	87	RMT	Tristan REVELL	Suzuki -	5	11:40.125	51.698	0.888	76.32	2:17.478	4
13	22	RMT	Darren DOWDS	Suzuki -	5	11:51.236	1:02.809	11.111	75.13	2:20.485	4
14	44	RMT	Peter DAVIES	Suzuki -	5	12:23.457	1:35.030	7.222	71.88	2:22.331	5
15	38	RMT	Bob COUCHMAN	Suzuki -	5	12:36.163	1:47.736	1.224	70.67	2:28.602	4
DNF	55	RMT	Stuart HILL	Suzuki - Motobreak/Jap4Performance	2	4:24.645	3 Laps	1 Lap	80.77	2:09.015	2

FASTEST LAP

777	RMT	Mason WILLIAMS	Suzuki -	4	2:07.794	83.63 mph	134.59 kph	
110	R4	Tim LOOKER	Kawasaki -	5	2:14.260	79.60 mph	128.11 kph	

Weather / Track : Cloudy / Dry

These results are provisional until the conclusion of any judicial and technical matters.

Snetterton 300
Circuit Length = 2.9689 miles
Start: 14:48 Flag 14:59 End: 15:02

Clerk Of Course :		Timekeeper :

Results can be found at www.tsl-timing.com

Printed - 15:02 Saturday, 06 September 2014

BMCRC - MRO Championships 2014 - Rnd 8 @ Snetterton 300

BMCRC Rookie Minitwins & BMCRC Rookie 400

RACE 7 - LAP CHART

LAP 1	@ 14:50:59.256	
NO	BEHIND	LAP TIME
139		2:13.759
58	1.221	2:14.980
777	1.462	2:15.221
120	1.610	2:15.369
55	1.871	2:15.630
94	1.907	2:15.666
65	3.044	2:16.803
7	4.293	2:18.052
118	7.887	2:21.646
48	8.285	2:22.044
72	11.504	2:25.263
87	12.206	2:25.965
11	12.685	2:26.444
22	13.917	2:27.676
38	24.228	2:37.987
44	35.480	2:49.239
143	55.004	3:08.763
110	55.518	3:09.277
3	57.698	3:11.457
176	59.063	3:12.822
24	59.688	3:13.447
16	1:00.215	3:13.974
84	1:02.143	3:15.902
4	1:03.008	3:16.767
187	1:03.059	3:16.818
165	1:04.121	3:17.880
93	1:09.766	3:23.525
95	1:11.279	3:25.038
178	1:11.745	3:25.504
42	1:12.165	3:25.924
123	1:24.820	3:38.579

LAP 2	@ 14:53:08.777	
NO	BEHIND	LAP TIME
139		2:09.521
120	0.451	2:08.362
777	0.637	2:08.696
55	1.365	2:09.015
58	1.472	2:09.772
94	1.927	2:09.541
65	3.917	2:10.394
7	6.406	2:11.634
118	14.217	2:15.851
48	16.100	2:17.336
72	21.911	2:19.928
87	22.736	2:20.051
11	23.075	2:19.911
22	25.068	2:20.672
38	44.475	2:29.768
44	51.019	2:25.060
143	1:02.495	2:17.012
110	1:02.563	2:16.566
3	1:03.010	2:14.833
176	1:08.649	2:19.107
84	1:09.317	2:16.695
24	1:09.351	2:19.184
16	1:09.813	2:19.119
187	1:14.039	2:20.501
165	1:16.068	2:21.468
4	1:16.177	2:22.690
93	1:25.471	2:25.226
42	1:29.722	2:27.078
95	1:32.277	2:30.519
178	1:33.279	2:31.055
123	2:02.319	2:47.020

LAP 3	@ 14:55:17.220	
NO	BEHIND	LAP TIME
120		2:07.992
139	0.230	2:08.673
777	0.338	2:08.144
94	4.431	2:10.947
65	5.703	2:10.229
7	9.295	2:11.332
58	17.649	2:24.620
118	21.114	2:15.340
48	26.700	2:19.043
11	30.995	2:16.363
72	32.257	2:18.789
87	32.848	2:18.555
22	37.577	2:20.952
38	1:05.590	2:29.558
44	1:05.852	2:23.276
143	1:09.962	2:15.910
110	1:10.120	2:16.000
3	1:10.978	2:16.411
84	1:17.131	2:16.257
24	1:20.163	2:19.255
176	1:20.924	2:20.718
16	1:21.123	2:19.753
187	1:25.648	2:20.052
4	1:30.294	2:22.560
165	1:30.869	2:23.244
93	1:42.710	2:25.682
42	1:46.410	2:25.131
178	1:53.874	2:29.038
95	1:54.006	2:30.172

LAP 4	@ 14:57:25.352	
NO	BEHIND	LAP TIME
777		2:07.794
120	0.113	2:08.245
139	4.744	2:12.646
94	6.058	2:09.759
65	8.115	2:10.544
7	13.481	2:12.318
58	21.571	2:12.054
118	27.664	2:14.682
123	1 Lap	2:42.534
48	36.993	2:18.425
11	40.445	2:17.582
72	41.622	2:17.497
87	42.194	2:17.478
22	49.930	2:20.485
143	1:17.517	2:15.687
110	1:17.682	2:15.694
3	1:19.705	2:16.859
44	1:21.271	2:23.551
38	1:26.060	2:28.602
84	1:26.603	2:17.604
176	1:30.816	2:18.024
24	1:30.982	2:18.951
16	1:31.250	2:18.259
187	1:37.440	2:19.924
4	1:44.926	2:22.764
165	1:45.415	2:22.678
93	1:59.437	2:24.859
42	2:03.341	2:25.063

LAP 5	@ 14:59:33.924	
NO	BEHIND	LAP TIME
120		2:08.459
777	0.449	2:09.021
139	4.794	2:08.622
94	6.677	2:09.191
65	9.880	2:10.337
7	16.040	2:11.131
58	25.246	2:12.247
118	35.388	2:16.296
48	48.270	2:19.849
11	48.346	2:16.473
72	50.810	2:17.760
87	51.698	2:18.076
123	1 Lap	2:40.641
22	1:02.809	2:21.451
143	1:23.246	2:14.301
110	1:23.370	2:14.260
3	1:27.808	2:16.675
44	1:35.030	2:22.331
84	1:37.251	2:19.220
24	1:43.521	2:21.111
176	1:45.973	2:23.729
16	1:46.512	2:23.834
38	1:47.736	2:30.248
187	1:48.931	2:20.063
4	2:00.477	2:24.123
165	2:01.184	2:24.341
93	2:16.946	2:26.081
42	2:22.886	2:28.117

Weather / Track : Cloudy / Dry

Snetterton 300
Circuit Length = 2.9689 miles
Start: 14:48 Flag 14:59 End: 15:02

Results can be found at www.tsl-timing.com

Printed - 15:03 Saturday, 06 September 2014

BMCRC - MRO Championships 2014 - Rnd 8 @ Snetterton 300

BMCRC Rookie Minitwins & BMCRC Rookie 400

RACE 7 - LAP ANALYSIS

DIFF = Difference To Personal Best Lap

P1 120 Ben BODY

LAP	LAP TIME		DIFF	MPH	TIME OF DAY
1 -	2:15.369		7.377	78.95	14:51:00.866
2 -	2:08.362	(3)	0.370	83.26	14:53:09.228
3 -	***2:07.992***	**(1)**		***83.50***	***14:55:17.220***
4 -	2:08.245	(2)	0.253	83.34	14:57:25.465
5 -	2:08.459		0.467	83.20	14:59:33.924

P2 777 Mason WILLIAMS

LAP	LAP TIME		DIFF	MPH	TIME OF DAY
1 -	2:15.221		7.427	79.04	14:51:00.718
2 -	2:08.696	(3)	0.902	83.04	14:53:09.414
3 -	2:08.144	(2)	0.350	83.40	14:55:17.558
4 -	***2:07.794***	**(1)**		***83.63***	***14:57:25.352***
5 -	2:09.021		1.227	82.83	14:59:34.373

P3 139 Byron KIRK

LAP	LAP TIME		DIFF	MPH	TIME OF DAY
1 -	2:13.759		5.137	79.90	14:50:59.256
2 -	2:09.521	(3)	0.899	82.52	14:53:08.777
3 -	2:08.673	(2)	0.051	83.06	14:55:17.450
4 -	2:12.646		4.024	80.57	14:57:30.096
5 -	***2:08.622***	**(1)**		***83.09***	***14:59:38.718***

P4 94 Oliver READ

LAP	LAP TIME		DIFF	MPH	TIME OF DAY
1 -	2:15.666		6.475	78.78	14:51:01.163
2 -	2:09.541	(2)	0.350	82.50	14:53:10.704
3 -	2:10.947		1.756	81.62	14:55:21.651
4 -	2:09.759	(3)	0.568	82.36	14:57:31.410
5 -	***2:09.191***	**(1)**		***82.73***	***14:59:40.601***

P5 65 Richard BUTT

LAP	LAP TIME		DIFF	MPH	TIME OF DAY
1 -	2:16.803		6.574	78.12	14:51:02.300
2 -	2:10.394	(3)	0.165	81.96	14:53:12.694
3 -	***2:10.229***	**(1)**		***82.07***	***14:55:22.923***
4 -	2:10.544		0.315	81.87	14:57:33.467
5 -	2:10.337	(2)	0.108	82.00	14:59:43.804

P6 7 Richard HICKLING

LAP	LAP TIME		DIFF	MPH	TIME OF DAY
1 -	2:18.052		6.921	77.42	14:51:03.549
2 -	2:11.634	(3)	0.503	81.19	14:53:15.183
3 -	2:11.332	(2)	0.201	81.38	14:55:26.515
4 -	2:12.318		1.187	80.77	14:57:38.833
5 -	***2:11.131***	**(1)**		***81.50***	***14:59:49.964***

P7 58 Steve COSTIN

LAP	LAP TIME		DIFF	MPH	TIME OF DAY
1 -	2:14.980		5.208	79.18	14:51:00.477
2 -	***2:09.772***	**(1)**		***82.36***	***14:53:10.249***
3 -	2:24.620		14.848	73.90	14:55:34.869
4 -	2:12.054	(2)	2.282	80.93	14:57:46.923
5 -	2:12.247	(3)	2.475	80.81	14:59:59.170

DIFF = Difference To Personal Best Lap

P8 118 James PLUMMER

LAP	LAP TIME		DIFF	MPH	TIME OF DAY
1 -	2:21.646		6.964	75.45	14:51:07.143
2 -	2:15.851	(3)	1.169	78.67	14:53:22.994
3 -	2:15.340	(2)	0.658	78.97	14:55:38.334
4 -	***2:14.682***	**(1)**		***79.35***	***14:57:53.016***
5 -	2:16.296		1.614	78.41	15:00:09.312

P9 48 Shaun WALLIS

LAP	LAP TIME		DIFF	MPH	TIME OF DAY
1 -	2:22.044		4.708	75.24	14:51:07.541
2 -	***2:17.336***	**(1)**		***77.82***	***14:53:24.877***
3 -	2:19.043	(3)	1.707	76.86	14:55:43.920
4 -	2:18.425	(2)	1.089	77.21	14:58:02.345
5 -	2:19.849		2.513	76.42	15:00:22.194

P10 11 Paul TAFFURELLI

LAP	LAP TIME		DIFF	MPH	TIME OF DAY
1 -	2:26.444		10.081	72.98	14:51:11.941
2 -	2:19.911		3.548	76.39	14:53:31.852
3 -	***2:16.363***	**(1)**		***78.37***	***14:55:48.215***
4 -	2:17.582	(3)	1.219	77.68	14:58:05.797
5 -	2:16.473	(2)	0.110	78.31	15:00:22.270

P11 72 Kevin MILLER

LAP	LAP TIME		DIFF	MPH	TIME OF DAY
1 -	2:25.263		7.766	73.57	14:51:10.760
2 -	2:19.928		2.431	76.38	14:53:30.688
3 -	2:18.789	(3)	1.292	77.00	14:55:49.477
4 -	***2:17.497***	**(1)**		***77.73***	***14:58:06.974***
5 -	2:17.760	(2)	0.263	77.58	15:00:24.734

P12 87 Tristan REVELL

LAP	LAP TIME		DIFF	MPH	TIME OF DAY
1 -	2:25.965		8.487	73.22	14:51:11.462
2 -	2:20.051		2.573	76.31	14:53:31.513
3 -	2:18.555	(3)	1.077	77.13	14:55:50.068
4 -	***2:17.478***	**(1)**		***77.74***	***14:58:07.546***
5 -	2:18.076	(2)	0.598	77.40	15:00:25.622

P13 22 Darren DOWDS

LAP	LAP TIME		DIFF	MPH	TIME OF DAY
1 -	2:27.676		7.191	72.37	14:51:13.173
2 -	2:20.672	(2)	0.187	75.97	14:53:33.845
3 -	2:20.952	(3)	0.467	75.82	14:55:54.797
4 -	***2:20.485***	**(1)**		***76.07***	***14:58:15.282***
5 -	2:21.451		0.966	75.56	15:00:36.733

P14 143 Scott PICKLES

LAP	LAP TIME		DIFF	MPH	TIME OF DAY
1 -	3:08.763		54.462	56.62	14:51:54.260
2 -	2:17.012		2.711	78.00	14:54:11.272
3 -	2:15.910	(3)	1.609	78.64	14:56:27.182
4 -	2:15.687	(2)	1.386	78.77	14:58:42.869
5 -	***2:14.301***	**(1)**		***79.58***	***15:00:57.170***

Weather / Track : Cloudy / Dry

Snetterton 300
Circuit Length = 2.9689 miles
Start: 14:48 Flag 14:59 End: 15:02

BMCRC - MRO Championships 2014 - Rnd 8 @ Snetterton 300

BMCRC Rookie Minitwins & BMCRC Rookie 400

RACE 7 - LAP ANALYSIS

DIFF = Difference To Personal Best Lap

P15 110 Tim LOOKER

LAP	LAP TIME		DIFF	MPH	TIME OF DAY
1 -	3:09.277		55.017	56.46	14:51:54.774
2 -	2:16.566		2.306	78.26	14:54:11.340
3 -	2:16.000	(3)	1.740	78.58	14:56:27.340
4 -	2:15.694	(2)	1.434	78.76	14:58:43.034
5 -	***2:14.260***	**(1)**		***79.60***	***15:00:57.294***

P16 3 David COMBRINCK

LAP	LAP TIME		DIFF	MPH	TIME OF DAY
1 -	3:11.457		56.624	55.82	14:51:56.954
2 -	***2:14.833***	**(1)**		***79.26***	***14:54:11.787***
3 -	2:16.411	(2)	1.578	78.35	14:56:28.198
4 -	2:16.859		2.026	78.09	14:58:45.057
5 -	2:16.675	(3)	1.842	78.20	15:01:01.732

P17 44 Peter DAVIES

LAP	LAP TIME		DIFF	MPH	TIME OF DAY
1 -	2:49.239		26.908	63.15	14:51:34.736
2 -	2:25.060		2.729	73.68	14:53:59.796
3 -	2:23.276	(2)	0.945	74.59	14:56:23.072
4 -	2:23.551	(3)	1.220	74.45	14:58:46.623
5 -	***2:22.331***	**(1)**		***75.09***	***15:01:08.954***

P18 84 Gavin SCHOFIELD

LAP	LAP TIME		DIFF	MPH	TIME OF DAY
1 -	3:15.902		59.645	54.55	14:52:01.399
2 -	2:16.695	(2)	0.438	78.18	14:54:18.094
3 -	***2:16.257***	**(1)**		***78.44***	***14:56:34.351***
4 -	2:17.604	(3)	1.347	77.67	14:58:51.955
5 -	2:19.220		2.963	76.77	15:01:11.175

P19 24 Harley GODZISZ

LAP	LAP TIME		DIFF	MPH	TIME OF DAY
1 -	3:13.447		54.496	55.25	14:51:58.944
2 -	2:19.184	(2)	0.233	76.79	14:54:18.128
3 -	2:19.255	(3)	0.304	76.75	14:56:37.383
4 -	***2:18.951***	**(1)**		***76.91***	***14:58:56.334***
5 -	2:21.111		2.160	75.74	15:01:17.445

P20 176 Kris FRENCH

LAP	LAP TIME		DIFF	MPH	TIME OF DAY
1 -	3:12.822		54.798	55.42	14:51:58.319
2 -	2:19.107	(2)	1.083	76.83	14:54:17.426
3 -	2:20.718	(3)	2.694	75.95	14:56:38.144
4 -	***2:18.024***	**(1)**		***77.43***	***14:58:56.168***
5 -	2:23.729		5.705	74.36	15:01:19.897

P21 16 Andrew WILKINS

LAP	LAP TIME		DIFF	MPH	TIME OF DAY
1 -	3:13.974		55.715	55.10	14:51:59.471
2 -	2:19.119	(2)	0.860	76.82	14:54:18.590
3 -	2:19.753	(3)	1.494	76.47	14:56:38.343
4 -	***2:18.259***	**(1)**		***77.30***	***14:58:56.602***
5 -	2:23.834		5.575	74.30	15:01:20.436

DIFF = Difference To Personal Best Lap

P22 38 Bob COUCHMAN

LAP	LAP TIME		DIFF	MPH	TIME OF DAY
1 -	2:37.987		9.385	67.65	14:51:23.484
2 -	2:29.768	(3)	1.166	71.36	14:53:53.252
3 -	2:29.558	(2)	0.956	71.46	14:56:22.810
4 -	***2:28.602***	**(1)**		***71.92***	***14:58:51.412***
5 -	2:30.248		1.646	71.13	15:01:21.660

P23 187 Peter HIGGINS

LAP	LAP TIME		DIFF	MPH	TIME OF DAY
1 -	3:16.818		56.894	54.30	14:52:02.315
2 -	2:20.501		0.577	76.07	14:54:22.816
3 -	2:20.052	(2)	0.128	76.31	14:56:42.868
4 -	***2:19.924***	**(1)**		***76.38***	***14:59:02.792***
5 -	2:20.063	(3)	0.139	76.30	15:01:22.855

P24 4 Nigel FRANKLIN

LAP	LAP TIME		DIFF	MPH	TIME OF DAY
1 -	3:16.767		54.207	54.31	14:52:02.264
2 -	2:22.690	(2)	0.130	74.90	14:54:24.954
3 -	***2:22.560***	**(1)**		***74.97***	***14:56:47.514***
4 -	2:22.764	(3)	0.204	74.86	14:59:10.278
5 -	2:24.123		1.563	74.15	15:01:34.401

P25 165 Andrew MOXON

LAP	LAP TIME		DIFF	MPH	TIME OF DAY
1 -	3:17.880		56.412	54.01	14:52:03.377
2 -	***2:21.468***	**(1)**		***75.55***	***14:54:24.845***
3 -	2:23.244	(3)	1.776	74.61	14:56:48.089
4 -	2:22.678	(2)	1.210	74.91	14:59:10.767
5 -	2:24.341		2.873	74.04	15:01:35.108

P26 93 Monica ISAAC

LAP	LAP TIME		DIFF	MPH	TIME OF DAY
1 -	3:23.525		58.666	52.51	14:52:09.022
2 -	2:25.226	(2)	0.367	73.59	14:54:34.248
3 -	2:25.682	(3)	0.823	73.36	14:56:59.930
4 -	***2:24.859***	**(1)**		***73.78***	***14:59:24.789***
5 -	2:26.081		1.222	73.16	15:01:50.870

P27 42 David ATKINS

LAP	LAP TIME		DIFF	MPH	TIME OF DAY
1 -	3:25.924		1:00.861	51.90	14:52:11.421
2 -	2:27.078	(3)	2.015	72.66	14:54:38.499
3 -	2:25.131	(2)	0.068	73.64	14:57:03.630
4 -	***2:25.063***	**(1)**		***73.67***	***14:59:28.693***
5 -	2:28.117		3.054	72.15	15:01:56.810

P28 123 Heather BELCHER

LAP	LAP TIME		DIFF	MPH	TIME OF DAY
1 -	3:38.579		57.938	48.89	14:52:24.076
2 -	2:47.020	(3)	6.379	63.99	14:55:11.096
3 -	2:42.534	(2)	1.893	65.75	14:57:53.630
4 -	***2:40.641***	**(1)**		***66.53***	***15:00:34.271***

P29 178 Richard MORRIS

LAP	LAP TIME		DIFF	MPH	TIME OF DAY

Weather / Track : Cloudy / Dry

Snetterton 300
Circuit Length = 2.9689 miles
Start: 14:48 Flag 14:59 End: 15:02

BMCRC - MRO Championships 2014 - Rnd 8 @ Snetterton 300

BMCRC Rookie Minitwins & BMCRC Rookie 400

RACE 7 - LAP ANALYSIS

DIFF = Difference To Personal Best Lap

1 -	3:25.504 **(3)**	56.466	52.00	14:52:11.001
2 -	2:31.055 **(2)**	2.017	70.75	14:54:42.056
3 -	***2:29.038*** **(1)**		***71.71***	***14:57:11.094***

P30 95 Mark McAINEY

LAP	LAP TIME	DIFF	MPH	TIME OF DAY
1 -	3:25.038 **(3)**	54.866	52.12	14:52:10.535
2 -	2:30.519 **(2)**	0.347	71.00	14:54:41.054
3 -	***2:30.172*** **(1)**		***71.17***	***14:57:11.226***

P31 55 Stuart HILL

LAP	LAP TIME	DIFF	MPH	TIME OF DAY
1 -	2:15.630 **(2)**	6.615	78.80	14:51:01.127
2 -	***2:09.015*** **(1)**		***82.84***	***14:53:10.142***

Weather / Track : Cloudy / Dry

Snetterton 300
Circuit Length = 2.9689 miles
Start: 14:48 Flag 14:59 End: 15:02

BMCRC - MRO Championships 2014 - Rnd 8 @ Snetterton 300

BMCRC Rookie Minitwins & BMCRC Rookie 400

RACE 16 - GRID



Snetterton 300
Circuit Length = 2.9689 miles

These results are provisional until the conclusion of any judicial and technical matters.

Clerk Of Course :		Timekeeper :

Results can be found at www.tsl-timing.com

Printed - 15:06 Saturday, 06 September 2014

BMCRC - MRO Championships 2014 - Rnd 8 @ Snetterton 300

BMCRC Rookie Minitwins & BMCRC Rookie 400

RACE 16 - CLASSIFICATION

CLASS : R4

POS	NO	CL	NAME	ENTRY	LAPS	TIME	GAP	DIFF	MPH	BEST	ON
1	**143**	R4	**Scott PICKLES**	Kawasaki -	**5**	12:01.387			74.08	**2:14.306**	5
2	**110**	R4	**Tim LOOKER**	Kawasaki -	**5**	12:05.528	**1:17.254**	4.141	73.65	**2:14.641**	2
3	**3**	R4	**David COMBRINCK**	Kawasaki -	**5**	12:14.711	**1:26.437**	9.183	72.73	**2:16.450**	4
4	**84**	R4	**Gavin SCHOFIELD**	Honda -	**5**	12:16.288	**1:28.014**	1.577	72.58	**2:16.428**	4
5	**176**	R4	**Kris FRENCH**	Kawasaki -	**5**	12:22.808	**1:34.534**	0.554	71.94	**2:18.167**	4
6	**24**	R4	**Harley GODZISZ**	Honda - Jon Boy Services	**5**	12:23.925	**1:35.651**	1.117	71.83	**2:18.556**	2
7	**16**	R4	**Andrew WILKINS**	Honda -	**5**	12:25.974	**1:37.700**	2.049	71.63	**2:18.936**	4
8	**165**	R4	**Andrew MOXON**	Honda -	**5**	12:42.458	**1:54.184**	16.484	70.08	**2:21.663**	5
9	**187**	R4	**Peter HIGGINS**	Kawasaki -	**5**	12:44.953	**1:56.679**	2.495	69.86	**2:18.846**	5
10	**42**	R4	**David ATKINS**	Honda -	**5**	12:49.852	**2:01.578**	4.899	69.41	**2:22.919**	5
11	**4**	R4	**Nigel FRANKLIN**	Kawasaki -	**5**	12:50.054	**2:01.780**	0.202	69.39	**2:23.032**	5
12	**93**	R4	**Monica ISAAC**	Kawasaki - Fins Motorcycles	**5**	12:56.537	**2:08.263**	6.483	68.81	**2:23.519**	3
13	**123**	R4	**Heather BELCHER**	Kawasaki -	**4**	11:44.318	**1 Lap**	1 Lap	60.70	**2:42.518**	3
DNF	**178**	R4	**Richard MORRIS**	Suzuki -	**0**						0

CLASS : RMT

POS	NO	CL	NAME	ENTRY	LAPS	TIME	GAP	DIFF	MPH	BEST	ON
1	**777**	RMT	**Mason WILLIAMS**	Suzuki -	**5**	10:48.274			82.43	**2:07.739**	5
2	**120**	RMT	**Ben BODY**	Suzuki -	**5**	10:48.964	**0.690**	0.690	82.34	**2:08.457**	3
3	**139**	RMT	**Byron KIRK**	Suzuki -	**5**	10:56.411	**8.137**	7.447	81.41	**2:08.600**	2
4	**94**	RMT	**Oliver READ**	Suzuki - Dad	**5**	10:57.880	**9.606**	1.469	81.23	**2:09.353**	5
5	**65**	RMT	**Richard BUTT**	Suzuki - KJ Shelley Builders	**5**	10:59.193	**10.919**	1.313	81.06	**2:09.460**	5
6	**58**	RMT	**Steve COSTIN**	Suzuki -	**5**	10:59.634	**11.360**	0.441	81.01	**2:09.658**	5
7	**7**	RMT	**Richard HICKLING**	Suzuki -	**5**	11:03.656	**15.382**	4.022	80.52	**2:11.006**	5
8	**118**	RMT	**James PLUMMER**	Suzuki -	**5**	11:16.122	**27.848**	12.466	79.03	**2:13.142**	2
9	**11**	RMT	**Paul TAFFURELLI**	Suzuki - Jesfer Technology	**5**	11:32.717	**44.443**	16.595	77.14	**2:17.280**	4
10	**48**	RMT	**Shaun WALLIS**	Suzuki -	**5**	11:32.940	**44.666**	0.223	77.12	**2:16.994**	4
11	**72**	RMT	**Kevin MILLER**	Suzuki - Simon & Alexa Bisson	**5**	11:43.366	**55.092**	10.426	75.97	**2:18.808**	3
12	**87**	RMT	**Tristan REVELL**	Suzuki -	**5**	11:46.500	**58.226**	3.134	75.64	**2:18.244**	3
13	**22**	RMT	**Darren DOWDS**	Suzuki -	**5**	11:49.971	**1:01.697**	3.471	75.27	**2:18.135**	3
14	**44**	RMT	**Peter DAVIES**	Suzuki -	**5**	12:17.865	**1:29.591**	1.577	72.42	**2:24.184**	5
15	**38**	RMT	**Bob COUCHMAN**	Suzuki -	**5**	12:22.254	**1:33.980**	4.389	71.99	**2:26.146**	4

FASTEST LAP

777	RMT	**Mason WILLIAMS**	Suzuki -	**5**	2:07.739	83.67 mph	134.65 kph	
143	R4	**Scott PICKLES**	Kawasaki -	**5**	2:14.306	79.58 mph	128.07 kph	

Weather / Track : Cloudy / Dry

These results are provisional until the conclusion of any judicial and technical matters.

Snetterton 300
Circuit Length = 2.9689 miles
Start: 17:39 Flag 17:50 End: 17:53

Clerk Of Course :		Timekeeper :

Results can be found at www.tsl-timing.com

Printed - 17:53 Saturday, 06 September 2014

TSL SPORTS TIMING
TIMING SOLUTIONS LTD

BMCRC - MRO Championships 2014 - Rnd 8 @ Snetterton 300

BMCRC Rookie Minitwins & BMCRC Rookie 400

RACE 16 - LAP CHART

LAP 1	@ 17:42:12.380	
NO	BEHIND	LAP TIME
120		2:14.410
777	0.107	2:14.517
139	0.240	2:14.650
94	0.762	2:15.172
58	2.698	2:17.108
65	3.457	2:17.867
7	3.738	2:18.148
118	3.768	2:18.178
11	8.524	2:22.934
48	8.899	2:23.309
72	11.504	2:25.914
87	12.169	2:26.579
22	13.232	2:27.642
44	17.887	2:32.297
38	19.238	2:33.648
143	48.536	3:02.946
3	50.322	3:04.732
110	50.722	3:05.132
84	51.014	3:05.424
16	52.568	3:06.978
24	53.257	3:07.667
176	53.578	3:07.988
4	58.546	3:12.956
187	59.558	3:13.968
165	59.916	3:14.326
42	1:00.016	3:14.426
93	1:03.102	3:17.512
123	1:15.579	3:29.989

LAP 2	@ 17:44:21.018	
NO	BEHIND	LAP TIME
120		2:08.638
777	0.190	2:08.721
139	0.202	2:08.600
94	4.079	2:11.955
65	5.638	2:10.819
58	5.668	2:11.608
7	6.867	2:11.767
118	8.272	2:13.142
11	17.391	2:17.505
48	17.750	2:17.489
72	22.128	2:19.262
87	23.126	2:19.595
22	23.696	2:19.102
44	37.698	2:28.449
38	39.420	2:28.820
143	54.255	2:14.357
110	56.725	2:14.641
3	59.804	2:18.120
84	1:00.550	2:18.174
24	1:03.175	2:18.556
16	1:03.780	2:19.850
176	1:04.090	2:19.150
165	1:13.146	2:21.868
187	1:15.119	2:24.199
4	1:15.171	2:25.263
42	1:15.825	2:24.447
93	1:19.511	2:25.047
123	1:51.550	2:44.609

LAP 3	@ 17:46:29.475	
NO	BEHIND	LAP TIME
120		2:08.457
777	0.185	2:08.452
139	0.873	2:09.128
94	5.980	2:10.358
65	7.715	2:10.534
58	8.263	2:11.052
7	9.598	2:11.188
118	13.890	2:14.075
11	26.463	2:17.529
48	26.919	2:17.626
72	32.479	2:18.808
87	32.913	2:18.244
22	33.374	2:18.135
44	56.607	2:27.366
38	58.235	2:27.272
143	1:00.630	2:14.832
110	1:02.991	2:14.723
3	1:09.344	2:17.997
84	1:09.967	2:17.874
24	1:13.796	2:19.078
176	1:14.719	2:19.086
16	1:14.835	2:19.512
165	1:26.485	2:21.796
4	1:30.894	2:24.180
187	1:31.223	2:24.561
42	1:31.449	2:24.081
93	1:34.573	2:23.519

LAP 4	@ 17:48:38.470	
NO	BEHIND	LAP TIME
120		2:08.995
777	0.035	2:08.845
139	5.800	2:13.922
94	8.027	2:11.042
65	9.233	2:10.513
58	9.476	2:10.208
7	12.150	2:11.547
123	1 Lap	2:42.518
118	20.688	2:15.793
11	34.748	2:17.280
48	34.918	2:16.994
72	43.404	2:19.920
22	43.885	2:19.506
87	44.153	2:20.235
143	1:06.581	2:14.946
110	1:09.625	2:15.629
44	1:13.181	2:25.569
38	1:15.386	2:26.146
3	1:16.799	2:16.450
84	1:17.400	2:16.428
176	1:23.891	2:18.167
24	1:24.058	2:19.257
16	1:24.776	2:18.936
165	1:40.295	2:22.805
187	1:45.607	2:23.379
42	1:46.433	2:23.979
4	1:46.522	2:24.623
93	1:50.664	2:25.086

LAP 5	@ 17:50:46.244	
NO	BEHIND	LAP TIME
777		2:07.739
120	0.690	2:08.464
139	8.137	2:10.111
94	9.606	2:09.353
65	10.919	2:09.460
58	11.360	2:09.658
7	15.382	2:11.006
118	27.848	2:14.934
11	44.443	2:17.469
48	44.666	2:17.522
72	55.092	2:19.462
123	1 Lap	2:47.202
87	58.226	2:21.847
22	1:01.697	2:25.586
143	1:13.113	2:14.306
110	1:17.254	2:15.403
3	1:26.437	2:17.412
84	1:28.014	2:18.388
44	1:29.591	2:24.184
38	1:33.980	2:26.368
176	1:34.534	2:18.417
24	1:35.651	2:19.367
16	1:37.700	2:20.698
165	1:54.184	2:21.663
187	1:56.679	2:18.846
42	2:01.578	2:22.919
4	2:01.780	2:23.032
93	2:08.263	2:25.373

Weather / Track : Cloudy / Dry

Snetterton 300
Circuit Length = 2.9689 miles
Start: 17:39 Flag 17:50 End: 17:53

Results can be found at www.tsl-timing.com

Printed - 17:53 Saturday, 06 September 2014

BMCRC - MRO Championships 2014 - Rnd 8 @ Snetterton 300

BMCRC Rookie Minitwins & BMCRC Rookie 400

RACE 16 - LAP ANALYSIS

DIFF = Difference To Personal Best Lap

P1 777 Mason WILLIAMS

LAP	LAP TIME		DIFF	MPH	TIME OF DAY
1 -	2:14.517		6.778	79.45	17:42:12.487
2 -	2:08.721	(3)	0.982	83.03	17:44:21.208
3 -	2:08.452	(2)	0.713	83.20	17:46:29.660
4 -	2:08.845		1.106	82.95	17:48:38.505
5 -	***2:07.739***	**(1)**		***83.67***	***17:50:46.244***

P2 120 Ben BODY

LAP	LAP TIME		DIFF	MPH	TIME OF DAY
1 -	2:14.410		5.953	79.51	17:42:12.380
2 -	2:08.638	(3)	0.181	83.08	17:44:21.018
3 -	***2:08.457***	**(1)**		***83.20***	***17:46:29.475***
4 -	2:08.995		0.538	82.85	17:48:38.470
5 -	2:08.464	(2)	0.007	83.19	17:50:46.934

P3 139 Byron KIRK

LAP	LAP TIME		DIFF	MPH	TIME OF DAY
1 -	2:14.650		6.050	79.37	17:42:12.620
2 -	***2:08.600***	**(1)**		***83.11***	***17:44:21.220***
3 -	2:09.128	(2)	0.528	82.77	17:46:30.348
4 -	2:13.922		5.322	79.80	17:48:44.270
5 -	2:10.111	(3)	1.511	82.14	17:50:54.381

P4 94 Oliver READ

LAP	LAP TIME		DIFF	MPH	TIME OF DAY
1 -	2:15.172		5.819	79.06	17:42:13.142
2 -	2:11.955		2.602	80.99	17:44:25.097
3 -	2:10.358	(2)	1.005	81.99	17:46:35.455
4 -	2:11.042	(3)	1.689	81.56	17:48:46.497
5 -	***2:09.353***	**(1)**		***82.62***	***17:50:55.850***

P5 65 Richard BUTT

LAP	LAP TIME		DIFF	MPH	TIME OF DAY
1 -	2:17.867		8.407	77.52	17:42:15.837
2 -	2:10.819		1.359	81.70	17:44:26.656
3 -	2:10.534	(3)	1.074	81.87	17:46:37.190
4 -	2:10.513	(2)	1.053	81.89	17:48:47.703
5 -	***2:09.460***	**(1)**		***82.55***	***17:50:57.163***

P6 58 Steve COSTIN

LAP	LAP TIME		DIFF	MPH	TIME OF DAY
1 -	2:17.108		7.450	77.95	17:42:15.078
2 -	2:11.608		1.950	81.21	17:44:26.686
3 -	2:11.052	(3)	1.394	81.55	17:46:37.738
4 -	2:10.208	(2)	0.550	82.08	17:48:47.946
5 -	***2:09.658***	**(1)**		***82.43***	***17:50:57.604***

P7 7 Richard HICKLING

LAP	LAP TIME		DIFF	MPH	TIME OF DAY
1 -	2:18.148		7.142	77.36	17:42:16.118
2 -	2:11.767		0.761	81.11	17:44:27.885
3 -	2:11.188	(2)	0.182	81.47	17:46:39.073
4 -	2:11.547	(3)	0.541	81.24	17:48:50.620
5 -	***2:11.006***	**(1)**		***81.58***	***17:51:01.626***

DIFF = Difference To Personal Best Lap

P8 118 James PLUMMER

LAP	LAP TIME		DIFF	MPH	TIME OF DAY
1 -	2:18.178		5.036	77.34	17:42:16.148
2 -	***2:13.142***	**(1)**		***80.27***	***17:44:29.290***
3 -	2:14.075	(2)	0.933	79.71	17:46:43.365
4 -	2:15.793		2.651	78.70	17:48:59.158
5 -	2:14.934	(3)	1.792	79.20	17:51:14.092

P9 11 Paul TAFFURELLI

LAP	LAP TIME		DIFF	MPH	TIME OF DAY
1 -	2:22.934		5.654	74.77	17:42:20.904
2 -	2:17.505	(3)	0.225	77.72	17:44:38.409
3 -	2:17.529		0.249	77.71	17:46:55.938
4 -	***2:17.280***	**(1)**		***77.85***	***17:49:13.218***
5 -	2:17.469	(2)	0.189	77.74	17:51:30.687

P10 48 Shaun WALLIS

LAP	LAP TIME		DIFF	MPH	TIME OF DAY
1 -	2:23.309		6.315	74.58	17:42:21.279
2 -	2:17.489	(2)	0.495	77.73	17:44:38.768
3 -	2:17.626		0.632	77.66	17:46:56.394
4 -	***2:16.994***	**(1)**		***78.01***	***17:49:13.388***
5 -	2:17.522	(3)	0.528	77.71	17:51:30.910

P11 72 Kevin MILLER

LAP	LAP TIME		DIFF	MPH	TIME OF DAY
1 -	2:25.914		7.106	73.24	17:42:23.884
2 -	2:19.262	(2)	0.454	76.74	17:44:43.146
3 -	***2:18.808***	**(1)**		***76.99***	***17:47:01.954***
4 -	2:19.920		1.112	76.38	17:49:21.874
5 -	2:19.462	(3)	0.654	76.63	17:51:41.336

P12 87 Tristan REVELL

LAP	LAP TIME		DIFF	MPH	TIME OF DAY
1 -	2:26.579		8.335	72.91	17:42:24.549
2 -	2:19.595	(2)	1.351	76.56	17:44:44.144
3 -	***2:18.244***	**(1)**		***77.31***	***17:47:02.388***
4 -	2:20.235	(3)	1.991	76.21	17:49:22.623
5 -	2:21.847		3.603	75.34	17:51:44.470

P13 22 Darren DOWDS

LAP	LAP TIME		DIFF	MPH	TIME OF DAY
1 -	2:27.642		9.507	72.39	17:42:25.612
2 -	2:19.102	(2)	0.967	76.83	17:44:44.714
3 -	***2:18.135***	**(1)**		***77.37***	***17:47:02.849***
4 -	2:19.506	(3)	1.371	76.61	17:49:22.355
5 -	2:25.586		7.451	73.41	17:51:47.941

P14 143 Scott PICKLES

LAP	LAP TIME		DIFF	MPH	TIME OF DAY
1 -	3:02.946		48.640	58.42	17:43:00.916
2 -	2:14.357	(2)	0.051	79.54	17:45:15.273
3 -	2:14.832	(3)	0.526	79.26	17:47:30.105
4 -	2:14.946		0.640	79.20	17:49:45.051
5 -	***2:14.306***	**(1)**		***79.58***	***17:51:59.357***

Weather / Track : Cloudy / Dry

Snetterton 300
Circuit Length = 2.9689 miles
Start: 17:39 Flag 17:50 End: 17:53

BMCRC - MRO Championships 2014 - Rnd 8 @ Snetterton 300

BMCRC Rookie Minitwins & BMCRC Rookie 400

RACE 16 - LAP ANALYSIS

DIFF = Difference To Personal Best Lap

P15 110 Tim LOOKER

LAP	LAP TIME		DIFF	MPH	TIME OF DAY
1 -	3:05.132		50.491	57.73	17:43:03.102
2 -	***2:14.641***	**(1)**		***79.38***	***17:45:17.743***
3 -	2:14.723	**(2)**	0.082	79.33	17:47:32.466
4 -	2:15.629		0.988	78.80	17:49:48.095
5 -	2:15.403	**(3)**	0.762	78.93	17:52:03.498

P16 3 David COMBRINCK

LAP	LAP TIME		DIFF	MPH	TIME OF DAY
1 -	3:04.732		48.282	57.85	17:43:02.702
2 -	2:18.120		1.670	77.38	17:45:20.822
3 -	2:17.997	**(3)**	1.547	77.45	17:47:38.819
4 -	***2:16.450***	**(1)**		***78.32***	***17:49:55.269***
5 -	2:17.412	**(2)**	0.962	77.78	17:52:12.681

P17 84 Gavin SCHOFIELD

LAP	LAP TIME		DIFF	MPH	TIME OF DAY
1 -	3:05.424		48.996	57.64	17:43:03.394
2 -	2:18.174	**(3)**	1.746	77.35	17:45:21.568
3 -	2:17.874	**(2)**	1.446	77.52	17:47:39.442
4 -	***2:16.428***	**(1)**		***78.34***	***17:49:55.870***
5 -	2:18.388		1.960	77.23	17:52:14.258

P18 44 Peter DAVIES

LAP	LAP TIME		DIFF	MPH	TIME OF DAY
1 -	2:32.297		8.113	70.17	17:42:30.267
2 -	2:28.449		4.265	71.99	17:44:58.716
3 -	2:27.366	**(3)**	3.182	72.52	17:47:26.082
4 -	2:25.569	**(2)**	1.385	73.42	17:49:51.651
5 -	***2:24.184***	**(1)**		***74.12***	***17:52:15.835***

P19 38 Bob COUCHMAN

LAP	LAP TIME		DIFF	MPH	TIME OF DAY
1 -	2:33.648		7.502	69.56	17:42:31.618
2 -	2:28.820		2.674	71.81	17:45:00.438
3 -	2:27.272	**(3)**	1.126	72.57	17:47:27.710
4 -	***2:26.146***	**(1)**		***73.13***	***17:49:53.856***
5 -	2:26.368	**(2)**	0.222	73.02	17:52:20.224

P20 176 Kris FRENCH

LAP	LAP TIME		DIFF	MPH	TIME OF DAY
1 -	3:07.988		49.821	56.85	17:43:05.958
2 -	2:19.150		0.983	76.80	17:45:25.108
3 -	2:19.086	**(3)**	0.919	76.84	17:47:44.194
4 -	***2:18.167***	**(1)**		***77.35***	***17:50:02.361***
5 -	2:18.417	**(2)**	0.250	77.21	17:52:20.778

P21 24 Harley GODZISZ

LAP	LAP TIME		DIFF	MPH	TIME OF DAY
1 -	3:07.667		49.111	56.95	17:43:05.637
2 -	***2:18.556***	**(1)**		***77.13***	***17:45:24.193***
3 -	2:19.078	**(2)**	0.522	76.84	17:47:43.271
4 -	2:19.257	**(3)**	0.701	76.75	17:50:02.528
5 -	2:19.367		0.811	76.69	17:52:21.895

DIFF = Difference To Personal Best Lap

P22 16 Andrew WILKINS

LAP	LAP TIME		DIFF	MPH	TIME OF DAY
1 -	3:06.978		48.042	57.16	17:43:04.948
2 -	2:19.850	**(3)**	0.914	76.42	17:45:24.798
3 -	2:19.512	**(2)**	0.576	76.61	17:47:44.310
4 -	***2:18.936***	**(1)**		***76.92***	***17:50:03.246***
5 -	2:20.698		1.762	75.96	17:52:23.944

P23 165 Andrew MOXON

LAP	LAP TIME		DIFF	MPH	TIME OF DAY
1 -	3:14.326		52.663	55.00	17:43:12.296
2 -	2:21.868	**(3)**	0.205	75.33	17:45:34.164
3 -	2:21.796	**(2)**	0.133	75.37	17:47:55.960
4 -	2:22.805		1.142	74.84	17:50:18.765
5 -	***2:21.663***	**(1)**		***75.44***	***17:52:40.428***

P24 187 Peter HIGGINS

LAP	LAP TIME		DIFF	MPH	TIME OF DAY
1 -	3:13.968		55.122	55.10	17:43:11.938
2 -	2:24.199	**(3)**	5.353	74.12	17:45:36.137
3 -	2:24.561		5.715	73.93	17:48:00.698
4 -	2:23.379	**(2)**	4.533	74.54	17:50:24.077
5 -	***2:18.846***	**(1)**		***76.97***	***17:52:42.923***

P25 42 David ATKINS

LAP	LAP TIME		DIFF	MPH	TIME OF DAY
1 -	3:14.426		51.507	54.97	17:43:12.396
2 -	2:24.447		1.528	73.99	17:45:36.843
3 -	2:24.081	**(3)**	1.162	74.18	17:48:00.924
4 -	2:23.979	**(2)**	1.060	74.23	17:50:24.903
5 -	***2:22.919***	**(1)**		***74.78***	***17:52:47.822***

P26 4 Nigel FRANKLIN

LAP	LAP TIME		DIFF	MPH	TIME OF DAY
1 -	3:12.956		49.924	55.39	17:43:10.926
2 -	2:25.263		2.231	73.57	17:45:36.189
3 -	2:24.180	**(2)**	1.148	74.13	17:48:00.369
4 -	2:24.623	**(3)**	1.591	73.90	17:50:24.992
5 -	***2:23.032***	**(1)**		***74.72***	***17:52:48.024***

P27 93 Monica ISAAC

LAP	LAP TIME		DIFF	MPH	TIME OF DAY
1 -	3:17.512		53.993	54.11	17:43:15.482
2 -	2:25.047	**(2)**	1.528	73.68	17:45:40.529
3 -	***2:23.519***	**(1)**		***74.47***	***17:48:04.048***
4 -	2:25.086	**(3)**	1.567	73.66	17:50:29.134
5 -	2:25.373		1.854	73.52	17:52:54.507

P28 123 Heather BELCHER

LAP	LAP TIME		DIFF	MPH	TIME OF DAY
1 -	3:29.989		47.471	50.89	17:43:27.959
2 -	2:44.609	**(2)**	2.091	64.93	17:46:12.568
3 -	***2:42.518***	**(1)**		***65.76***	***17:48:55.086***
4 -	2:47.202	**(3)**	4.684	63.92	17:51:42.288

Weather / Track : Cloudy / Dry

Snetterton 300
Circuit Length = 2.9689 miles
Start: 17:39 Flag 17:50 End: 17:53

BMCRC - MRO Championships 2014 - Rnd 8 @ Snetterton 300

BMCRC Rookie Minitwins & BMCRC Rookie 400

RACE 7 - GRID



Snetterton 300
Circuit Length = 2.9689 miles

These results are provisional until the conclusion of any judicial and technical matters.

Clerk Of Course :		Timekeeper :

Results can be found at www.tsl-timing.com

Printed - 17:55 Saturday, 06 September 2014

BMCRC - MRO Championships 2014 - Rnd 8 @ Snetterton 300

BMCRC Rookie Minitwins & BMCRC Rookie 400

RACE 7 - CLASSIFICATION

CLASS : R4

POS	NO	CL	NAME	ENTRY	LAPS	TIME	GAP	DIFF	MPH	BEST	ON
1	**143**	R4	**Scott PICKLES**	Kawasaki -	**7**	16:33.818			75.28	**2:12.097**	4
2	**110**	R4	**Tim LOOKER**	Kawasaki -	**7**	16:38.651	**1:33.972**	4.833	74.91	**2:12.612**	4
3	**3**	R4	**David COMBRINCK**	Kawasaki -	**7**	16:52.355	**1:47.676**	13.704	73.90	**2:14.583**	2
4	**16**	R4	**Andrew WILKINS**	Honda -	**7**	17:17.428	**2:12.749**	17.333	72.11	**2:15.734**	6
5	**84**	R4	**Gavin SCHOFIELD**	Honda -	**7**	17:22.109	**2:17.430**	4.681	71.79	**2:17.007**	5
6	**24**	R4	**Harley GODZISZ**	Honda - Jon Boy Services	**6**	15:06.252	**1 Lap**	1 Lap	70.76	**2:19.292**	5
7	**42**	R4	**David ATKINS**	Honda -	**6**	15:12.783	**1 Lap**	6.531	70.25	**2:20.339**	5
8	**165**	R4	**Andrew MOXON**	Honda -	**6**	15:20.368	**1 Lap**	7.585	69.67	**2:22.287**	4
9	**187**	R4	**Peter HIGGINS**	Kawasaki -	**6**	15:20.918	**1 Lap**	0.550	69.63	**2:20.407**	4
10	**93**	R4	**Monica ISAAC**	Kawasaki - Fins Motorcycles	**6**	15:29.875	**1 Lap**	8.957	68.96	**2:22.377**	4
11	**4**	R4	**Nigel FRANKLIN**	Kawasaki -	**6**	15:39.564	**1 Lap**	9.689	68.25	**2:25.072**	4
12	**178**	R4	**Richard MORRIS**	Suzuki -	**6**	16:26.151	**1 Lap**	46.587	65.02	**2:31.113**	4
13	**123**	R4	**Heather BELCHER**	Kawasaki -	**6**	17:20.475	**1 Lap**	54.324	61.63	**2:38.561**	2
DNF	**176**	R4	**Kris FRENCH**	Kawasaki -	**0**						0

CLASS : RMT

POS	NO	CL	NAME	ENTRY	LAPS	TIME	GAP	DIFF	MPH	BEST	ON
1	**777**	RMT	**Mason WILLIAMS**	Suzuki -	**7**	15:04.679			82.69	**2:07.130**	5
2	**120**	RMT	**Ben BODY**	Suzuki -	**7**	15:05.755	**1.076**	1.076	82.60	**2:07.949**	7
3	**139**	RMT	**Byron KIRK**	Suzuki -	**7**	15:10.988	**6.309**	5.233	82.12	**2:08.505**	5
4	**58**	RMT	**Steve COSTIN**	Suzuki -	**7**	15:12.334	**7.655**	1.346	82.00	**2:08.343**	5
5	**55**	RMT	**Stuart HILL**	Suzuki - Motobreak/Jap4Performance	**7**	15:12.448	**7.769**	0.114	81.99	**2:08.528**	3
6	**7**	RMT	**Richard HICKLING**	Suzuki -	**7**	15:13.400	**8.721**	0.952	81.90	**2:08.815**	5
7	**65**	RMT	**Richard BUTT**	Suzuki - KJ Shelley Builders	**7**	15:23.231	**18.552**	9.831	81.03	**2:09.981**	2
8	**118**	RMT	**James PLUMMER**	Suzuki -	**7**	15:43.264	**38.585**	20.033	79.31	**2:12.446**	6
9	**11**	RMT	**Paul TAFFURELLI**	Suzuki - Jesfer Technology	**7**	16:09.010	**1:04.331**	25.746	77.20	**2:17.304**	2
10	**48**	RMT	**Shaun WALLIS**	Suzuki -	**7**	16:16.053	**1:11.374**	7.043	76.65	**2:16.056**	6
11	**22**	RMT	**Darren DOWDS**	Suzuki -	**7**	16:19.418	**1:14.739**	3.365	76.38	**2:16.963**	6
12	**72**	RMT	**Kevin MILLER**	Suzuki - Simon & Alexa Bisson	**7**	16:20.237	**1:15.558**	0.819	76.32	**2:17.864**	4
13	**87**	RMT	**Tristan REVELL**	Suzuki -	**7**	16:20.490	**1:15.811**	0.253	76.30	**2:17.251**	6
14	**44**	RMT	**Peter DAVIES**	Suzuki -	**7**	16:56.737	**1:52.058**	4.382	73.58	**2:21.829**	7
15	**38**	RMT	**Bob COUCHMAN**	Suzuki -	**7**	17:00.095	**1:55.416**	3.358	73.34	**2:23.219**	6
DNF	**94**	RMT	**Oliver READ**	Suzuki - Dad	**0**						0

FASTEST LAP

	777	RMT	**Mason WILLIAMS**	Suzuki -	**5**	2:07.130	84.07 mph	135.30 kph
	143	R4	**Scott PICKLES**	Kawasaki -	**4**	2:12.097	80.91 mph	130.21 kph

Weather / Track : Cloudy / Dry

These results are provisional until the conclusion of any judicial and technical matters.

Snetterton 300
Circuit Length = 2.9689 miles
Start: 12:17 Flag 12:33 End: 12:35

Clerk Of Course :		Timekeeper :

Results can be found at www.tsl-timing.com

Printed - 12:35 Sunday, 07 September 2014

BMCRC - MRO Championships 2014 - Rnd 8 @ Snetterton 300

BMCRC Rookie Minitwins & BMCRC Rookie 400

RACE 7 - LAP CHART

LAP 1 @ 12:20:12.658

NO	BEHIND	LAP TIME
139		2:14.274
120	0.281	2:14.555
777	0.700	2:14.974
58	1.854	2:16.128
7	2.118	2:16.392
55	2.720	2:16.994
65	3.473	2:17.747
118	5.158	2:19.432
11	8.289	2:22.563
48	11.070	2:25.344
87	11.761	2:26.035
72	12.866	2:27.140
22	16.660	2:30.934
44	17.893	2:32.167
38	19.080	2:33.354
143	1:01.348	3:15.622
110	1:01.610	3:15.884
3	1:02.485	3:16.759
24	1:06.104	3:20.378
165	1:08.997	3:23.271
42	1:12.611	3:26.885
4	1:13.384	3:27.658
187	1:13.417	3:27.691
93	1:15.546	3:29.820
16	1:15.751	3:30.025
84	1:16.888	3:31.162
123	1:26.831	3:41.105
178	1:27.591	3:41.865

LAP 2 @ 12:22:21.086

NO	BEHIND	LAP TIME
120		2:08.147
139	1.651	2:10.079
777	1.692	2:09.420
7	2.870	2:09.180
55	3.777	2:09.485
58	3.841	2:10.415
65	5.026	2:09.981
118	13.465	2:16.735
11	17.165	2:17.304
48	22.207	2:19.565
87	22.560	2:19.227
72	23.092	2:18.654
22	26.089	2:17.857
44	34.699	2:25.234
38	36.413	2:25.761
143	1:06.676	2:13.756
110	1:06.791	2:13.609
3	1:08.640	2:14.583
24	1:17.571	2:19.895
165	1:24.360	2:23.791
42	1:27.163	2:22.980
16	1:28.924	2:21.601
84	1:29.633	2:21.173
187	1:31.105	2:26.116
4	1:31.607	2:26.651
93	1:32.267	2:25.149
178	1:53.565	2:34.402
123	1:56.964	2:38.561

LAP 3 @ 12:24:29.335

NO	BEHIND	LAP TIME
120		2:08.249
777	2.801	2:09.358
139	3.629	2:10.227
7	3.978	2:09.357
55	4.056	2:08.528
58	4.262	2:08.670
65	6.847	2:10.070
118	19.989	2:14.773
11	26.343	2:17.427
72	34.925	2:20.082
87	35.524	2:21.213
48	35.559	2:21.601
22	36.576	2:18.736
44	51.781	2:25.331
38	52.388	2:24.224
143	1:12.451	2:14.024
110	1:12.901	2:14.359
3	1:16.057	2:15.666
24	1:30.578	2:21.256
16	1:38.907	2:18.232
165	1:39.087	2:22.976
84	1:39.228	2:17.844
42	1:40.413	2:21.499
187	1:44.322	2:21.466
4	1:49.356	2:25.998
93	1:50.123	2:26.105

LAP 4 @ 12:26:38.325

NO	BEHIND	LAP TIME
120		2:08.990
777	1.626	2:07.815
139	4.171	2:09.532
55	4.244	2:09.178
7	4.688	2:09.700
58	5.706	2:10.434
178	1 Lap	2:33.075
65	9.572	2:11.715
118	24.741	2:13.742
123	1 Lap	2:49.501
11	34.800	2:17.447
72	43.799	2:17.864
48	45.329	2:18.760
87	46.040	2:19.506
22	46.497	2:18.911
38	1:07.677	2:24.279
44	1:08.151	2:25.360
143	1:15.558	2:12.097
110	1:16.523	2:12.612
3	1:23.009	2:15.942
24	1:43.195	2:21.607
84	1:47.401	2:17.163
16	1:47.767	2:17.850
42	1:51.857	2:20.434
165	1:52.384	2:22.287
187	1:55.739	2:20.407
93	2:03.510	2:22.377
4	2:05.438	2:25.072

LAP 5 @ 12:28:46.575

NO	BEHIND	LAP TIME
120		2:08.250
777	0.506	2:07.130
139	4.426	2:08.505
55	5.170	2:09.176
7	5.253	2:08.815
58	5.799	2:08.343
65	12.330	2:11.008
118	29.634	2:13.143
178	1 Lap	2:31.113
11	43.926	2:17.376
72	55.133	2:19.584
48	55.510	2:18.431
87	56.529	2:18.739
22	56.889	2:18.642
123	1 Lap	2:43.329
143	1:19.442	2:12.134
110	1:21.627	2:13.354
44	1:23.078	2:23.177
38	1:24.388	2:24.961
3	1:30.508	2:15.749
24	1:54.237	2:19.292
84	1:56.158	2:17.007
16	1:56.343	2:16.826
42	2:03.946	2:20.339
165	2:08.125	2:23.991

LAP 6 @ 12:30:55.419

NO	BEHIND	LAP TIME
777		2:08.338
120	0.771	2:09.615
187	1 Lap	2:23.100
139	4.354	2:08.772
55	5.783	2:09.457
58	5.870	2:08.915
7	6.475	2:10.066
93	1 Lap	2:22.706
65	14.642	2:11.156
4	1 Lap	2:27.219
118	33.236	2:12.446
11	52.777	2:17.695
178	1 Lap	2:33.815
48	1:02.722	2:16.056
72	1:04.537	2:18.248
87	1:04.936	2:17.251
22	1:05.008	2:16.963
143	1:22.888	2:12.290
110	1:27.186	2:14.403
44	1:37.873	2:23.639
123	1 Lap	2:43.226
38	1:38.763	2:23.219
3	1:38.794	2:17.130
16	2:03.233	2:15.734
84	2:06.051	2:18.737

LAP 7 @ 12:33:03.063

NO	BEHIND	LAP TIME
777		2:07.644
120	1.076	2:07.949
24	1 Lap	2:23.824
139	6.309	2:09.599
58	7.655	2:09.429
55	7.769	2:09.630
42	1 Lap	2:20.646
7	8.721	2:09.890
165	1 Lap	2:24.052
187	1 Lap	2:22.138
65	18.552	2:11.554
93	1 Lap	2:23.718
4	1 Lap	2:26.966
118	38.585	2:12.993
11	1:04.331	2:19.198
48	1:11.374	2:16.296
22	1:14.739	2:17.375
72	1:15.558	2:18.665
87	1:15.811	2:18.519
178	1 Lap	2:31.881
143	1:29.139	2:13.895
110	1:33.972	2:14.430
3	1:47.676	2:16.526
44	1:52.058	2:21.829
38	1:55.416	2:24.297
16	2:12.749	2:17.160
123	1 Lap	2:44.753
84	2:17.430	2:19.023

Weather / Track : Cloudy / Dry

Snetterton 300
Circuit Length = 2.9689 miles
Start: 12:17 Flag 12:33 End: 12:35

Results can be found at www.tsl-timing.com

Printed - 12:40 Sunday, 07 September 2014

BMCRC - MRO Championships 2014 - Rnd 8 @ Snetterton 300

BMCRC Rookie Minitwins & BMCRC Rookie 400

RACE 7 - LAP ANALYSIS

DIFF = Difference To Personal Best Lap

P1 777 Mason WILLIAMS

LAP	LAP TIME		DIFF	MPH	TIME OF DAY
1 -	2:14.974		7.844	79.18	12:20:13.358
2 -	2:09.420		2.290	82.58	12:22:22.778
3 -	2:09.358		2.228	82.62	12:24:32.136
4 -	2:07.815	(3)	0.685	83.62	12:26:39.951
5 -	***2:07.130***	**(1)**		***84.07***	***12:28:47.081***
6 -	2:08.338		1.208	83.28	12:30:55.419
7 -	2:07.644	**(2)**	0.514	83.73	12:33:03.063

P2 120 Ben BODY

LAP	LAP TIME		DIFF	MPH	TIME OF DAY
1 -	2:14.555		6.606	79.43	12:20:12.939
2 -	2:08.147	**(2)**	0.198	83.40	12:22:21.086
3 -	2:08.249	**(3)**	0.300	83.33	12:24:29.335
4 -	2:08.990		1.041	82.85	12:26:38.325
5 -	2:08.250		0.301	83.33	12:28:46.575
6 -	2:09.615		1.666	82.46	12:30:56.190
7 -	***2:07.949***	**(1)**		***83.53***	***12:33:04.139***

P3 139 Byron KIRK

LAP	LAP TIME		DIFF	MPH	TIME OF DAY
1 -	2:14.274		5.769	79.59	12:20:12.658
2 -	2:10.079		1.574	82.16	12:22:22.737
3 -	2:10.227		1.722	82.07	12:24:32.964
4 -	2:09.532	**(3)**	1.027	82.51	12:26:42.496
5 -	***2:08.505***	**(1)**		***83.17***	***12:28:51.001***
6 -	2:08.772	**(2)**	0.267	83.00	12:30:59.773
7 -	2:09.599		1.094	82.47	12:33:09.372

P4 58 Steve COSTIN

LAP	LAP TIME		DIFF	MPH	TIME OF DAY
1 -	2:16.128		7.785	78.51	12:20:14.512
2 -	2:10.415		2.072	81.95	12:22:24.927
3 -	2:08.670	**(2)**	0.327	83.06	12:24:33.597
4 -	2:10.434		2.091	81.94	12:26:44.031
5 -	***2:08.343***	**(1)**		***83.27***	***12:28:52.374***
6 -	2:08.915	**(3)**	0.572	82.90	12:31:01.289
7 -	2:09.429		1.086	82.57	12:33:10.718

P5 55 Stuart HILL

LAP	LAP TIME		DIFF	MPH	TIME OF DAY
1 -	2:16.994		8.466	78.01	12:20:15.378
2 -	2:09.485		0.957	82.54	12:22:24.863
3 -	***2:08.528***	**(1)**		***83.15***	***12:24:33.391***
4 -	2:09.178	**(3)**	0.650	82.73	12:26:42.569
5 -	2:09.176	**(2)**	0.648	82.74	12:28:51.745
6 -	2:09.457		0.929	82.56	12:31:01.202
7 -	2:09.630		1.102	82.45	12:33:10.832

P6 7 Richard HICKLING

LAP	LAP TIME		DIFF	MPH	TIME OF DAY
1 -	2:16.392		7.577	78.36	12:20:14.776
2 -	2:09.180	**(2)**	0.365	82.73	12:22:23.956
3 -	2:09.357	**(3)**	0.542	82.62	12:24:33.313
4 -	2:09.700		0.885	82.40	12:26:43.013
5 -	***2:08.815***	**(1)**		***82.97***	***12:28:51.828***
6 -	2:10.066		1.251	82.17	12:31:01.894
7 -	2:09.890		1.075	82.28	12:33:11.784

DIFF = Difference To Personal Best Lap

P7 65 Richard BUTT

LAP	LAP TIME		DIFF	MPH	TIME OF DAY
1 -	2:17.747		7.766	77.59	12:20:16.131
2 -	***2:09.981***	**(1)**		***82.22***	***12:22:26.112***
3 -	2:10.070	**(2)**	0.089	82.17	12:24:36.182
4 -	2:11.715		1.734	81.14	12:26:47.897
5 -	2:11.008	**(3)**	1.027	81.58	12:28:58.905
6 -	2:11.156		1.175	81.49	12:31:10.061
7 -	2:11.554		1.573	81.24	12:33:21.615

P8 118 James PLUMMER

LAP	LAP TIME		DIFF	MPH	TIME OF DAY
1 -	2:19.432		6.986	76.65	12:20:17.816
2 -	2:16.735		4.289	78.16	12:22:34.551
3 -	2:14.773		2.327	79.30	12:24:49.324
4 -	2:13.742		1.296	79.91	12:27:03.066
5 -	2:13.143	**(3)**	0.697	80.27	12:29:16.209
6 -	***2:12.446***	**(1)**		***80.69***	***12:31:28.655***
7 -	2:12.993	**(2)**	0.547	80.36	12:33:41.648

P9 11 Paul TAFFURELLI

LAP	LAP TIME		DIFF	MPH	TIME OF DAY
1 -	2:22.563		5.259	74.97	12:20:20.947
2 -	***2:17.304***	**(1)**		***77.84***	***12:22:38.251***
3 -	2:17.427	**(3)**	0.123	77.77	12:24:55.678
4 -	2:17.447		0.143	77.76	12:27:13.125
5 -	2:17.376	**(2)**	0.072	77.80	12:29:30.501
6 -	2:17.695		0.391	77.62	12:31:48.196
7 -	2:19.198		1.894	76.78	12:34:07.394

P10 48 Shaun WALLIS

LAP	LAP TIME		DIFF	MPH	TIME OF DAY
1 -	2:25.344		9.288	73.53	12:20:23.728
2 -	2:19.565		3.509	76.58	12:22:43.293
3 -	2:21.601		5.545	75.48	12:25:04.894
4 -	2:18.760		2.704	77.02	12:27:23.654
5 -	2:18.431	**(3)**	2.375	77.20	12:29:42.085
6 -	***2:16.056***	**(1)**		***78.55***	***12:31:58.141***
7 -	2:16.296	**(2)**	0.240	78.41	12:34:14.437

P11 22 Darren DOWDS

LAP	LAP TIME		DIFF	MPH	TIME OF DAY
1 -	2:30.934		13.971	70.81	12:20:29.318
2 -	2:17.857	**(3)**	0.894	77.53	12:22:47.175
3 -	2:18.736		1.773	77.03	12:25:05.911
4 -	2:18.911		1.948	76.94	12:27:24.822
5 -	2:18.642		1.679	77.09	12:29:43.464
6 -	***2:16.963***	**(1)**		***78.03***	***12:32:00.427***
7 -	2:17.375	**(2)**	0.412	77.80	12:34:17.802

P12 72 Kevin MILLER

LAP	LAP TIME		DIFF	MPH	TIME OF DAY
1 -	2:27.140		9.276	72.63	12:20:25.524
2 -	2:18.654	**(3)**	0.790	77.08	12:22:44.178
3 -	2:20.082		2.218	76.29	12:25:04.260
4 -	***2:17.864***	**(1)**		***77.52***	***12:27:22.124***
5 -	2:19.584		1.720	76.57	12:29:41.708
6 -	2:18.248	**(2)**	0.384	77.31	12:31:59.956

Weather / Track : Cloudy / Dry

Snetterton 300
Circuit Length = 2.9689 miles
Start: 12:17 Flag 12:33 End: 12:35

BMCRC - MRO Championships 2014 - Rnd 8 @ Snetterton 300

BMCRC Rookie Minitwins & BMCRC Rookie 400

RACE 7 - LAP ANALYSIS

DIFF = Difference To Personal Best Lap

7 -	2:18.665	0.801	77.07	12:34:18.621

P13 87 Tristan REVELL

LAP	LAP TIME	DIFF	MPH	TIME OF DAY
1 -	2:26.035	8.784	73.18	12:20:24.419
2 -	2:19.227	1.976	76.76	12:22:43.646
3 -	2:21.213	3.962	75.68	12:25:04.859
4 -	2:19.506	2.255	76.61	12:27:24.365
5 -	2:18.739 **(3)**	1.488	77.03	12:29:43.104
6 -	***2:17.251*** **(1)**		***77.87***	***12:32:00.355***
7 -	2:18.519 **(2)**	1.268	77.15	12:34:18.874

P14 143 Scott PICKLES

LAP	LAP TIME	DIFF	MPH	TIME OF DAY
1 -	3:15.622	1:03.525	54.63	12:21:14.006
2 -	2:13.756	1.659	79.90	12:23:27.762
3 -	2:14.024	1.927	79.74	12:25:41.786
4 -	***2:12.097*** **(1)**		***80.91***	***12:27:53.883***
5 -	2:12.134 **(2)**	0.037	80.88	12:30:06.017
6 -	2:12.290 **(3)**	0.193	80.79	12:32:18.307
7 -	2:13.895	1.798	79.82	12:34:32.202

P15 110 Tim LOOKER

LAP	LAP TIME	DIFF	MPH	TIME OF DAY
1 -	3:15.884	1:03.272	54.56	12:21:14.268
2 -	2:13.609 **(3)**	0.997	79.99	12:23:27.877
3 -	2:14.359	1.747	79.54	12:25:42.236
4 -	***2:12.612*** **(1)**		***80.59***	***12:27:54.848***
5 -	2:13.354 **(2)**	0.742	80.14	12:30:08.202
6 -	2:14.403	1.791	79.52	12:32:22.605
7 -	2:14.430	1.818	79.50	12:34:37.035

P16 3 David COMBRINCK

LAP	LAP TIME	DIFF	MPH	TIME OF DAY
1 -	3:16.759	1:02.176	54.32	12:21:15.143
2 -	***2:14.583*** **(1)**		***79.41***	***12:23:29.726***
3 -	2:15.666 **(2)**	1.083	78.78	12:25:45.392
4 -	2:15.942	1.359	78.62	12:28:01.334
5 -	2:15.749 **(3)**	1.166	78.73	12:30:17.083
6 -	2:17.130	2.547	77.94	12:32:34.213
7 -	2:16.526	1.943	78.28	12:34:50.739

P17 44 Peter DAVIES

LAP	LAP TIME	DIFF	MPH	TIME OF DAY
1 -	2:32.167	10.338	70.23	12:20:30.551
2 -	2:25.234	3.405	73.59	12:22:55.785
3 -	2:25.331	3.502	73.54	12:25:21.116
4 -	2:25.360	3.531	73.52	12:27:46.476
5 -	2:23.177 **(2)**	1.348	74.64	12:30:09.653
6 -	2:23.639 **(3)**	1.810	74.40	12:32:33.292
7 -	***2:21.829*** **(1)**		***75.35***	***12:34:55.121***

P18 38 Bob COUCHMAN

LAP	LAP TIME	DIFF	MPH	TIME OF DAY
1 -	2:33.354	10.135	69.69	12:20:31.738
2 -	2:25.761	2.542	73.32	12:22:57.499
3 -	2:24.224 **(2)**	1.005	74.10	12:25:21.723
4 -	2:24.279 **(3)**	1.060	74.07	12:27:46.002
5 -	2:24.961	1.742	73.73	12:30:10.963

DIFF = Difference To Personal Best Lap

6 -	***2:23.219*** **(1)**		***74.62***	***12:32:34.182***
7 -	2:24.297	1.078	74.07	12:34:58.479

P19 16 Andrew WILKINS

LAP	LAP TIME	DIFF	MPH	TIME OF DAY
1 -	3:30.025	1:14.291	50.88	12:21:28.409
2 -	2:21.601	5.867	75.48	12:23:50.010
3 -	2:18.232	2.498	77.31	12:26:08.242
4 -	2:17.850	2.116	77.53	12:28:26.092
5 -	2:16.826 **(2)**	1.092	78.11	12:30:42.918
6 -	***2:15.734*** **(1)**		***78.74***	***12:32:58.652***
7 -	2:17.160 **(3)**	1.426	77.92	12:35:15.812

P20 84 Gavin SCHOFIELD

LAP	LAP TIME	DIFF	MPH	TIME OF DAY
1 -	3:31.162	1:14.155	50.61	12:21:29.546
2 -	2:21.173	4.166	75.70	12:23:50.719
3 -	2:17.844 **(3)**	0.837	77.53	12:26:08.563
4 -	2:17.163 **(2)**	0.156	77.92	12:28:25.726
5 -	***2:17.007*** **(1)**		***78.01***	***12:30:42.733***
6 -	2:18.737	1.730	77.03	12:33:01.470
7 -	2:19.023	2.016	76.87	12:35:20.493

P21 24 Harley GODZISZ

LAP	LAP TIME	DIFF	MPH	TIME OF DAY
1 -	3:20.378	1:01.086	53.33	12:21:18.762
2 -	2:19.895 **(2)**	0.603	76.40	12:23:38.657
3 -	2:21.256 **(3)**	1.964	75.66	12:25:59.913
4 -	2:21.607	2.315	75.47	12:28:21.520
5 -	***2:19.292*** **(1)**		***76.73***	***12:30:40.812***
6 -	2:23.824	4.532	74.31	12:33:04.636

P22 42 David ATKINS

LAP	LAP TIME	DIFF	MPH	TIME OF DAY
1 -	3:26.885	1:06.546	51.66	12:21:25.269
2 -	2:22.980	2.641	74.75	12:23:48.249
3 -	2:21.499	1.160	75.53	12:26:09.748
4 -	2:20.434 **(2)**	0.095	76.10	12:28:30.182
5 -	***2:20.339*** **(1)**		***76.15***	***12:30:50.521***
6 -	2:20.646 **(3)**	0.307	75.99	12:33:11.167

P23 165 Andrew MOXON

LAP	LAP TIME	DIFF	MPH	TIME OF DAY
1 -	3:23.271	1:00.984	52.58	12:21:21.655
2 -	2:23.791 **(3)**	1.504	74.33	12:23:45.446
3 -	2:22.976 **(2)**	0.689	74.75	12:26:08.422
4 -	***2:22.287*** **(1)**		***75.11***	***12:28:30.709***
5 -	2:23.991	1.704	74.22	12:30:54.700
6 -	2:24.052	1.765	74.19	12:33:18.752

P24 187 Peter HIGGINS

LAP	LAP TIME	DIFF	MPH	TIME OF DAY
1 -	3:27.691	1:07.284	51.46	12:21:26.075
2 -	2:26.116	5.709	73.14	12:23:52.191
3 -	2:21.466 **(2)**	1.059	75.55	12:26:13.657
4 -	***2:20.407*** **(1)**		***76.12***	***12:28:34.064***
5 -	2:23.100	2.693	74.68	12:30:57.164
6 -	2:22.138 **(3)**	1.731	75.19	12:33:19.302

Weather / Track : Cloudy / Dry

Snetterton 300
Circuit Length = 2.9689 miles
Start: 12:17 Flag 12:33 End: 12:35

BMCRC - MRO Championships 2014 - Rnd 8 @ Snetterton 300

BMCRC Rookie Minitwins & BMCRC Rookie 400

RACE 7 - LAP ANALYSIS

DIFF = Difference To Personal Best Lap

P25 93 Monica ISAAC

LAP	LAP TIME		DIFF	MPH	TIME OF DAY
1 -	3:29.820		1:07.443	50.93	12:21:28.204
2 -	2:25.149		2.772	73.63	12:23:53.353
3 -	2:26.105		3.728	73.15	12:26:19.458
4 -	***2:22.377***	**(1)**		***75.06***	***12:28:41.835***
5 -	2:22.706	**(2)**	0.329	74.89	12:31:04.541
6 -	2:23.718	**(3)**	1.341	74.36	12:33:28.259

P26 4 Nigel FRANKLIN

LAP	LAP TIME		DIFF	MPH	TIME OF DAY
1 -	3:27.658		1:02.586	51.46	12:21:26.042
2 -	2:26.651	**(3)**	1.579	72.88	12:23:52.693
3 -	2:25.998	**(2)**	0.926	73.20	12:26:18.691
4 -	***2:25.072***	**(1)**		***73.67***	***12:28:43.763***
5 -	2:27.219		2.147	72.59	12:31:10.982
6 -	2:26.966		1.894	72.72	12:33:37.948

P27 178 Richard MORRIS

LAP	LAP TIME		DIFF	MPH	TIME OF DAY
1 -	3:41.865		1:10.752	48.17	12:21:40.249
2 -	2:34.402		3.289	69.22	12:24:14.651
3 -	2:33.075	**(3)**	1.962	69.82	12:26:47.726
4 -	***2:31.113***	**(1)**		***70.72***	***12:29:18.839***
5 -	2:33.815		2.702	69.48	12:31:52.654
6 -	2:31.881	**(2)**	0.768	70.37	12:34:24.535

P28 123 Heather BELCHER

LAP	LAP TIME		DIFF	MPH	TIME OF DAY
1 -	3:41.105		1:02.544	48.33	12:21:39.489
2 -	***2:38.561***	**(1)**		***67.40***	***12:24:18.050***
3 -	2:49.501		10.940	63.05	12:27:07.551
4 -	2:43.329	**(3)**	4.768	65.43	12:29:50.880
5 -	2:43.226	**(2)**	4.665	65.48	12:32:34.106
6 -	2:44.753		6.192	64.87	12:35:18.859

Weather / Track : Cloudy / Dry

Snetterton 300
Circuit Length = 2.9689 miles
Start: 12:17 Flag 12:33 End: 12:35

BMCRC - MRO Championships 2014 - Rnd 8 @ Snetterton 300

BMCRC Rookie Minitwins & BMCRC Rookie 400

RACE 16 - GRID



Snetterton 300
Circuit Length = 2.9689 miles

These results are provisional until the conclusion of any judicial and technical matters.

Clerk Of Course :		Timekeeper :

Results can be found at www.tsl-timing.com

Printed - 12:42 Sunday, 07 September 2014

TIMING SOLUTIONS LTD

BMCRC - MRO Championships 2014 - Rnd 8 @ Snetterton 300

BMCRC Rookie Minitwins & BMCRC Rookie 400

RACE 16 - CLASSIFICATION

CLASS : R4

POS	NO	CL	NAME	ENTRY	LAPS	TIME	GAP	DIFF	MPH	BEST	ON
1	**110**	R4	**Tim LOOKER**	Kawasaki -	**7**	16:45.555			74.40	**2:13.434**	7
2	**143**	R4	**Scott PICKLES**	Kawasaki -	**7**	16:45.885	**1:40.132**	0.330	74.37	**2:13.842**	7
3	**3**	R4	**David COMBRINCK**	Kawasaki -	**7**	17:04.701	**1:58.948**	1.212	73.01	**2:16.943**	4
4	**24**	R4	**Harley GODZISZ**	Honda - Jon Boy Services	**7**	17:24.938	**2:19.185**	20.237	71.59	**2:18.268**	3
5	**42**	R4	**David ATKINS**	Honda -	**6**	15:22.980	**1 Lap**	1 Lap	69.47	**2:21.519**	3
6	**4**	R4	**Nigel FRANKLIN**	Kawasaki -	**6**	15:30.007	**1 Lap**	7.027	68.95	**2:23.559**	2
7	**187**	R4	**Peter HIGGINS**	Kawasaki -	**6**	15:30.421	**1 Lap**	0.414	68.92	**2:23.506**	2
8	**93**	R4	**Monica ISAAC**	Kawasaki - Fins Motorcycles	**6**	15:38.045	**1 Lap**	7.624	68.36	**2:24.711**	4
9	**178**	R4	**Richard MORRIS**	Suzuki -	**6**	16:51.311	**1 Lap**	1:13.266	63.41	**2:35.139**	6
10	**123**	R4	**Heather BELCHER**	Kawasaki -	**6**	17:10.272	**1 Lap**	18.961	62.24	**2:38.498**	6
DNF	**88**	R4	**Mark THOMPSON**	Kawasaki - Flintstone Tyres/David Simon Tuning	**2**	5:42.659	**5 Laps**	2 Laps	62.38	**2:21.170**	2
DNF	**16**	R4	**Andrew WILKINS**	Honda -	**0**						0

CLASS : RMT

POS	NO	CL	NAME	ENTRY	LAPS	TIME	GAP	DIFF	MPH	BEST	ON
1	**120**	RMT	**Ben BODY**	Suzuki -	**7**	15:05.753			82.60	**2:07.991**	4
2	**777**	RMT	**Mason WILLIAMS**	Suzuki -	**7**	15:07.642	**1.889**	1.889	82.42	**2:08.376**	4
3	**58**	RMT	**Steve COSTIN**	Suzuki -	**7**	15:10.916	**5.163**	3.274	82.13	**2:08.503**	7
4	**55**	RMT	**Stuart HILL**	Suzuki - Motobreak/Jap4Performance	**7**	15:22.586	**16.833**	11.670	81.09	**2:09.588**	2
5	**7**	RMT	**Richard HICKLING**	Suzuki -	**7**	15:28.052	**22.299**	5.466	80.61	**2:10.355**	6
6	**65**	RMT	**Richard BUTT**	Suzuki - KJ Shelley Builders	**7**	15:28.856	**23.103**	0.804	80.54	**2:10.297**	6
7	**118**	RMT	**James PLUMMER**	Suzuki -	**7**	15:38.964	**33.211**	10.108	79.67	**2:12.139**	6
8	**11**	RMT	**Paul TAFFURELLI**	Suzuki - Jesfer Technology	**7**	16:15.673	**1:09.920**	36.709	76.68	**2:17.024**	7
9	**87**	RMT	**Tristan REVELL**	Suzuki -	**7**	16:16.427	**1:10.674**	0.754	76.62	**2:16.037**	4
10	**22**	RMT	**Darren DOWDS**	Suzuki -	**7**	16:27.586	**1:21.833**	11.159	75.75	**2:18.447**	3
11	**72**	RMT	**Kevin MILLER**	Suzuki - Simon & Alexa Bisson	**7**	16:28.784	**1:23.031**	1.198	75.66	**2:17.971**	3
12	**48**	RMT	**Shaun WALLIS**	Suzuki -	**7**	16:37.307	**1:31.554**	8.523	75.01	**2:19.888**	7
13	**44**	RMT	**Peter DAVIES**	Suzuki -	**7**	17:03.008	**1:57.255**	17.123	73.13	**2:24.416**	7
14	**38**	RMT	**Bob COUCHMAN**	Suzuki -	**7**	17:03.489	**1:57.736**	0.481	73.09	**2:23.960**	6
DNF	**139**	RMT	**Byron KIRK**	Suzuki -	**4**	8:39.836	**3 Laps**	2 Laps	82.24	**2:08.188**	3

FASTEST LAP

	120	RMT	**Ben BODY**	Suzuki -	**4**	2:07.991	83.50 mph	134.39 kph
	110	R4	**Tim LOOKER**	Kawasaki -	**7**	2:13.434	80.10 mph	128.90 kph

Weather / Track : Cloudy / Dry

These results are provisional until the conclusion of any judicial and technical matters.

Snetterton 300
Circuit Length = 2.9689 miles
Start: 16:24 Flag 16:39 End: 16:42

Clerk Of Course :		Timekeeper :

Results can be found at www.tsl-timing.com

Printed - 16:48 Sunday, 07 September 2014

TSL SPORTS TIMING
TIMING SOLUTIONS LTD

BMCRC - MRO Championships 2014 - Rnd 8 @ Snetterton 300

BMCRC Rookie Minitwins & BMCRC Rookie 400

RACE 16 - LAP CHART

LAP 1 @ 16:26:51.179

NO	BEHIND	LAP TIME
120		2:14.111
139	0.169	2:14.280
55	1.188	2:15.299
58	1.285	2:15.396
777	1.469	2:15.580
118	2.698	2:16.809
7	3.320	2:17.431
65	3.699	2:17.810
11	9.151	2:23.262
48	11.124	2:25.235
22	11.612	2:25.723
72	12.247	2:26.358
87	12.291	2:26.402
44	17.486	2:31.597
38	19.102	2:33.213
143	1:04.396	3:18.507
110	1:04.508	3:18.619
3	1:04.856	3:18.967
88	1:07.378	3:21.489
24	1:08.225	3:22.336
4	1:12.913	3:27.024
42	1:13.470	3:27.581
187	1:14.454	3:28.565
93	1:17.632	3:31.743
178	1:28.366	3:42.477
123	1:36.979	3:51.090

LAP 2 @ 16:28:59.411

NO	BEHIND	LAP TIME
120		2:08.232
139	0.424	2:08.487
777	1.754	2:08.517
58	1.851	2:08.798
55	2.544	2:09.588
7	7.206	2:12.118
65	7.620	2:12.153
118	8.545	2:14.079
11	19.839	2:18.920
22	22.546	2:19.166
87	23.254	2:19.195
72	23.576	2:19.561
48	33.117	2:30.225
44	34.532	2:25.278
38	35.882	2:25.012
143	1:11.966	2:15.802
110	1:12.189	2:15.913
3	1:16.772	2:20.148
24	1:19.551	2:19.558
88	1:20.316	2:21.170
4	1:28.240	2:23.559
42	1:28.600	2:23.362
187	1:29.728	2:23.506
93	1:34.496	2:25.096
178	1:56.142	2:36.008

LAP 3 @ 16:31:07.748

NO	BEHIND	LAP TIME
120		2:08.337
139	0.275	2:08.188
123	1 Lap	2:40.415
777	1.838	2:08.421
58	2.561	2:09.047
55	4.195	2:09.988
7	11.706	2:12.837
65	11.849	2:12.566
118	13.907	2:13.699
11	31.382	2:19.880
22	32.656	2:18.447
72	33.210	2:17.971
87	37.445	2:22.528
48	45.809	2:21.029
44	52.369	2:26.174
38	53.725	2:26.180
143	1:17.998	2:14.369
110	1:18.503	2:14.651
3	1:25.413	2:16.978
24	1:29.482	2:18.268
42	1:41.782	2:21.519
4	1:45.417	2:25.514
187	1:46.893	2:25.502
93	1:52.043	2:25.884

LAP 4 @ 16:33:15.739

NO	BEHIND	LAP TIME
120		2:07.991
139	1.165	2:08.881
777	2.223	2:08.376
58	4.271	2:09.701
55	7.351	2:11.147
7	15.887	2:12.172
65	16.196	2:12.338
118	20.099	2:14.183
178	1 Lap	2:43.760
123	1 Lap	2:40.098
11	43.953	2:20.562
72	44.504	2:19.285
87	45.491	2:16.037
22	48.312	2:23.647
48	58.182	2:20.364
44	1:09.369	2:24.991
38	1:10.208	2:24.474
143	1:24.631	2:14.624
110	1:24.692	2:14.180
3	1:34.365	2:16.943
24	1:41.797	2:20.306
42	1:57.058	2:23.267
4	2:02.141	2:24.715
187	2:03.265	2:24.363

LAP 5 @ 16:35:24.084

NO	BEHIND	LAP TIME
120		2:08.345
93	1 Lap	2:24.711
777	2.852	2:08.974
58	4.451	2:08.525
55	10.356	2:11.350
7	19.889	2:12.347
65	20.153	2:12.302
118	27.199	2:15.445
178	1 Lap	2:36.838
11	53.734	2:18.126
87	55.725	2:18.579
22	1:00.624	2:20.657
72	1:03.344	2:27.185
123	1 Lap	2:41.436
48	1:10.359	2:20.522
44	1:26.434	2:25.410
38	1:27.950	2:26.087
143	1:30.620	2:14.334
110	1:30.927	2:14.580
3	1:43.242	2:17.222
24	1:54.273	2:20.821

LAP 6 @ 16:37:33.905

NO	BEHIND	LAP TIME
120		2:09.821
777	2.130	2:09.099
42	1 Lap	2:23.426
58	5.576	2:10.946
4	1 Lap	2:23.993
187	1 Lap	2:24.241
55	12.545	2:12.010
93	1 Lap	2:25.143
7	20.423	2:10.355
65	20.629	2:10.297
118	29.517	2:12.139
11	1:01.812	2:17.899
87	1:02.515	2:16.611
22	1:09.701	2:18.898
72	1:13.672	2:20.149
178	1 Lap	2:37.089
48	1:20.582	2:20.044
123	1 Lap	2:38.735
143	1:35.206	2:14.407
110	1:35.284	2:14.178
44	1:41.755	2:25.142
38	1:42.089	2:23.960
3	1:50.546	2:17.125
24	2:05.239	2:20.787

LAP 7 @ 16:39:42.821

NO	BEHIND	LAP TIME
120		2:08.916
777	1.889	2:08.675
58	5.163	2:08.503
55	16.833	2:13.204
42	1 Lap	2:23.825
7	22.299	2:10.792
65	23.103	2:11.390
4	1 Lap	2:25.202
187	1 Lap	2:24.244
93	1 Lap	2:25.468
118	33.211	2:12.610
11	1:09.920	2:17.024
87	1:10.674	2:17.075
22	1:21.833	2:21.048
72	1:23.031	2:18.275
48	1:31.554	2:19.888
110	1:39.802	2:13.434
143	1:40.132	2:13.842
178	1 Lap	2:35.139
44	1:57.255	2:24.416
38	1:57.736	2:24.563
3	1:58.948	2:17.318
123	1 Lap	2:38.498
24	2:19.185	2:22.862

Weather / Track : Cloudy / Dry

Snetterton 300
Circuit Length = 2.9689 miles
Start: 16:24 Flag 16:39 End: 16:42

Results can be found at www.tsl-timing.com

Printed - 16:49 Sunday, 07 September 2014

BMCRC - MRO Championships 2014 - Rnd 8 @ Snetterton 300

BMCRC Rookie Minitwins & BMCRC Rookie 400

RACE 16 - LAP ANALYSIS

DIFF = Difference To Personal Best Lap

P1 120 Ben BODY

LAP	LAP TIME		DIFF	MPH	TIME OF DAY
1 -	2:14.111		6.120	79.69	16:26:51.179
2 -	2:08.232	(2)	0.241	83.34	16:28:59.411
3 -	2:08.337	(3)	0.346	83.28	16:31:07.748
4 -	***2:07.991***	**(1)**		***83.50***	***16:33:15.739***
5 -	2:08.345		0.354	83.27	16:35:24.084
6 -	2:09.821		1.830	82.32	16:37:33.905
7 -	2:08.916		0.925	82.90	16:39:42.821

P2 777 Mason WILLIAMS

LAP	LAP TIME		DIFF	MPH	TIME OF DAY
1 -	2:15.580		7.204	78.83	16:26:52.648
2 -	2:08.517	(3)	0.141	83.16	16:29:01.165
3 -	2:08.421	(2)	0.045	83.22	16:31:09.586
4 -	***2:08.376***	**(1)**		***83.25***	***16:33:17.962***
5 -	2:08.974		0.598	82.87	16:35:26.936
6 -	2:09.099		0.723	82.78	16:37:36.035
7 -	2:08.675		0.299	83.06	16:39:44.710

P3 58 Steve COSTIN

LAP	LAP TIME		DIFF	MPH	TIME OF DAY
1 -	2:15.396		6.893	78.93	16:26:52.464
2 -	2:08.798	(3)	0.295	82.98	16:29:01.262
3 -	2:09.047		0.544	82.82	16:31:10.309
4 -	2:09.701		1.198	82.40	16:33:20.010
5 -	2:08.525	(2)	0.022	83.15	16:35:28.535
6 -	2:10.946		2.443	81.62	16:37:39.481
7 -	***2:08.503***	**(1)**		***83.17***	***16:39:47.984***

P4 55 Stuart HILL

LAP	LAP TIME		DIFF	MPH	TIME OF DAY
1 -	2:15.299		5.711	78.99	16:26:52.367
2 -	***2:09.588***	**(1)**		***82.47***	***16:29:01.955***
3 -	2:09.988	(2)	0.400	82.22	16:31:11.943
4 -	2:11.147	(3)	1.559	81.49	16:33:23.090
5 -	2:11.350		1.762	81.37	16:35:34.440
6 -	2:12.010		2.422	80.96	16:37:46.450
7 -	2:13.204		3.616	80.23	16:39:59.654

P5 7 Richard HICKLING

LAP	LAP TIME		DIFF	MPH	TIME OF DAY
1 -	2:17.431		7.076	77.77	16:26:54.499
2 -	2:12.118	(3)	1.763	80.89	16:29:06.617
3 -	2:12.837		2.482	80.46	16:31:19.454
4 -	2:12.172		1.817	80.86	16:33:31.626
5 -	2:12.347		1.992	80.75	16:35:43.973
6 -	***2:10.355***	**(1)**		***81.99***	***16:37:54.328***
7 -	2:10.792	(2)	0.437	81.71	16:40:05.120

P6 65 Richard BUTT

LAP	LAP TIME		DIFF	MPH	TIME OF DAY
1 -	2:17.810		7.513	77.55	16:26:54.878
2 -	2:12.153	(3)	1.856	80.87	16:29:07.031
3 -	2:12.566		2.269	80.62	16:31:19.597
4 -	2:12.338		2.041	80.76	16:33:31.935
5 -	2:12.302		2.005	80.78	16:35:44.237
6 -	***2:10.297***	**(1)**		***82.02***	***16:37:54.534***
7 -	2:11.390	(2)	1.093	81.34	16:40:05.924

DIFF = Difference To Personal Best Lap

P7 118 James PLUMMER

LAP	LAP TIME		DIFF	MPH	TIME OF DAY
1 -	2:16.809		4.670	78.12	16:26:53.877
2 -	2:14.079		1.940	79.71	16:29:07.956
3 -	2:13.699	(3)	1.560	79.94	16:31:21.655
4 -	2:14.183		2.044	79.65	16:33:35.838
5 -	2:15.445		3.306	78.91	16:35:51.283
6 -	***2:12.139***	**(1)**		***80.88***	***16:38:03.422***
7 -	2:12.610	(2)	0.471	80.59	16:40:16.032

P8 11 Paul TAFFURELLI

LAP	LAP TIME		DIFF	MPH	TIME OF DAY
1 -	2:23.262		6.238	74.60	16:27:00.330
2 -	2:18.920		1.896	76.93	16:29:19.250
3 -	2:19.880		2.856	76.40	16:31:39.130
4 -	2:20.562		3.538	76.03	16:33:59.692
5 -	2:18.126	(3)	1.102	77.37	16:36:17.818
6 -	2:17.899	(2)	0.875	77.50	16:38:35.717
7 -	***2:17.024***	**(1)**		***78.00***	***16:40:52.741***

P9 87 Tristan REVELL

LAP	LAP TIME		DIFF	MPH	TIME OF DAY
1 -	2:26.402		10.365	73.00	16:27:03.470
2 -	2:19.195		3.158	76.78	16:29:22.665
3 -	2:22.528		6.491	74.98	16:31:45.193
4 -	***2:16.037***	**(1)**		***78.56***	***16:34:01.230***
5 -	2:18.579		2.542	77.12	16:36:19.809
6 -	2:16.611	(2)	0.574	78.23	16:38:36.420
7 -	2:17.075	(3)	1.038	77.97	16:40:53.495

P10 22 Darren DOWDS

LAP	LAP TIME		DIFF	MPH	TIME OF DAY
1 -	2:25.723		7.276	73.34	16:27:02.791
2 -	2:19.166	(3)	0.719	76.80	16:29:21.957
3 -	***2:18.447***	**(1)**		***77.19***	***16:31:40.404***
4 -	2:23.647		5.200	74.40	16:34:04.051
5 -	2:20.657		2.210	75.98	16:36:24.708
6 -	2:18.898	(2)	0.451	76.94	16:38:43.606
7 -	2:21.048		2.601	75.77	16:41:04.654

P11 72 Kevin MILLER

LAP	LAP TIME		DIFF	MPH	TIME OF DAY
1 -	2:26.358		8.387	73.02	16:27:03.426
2 -	2:19.561		1.590	76.58	16:29:22.987
3 -	***2:17.971***	**(1)**		***77.46***	***16:31:40.958***
4 -	2:19.285	(3)	1.314	76.73	16:34:00.243
5 -	2:27.185		9.214	72.61	16:36:27.428
6 -	2:20.149		2.178	76.26	16:38:47.577
7 -	2:18.275	(2)	0.304	77.29	16:41:05.852

P12 48 Shaun WALLIS

LAP	LAP TIME		DIFF	MPH	TIME OF DAY
1 -	2:25.235		5.347	73.59	16:27:02.303
2 -	2:30.225		10.337	71.14	16:29:32.528
3 -	2:21.029		1.141	75.78	16:31:53.557
4 -	2:20.364	(3)	0.476	76.14	16:34:13.921
5 -	2:20.522		0.634	76.05	16:36:34.443
6 -	2:20.044	(2)	0.156	76.31	16:38:54.487

Weather / Track : Cloudy / Dry

Snetterton 300
Circuit Length = 2.9689 miles
Start: 16:24 Flag 16:39 End: 16:42

BMCRC - MRO Championships 2014 - Rnd 8 @ Snetterton 300

BMCRC Rookie Minitwins & BMCRC Rookie 400

RACE 16 - LAP ANALYSIS

DIFF = Difference To Personal Best Lap

7 -	***2:19.888*** **(1)**		***76.40***	***16:41:14.375***

P13 110 Tim LOOKER

LAP	LAP TIME		DIFF	MPH	TIME OF DAY
1 -	3:18.619		1:05.185	53.81	16:27:55.687
2 -	2:15.913		2.479	78.63	16:30:11.600
3 -	2:14.651		1.217	79.37	16:32:26.251
4 -	2:14.180	**(3)**	0.746	79.65	16:34:40.431
5 -	2:14.580		1.146	79.41	16:36:55.011
6 -	2:14.178	**(2)**	0.744	79.65	16:39:09.189
7 -	***2:13.434***	**(1)**		***80.10***	***16:41:22.623***

P14 143 Scott PICKLES

LAP	LAP TIME		DIFF	MPH	TIME OF DAY
1 -	3:18.507		1:04.665	53.84	16:27:55.575
2 -	2:15.802		1.960	78.70	16:30:11.377
3 -	2:14.369	**(3)**	0.527	79.54	16:32:25.746
4 -	2:14.624		0.782	79.39	16:34:40.370
5 -	2:14.334	**(2)**	0.492	79.56	16:36:54.704
6 -	2:14.407		0.565	79.52	16:39:09.111
7 -	***2:13.842***	**(1)**		***79.85***	***16:41:22.953***

P15 44 Peter DAVIES

LAP	LAP TIME		DIFF	MPH	TIME OF DAY
1 -	2:31.597		7.181	70.50	16:27:08.665
2 -	2:25.278		0.862	73.56	16:29:33.943
3 -	2:26.174		1.758	73.11	16:32:00.117
4 -	2:24.991	**(2)**	0.575	73.71	16:34:25.108
5 -	2:25.410		0.994	73.50	16:36:50.518
6 -	2:25.142	**(3)**	0.726	73.63	16:39:15.660
7 -	***2:24.416***	**(1)**		***74.00***	***16:41:40.076***

P16 38 Bob COUCHMAN

LAP	LAP TIME		DIFF	MPH	TIME OF DAY
1 -	2:33.213		9.253	69.75	16:27:10.281
2 -	2:25.012		1.052	73.70	16:29:35.293
3 -	2:26.180		2.220	73.11	16:32:01.473
4 -	2:24.474	**(2)**	0.514	73.97	16:34:25.947
5 -	2:26.087		2.127	73.16	16:36:52.034
6 -	***2:23.960***	**(1)**		***74.24***	***16:39:15.994***
7 -	2:24.563	**(3)**	0.603	73.93	16:41:40.557

P17 3 David COMBRINCK

LAP	LAP TIME		DIFF	MPH	TIME OF DAY
1 -	3:18.967		1:02.024	53.71	16:27:56.035
2 -	2:20.148		3.205	76.26	16:30:16.183
3 -	2:16.978	**(2)**	0.035	78.02	16:32:33.161
4 -	***2:16.943***	**(1)**		***78.04***	***16:34:50.104***
5 -	2:17.222		0.279	77.88	16:37:07.326
6 -	2:17.125	**(3)**	0.182	77.94	16:39:24.451
7 -	2:17.318		0.375	77.83	16:41:41.769

P18 24 Harley GODZISZ

LAP	LAP TIME		DIFF	MPH	TIME OF DAY
1 -	3:22.336		1:04.068	52.82	16:27:59.404
2 -	2:19.558	**(2)**	1.290	76.58	16:30:18.962
3 -	***2:18.268***	**(1)**		***77.29***	***16:32:37.230***
4 -	2:20.306	**(3)**	2.038	76.17	16:34:57.536
5 -	2:20.821		2.553	75.89	16:37:18.357

DIFF = Difference To Personal Best Lap

6 -	2:20.787	2.519	75.91	16:39:39.144
7 -	2:22.862	4.594	74.81	16:42:02.006

P19 42 David ATKINS

LAP	LAP TIME		DIFF	MPH	TIME OF DAY
1 -	3:27.581		1:06.062	51.48	16:28:04.649
2 -	2:23.362	**(3)**	1.843	74.55	16:30:28.011
3 -	***2:21.519***	**(1)**		***75.52***	***16:32:49.530***
4 -	2:23.267	**(2)**	1.748	74.60	16:35:12.797
5 -	2:23.426		1.907	74.51	16:37:36.223
6 -	2:23.825		2.306	74.31	16:40:00.048

P20 4 Nigel FRANKLIN

LAP	LAP TIME		DIFF	MPH	TIME OF DAY
1 -	3:27.024		1:03.465	51.62	16:28:04.092
2 -	***2:23.559***	**(1)**		***74.45***	***16:30:27.651***
3 -	2:25.514		1.955	73.45	16:32:53.165
4 -	2:24.715	**(3)**	1.156	73.85	16:35:17.880
5 -	2:23.993	**(2)**	0.434	74.22	16:37:41.873
6 -	2:25.202		1.643	73.60	16:40:07.075

P21 187 Peter HIGGINS

LAP	LAP TIME		DIFF	MPH	TIME OF DAY
1 -	3:28.565		1:05.059	51.24	16:28:05.633
2 -	***2:23.506***	**(1)**		***74.47***	***16:30:29.139***
3 -	2:25.502		1.996	73.45	16:32:54.641
4 -	2:24.363		0.857	74.03	16:35:19.004
5 -	2:24.241	**(2)**	0.735	74.09	16:37:43.245
6 -	2:24.244	**(3)**	0.738	74.09	16:40:07.489

P22 93 Monica ISAAC

LAP	LAP TIME		DIFF	MPH	TIME OF DAY
1 -	3:31.743		1:07.032	50.47	16:28:08.811
2 -	2:25.096	**(2)**	0.385	73.66	16:30:33.907
3 -	2:25.884		1.173	73.26	16:32:59.791
4 -	***2:24.711***	**(1)**		***73.85***	***16:35:24.502***
5 -	2:25.143	**(3)**	0.432	73.63	16:37:49.645
6 -	2:25.468		0.757	73.47	16:40:15.113

P23 178 Richard MORRIS

LAP	LAP TIME		DIFF	MPH	TIME OF DAY
1 -	3:42.477		1:07.338	48.04	16:28:19.545
2 -	2:36.008	**(2)**	0.869	68.50	16:30:55.553
3 -	2:43.760		8.621	65.26	16:33:39.313
4 -	2:36.838	**(3)**	1.699	68.14	16:36:16.151
5 -	2:37.089		1.950	68.03	16:38:53.240
6 -	***2:35.139***	**(1)**		***68.89***	***16:41:28.379***

P24 123 Heather BELCHER

LAP	LAP TIME		DIFF	MPH	TIME OF DAY
1 -	3:51.090		1:12.592	46.25	16:28:28.158
2 -	2:40.415		1.917	66.62	16:31:08.573
3 -	2:40.098	**(3)**	1.600	66.75	16:33:48.671
4 -	2:41.436		2.938	66.20	16:36:30.107
5 -	2:38.735	**(2)**	0.237	67.33	16:39:08.842
6 -	***2:38.498***	**(1)**		***67.43***	***16:41:47.340***

Weather / Track : Cloudy / Dry

Snetterton 300
Circuit Length = 2.9689 miles
Start: 16:24 Flag 16:39 End: 16:42

BMCRC - MRO Championships 2014 - Rnd 8 @ Snetterton 300

BMCRC Rookie Minitwins & BMCRC Rookie 400

RACE 16 - LAP ANALYSIS

DIFF = Difference To Personal Best Lap

P25 139 Byron KIRK

LAP	LAP TIME	DIFF	MPH	TIME OF DAY
1 -	2:14.280	6.092	79.59	16:26:51.348
2 -	2:08.487 **(2)**	0.299	83.18	16:28:59.835
3 -	***2:08.188*** **(1)**		***83.37***	***16:31:08.023***
4 -	2:08.881 **(3)**	0.693	82.92	16:33:16.904

P26 88 Mark THOMPSON

LAP	LAP TIME	DIFF	MPH	TIME OF DAY
1 -	3:21.489 **(2)**	1:00.319	53.04	16:27:58.557
2 -	***2:21.170*** **(1)**		***75.71***	***16:30:19.727***

Weather / Track : Cloudy / Dry

Snetterton 300
Circuit Length = 2.9689 miles
Start: 16:24 Flag 16:39 End: 16:42

RKB-F1 MOTORSPORT

BMCRC F1 & F2 Sidecars

Snetterton 300

6th & 7th September 2014

TSL SPORTS TIMING TIMING SOLUTIONS LTD

Results Provided by Timing Solutions Ltd
www.tsl-timing.com

RKB-F1 MOTORSPORT

BMCRC - MRO Championships 2014 - Rnd 8 @ Snetterton 300

RKB/BMCRC F1 & F2 Sidecars

QUALIFYING - CLASSIFICATION

POS	NO	CL	PIC	NAME	ENTRY	TIME	ON	LAPS	GAP	DIFF	MPH
1	**72**	F1	1	**FOUNDS / TAYLOR**	Suzuki LCR - Rowtec	**2:00.863**	4	6			88.43
2	**25**	F1	2	**MacLAURIN / HOPE**	Yamaha LCR - Fileder Filter Systems	**2:03.110**	3	4	**2.247**	2.247	86.81
3	**58**	F1	3	**KIRK / McARDLE**	Suzuki LCR -	**2:05.816**	5	6	**4.953**	2.706	84.95
4	**111**	F1	4	**CABLE / PAWSEY**	Yamaha LCR - Medway Office Interiors	**2:05.946**	3	6	**5.083**	0.130	84.86
5	**46**	F1	5	**BLEACKLEY / HUGHES**	Kawasaki LCR - Centurion Packaging	**2:08.256**	5	6	**7.393**	2.310	83.33
6	**1**	F2	1	**LOCKEY / SAYERS**	Honda Ireson - Real Racing	**2:08.542**	3	6	**7.679**	0.286	83.14
7	**3**	F1	6	**HIRST / SCHOFIELD**	Yamaha LCR -	**2:10.885**	5	6	**10.022**	2.343	81.66
8	**8**	F2	2	**ILARIA / SAUNDERS**	Suzuki Windle - Goodwin Tanks	**2:11.218**	4	6	**10.355**	0.333	81.45
9	**36**	F2	3	**PARNELL / KILKENNY**	Suzuki Shelbourne - SLP Hire	**2:14.050**	4	6	**13.187**	2.832	79.73
10	**14**	F2	4	**CHRISTIE / CHRISTIE**	Honda CES - Ryedale Pools	**2:14.219**	5	6	**13.356**	0.169	79.63
11	**28**	F2	5	**EASTELL / LACEY**	Yamaha Shelbourne -	**2:14.525**	2	3	**13.662**	0.306	79.45
12	**9**	F2	6	**MOTT / JONES**	Suzuki Baker -	**2:15.149**	6	6	**14.286**	0.624	79.08
13	**18**	F2	7	**BLACKWOOD / BLACKWOOD**	Suzuki Shelbourne -	**2:15.913**	6	6	**15.050**	0.764	78.63
14	**88**	F2	8	**LONGMORE / LONGMORE**	Honda DMR -	**2:16.130**	5	6	**15.267**	0.217	78.51
15	**95**	F2	9	**REMNANT / HYDE**	Kawasaki Lumley -	**2:16.388**	6	6	**15.525**	0.258	78.36
16	**33**	F2	10	**LUMLEY / WHITNALL**	Kawasaki Lumley - Lumley Engineering	**2:21.057**	4	6	**20.194**	4.669	75.77
17	**10**	F1	7	**WEBB / PIDWELL**	Suzuki LCR -	**2:23.570**	3	3	**22.707**	2.513	74.44
18	**45**	F2	11	**PETTMAN / SNASHALL**	Yamaha Windle -	**2:24.354**	3	5	**23.491**	0.784	74.04
19	**41**	F2	12	**WILLIAMS / WALMSLEY**	Kawasaki MR Equipe -	**2:24.386**	2	5	**23.523**	0.032	74.02
20	**59**	F2	13	**COLE / BRADLEY**	Honda MR Equipe - Autocraft Ltd	**2:26.495**	3	3	**25.632**	2.109	72.95
21	**121**	F1	8	**LAWRENCE / HART**	Yamaha LCR -	**2:26.793**	4	5	**25.930**	0.298	72.81
22	**118**	F2	14	**BICKNELL / HAYNES**	MR Equipe -	**2:27.322**	3	3	**26.459**	0.529	72.54
23	**7**	F2	15	**WARD / JEFFREYS**	Honda - Toons Carpets & Furnishings	**2:28.293**	2	2	**27.430**	0.971	72.07
24	**964**	F2	16	**ANDERSON / TILLEY**	Honda -	**2:30.379**	5	5	**29.516**	2.086	71.07
25	**188**	F2	17	**M & R VANNIEUWENHUYSE**	Honda Shelbourne -	**2:30.630**	1	1	**29.767**	0.251	70.95
26	**4**	F2	18	**WILBY / HIRST**	Honda Shelbourne -	**2:33.550**	5	5	**32.687**	2.920	69.60
27	**20**	F2	19	**ROBERTS / TAYLOR**	Yamaha Ireson -	**2:33.930**	5	5	**33.067**	0.380	69.43

Weather / Track : Cloudy / Dry

These results are provisional until the conclusion of any judicial and technical matters.

Snetterton 300
Circuit Length = 2.9689 miles
Start: 10:24 Flag 10:37 End: 10:39

Clerk Of Course :		Timekeeper :

Results can be found at www.tsl-timing.com

Printed - 10:39 Saturday, 06 September 2014

TSL SPORTS TIMING TIMING SOLUTIONS LTD

MRO

BMCRC - MRO Championships 2014 - Rnd 8 @ Snetterton 300

RKB/BMCRC F1 & F2 Sidecars

QUALIFYING - LAP ANALYSIS

DIFF = Difference To Personal Best Lap

P1 72 FOUNDS / TAYLOR

LAP	LAP TIME		DIFF	MPH	TIME OF DAY
1 -	2:16.051		15.188	78.55	10:27:14.370
2 -	2:04.670		3.807	85.73	10:29:19.040
3 -	2:02.105	(2)	1.242	87.53	10:31:21.145
4 -	***2:00.863***	**(1)**		***88.43***	***10:33:22.008***
5 -	2:02.222	(3)	1.359	87.44	10:35:24.230
6 -	2:07.933		7.070	83.54	10:37:32.163

P2 25 MacLAURIN / HOPE

LAP	LAP TIME		DIFF	MPH	TIME OF DAY
1 -	2:18.704		15.594	77.05	10:27:14.060
2 -	2:04.657	(3)	1.547	85.73	10:29:18.717
3 -	***2:03.110***	**(1)**		***86.81***	***10:31:21.827***
4 -	2:04.176	(2)	1.066	86.07	10:33:26.003

P3 58 KIRK / McARDLE

LAP	LAP TIME		DIFF	MPH	TIME OF DAY
1 -	2:20.736		14.920	75.94	10:27:22.662
2 -	2:10.619		4.803	81.82	10:29:33.281
3 -	2:08.413		2.597	83.23	10:31:41.694
4 -	2:05.835	(2)	0.019	84.93	10:33:47.529
5 -	***2:05.816***	**(1)**		***84.95***	***10:35:53.345***
6 -	2:07.032	(3)	1.216	84.13	10:38:00.377

P4 111 CABLE / PAWSEY

LAP	LAP TIME		DIFF	MPH	TIME OF DAY
1 -	2:19.476		13.530	76.63	10:27:17.829
2 -	2:09.365		3.419	82.61	10:29:27.194
3 -	***2:05.946***	**(1)**		***84.86***	***10:31:33.140***
4 -	2:06.196	(2)	0.250	84.69	10:33:39.336
5 -	2:08.164		2.218	83.39	10:35:47.500
6 -	2:06.962	(3)	1.016	84.18	10:37:54.462

P5 46 BLEACKLEY / HUGHES

LAP	LAP TIME		DIFF	MPH	TIME OF DAY
1 -	2:22.515		14.259	74.99	10:27:26.851
2 -	2:09.479		1.223	82.54	10:29:36.330
3 -	2:08.438	(2)	0.182	83.21	10:31:44.768
4 -	2:08.746		0.490	83.01	10:33:53.514
5 -	***2:08.256***	**(1)**		***83.33***	***10:36:01.770***
6 -	2:08.668	(3)	0.412	83.06	10:38:10.438

P6 1 LOCKEY / SAYERS

LAP	LAP TIME		DIFF	MPH	TIME OF DAY
1 -	2:19.217		10.675	76.77	10:27:19.357
2 -	2:12.985		4.443	80.37	10:29:32.342
3 -	***2:08.542***	**(1)**		***83.14***	***10:31:40.884***
4 -	2:09.076	(2)	0.534	82.80	10:33:49.960
5 -	2:09.559	(3)	1.017	82.49	10:35:59.519
6 -	2:12.207		3.665	80.84	10:38:11.726

P7 3 HIRST / SCHOFIELD

LAP	LAP TIME		DIFF	MPH	TIME OF DAY
1 -	2:32.064		21.179	70.28	10:27:45.877
2 -	2:17.685		6.800	77.62	10:30:03.562
3 -	2:14.919		4.034	79.21	10:32:18.481
4 -	2:11.726	(3)	0.841	81.13	10:34:30.207

DIFF = Difference To Personal Best Lap

5 -	***2:10.885***	**(1)**		***81.66***	***10:36:41.092***
6 -	2:11.040	(2)	0.155	81.56	10:38:52.132

P8 8 ILARIA / SAUNDERS

LAP	LAP TIME		DIFF	MPH	TIME OF DAY
1 -	2:21.902		10.684	75.32	10:27:18.290
2 -	2:14.142		2.924	79.67	10:29:32.432
3 -	2:11.893	(2)	0.675	81.03	10:31:44.325
4 -	***2:11.218***	**(1)**		***81.45***	***10:33:55.543***
5 -	2:12.651		1.433	80.57	10:36:08.194
6 -	2:12.327	(3)	1.109	80.77	10:38:20.521

P9 36 PARNELL / KILKENNY

LAP	LAP TIME		DIFF	MPH	TIME OF DAY
1 -	2:23.831		9.781	74.30	10:27:26.781
2 -	2:17.745		3.695	77.59	10:29:44.526
3 -	2:14.416	(2)	0.366	79.51	10:31:58.942
4 -	***2:14.050***	**(1)**		***79.73***	***10:34:12.992***
5 -	2:14.563	(3)	0.513	79.42	10:36:27.555
6 -	2:15.434		1.384	78.91	10:38:42.989

P10 14 CHRISTIE / CHRISTIE

LAP	LAP TIME		DIFF	MPH	TIME OF DAY
1 -	2:22.516		8.297	74.99	10:27:19.473
2 -	2:17.332		3.113	77.82	10:29:36.805
3 -	2:16.139		1.920	78.50	10:31:52.944
4 -	2:14.247	(2)	0.028	79.61	10:34:07.191
5 -	***2:14.219***	**(1)**		***79.63***	***10:36:21.410***
6 -	2:14.418	(3)	0.199	79.51	10:38:35.828

P11 28 EASTELL / LACEY

LAP	LAP TIME		DIFF	MPH	TIME OF DAY
1 -	2:19.900	(3)	5.375	76.39	10:27:27.000
2 -	***2:14.525***	**(1)**		***79.45***	***10:29:41.525***
3 -	2:14.730	(2)	0.205	79.32	10:31:56.255

P12 9 MOTT / JONES

LAP	LAP TIME		DIFF	MPH	TIME OF DAY
1 -	2:22.730		7.581	74.88	10:27:17.973
2 -	2:18.472		3.323	77.18	10:29:36.445
3 -	2:16.387		1.238	78.36	10:31:52.832
4 -	2:16.052	(3)	0.903	78.55	10:34:08.884
5 -	2:15.884	(2)	0.735	78.65	10:36:24.768
6 -	***2:15.149***	**(1)**		***79.08***	***10:38:39.917***

P13 18 BLACKWOOD / BLACKWOOD

LAP	LAP TIME		DIFF	MPH	TIME OF DAY
1 -	2:34.928		19.015	68.98	10:27:42.003
2 -	2:22.321		6.408	75.09	10:30:04.324
3 -	2:18.634		2.721	77.09	10:32:22.958
4 -	2:18.313	(3)	2.400	77.27	10:34:41.271
5 -	2:18.071	(2)	2.158	77.41	10:36:59.342
6 -	***2:15.913***	**(1)**		***78.63***	***10:39:15.255***

P14 88 LONGMORE / LONGMORE

LAP	LAP TIME		DIFF	MPH	TIME OF DAY
1 -	2:29.032		12.902	71.71	10:27:29.246
2 -	2:18.526		2.396	77.15	10:29:47.772

Weather / Track : Cloudy / Dry

Snetterton 300
Circuit Length = 2.9689 miles
Start: 10:24 Flag 10:37 End: 10:39

BMCRC - MRO Championships 2014 - Rnd 8 @ Snetterton 300

RKB/BMCRC F1 & F2 Sidecars

QUALIFYING - LAP ANALYSIS

DIFF = Difference To Personal Best Lap

3 -	2:16.472 **(2)**	0.342	78.31	10:32:04.244
4 -	2:16.716	0.586	78.17	10:34:20.960
5 -	***2:16.130*** **(1)**		***78.51***	***10:36:37.090***
6 -	2:16.605 **(3)**	0.475	78.24	10:38:53.695

P15 95 REMNANT / HYDE

LAP	LAP TIME	DIFF	MPH	TIME OF DAY
1 -	2:28.221	11.833	72.10	10:27:37.740
2 -	2:22.226	5.838	75.14	10:29:59.966
3 -	2:22.025	5.637	75.25	10:32:21.991
4 -	2:20.222 **(3)**	3.834	76.22	10:34:42.213
5 -	2:18.224 **(2)**	1.836	77.32	10:37:00.437
6 -	***2:16.388*** **(1)**		***78.36***	***10:39:16.825***

P16 33 LUMLEY / WHITNALL

LAP	LAP TIME	DIFF	MPH	TIME OF DAY
1 -	2:26.863	5.806	72.77	10:27:35.601
2 -	2:21.833 **(3)**	0.776	75.35	10:29:57.434
3 -	2:21.753 **(2)**	0.696	75.39	10:32:19.187
4 -	***2:21.057*** **(1)**		***75.77***	***10:34:40.244***
5 -	2:22.250	1.193	75.13	10:37:02.494
6 -	2:21.874	0.817	75.33	10:39:24.368

P17 10 WEBB / PIDWELL

LAP	LAP TIME	DIFF	MPH	TIME OF DAY
1 -	2:44.403 **(3)**	20.833	65.01	10:28:05.066
2 -	2:26.670 **(2)**	3.100	72.87	10:30:31.736
3 -	***2:23.570*** **(1)**		***74.44***	***10:32:55.306***

P18 45 PETTMAN / SNASHALL

LAP	LAP TIME	DIFF	MPH	TIME OF DAY
1 -	2:36.428	12.074	68.32	10:27:48.818
2 -	2:25.480 **(3)**	1.126	73.46	10:30:14.298
3 -	***2:24.354*** **(1)**		***74.04***	***10:32:38.652***
4 -	2:27.405	3.051	72.50	10:35:06.057
5 -	2:25.217 **(2)**	0.863	73.60	10:37:31.274

P19 41 WILLIAMS / WALMSLEY

LAP	LAP TIME	DIFF	MPH	TIME OF DAY
1 -	2:30.401 **(3)**	6.015	71.06	10:27:33.990
2 -	***2:24.386*** **(1)**		***74.02***	***10:29:58.376***
3 -	2:30.374 **(2)**	5.988	71.07	10:32:28.750
4 -	2:37.842	13.456	67.71	10:35:06.592
5 -	2:35.140	10.754	68.89	10:37:41.732

P20 59 COLE / BRADLEY

LAP	LAP TIME	DIFF	MPH	TIME OF DAY
1 -	2:40.365 **(3)**	13.870	66.64	10:28:02.869
2 -	2:28.719 **(2)**	2.224	71.86	10:30:31.588
3 -	***2:26.495*** **(1)**		***72.95***	***10:32:58.083***

P21 121 LAWRENCE / HART

LAP	LAP TIME	DIFF	MPH	TIME OF DAY
1 -	2:34.878	8.085	69.00	10:27:46.776
2 -	2:27.638 **(3)**	0.845	72.39	10:30:14.414
3 -	2:27.525 **(2)**	0.732	72.44	10:32:41.939
4 -	***2:26.793*** **(1)**		***72.81***	***10:35:08.732***
5 -	2:27.838	1.045	72.29	10:37:36.570

DIFF = Difference To Personal Best Lap

P22 118 BICKNELL / HAYNES

LAP	LAP TIME	DIFF	MPH	TIME OF DAY
1 -	2:37.597 **(3)**	10.275	67.81	10:27:54.657
2 -	2:27.575 **(2)**	0.253	72.42	10:30:22.232
3 -	***2:27.322*** **(1)**		***72.54***	***10:32:49.554***

P23 7 WARD / JEFFREYS

LAP	LAP TIME	DIFF	MPH	TIME OF DAY
1 -	2:40.531 **(2)**	12.238	66.57	10:27:53.608
2 -	***2:28.293*** **(1)**		***72.07***	***10:30:21.901***

P24 964 ANDERSON / TILLEY

LAP	LAP TIME	DIFF	MPH	TIME OF DAY
1 -	2:41.651	11.272	66.11	10:27:58.503
2 -	2:33.277	2.898	69.73	10:30:31.780
3 -	2:32.381 **(3)**	2.002	70.14	10:33:04.161
4 -	2:31.327 **(2)**	0.948	70.62	10:35:35.488
5 -	***2:30.379*** **(1)**		***71.07***	***10:38:05.867***

P25 188 M & R VANNIEUWENHUYSE

LAP	LAP TIME	DIFF	MPH	TIME OF DAY
1 -	***2:30.630*** **(1)**		***70.95***	***10:27:34.404***

P26 4 WILBY / HIRST

LAP	LAP TIME	DIFF	MPH	TIME OF DAY
1 -	2:49.945	16.395	62.89	10:28:06.234
2 -	2:38.732	5.182	67.33	10:30:44.966
3 -	2:37.657 **(3)**	4.107	67.79	10:33:22.623
4 -	2:35.447 **(2)**	1.897	68.75	10:35:58.070
5 -	***2:33.550*** **(1)**		***69.60***	***10:38:31.620***

P27 20 ROBERTS / TAYLOR

LAP	LAP TIME	DIFF	MPH	TIME OF DAY
1 -	2:47.534	13.604	63.79	10:28:06.635
2 -	2:35.716 **(3)**	1.786	68.63	10:30:42.351
3 -	2:35.632 **(2)**	1.702	68.67	10:33:17.983
4 -	2:36.866	2.936	68.13	10:35:54.849
5 -	***2:33.930*** **(1)**		***69.43***	***10:38:28.779***

Weather / Track : Cloudy / Dry

Snetterton 300
Circuit Length = 2.9689 miles
Start: 10:24 Flag 10:37 End: 10:39

RKB-F1 MOTORSPORT

BMCRC - MRO Championships 2014 - Rnd 8 @ Snetterton 300

RKB/BMCRC F1 & F2 Sidecars

RACE 6 - GRID

ROW 14			2:33.930	27	20	ROBERTS / TAYLOR	
ROW 13		2:33.550	26	4	WILBY / HIRST	2:30.630	25	188	M & R VANNIEUWENHUYSE
ROW 12	2:30.379	24	964	ANDERSON / TILLEY	2:28.293	23	7	WARD / JEFFREYS	
ROW 11		2:27.322	22	118	BICKNELL / HAYNES	2:26.793	21	121	LAWRENCE / HART
ROW 10	2:26.495	20	59	COLE / BRADLEY	2:24.386	19	41	WILLIAMS / WALMSLEY	
ROW 9		2:24.354	18	45	PETTMAN / SNASHALL	2:23.570	17	10	WEBB / PIDWELL
ROW 8	2:21.057	16	33	LUMLEY / WHITNALL	2:16.388	15	95	REMNANT / HYDE	
ROW 7		2:16.130	14	88	LONGMORE / LONGMORE	2:15.913	13	18	BLACKWOOD / BLACKWOOD
ROW 6	2:15.149	12	9	MOTT / JONES	2:14.525	11	28	EASTELL / LACEY	
ROW 5		2:14.219	10	14	CHRISTIE / CHRISTIE	2:14.050	9	36	PARNELL / KILKENNY
ROW 4	2:11.218	8	8	ILARIA / SAUNDERS	2:10.885	7	3	HIRST / SCHOFIELD	
ROW 3		2:08.542	6	1	LOCKEY / SAYERS	2:08.256	5	46	BLEACKLEY / HUGHES
ROW 2	2:05.946	4	111	CABLE / PAWSEY	2:05.816	3	58	KIRK / McARDLE	
ROW 1		2:03.110	2	25	MacLAURIN / HOPE	2:00.863	1	72	FOUNDS / TAYLOR

Pole

Snetterton 300
Circuit Length = 2.9689 miles

These results are provisional until the conclusion of any judicial and technical matters.

Clerk Of Course :		Timekeeper :

Results can be found at www.tsl-timing.com

Printed - 10:41 Saturday, 06 September 2014

TSL SPORTS TIMING TIMING SOLUTIONS LTD

MRO

BMCRC - MRO Championships 2014 - Rnd 8 @ Snetterton 300

RKB/BMCRC F1 & F2 Sidecars

RACE 6 - CLASSIFICATION

POS	NO	CL	PIC	NAME	ENTRY	LAPS	TIME	GAP	DIFF	MPH	BEST	ON
1	**25**	F1	1	MacLAURIN / HOPE	Yamaha LCR - Fileder Filter Systems	**5**	10:22.549			85.84	**2:02.290**	5
2	**72**	F1	2	FOUNDS / TAYLOR	Suzuki LCR - Rowtec	**5**	10:23.817	**1.268**	1.268	85.66	**2:02.183**	4
3	**111**	F1	3	CABLE / PAWSEY	Yamaha LCR - Medway Office Interiors	**5**	10:39.249	**16.700**	15.432	83.59	**2:05.316**	2
4	**58 ***	F1	4	KIRK / McARDLE	Suzuki LCR -	**5**	10:40.504	**17.955**	1.255	83.43	**2:03.521**	4
5	**3**	F1	5	HIRST / SCHOFIELD	Yamaha LCR -	**5**	10:49.429	**26.880**	8.925	82.28	**2:08.206**	2
6	**1**	F2	1	LOCKEY / SAYERS	Honda Ireson - Real Racing	**5**	10:51.997	**29.448**	2.568	81.96	**2:08.136**	5
7	**46**	F1	6	BLEACKLEY / HUGHES	Kawasaki LCR - Centurion Packaging	**5**	11:05.019	**42.470**	13.022	80.35	**2:09.789**	2
8	**8**	F2	2	ILARIA / SAUNDERS	Suzuki Windle - Goodwin Tanks	**5**	11:09.146	**46.597**	4.127	79.86	**2:11.815**	3
9	**36**	F2	3	PARNELL / KILKENNY	Suzuki Shelbourne - SLP Hire	**5**	11:14.362	**51.813**	5.216	79.24	**2:11.951**	5
10	**9**	F2	4	MOTT / JONES	Suzuki Baker -	**5**	11:15.604	**53.055**	1.242	79.10	**2:13.457**	2
11	**14**	F2	5	CHRISTIE / CHRISTIE	Honda CES - Ryedale Pools	**5**	11:16.332	**53.783**	0.728	79.01	**2:13.062**	2
12	**88**	F2	6	LONGMORE / LONGMORE	Honda DMR -	**5**	11:23.324	**1:00.775**	6.992	78.20	**2:14.721**	4
13	**18**	F2	7	BLACKWOOD / BLACKWOOD	Suzuki Shelbourne -	**5**	11:29.957	**1:07.408**	6.633	77.45	**2:15.986**	4
14	**95**	F2	8	REMNANT / HYDE	Kawasaki Lumley -	**5**	11:30.334	**1:07.785**	0.377	77.41	**2:15.485**	5
15	**33**	F2	9	LUMLEY / WHITNALL	Kawasaki Lumley - Lumley Engineering	**5**	11:58.491	**1:35.942**	28.157	74.37	**2:20.054**	2
16	**10**	F1	7	WEBB / PIDWELL	Suzuki LCR -	**5**	11:59.039	**1:36.490**	0.548	74.32	**2:18.684**	2
17	**45**	F2	10	PETTMAN / SNASHALL	Yamaha Windle -	**5**	12:19.005	**1:56.456**	19.966	72.31	**2:24.151**	4
18	**121**	F1	8	LAWRENCE / HART	Yamaha LCR -	**5**	12:19.293	**1:56.744**	0.288	72.28	**2:24.023**	4
19	**964**	F2	11	ANDERSON / TILLEY	Honda -	**5**	12:20.688	**1:58.139**	1.395	72.14	**2:25.300**	5
20	**7**	F2	12	WARD / JEFFREYS	Honda - Toons Carpets & Furnishings	**5**	12:23.817	**2:01.268**	3.129	71.84	**2:24.246**	5
21	**4**	F2	13	WILBY / HIRST	Honda Shelbourne -	**5**	12:45.889	**2:23.340**	22.072	69.77	**2:31.149**	3
22	**20**	F2	14	ROBERTS / TAYLOR	Yamaha Ireson -	**5**	12:46.608	**2:24.059**	0.719	69.71	**2:29.843**	4

NOT CLASSIFIED

DNF	**59**	F2		COLE / BRADLEY	Honda MR Equipe - Autocraft Ltd	**1**	2:33.112	**4 Laps**	4 Laps	69.80	**2:33.112**	1
DNF	**118**	F2		BICKNELL / HAYNES	MR Equipe -	**0**						
DNF	**28**	F2		EASTELL / LACEY	Yamaha Shelbourne -	**0**						
DNF	**41**	F2		WILLIAMS / WALMSLEY	Kawasaki MR Equipe -	**0**						

FASTEST LAP

72	F1	FOUNDS / TAYLOR	Suzuki LCR - Rowtec	**4**	2:02.183	87.47 mph	140.77 kph	
1	F2	LOCKEY / SAYERS	Honda Ireson - Real Racing	**5**	2:08.136	83.41 mph	134.23 kph	

*** No 58 - 10 second jump start penalty**

Weather / Track : Cloudy / Dry

These results are provisional until the conclusion of any judicial and technical matters.

Snetterton 300
Circuit Length = 2.9689 miles
Start: 14:29 Flag 14:39 End: 14:42

Clerk Of Course :		Timekeeper :

Results can be found at www.tsl-timing.com

Printed - 14:42 Saturday, 06 September 2014

BMCRC - MRO Championships 2014 - Rnd 8 @ Snetterton 300

RKB/BMCRC F1 & F2 Sidecars

RACE 6 - LAP CHART

LAP 1	@ 14:31:23.076	
NO	BEHIND	LAP TIME
72		2:08.210
58	3.953	2:12.163
25	4.387	2:12.597
111	5.676	2:13.886
3	7.329	2:15.539
1	9.411	2:17.621
46	10.772	2:18.982
8	11.270	2:19.480
9	12.786	2:20.996
14	13.580	2:21.790
36	14.139	2:22.349
88	15.524	2:23.734
95	16.515	2:24.725
18	16.951	2:25.161
10	18.377	2:26.587
33	20.130	2:28.340
59	24.902	2:33.112
964	28.168	2:36.378
121	29.071	2:37.281
45	29.377	2:37.587
4	31.524	2:39.734
7	31.643	2:39.853
20	34.075	2:42.285

LAP 2	@ 14:33:27.312	
NO	BEHIND	LAP TIME
72		2:04.236
25	2.901	2:02.750
58	5.464	2:05.747
111	6.756	2:05.316
3	11.299	2:08.206
1	14.007	2:08.832
46	16.325	2:09.789
8	19.857	2:12.823
9	22.007	2:13.457
14	22.406	2:13.062
36	23.086	2:13.183
88	26.086	2:14.798
95	28.833	2:16.554
18	29.247	2:16.532
10	32.825	2:18.684
33	35.948	2:20.054
964	50.532	2:26.600
121	50.984	2:26.149
45	52.605	2:27.464
7	55.599	2:28.192
4	58.763	2:31.475
20	1:00.374	2:30.535

LAP 3	@ 14:35:29.877	
NO	BEHIND	LAP TIME
72		2:02.565
25	2.763	2:02.427
58	7.642	2:04.743
111	10.716	2:06.525
3	17.550	2:08.816
1	20.069	2:08.627
46	25.248	2:11.488
8	29.107	2:11.815
9	33.129	2:13.687
14	33.402	2:13.561
36	34.107	2:13.586
88	38.392	2:14.871
18	42.848	2:16.166
95	43.045	2:16.777
10	52.431	2:22.171
33	55.667	2:22.284
121	1:13.403	2:24.984
964	1:14.958	2:26.991
45	1:15.686	2:25.646
7	1:18.877	2:25.843
4	1:27.347	2:31.149
20	1:28.328	2:30.519

LAP 4	@ 14:37:32.060	
NO	BEHIND	LAP TIME
72		2:02.183
25	3.065	2:02.485
58	8.980	2:03.521
111	14.909	2:06.376
3	23.913	2:08.546
1	26.667	2:08.781
46	35.292	2:12.227
8	39.132	2:12.208
9	44.721	2:13.775
36	45.217	2:13.293
14	45.854	2:14.635
88	50.930	2:14.721
18	56.651	2:15.986
95	57.655	2:16.793
10	1:12.790	2:22.542
33	1:14.666	2:21.182
121	1:35.243	2:24.023
45	1:37.654	2:24.151
964	1:38.194	2:25.419
7	1:42.377	2:25.683
20	1:55.988	2:29.843
4	1:57.004	2:31.840

LAP 5	@ 14:39:37.415	
NO	BEHIND	LAP TIME
25		2:02.290
72	1.268	2:06.623
58	7.955	2:04.330
111	16.700	2:07.146
3	26.880	2:08.322
1	29.448	2:08.136
46	42.470	2:12.533
8	46.597	2:12.820
36	51.813	2:11.951
9	53.055	2:13.689
14	53.783	2:13.284
88	1:00.775	2:15.200
18	1:07.408	2:16.112
95	1:07.785	2:15.485
33	1:35.942	2:26.631
10	1:36.490	2:29.055
45	1:56.456	2:24.157
121	1:56.744	2:26.856
964	1:58.139	2:25.300
7	2:01.268	2:24.246
4	2:23.340	2:31.691
20	2:24.059	2:33.426

Weather / Track : Cloudy / Dry

Snetterton 300
Circuit Length = 2.9689 miles
Start: 14:29 Flag 14:39 End: 14:42

Results can be found at www.tsl-timing.com

Printed - 14:43 Saturday, 06 September 2014

BMCRC - MRO Championships 2014 - Rnd 8 @ Snetterton 300

RKB/BMCRC F1 & F2 Sidecars

RACE 6 - LAP ANALYSIS

DIFF = Difference To Personal Best Lap

P1 25 MacLAURIN / HOPE

LAP	LAP TIME	DIFF	MPH	TIME OF DAY
1 -	2:12.597	10.307	80.60	14:31:27.463
2 -	2:02.750	0.460	87.07	14:33:30.213
3 -	2:02.427 (2)	0.137	87.30	14:35:32.640
4 -	2:02.485 (3)	0.195	87.26	14:37:35.125
5 -	***2:02.290*** **(1)**		***87.39***	***14:39:37.415***

P2 72 FOUNDS / TAYLOR

LAP	LAP TIME	DIFF	MPH	TIME OF DAY
1 -	2:08.210	6.027	83.36	14:31:23.076
2 -	2:04.236 (3)	2.053	86.03	14:33:27.312
3 -	2:02.565 (2)	0.382	87.20	14:35:29.877
4 -	***2:02.183*** **(1)**		***87.47***	***14:37:32.060***
5 -	2:06.623	4.440	84.40	14:39:38.683

P3 111 CABLE / PAWSEY

LAP	LAP TIME	DIFF	MPH	TIME OF DAY
1 -	2:13.886	8.570	79.82	14:31:28.752
2 -	***2:05.316*** **(1)**		***85.28***	***14:33:34.068***
3 -	2:06.525 (3)	1.209	84.47	14:35:40.593
4 -	2:06.376 (2)	1.060	84.57	14:37:46.969
5 -	2:07.146	1.830	84.06	14:39:54.115

P4 58 KIRK / McARDLE

LAP	LAP TIME	DIFF	MPH	TIME OF DAY
1 -	2:12.163	8.642	80.87	14:31:27.029
2 -	2:05.747	2.226	84.99	14:33:32.776
3 -	2:04.743 (3)	1.222	85.68	14:35:37.519
4 -	***2:03.521*** **(1)**		***86.52***	***14:37:41.040***
5 -	2:04.330 (2)	0.809	85.96	14:39:45.370

P5 3 HIRST / SCHOFIELD

LAP	LAP TIME	DIFF	MPH	TIME OF DAY
1 -	2:15.539	7.333	78.85	14:31:30.405
2 -	***2:08.206*** **(1)**		***83.36***	***14:33:38.611***
3 -	2:08.816	0.610	82.97	14:35:47.427
4 -	2:08.546 (3)	0.340	83.14	14:37:55.973
5 -	2:08.322 (2)	0.116	83.29	14:40:04.295

P6 1 LOCKEY / SAYERS

LAP	LAP TIME	DIFF	MPH	TIME OF DAY
1 -	2:17.621	9.485	77.66	14:31:32.487
2 -	2:08.832	0.696	82.96	14:33:41.319
3 -	2:08.627 (2)	0.491	83.09	14:35:49.946
4 -	2:08.781 (3)	0.645	82.99	14:37:58.727
5 -	***2:08.136*** **(1)**		***83.41***	***14:40:06.863***

P7 46 BLEACKLEY / HUGHES

LAP	LAP TIME	DIFF	MPH	TIME OF DAY
1 -	2:18.982	9.193	76.90	14:31:33.848
2 -	***2:09.789*** **(1)**		***82.34***	***14:33:43.637***
3 -	2:11.488 (2)	1.699	81.28	14:35:55.125
4 -	2:12.227 (3)	2.438	80.83	14:38:07.352
5 -	2:12.533	2.744	80.64	14:40:19.885

DIFF = Difference To Personal Best Lap

P8 8 ILARIA / SAUNDERS

LAP	LAP TIME	DIFF	MPH	TIME OF DAY
1 -	2:19.480	7.665	76.62	14:31:34.346
2 -	2:12.823	1.008	80.46	14:33:47.169
3 -	***2:11.815*** **(1)**		***81.08***	***14:35:58.984***
4 -	2:12.208 (2)	0.393	80.84	14:38:11.192
5 -	2:12.820 (3)	1.005	80.47	14:40:24.012

P9 36 PARNELL / KILKENNY

LAP	LAP TIME	DIFF	MPH	TIME OF DAY
1 -	2:22.349	10.398	75.08	14:31:37.215
2 -	2:13.183 (2)	1.232	80.25	14:33:50.398
3 -	2:13.586	1.635	80.00	14:36:03.984
4 -	2:13.293 (3)	1.342	80.18	14:38:17.277
5 -	***2:11.951*** **(1)**		***81.00***	***14:40:29.228***

P10 9 MOTT / JONES

LAP	LAP TIME	DIFF	MPH	TIME OF DAY
1 -	2:20.996	7.539	75.80	14:31:35.862
2 -	***2:13.457*** **(1)**		***80.08***	***14:33:49.319***
3 -	2:13.687 (2)	0.230	79.94	14:36:03.006
4 -	2:13.775	0.318	79.89	14:38:16.781
5 -	2:13.689 (3)	0.232	79.94	14:40:30.470

P11 14 CHRISTIE / CHRISTIE

LAP	LAP TIME	DIFF	MPH	TIME OF DAY
1 -	2:21.790	8.728	75.37	14:31:36.656
2 -	***2:13.062*** **(1)**		***80.32***	***14:33:49.718***
3 -	2:13.561 (3)	0.499	80.02	14:36:03.279
4 -	2:14.635	1.573	79.38	14:38:17.914
5 -	2:13.284 (2)	0.222	80.19	14:40:31.198

P12 88 LONGMORE / LONGMORE

LAP	LAP TIME	DIFF	MPH	TIME OF DAY
1 -	2:23.734	9.013	74.35	14:31:38.600
2 -	2:14.798 (2)	0.077	79.28	14:33:53.398
3 -	2:14.871 (3)	0.150	79.24	14:36:08.269
4 -	***2:14.721*** **(1)**		***79.33***	***14:38:22.990***
5 -	2:15.200	0.479	79.05	14:40:38.190

P13 18 BLACKWOOD / BLACKWOOD

LAP	LAP TIME	DIFF	MPH	TIME OF DAY
1 -	2:25.161	9.175	73.62	14:31:40.027
2 -	2:16.532	0.546	78.28	14:33:56.559
3 -	2:16.166 (3)	0.180	78.49	14:36:12.725
4 -	***2:15.986*** **(1)**		***78.59***	***14:38:28.711***
5 -	2:16.112 (2)	0.126	78.52	14:40:44.823

P14 95 REMNANT / HYDE

LAP	LAP TIME	DIFF	MPH	TIME OF DAY
1 -	2:24.725	9.240	73.85	14:31:39.591
2 -	2:16.554 (2)	1.069	78.27	14:33:56.145
3 -	2:16.777 (3)	1.292	78.14	14:36:12.922
4 -	2:16.793	1.308	78.13	14:38:29.715
5 -	***2:15.485*** **(1)**		***78.88***	***14:40:45.200***

Weather / Track : Cloudy / Dry

Snetterton 300
Circuit Length = 2.9689 miles
Start: 14:29 Flag 14:39 End: 14:42

BMCRC - MRO Championships 2014 - Rnd 8 @ Snetterton 300

RKB/BMCRC F1 & F2 Sidecars

RACE 6 - LAP ANALYSIS

DIFF = Difference To Personal Best Lap

P15 33 LUMLEY / WHITNALL

LAP	LAP TIME		DIFF	MPH	TIME OF DAY
1 -	2:28.340		8.286	72.05	14:31:43.206
2 -	***2:20.054***	**(1)**		***76.31***	***14:34:03.260***
3 -	2:22.284	**(3)**	2.230	75.11	14:36:25.544
4 -	2:21.182	**(2)**	1.128	75.70	14:38:46.726
5 -	2:26.631		6.577	72.89	14:41:13.357

P16 10 WEBB / PIDWELL

LAP	LAP TIME		DIFF	MPH	TIME OF DAY
1 -	2:26.587		7.903	72.91	14:31:41.453
2 -	***2:18.684***	**(1)**		***77.06***	***14:34:00.137***
3 -	2:22.171	**(2)**	3.487	75.17	14:36:22.308
4 -	2:22.542	**(3)**	3.858	74.98	14:38:44.850
5 -	2:29.055		10.371	71.70	14:41:13.905

P17 45 PETTMAN / SNASHALL

LAP	LAP TIME		DIFF	MPH	TIME OF DAY
1 -	2:37.587		13.436	67.82	14:31:52.453
2 -	2:27.464		3.313	72.47	14:34:19.917
3 -	2:25.646	**(3)**	1.495	73.38	14:36:45.563
4 -	***2:24.151***	**(1)**		***74.14***	***14:39:09.714***
5 -	2:24.157	**(2)**	0.006	74.14	14:41:33.871

P18 121 LAWRENCE / HART

LAP	LAP TIME		DIFF	MPH	TIME OF DAY
1 -	2:37.281		13.258	67.95	14:31:52.147
2 -	2:26.149	**(3)**	2.126	73.13	14:34:18.296
3 -	2:24.984	**(2)**	0.961	73.71	14:36:43.280
4 -	***2:24.023***	**(1)**		***74.21***	***14:39:07.303***
5 -	2:26.856		2.833	72.77	14:41:34.159

P19 964 ANDERSON / TILLEY

LAP	LAP TIME		DIFF	MPH	TIME OF DAY
1 -	2:36.378		11.078	68.34	14:31:51.244
2 -	2:26.600	**(3)**	1.300	72.90	14:34:17.844
3 -	2:26.991		1.691	72.71	14:36:44.835
4 -	2:25.419	**(2)**	0.119	73.49	14:39:10.254
5 -	***2:25.300***	**(1)**		***73.55***	***14:41:35.554***

P20 7 WARD / JEFFREYS

LAP	LAP TIME		DIFF	MPH	TIME OF DAY
1 -	2:39.853		15.607	66.86	14:31:54.719
2 -	2:28.192		3.946	72.12	14:34:22.911
3 -	2:25.843	**(3)**	1.597	73.28	14:36:48.754
4 -	2:25.683	**(2)**	1.437	73.36	14:39:14.437
5 -	***2:24.246***	**(1)**		***74.09***	***14:41:38.683***

P21 4 WILBY / HIRST

LAP	LAP TIME		DIFF	MPH	TIME OF DAY
1 -	2:39.734		8.585	66.91	14:31:54.600
2 -	2:31.475	**(2)**	0.326	70.56	14:34:26.075
3 -	***2:31.149***	**(1)**		***70.71***	***14:36:57.224***
4 -	2:31.840		0.691	70.39	14:39:29.064
5 -	2:31.691	**(3)**	0.542	70.45	14:42:00.755

DIFF = Difference To Personal Best Lap

P22 20 ROBERTS / TAYLOR

LAP	LAP TIME		DIFF	MPH	TIME OF DAY
1 -	2:42.285		12.442	65.85	14:31:57.151
2 -	2:30.535	**(3)**	0.692	71.00	14:34:27.686
3 -	2:30.519	**(2)**	0.676	71.00	14:36:58.205
4 -	***2:29.843***	**(1)**		***71.32***	***14:39:28.048***
5 -	2:33.426		3.583	69.66	14:42:01.474

P23 59 COLE / BRADLEY

LAP	LAP TIME		DIFF	MPH	TIME OF DAY
1 -	***2:33.112***	**(1)**		***69.80***	***14:31:47.978***

Weather / Track : Cloudy / Dry

Snetterton 300
Circuit Length = 2.9689 miles
Start: 14:29 Flag 14:39 End: 14:42

RKB-F1 MOTORSPORT

BMCRC - MRO Championships 2014 - Rnd 8 @ Snetterton 300

RKB/BMCRC F1 & F2 Sidecars

RACE 15 - GRID

ROW 13	26	41 WILLIAMS / WALMSLEY	25	28 EASTELL / LACEY
ROW 12	24	118 BICKNELL / HAYNES	23	59 COLE / BRADLEY
ROW 11	22	20 ROBERTS / TAYLOR	21	4 WILBY / HIRST
ROW 10	20	7 WARD / JEFFREYS	19	964 ANDERSON / TILLEY
ROW 9	18	121 LAWRENCE / HART	17	45 PETTMAN / SNASHALL
ROW 8	16	10 WEBB / PIDWELL	15	33 LUMLEY / WHITNALL
ROW 7	14	95 REMNANT / HYDE	13	18 BLACKWOOD / BLACKWOOD
ROW 6	12	88 LONGMORE / LONGMORE	11	14 CHRISTIE / CHRISTIE
ROW 5	10	9 MOTT / JONES	9	36 PARNELL / KILKENNY
ROW 4	8	8 ILARIA / SAUNDERS	7	46 BLEACKLEY / HUGHES
ROW 3	6	1 LOCKEY / SAYERS	5	3 HIRST / SCHOFIELD
ROW 2	4	58 KIRK / McARDLE	3	111 CABLE / PAWSEY
ROW 1	2	72 FOUNDS / TAYLOR	1	25 MacLAURIN / HOPE

Pole

Snetterton 300
Circuit Length = 2.9689 miles

These results are provisional until the conclusion of any judicial and technical matters.

Clerk Of Course :		Timekeeper :

Results can be found at www.tsl-timing.com

Printed - 14:44 Saturday, 06 September 2014

TSL SPORTS TIMING TIMING SOLUTIONS LTD

MRO

BMCRC - MRO Championships 2014 - Rnd 8 @ Snetterton 300

RKB/BMCRC F1 & F2 Sidecars

RACE 15 - CLASSIFICATION

POS	NO	CL	PIC	NAME	ENTRY	LAPS	TIME	GAP	DIFF	MPH	BEST	ON
1	**72**	F1	1	FOUNDS / TAYLOR	Suzuki LCR - Rowtec	**5**	10:17.895			86.48	**2:01.911**	4
2	**25**	F1	2	MacLAURIN / HOPE	Yamaha LCR - Fileder Filter Systems	**5**	10:23.228	**5.333**	5.333	85.74	**2:02.123**	3
3	**58**	F1	3	KIRK / McARDLE	Suzuki LCR -	**5**	10:32.493	**14.598**	9.265	84.49	**2:04.429**	4
4	**111**	F1	4	CABLE / PAWSEY	Yamaha LCR - Medway Office Interiors	**5**	10:46.735	**28.840**	14.242	82.63	**2:07.765**	2
5	**46**	F1	5	BLEACKLEY / HUGHES	Kawasaki LCR - Centurion Packaging	**5**	10:57.351	**39.456**	10.616	81.29	**2:08.989**	4
6	**36**	F2	1	PARNELL / KILKENNY	Suzuki Shelbourne - SLP Hire	**5**	11:10.922	**53.027**	13.571	79.65	**2:12.204**	3
7	**9**	F2	2	MOTT / JONES	Suzuki Baker -	**5**	11:13.830	**55.935**	2.908	79.30	**2:12.197**	4
8	**88**	F2	3	LONGMORE / LONGMORE	Honda DMR -	**5**	11:20.358	**1:02.463**	6.528	78.54	**2:13.325**	3
9	**14 ***	F2	4	CHRISTIE / CHRISTIE	Honda CES - Ryedale Pools	**5**	11:22.804	**1:04.909**	2.446	78.26	**2:12.010**	5
10	**18**	F2	5	BLACKWOOD / BLACKWOOD	Suzuki Shelbourne -	**5**	11:43.165	**1:25.270**	20.361	75.99	**2:17.318**	2
11	**41**	F2	6	WILLIAMS / WALMSLEY	Kawasaki MR Equipe -	**5**	11:58.589	**1:40.694**	15.424	74.36	**2:20.741**	3
12	**33**	F2	7	LUMLEY / WHITNALL	Kawasaki Lumley - Lumley Engineering	**5**	11:59.724	**1:41.829**	1.135	74.25	**2:20.741**	5
13	**964**	F2	8	ANDERSON / TILLEY	Honda -	**5**	12:07.295	**1:49.400**	7.571	73.47	**2:22.957**	3
14	**59**	F2	9	COLE / BRADLEY	Honda MR Equipe - Autocraft Ltd	**5**	12:16.134	**1:58.239**	8.839	72.59	**2:23.207**	4
15	**45**	F2	10	PETTMAN / SNASHALL	Yamaha Windle -	**5**	12:18.056	**2:00.161**	1.922	72.40	**2:23.507**	5
16	**121**	F1	6	LAWRENCE / HART	Yamaha LCR -	**5**	12:19.155	**2:01.260**	1.099	72.29	**2:23.454**	5
17	**20**	F2	11	ROBERTS / TAYLOR	Yamaha Ireson -	**5**	12:31.860	**2:13.965**	12.705	71.07	**2:27.441**	4
18	**7**	F2	12	WARD / JEFFREYS	Honda - Toons Carpets & Furnishings	**5**	12:33.539	**2:15.644**	1.679	70.91	**2:27.590**	5
19	**4**	F2	13	WILBY / HIRST	Honda Shelbourne -	**5**	12:33.929	**2:16.034**	0.390	70.88	**2:27.025**	4
					NOT CLASSIFIED							
DNF	**1**	F2		LOCKEY / SAYERS	Honda Ireson - Real Racing	**4**	8:39.367	**1 Lap**	1 Lap	82.31	**2:08.071**	3
DNF	**95**	F2		REMNANT / HYDE	Kawasaki Lumley -	**3**	6:58.990	**2 Laps**	1 Lap	76.52	**2:16.228**	3
DNF	**28**	F2		EASTELL / LACEY	Yamaha Shelbourne -	**2**	4:38.220	**3 Laps**	1 Lap	76.83	**2:15.026**	2
DNF	**10**	F1		WEBB / PIDWELL	Suzuki LCR -	**2**	6:45.016	**3 Laps**	2:06.796	52.77		
DNF	**3**	F1		HIRST / SCHOFIELD	Yamaha LCR -	**1**	2:17.559	**4 Laps**	1 Lap	77.69	**2:17.559**	1
DNF	**8**	F2		ILARIA / SAUNDERS	Suzuki Windle - Goodwin Tanks	**0**						
					FASTEST LAP							
	72	F1		FOUNDS / TAYLOR	Suzuki LCR - Rowtec	**4**	2:01.911		87.67 mph		141.09 kph	
	1	F2		LOCKEY / SAYERS	Honda Ireson - Real Racing	**3**	2:08.071		83.45 mph		134.30 kph	

*** No 14 - 10 second jump start penalty**

Weather / Track : Cloudy / Dry

These results are provisional until the conclusion of any judicial and technical matters.

Snetterton 300
Circuit Length = 2.9689 miles
Start: 17:20 Flag 17:31 End: 17:33

Clerk Of Course :		Timekeeper :

Results can be found at www.tsl-timing.com

Printed - 17:33 Saturday, 06 September 2014

BMCRC - MRO Championships 2014 - Rnd 8 @ Snetterton 300

RKB/BMCRC F1 & F2 Sidecars

RACE 15 - LAP CHART

LAP 1	@ 17:22:57.607	
NO	BEHIND	LAP TIME
72		2:08.428
58	2.728	2:11.156
25	3.176	2:11.604
111	5.286	2:13.714
1	6.183	2:14.611
3	9.131	2:17.559
46	10.404	2:18.832
36	12.488	2:20.916
14	12.966	2:21.394
9	14.017	2:22.445
28	14.766	2:23.194
88	15.441	2:23.869
95	17.280	2:25.708
18	17.891	2:26.319
10	21.979	2:30.407
33	22.922	2:31.350
41	23.176	2:31.604
964	23.580	2:32.008
121	26.535	2:34.963
45	27.191	2:35.619
4	27.717	2:36.145
20	28.608	2:37.036
59	29.002	2:37.430
7	30.741	2:39.169

LAP 2	@ 17:25:00.018	
NO	BEHIND	LAP TIME
72		2:02.411
25	3.626	2:02.861
58	6.700	2:06.383
111	10.640	2:07.765
1	11.914	2:08.142
46	18.150	2:10.157
36	22.738	2:12.661
14	24.277	2:13.722
9	25.297	2:13.691
88	27.176	2:14.146
28	27.381	2:15.026
95	31.923	2:17.054
18	32.798	2:17.318
41	43.391	2:22.626
33	44.203	2:23.692
964	45.198	2:24.029
121	52.827	2:28.703
45	54.444	2:29.664
59	54.476	2:27.885
4	56.019	2:30.713
20	56.368	2:30.171
7	56.869	2:28.539

LAP 3	@ 17:27:02.701		
NO	BEHIND	LAP TIME	
72		2:02.683	
25	3.066	2:02.123	
58	8.676	2:04.659	
111	15.834	2:07.877	
1	17.302	2:08.071	
46	24.600	2:09.133	
10	1 Lap	4:14.609	**P**
36	32.259	2:12.204	
14	34.110	2:12.516	
9	35.270	2:12.656	
88	37.818	2:13.325	
95	45.468	2:16.228	
18	47.622	2:17.507	
41	1:01.449	2:20.741	
33	1:02.725	2:21.205	
964	1:05.472	2:22.957	
59	1:16.163	2:24.370	
45	1:16.611	2:24.850	
121	1:16.938	2:26.794	
20	1:22.513	2:28.828	
4	1:23.581	2:30.245	
7	1:23.709	2:29.523	

LAP 4	@ 17:29:04.612	
NO	BEHIND	LAP TIME
72		2:01.911
25	3.866	2:02.711
58	11.194	2:04.429
111	23.398	2:09.475
1	23.934	2:08.543
46	31.678	2:08.989
36	42.926	2:12.578
14	45.361	2:13.162
9	45.556	2:12.197
88	50.054	2:14.147
18	1:03.773	2:18.062
41	1:20.352	2:20.814
33	1:23.550	2:22.736
964	1:27.374	2:23.813
59	1:37.459	2:23.207
45	1:39.116	2:24.416
121	1:40.268	2:25.241
20	1:48.043	2:27.441
4	1:48.695	2:27.025
7	1:50.516	2:28.718

LAP 5	@ 17:31:07.074	
NO	BEHIND	LAP TIME
72		2:02.462
25	5.333	2:03.929
58	14.598	2:05.866
111	28.840	2:07.904
46	39.456	2:10.240
36	53.027	2:12.563
14	54.909	2:12.010
9	55.935	2:12.841
88	1:02.463	2:14.871
18	1:25.270	2:23.959
41	1:40.694	2:22.804
33	1:41.829	2:20.741
964	1:49.400	2:24.488
59	1:58.239	2:23.242
45	2:00.161	2:23.507
121	2:01.260	2:23.454
20	2:13.965	2:28.384
7	2:15.644	2:27.590
4	2:16.034	2:29.801

Weather / Track : Cloudy / Dry

Snetterton 300
Circuit Length = 2.9689 miles
Start: 17:20 Flag 17:31 End: 17:33

Results can be found at www.tsl-timing.com

Printed - 17:34 Saturday, 06 September 2014

BMCRC - MRO Championships 2014 - Rnd 8 @ Snetterton 300

RKB/BMCRC F1 & F2 Sidecars

RACE 15 - LAP ANALYSIS

DIFF = Difference To Personal Best Lap

P1 72 FOUNDS / TAYLOR

LAP	LAP TIME	DIFF	MPH	TIME OF DAY
1 -	2:08.428	6.517	83.22	17:22:57.607
2 -	2:02.411 **(2)**	0.500	87.31	17:25:00.018
3 -	2:02.683	0.772	87.11	17:27:02.701
4 -	***2:01.911*** **(1)**		***87.67***	***17:29:04.612***
5 -	2:02.462 **(3)**	0.551	87.27	17:31:07.074

P2 25 MacLAURIN / HOPE

LAP	LAP TIME	DIFF	MPH	TIME OF DAY
1 -	2:11.604	9.481	81.21	17:23:00.783
2 -	2:02.861 **(3)**	0.738	86.99	17:25:03.644
3 -	***2:02.123*** **(1)**		***87.51***	***17:27:05.767***
4 -	2:02.711 **(2)**	0.588	87.09	17:29:08.478
5 -	2:03.929	1.806	86.24	17:31:12.407

P3 58 KIRK / McARDLE

LAP	LAP TIME	DIFF	MPH	TIME OF DAY
1 -	2:11.156	6.727	81.49	17:23:00.335
2 -	2:06.383	1.954	84.56	17:25:06.718
3 -	2:04.659 **(2)**	0.230	85.73	17:27:11.377
4 -	***2:04.429*** **(1)**		***85.89***	***17:29:15.806***
5 -	2:05.866 **(3)**	1.437	84.91	17:31:21.672

P4 111 CABLE / PAWSEY

LAP	LAP TIME	DIFF	MPH	TIME OF DAY
1 -	2:13.714	5.949	79.93	17:23:02.893
2 -	***2:07.765*** **(1)**		***83.65***	***17:25:10.658***
3 -	2:07.877 **(2)**	0.112	83.58	17:27:18.535
4 -	2:09.475	1.710	82.54	17:29:28.010
5 -	2:07.904 **(3)**	0.139	83.56	17:31:35.914

P5 46 BLEACKLEY / HUGHES

LAP	LAP TIME	DIFF	MPH	TIME OF DAY
1 -	2:18.832	9.843	76.98	17:23:08.011
2 -	2:10.157 **(3)**	1.168	82.11	17:25:18.168
3 -	2:09.133 **(2)**	0.144	82.76	17:27:27.301
4 -	***2:08.989*** **(1)**		***82.86***	***17:29:36.290***
5 -	2:10.240	1.251	82.06	17:31:46.530

P6 36 PARNELL / KILKENNY

LAP	LAP TIME	DIFF	MPH	TIME OF DAY
1 -	2:20.916	8.712	75.84	17:23:10.095
2 -	2:12.661	0.457	80.56	17:25:22.756
3 -	***2:12.204*** **(1)**		***80.84***	***17:27:34.960***
4 -	2:12.578 **(3)**	0.374	80.61	17:29:47.538
5 -	2:12.563 **(2)**	0.359	80.62	17:32:00.101

P7 9 MOTT / JONES

LAP	LAP TIME	DIFF	MPH	TIME OF DAY
1 -	2:22.445	10.248	75.03	17:23:11.624
2 -	2:13.691	1.494	79.94	17:25:25.315
3 -	2:12.656 **(2)**	0.459	80.56	17:27:37.971
4 -	***2:12.197*** **(1)**		***80.84***	***17:29:50.168***
5 -	2:12.841 **(3)**	0.644	80.45	17:32:03.009

DIFF = Difference To Personal Best Lap

P8 88 LONGMORE / LONGMORE

LAP	LAP TIME	DIFF	MPH	TIME OF DAY
1 -	2:23.869	10.544	74.29	17:23:13.048
2 -	2:14.146 **(2)**	0.821	79.67	17:25:27.194
3 -	***2:13.325*** **(1)**		***80.16***	***17:27:40.519***
4 -	2:14.147 **(3)**	0.822	79.67	17:29:54.666
5 -	2:14.871	1.546	79.24	17:32:09.537

P9 14 CHRISTIE / CHRISTIE

LAP	LAP TIME	DIFF	MPH	TIME OF DAY
1 -	2:21.394	9.384	75.59	17:23:10.573
2 -	2:13.722	1.712	79.92	17:25:24.295
3 -	2:12.516 **(2)**	0.506	80.65	17:27:36.811
4 -	2:13.162 **(3)**	1.152	80.26	17:29:49.973
5 -	***2:12.010*** **(1)**		***80.96***	***17:32:01.983***

P10 18 BLACKWOOD / BLACKWOOD

LAP	LAP TIME	DIFF	MPH	TIME OF DAY
1 -	2:26.319	9.001	73.04	17:23:15.498
2 -	***2:17.318*** **(1)**		***77.83***	***17:25:32.816***
3 -	2:17.507 **(2)**	0.189	77.72	17:27:50.323
4 -	2:18.062 **(3)**	0.744	77.41	17:30:08.385
5 -	2:23.959	6.641	74.24	17:32:32.344

P11 41 WILLIAMS / WALMSLEY

LAP	LAP TIME	DIFF	MPH	TIME OF DAY
1 -	2:31.604	10.863	70.49	17:23:20.783
2 -	2:22.626 **(3)**	1.885	74.93	17:25:43.409
3 -	***2:20.741*** **(1)**		***75.94***	***17:28:04.150***
4 -	2:20.814 **(2)**	0.073	75.90	17:30:24.964
5 -	2:22.804	2.063	74.84	17:32:47.768

P12 33 LUMLEY / WHITNALL

LAP	LAP TIME	DIFF	MPH	TIME OF DAY
1 -	2:31.350	10.609	70.61	17:23:20.529
2 -	2:23.692	2.951	74.38	17:25:44.221
3 -	2:21.205 **(2)**	0.464	75.69	17:28:05.426
4 -	2:22.736 **(3)**	1.995	74.88	17:30:28.162
5 -	***2:20.741*** **(1)**		***75.94***	***17:32:48.903***

P13 964 ANDERSON / TILLEY

LAP	LAP TIME	DIFF	MPH	TIME OF DAY
1 -	2:32.008	9.051	70.31	17:23:21.187
2 -	2:24.029 **(3)**	1.072	74.20	17:25:45.216
3 -	***2:22.957*** **(1)**		***74.76***	***17:28:08.173***
4 -	2:23.813 **(2)**	0.856	74.31	17:30:31.986
5 -	2:24.488	1.531	73.97	17:32:56.474

P14 59 COLE / BRADLEY

LAP	LAP TIME	DIFF	MPH	TIME OF DAY
1 -	2:37.430	14.223	67.89	17:23:26.609
2 -	2:27.885	4.678	72.27	17:25:54.494
3 -	2:24.370 **(3)**	1.163	74.03	17:28:18.864
4 -	***2:23.207*** **(1)**		***74.63***	***17:30:42.071***
5 -	2:23.242 **(2)**	0.035	74.61	17:33:05.313

Weather / Track : Cloudy / Dry

Snetterton 300
Circuit Length = 2.9689 miles
Start: 17:20 Flag 17:31 End: 17:33

BMCRC - MRO Championships 2014 - Rnd 8 @ Snetterton 300

RKB/BMCRC F1 & F2 Sidecars

RACE 15 - LAP ANALYSIS

DIFF = Difference To Personal Best Lap

P15 45 PETTMAN / SNASHALL

LAP	LAP TIME		DIFF	MPH	TIME OF DAY
1 -	2:35.619		12.112	68.68	17:23:24.798
2 -	2:29.664		6.157	71.41	17:25:54.462
3 -	2:24.850	**(3)**	1.343	73.78	17:28:19.312
4 -	2:24.416	**(2)**	0.909	74.00	17:30:43.728
5 -	***2:23.507***	**(1)**		***74.47***	***17:33:07.235***

P16 121 LAWRENCE / HART

LAP	LAP TIME		DIFF	MPH	TIME OF DAY
1 -	2:34.963		11.509	68.97	17:23:24.142
2 -	2:28.703		5.249	71.87	17:25:52.845
3 -	2:26.794	**(3)**	3.340	72.81	17:28:19.639
4 -	2:25.241	**(2)**	1.787	73.58	17:30:44.880
5 -	***2:23.454***	**(1)**		***74.50***	***17:33:08.334***

P17 20 ROBERTS / TAYLOR

LAP	LAP TIME		DIFF	MPH	TIME OF DAY
1 -	2:37.036		9.595	68.06	17:23:26.215
2 -	2:30.171		2.730	71.17	17:25:56.386
3 -	2:28.828	**(3)**	1.387	71.81	17:28:25.214
4 -	***2:27.441***	**(1)**		***72.49***	***17:30:52.655***
5 -	2:28.384	**(2)**	0.943	72.02	17:33:21.039

P18 7 WARD / JEFFREYS

LAP	LAP TIME		DIFF	MPH	TIME OF DAY
1 -	2:39.169		11.579	67.14	17:23:28.348
2 -	2:28.539	**(2)**	0.949	71.95	17:25:56.887
3 -	2:29.523		1.933	71.48	17:28:26.410
4 -	2:28.718	**(3)**	1.128	71.86	17:30:55.128
5 -	***2:27.590***	**(1)**		***72.41***	***17:33:22.718***

P19 4 WILBY / HIRST

LAP	LAP TIME		DIFF	MPH	TIME OF DAY
1 -	2:36.145		9.120	68.44	17:23:25.324
2 -	2:30.713		3.688	70.91	17:25:56.037
3 -	2:30.245	**(3)**	3.220	71.13	17:28:26.282
4 -	***2:27.025***	**(1)**		***72.69***	***17:30:53.307***
5 -	2:29.801	**(2)**	2.776	71.34	17:33:23.108

P20 1 LOCKEY / SAYERS

LAP	LAP TIME		DIFF	MPH	TIME OF DAY
1 -	2:14.611		6.540	79.39	17:23:03.790
2 -	2:08.142	**(2)**	0.071	83.40	17:25:11.932
3 -	***2:08.071***	**(1)**		***83.45***	***17:27:20.003***
4 -	2:08.543	**(3)**	0.472	83.14	17:29:28.546

P21 95 REMNANT / HYDE

LAP	LAP TIME		DIFF	MPH	TIME OF DAY
1 -	2:25.708	**(3)**	9.480	73.35	17:23:14.887
2 -	2:17.054	**(2)**	0.826	77.98	17:25:31.941
3 -	***2:16.228***	**(1)**		***78.45***	***17:27:48.169***

P22 28 EASTELL / LACEY

LAP	LAP TIME		DIFF	MPH	TIME OF DAY
1 -	2:23.194	**(2)**	8.168	74.64	17:23:12.373
2 -	***2:15.026***	**(1)**		***79.15***	***17:25:27.399***

DIFF = Difference To Personal Best Lap

P23 10 WEBB / PIDWELL

LAP	LAP TIME		DIFF	MPH	TIME OF DAY
1 -	2:30.407			71.06	17:23:19.586
2 -	4:14.609	**P**		41.97	17:27:34.195

P24 3 HIRST / SCHOFIELD

LAP	LAP TIME		DIFF	MPH	TIME OF DAY
1 -	***2:17.559***	**(1)**		***77.69***	***17:23:06.738***

Weather / Track : Cloudy / Dry

Snetterton 300
Circuit Length = 2.9689 miles
Start: 17:20 Flag 17:31 End: 17:33

RKB-F1 MOTORSPORT

BMCRC - MRO Championships 2014 - Rnd 8 @ Snetterton 300

RKB/BMCRC F1 & F2 Sidecars

RACE 6 - GRID

ROW 13				25	8	ILARIA / SAUNDERS	
ROW 12	24	3	HIRST / SCHOFIELD	23	10	WEBB / PIDWELL	
ROW 11	22	28	EASTELL / LACEY	21	95	REMNANT / HYDE	
ROW 10	20	1	LOCKEY / SAYERS	19	4	WILBY / HIRST	
ROW 9	18	7	WARD / JEFFREYS	17	20	ROBERTS / TAYLOR	
ROW 8	16	121	LAWRENCE / HART	15	45	PETTMAN / SNASHALL	
ROW 7	14	59	COLE / BRADLEY	13	964	ANDERSON / TILLEY	
ROW 6	12	33	LUMLEY / WHITNALL	11	41	WILLIAMS / WALMSLEY	
ROW 5	10	18	BLACKWOOD / BLACKWOOD	9	14	CHRISTIE / CHRISTIE	
ROW 4	8	88	LONGMORE / LONGMORE	7	9	MOTT / JONES	
ROW 3	6	36	PARNELL / KILKENNY	5	46	BLEACKLEY / HUGHES	
ROW 2	4	111	CABLE / PAWSEY	3	58	KIRK / McARDLE	
ROW 1	2	25	MacLAURIN / HOPE	1	72	FOUNDS / TAYLOR	

Pole

Snetterton 300
Circuit Length = 2.9689 miles

These results are provisional until the conclusion of any judicial and technical matters.

Clerk Of Course :		Timekeeper :

Results can be found at www.tsl-timing.com

Printed - 17:36 Saturday, 06 September 2014

TSL SPORTS TIMING TIMING SOLUTIONS LTD

MRO

BMCRC - MRO Championships 2014 - Rnd 8 @ Snetterton 300

RKB/BMCRC F1 & F2 Sidecars

RACE 6 - CLASSIFICATION

POS	NO	CL	PIC	NAME	ENTRY	LAPS	TIME	GAP	DIFF	MPH	BEST	ON
1	**25**	F1	1	MacLAURIN / HOPE	Yamaha LCR - Fileder Filter Systems	**7**	14:40.141			85.00	**2:04.149**	3
2	**58**	F1	2	KIRK / McARDLE	Suzuki LCR -	**7**	14:41.068	**0.927**	0.927	84.91	**2:03.310**	5
3	**46**	F1	3	BLEACKLEY / HUGHES	Kawasaki LCR - Centurion Packaging	**7**	15:06.095	**25.954**	25.027	82.57	**2:07.460**	3
4	**111**	F1	4	CABLE / PAWSEY	Yamaha LCR - Medway Office Interiors	**7**	15:07.658	**27.517**	1.563	82.42	**2:07.766**	3
5	**1**	F2	1	LOCKEY / SAYERS	Honda Ireson - Real Racing	**7**	15:15.171	**35.030**	7.513	81.75	**2:07.805**	5
6	**9**	F2	2	MOTT / JONES	Suzuki Baker -	**7**	15:36.526	**56.385**	21.355	79.88	**2:11.901**	6
7	**36**	F2	3	PARNELL / KILKENNY	Suzuki Shelbourne - SLP Hire	**7**	15:37.862	**57.721**	1.336	79.77	**2:12.175**	3
8	**14**	F2	4	CHRISTIE / CHRISTIE	Honda CES - Ryedale Pools	**7**	15:39.298	**59.157**	1.436	79.65	**2:12.235**	2
9	**8**	F2	5	ILARIA / SAUNDERS	Suzuki Windle - Goodwin Tanks	**7**	15:39.337	**59.196**	0.039	79.64	**2:11.234**	6
10	**88**	F2	6	LONGMORE / LONGMORE	Honda DMR -	**7**	15:56.769	**1:16.628**	17.432	78.19	**2:15.219**	3
11	**18**	F2	7	BLACKWOOD / BLACKWOOD	Suzuki Shelbourne -	**7**	15:57.079	**1:16.938**	0.310	78.17	**2:13.832**	5
12	**95**	F2	8	REMNANT / HYDE	Kawasaki Lumley -	**7**	16:21.470	**1:41.329**	24.391	76.22	**2:18.090**	6
13	**33**	F2	9	LUMLEY / WHITNALL	Kawasaki Lumley - Lumley Engineering	**7**	16:33.093	**1:52.952**	11.623	75.33	**2:19.036**	3
14	**964**	F2	10	ANDERSON / TILLEY	Honda -	**7**	16:43.198	**2:03.057**	10.105	74.57	**2:21.393**	7
15	**59**	F2	11	COLE / BRADLEY	Honda MR Equipe - Autocraft Ltd	**7**	16:59.747	**2:19.606**	16.549	73.36	**2:21.625**	3
16	**121**	F1	5	LAWRENCE / HART	Yamaha LCR -	**7**	17:00.099	**2:19.958**	0.352	73.34	**2:22.336**	5
17	**45**	F2	12	PETTMAN / SNASHALL	Yamaha Windle -	**7**	17:02.764	**2:22.623**	2.665	73.15	**2:24.075**	4
18	**7**	F2	13	WARD / JEFFREYS	Honda - Toons Carpets & Furnishings	**6**	14:40.531	**1 Lap**	1 Lap	72.82	**2:22.295**	6
19	**10**	F1	6	WEBB / PIDWELL	Suzuki LCR -	**6**	14:47.029	**1 Lap**	6.498	72.29	**2:20.356**	5
20	**4**	F2	14	WILBY / HIRST	Honda Shelbourne -	**6**	14:58.040	**1 Lap**	11.011	71.40	**2:26.695**	4
21	**20**	F2	15	ROBERTS / TAYLOR	Yamaha Ireson -	**6**	15:01.321	**1 Lap**	3.281	71.14	**2:27.025**	5
					NOT CLASSIFIED							
DNF	**28**	F2		EASTELL / LACEY	Yamaha Shelbourne -	**5**	11:27.790	**2 Laps**	1 Lap	77.69	**2:13.587**	5
DNF	**41**	F2		WILLIAMS / WALMSLEY	Kawasaki MR Equipe -	**4**	9:29.552	**3 Laps**	1 Lap	75.06	**2:20.235**	2
DNF	**3**	F1		HIRST / SCHOFIELD	Yamaha LCR -	**0**						
DNF	**72**	F1		FOUNDS / TAYLOR	Suzuki LCR - Rowtec	**0**						
					FASTEST LAP							
	58	F1		KIRK / McARDLE	Suzuki LCR -	**5**	2:03.310	86.67 mph		139.49 kph		
	1	F2		LOCKEY / SAYERS	Honda Ireson - Real Racing	**5**	2:07.805	83.62 mph		134.58 kph		

Weather / Track : Cloudy / Dry

These results are provisional until the conclusion of any judicial and technical matters.

Snetterton 300
Circuit Length = 2.9689 miles
Start: 11:54 Flag 12:08 End: 12:11

Clerk Of Course :		Timekeeper :

Results can be found at www.tsl-timing.com

Printed - 12:11 Sunday, 07 September 2014

BMCRC - MRO Championships 2014 - Rnd 8 @ Snetterton 300

RKB/BMCRC F1 & F2 Sidecars

RACE 6 - LAP CHART

LAP 1 @ 11:56:21.482

NO	BEHIND	LAP TIME
25		2:13.054
111	2.030	2:15.084
58	2.202	2:15.256
46	2.830	2:15.884
14	6.614	2:19.668
9	7.427	2:20.481
88	9.067	2:22.121
36	9.215	2:22.269
1	9.578	2:22.632
8	12.297	2:25.351
41	12.808	2:25.862
18	13.559	2:26.613
964	15.481	2:28.535
95	15.956	2:29.010
28	17.141	2:30.195
33	18.443	2:31.497
45	20.647	2:33.701
20	22.055	2:35.109
121	23.198	2:36.252
4	23.257	2:36.311
10	23.568	2:36.622
59	24.720	2:37.774
7	27.174	2:40.228
88	32.099	2:15.219
18	37.419	2:15.775
28	38.837	2:14.456
95	45.574	2:19.816
41	45.621	2:21.285
33	48.532	2:19.036
964	51.896	2:22.653
45	1:00.949	2:24.647
59	1:01.525	2:21.625
121	1:03.866	2:24.237
10	1:09.108	2:26.975
7	1:11.146	2:26.496
4	1:13.497	2:28.949
20	1:13.547	2:31.381

LAP 2 @ 11:58:26.040

NO	BEHIND	LAP TIME
25		2:04.558
58	2.915	2:05.271
46	6.135	2:07.863
111	6.922	2:09.450
1	14.230	2:09.210
14	14.291	2:12.235
9	15.790	2:12.921
36	17.403	2:12.746
8	20.283	2:12.544
88	21.029	2:16.520
18	25.793	2:16.792
41	28.485	2:20.235
28	28.530	2:15.947
95	29.907	2:18.509
964	33.392	2:22.469
33	33.645	2:19.760
45	40.451	2:24.362
121	43.778	2:25.138
59	44.049	2:23.887
10	46.282	2:27.272
20	46.315	2:28.818
4	48.697	2:29.998
7	48.799	2:26.183

LAP 3 @ 12:00:30.189

NO	BEHIND	LAP TIME
25		2:04.149
58	3.304	2:04.538
46	9.446	2:07.460
111	10.539	2:07.766
1	19.283	2:09.202
14	22.669	2:12.527
9	24.818	2:13.177
36	25.429	2:12.175
8	29.407	2:13.273

LAP 4 @ 12:02:34.368

NO	BEHIND	LAP TIME
25		2:04.179
58	3.175	2:04.050
111	15.450	2:09.090
46	16.016	2:10.749
1	23.612	2:08.508
14	31.337	2:12.847
9	33.093	2:12.454
36	33.771	2:12.521
8	37.745	2:12.517
88	43.350	2:15.430
18	47.651	2:14.411
28	48.263	2:13.605
95	1:01.180	2:19.785
41	1:03.612	2:22.170
33	1:03.693	2:19.340
964	1:10.008	2:22.291
59	1:20.414	2:23.068
45	1:20.845	2:24.075
121	1:24.796	2:25.109
10	1:26.634	2:21.705
7	1:29.993	2:23.026
4	1:36.013	2:26.695
20	1:37.994	2:28.626

LAP 5 @ 12:04:38.873

NO	BEHIND	LAP TIME
25		2:04.505
58	1.980	2:03.310
111	19.363	2:08.418
46	19.713	2:08.202
1	26.912	2:07.805
14	39.839	2:13.007
36	41.520	2:12.254
9	41.772	2:13.184
8	45.655	2:12.415
88	54.689	2:15.844
18	56.978	2:13.832
28	57.345	2:13.587
95	1:14.820	2:18.145
33	1:19.737	2:20.549
964	1:28.621	2:23.118
59	1:41.052	2:25.143
45	1:41.400	2:25.060
10	1:42.485	2:20.356
121	1:42.627	2:22.336
7	1:47.791	2:22.303
4	1:58.848	2:27.340
20	2:00.514	2:27.025

LAP 6 @ 12:06:43.634

NO	BEHIND	LAP TIME
25		2:04.761
58	0.850	2:03.631
46	22.703	2:07.751
111	23.641	2:09.039
1	31.067	2:08.916
14	48.712	2:13.634
9	48.912	2:11.901
36	50.069	2:13.310
8	52.128	2:11.234
88	1:05.609	2:15.681
18	1:07.685	2:15.468
95	1:28.149	2:18.090
33	1:35.830	2:20.854
964	1:46.599	2:22.739
59	2:00.366	2:24.075
121	2:01.338	2:23.472
45	2:01.970	2:25.331

LAP 7 @ 12:08:48.569

NO	BEHIND	LAP TIME
25		2:04.935
7	1 Lap	2:22.295
58	0.927	2:05.012
10	1 Lap	2:34.099
4	1 Lap	2:28.747
20	1 Lap	2:30.362
46	25.954	2:08.186
111	27.517	2:08.811
1	35.030	2:08.898
9	56.385	2:12.408
36	57.721	2:12.587
14	59.157	2:15.380
8	59.196	2:12.003
88	1:16.628	2:15.954
18	1:16.938	2:14.188
95	1:41.329	2:18.115
33	1:52.952	2:22.057
964	2:03.057	2:21.393
59	2:19.606	2:24.175
121	2:19.958	2:23.555
45	2:22.623	2:25.588

Weather / Track : Cloudy / Dry

Snetterton 300
Circuit Length = 2.9689 miles
Start: 11:54 Flag 12:08 End: 12:11

Results can be found at www.tsl-timing.com

Printed - 12:12 Sunday, 07 September 2014

BMCRC - MRO Championships 2014 - Rnd 8 @ Snetterton 300

RKB/BMCRC F1 & F2 Sidecars

RACE 6 - LAP ANALYSIS

DIFF = Difference To Personal Best Lap

P1 25 MacLAURIN / HOPE

LAP	LAP TIME		DIFF	MPH	TIME OF DAY
1 -	2:13.054		8.905	80.32	11:56:21.482
2 -	2:04.558		0.409	85.80	11:58:26.040
3 -	***2:04.149***	**(1)**		***86.09***	***12:00:30.189***
4 -	2:04.179	**(2)**	0.030	86.06	12:02:34.368
5 -	2:04.505	**(3)**	0.356	85.84	12:04:38.873
6 -	2:04.761		0.612	85.66	12:06:43.634
7 -	2:04.935		0.786	85.54	12:08:48.569

P2 58 KIRK / McARDLE

LAP	LAP TIME		DIFF	MPH	TIME OF DAY
1 -	2:15.256		11.946	79.02	11:56:23.684
2 -	2:05.271		1.961	85.31	11:58:28.955
3 -	2:04.538		1.228	85.82	12:00:33.493
4 -	2:04.050	**(3)**	0.740	86.15	12:02:37.543
5 -	***2:03.310***	**(1)**		***86.67***	***12:04:40.853***
6 -	2:03.631	**(2)**	0.321	86.45	12:06:44.484
7 -	2:05.012		1.702	85.49	12:08:49.496

P3 46 BLEACKLEY / HUGHES

LAP	LAP TIME		DIFF	MPH	TIME OF DAY
1 -	2:15.884		8.424	78.65	11:56:24.312
2 -	2:07.863	**(3)**	0.403	83.59	11:58:32.175
3 -	***2:07.460***	**(1)**		***83.85***	***12:00:39.635***
4 -	2:10.749		3.289	81.74	12:02:50.384
5 -	2:08.202		0.742	83.36	12:04:58.586
6 -	2:07.751	**(2)**	0.291	83.66	12:07:06.337
7 -	2:08.186		0.726	83.37	12:09:14.523

P4 111 CABLE / PAWSEY

LAP	LAP TIME		DIFF	MPH	TIME OF DAY
1 -	2:15.084		7.318	79.12	11:56:23.512
2 -	2:09.450		1.684	82.56	11:58:32.962
3 -	***2:07.766***	**(1)**		***83.65***	***12:00:40.728***
4 -	2:09.090		1.324	82.79	12:02:49.818
5 -	2:08.418	**(2)**	0.652	83.22	12:04:58.236
6 -	2:09.039		1.273	82.82	12:07:07.275
7 -	2:08.811	**(3)**	1.045	82.97	12:09:16.086

P5 1 LOCKEY / SAYERS

LAP	LAP TIME		DIFF	MPH	TIME OF DAY
1 -	2:22.632		14.827	74.93	11:56:31.060
2 -	2:09.210		1.405	82.71	11:58:40.270
3 -	2:09.202		1.397	82.72	12:00:49.472
4 -	2:08.508	**(2)**	0.703	83.17	12:02:57.980
5 -	***2:07.805***	**(1)**		***83.62***	***12:05:05.785***
6 -	2:08.916		1.111	82.90	12:07:14.701
7 -	2:08.898	**(3)**	1.093	82.91	12:09:23.599

P6 9 MOTT / JONES

LAP	LAP TIME		DIFF	MPH	TIME OF DAY
1 -	2:20.481		8.580	76.08	11:56:28.909
2 -	2:12.921		1.020	80.40	11:58:41.830
3 -	2:13.177		1.276	80.25	12:00:55.007
4 -	2:12.454	**(3)**	0.553	80.69	12:03:07.461
5 -	2:13.184		1.283	80.25	12:05:20.645
6 -	***2:11.901***	**(1)**		***81.03***	***12:07:32.546***
7 -	2:12.408	**(2)**	0.507	80.72	12:09:44.954

DIFF = Difference To Personal Best Lap

P7 36 PARNELL / KILKENNY

LAP	LAP TIME		DIFF	MPH	TIME OF DAY
1 -	2:22.269		10.094	75.12	11:56:30.697
2 -	2:12.746		0.571	80.51	11:58:43.443
3 -	***2:12.175***	**(1)**		***80.86***	***12:00:55.618***
4 -	2:12.521	**(3)**	0.346	80.65	12:03:08.139
5 -	2:12.254	**(2)**	0.079	80.81	12:05:20.393
6 -	2:13.310		1.135	80.17	12:07:33.703
7 -	2:12.587		0.412	80.61	12:09:46.290

P8 14 CHRISTIE / CHRISTIE

LAP	LAP TIME		DIFF	MPH	TIME OF DAY
1 -	2:19.668		7.433	76.52	11:56:28.096
2 -	***2:12.235***	**(1)**		***80.82***	***11:58:40.331***
3 -	2:12.527	**(2)**	0.292	80.64	12:00:52.858
4 -	2:12.847	**(3)**	0.612	80.45	12:03:05.705
5 -	2:13.007		0.772	80.35	12:05:18.712
6 -	2:13.634		1.399	79.98	12:07:32.346
7 -	2:15.380		3.145	78.94	12:09:47.726

P9 8 ILARIA / SAUNDERS

LAP	LAP TIME		DIFF	MPH	TIME OF DAY
1 -	2:25.351		14.117	73.53	11:56:33.779
2 -	2:12.544		1.310	80.63	11:58:46.323
3 -	2:13.273		2.039	80.19	12:00:59.596
4 -	2:12.517		1.283	80.65	12:03:12.113
5 -	2:12.415	**(3)**	1.181	80.71	12:05:24.528
6 -	***2:11.234***	**(1)**		***81.44***	***12:07:35.762***
7 -	2:12.003	**(2)**	0.769	80.96	12:09:47.765

P10 88 LONGMORE / LONGMORE

LAP	LAP TIME		DIFF	MPH	TIME OF DAY
1 -	2:22.121		6.902	75.20	11:56:30.549
2 -	2:16.520		1.301	78.28	11:58:47.069
3 -	***2:15.219***	**(1)**		***79.04***	***12:01:02.288***
4 -	2:15.430	**(2)**	0.211	78.91	12:03:17.718
5 -	2:15.844		0.625	78.67	12:05:33.562
6 -	2:15.681	**(3)**	0.462	78.77	12:07:49.243
7 -	2:15.954		0.735	78.61	12:10:05.197

P11 18 BLACKWOOD / BLACKWOOD

LAP	LAP TIME		DIFF	MPH	TIME OF DAY
1 -	2:26.613		12.781	72.89	11:56:35.041
2 -	2:16.792		2.960	78.13	11:58:51.833
3 -	2:15.775		1.943	78.71	12:01:07.608
4 -	2:14.411	**(3)**	0.579	79.51	12:03:22.019
5 -	***2:13.832***	**(1)**		***79.86***	***12:05:35.851***
6 -	2:15.468		1.636	78.89	12:07:51.319
7 -	2:14.188	**(2)**	0.356	79.65	12:10:05.507

P12 95 REMNANT / HYDE

LAP	LAP TIME		DIFF	MPH	TIME OF DAY
1 -	2:29.010		10.920	71.72	11:56:37.438
2 -	2:18.509		0.419	77.16	11:58:55.947
3 -	2:19.816		1.726	76.44	12:01:15.763
4 -	2:19.785		1.695	76.46	12:03:35.548
5 -	2:18.145	**(3)**	0.055	77.36	12:05:53.693
6 -	***2:18.090***	**(1)**		***77.39***	***12:08:11.783***

Weather / Track : Cloudy / Dry

Snetterton 300
Circuit Length = 2.9689 miles
Start: 11:54 Flag 12:08 End: 12:11

BMCRC - MRO Championships 2014 - Rnd 8 @ Snetterton 300

RKB/BMCRC F1 & F2 Sidecars

RACE 6 - LAP ANALYSIS

DIFF = Difference To Personal Best Lap

7 -	2:18.115	**(2)**	0.025	77.38	12:10:29.898

P13 33 LUMLEY / WHITNALL

LAP	LAP TIME		DIFF	MPH	TIME OF DAY
1 -	2:31.497		12.461	70.54	11:56:39.925
2 -	2:19.760	**(3)**	0.724	76.47	11:58:59.685
3 -	***2:19.036***	**(1)**		***76.87***	***12:01:18.721***
4 -	2:19.340	**(2)**	0.304	76.70	12:03:38.061
5 -	2:20.549		1.513	76.04	12:05:58.610
6 -	2:20.854		1.818	75.88	12:08:19.464
7 -	2:22.057		3.021	75.23	12:10:41.521

P14 964 ANDERSON / TILLEY

LAP	LAP TIME		DIFF	MPH	TIME OF DAY
1 -	2:28.535		7.142	71.95	11:56:36.963
2 -	2:22.469	**(3)**	1.076	75.02	11:58:59.432
3 -	2:22.653		1.260	74.92	12:01:22.085
4 -	2:22.291	**(2)**	0.898	75.11	12:03:44.376
5 -	2:23.118		1.725	74.68	12:06:07.494
6 -	2:22.739		1.346	74.87	12:08:30.233
7 -	***2:21.393***	**(1)**		***75.59***	***12:10:51.626***

P15 59 COLE / BRADLEY

LAP	LAP TIME		DIFF	MPH	TIME OF DAY
1 -	2:37.774		16.149	67.74	11:56:46.202
2 -	2:23.887	**(3)**	2.262	74.28	11:59:10.089
3 -	***2:21.625***	**(1)**		***75.46***	***12:01:31.714***
4 -	2:23.068	**(2)**	1.443	74.70	12:03:54.782
5 -	2:25.143		3.518	73.63	12:06:19.925
6 -	2:24.075		2.450	74.18	12:08:44.000
7 -	2:24.175		2.550	74.13	12:11:08.175

P16 121 LAWRENCE / HART

LAP	LAP TIME		DIFF	MPH	TIME OF DAY
1 -	2:36.252		13.916	68.40	11:56:44.680
2 -	2:25.138		2.802	73.64	11:59:09.818
3 -	2:24.237		1.901	74.10	12:01:34.055
4 -	2:25.109		2.773	73.65	12:03:59.164
5 -	***2:22.336***	**(1)**		***75.09***	***12:06:21.500***
6 -	2:23.472	**(2)**	1.136	74.49	12:08:44.972
7 -	2:23.555	**(3)**	1.219	74.45	12:11:08.527

P17 45 PETTMAN / SNASHALL

LAP	LAP TIME		DIFF	MPH	TIME OF DAY
1 -	2:33.701		9.626	69.53	11:56:42.129
2 -	2:24.362	**(2)**	0.287	74.03	11:59:06.491
3 -	2:24.647	**(3)**	0.572	73.89	12:01:31.138
4 -	***2:24.075***	**(1)**		***74.18***	***12:03:55.213***
5 -	2:25.060		0.985	73.68	12:06:20.273
6 -	2:25.331		1.256	73.54	12:08:45.604
7 -	2:25.588		1.513	73.41	12:11:11.192

P18 7 WARD / JEFFREYS

LAP	LAP TIME		DIFF	MPH	TIME OF DAY
1 -	2:40.228		17.933	66.70	11:56:48.656
2 -	2:26.183		3.888	73.11	11:59:14.839
3 -	2:26.496		4.201	72.95	12:01:41.335
4 -	2:23.026	**(3)**	0.731	74.72	12:04:04.361
5 -	2:22.303	**(2)**	0.008	75.10	12:06:26.664

DIFF = Difference To Personal Best Lap

6 -	***2:22.295***	**(1)**		***75.11***	***12:08:48.959***

P19 10 WEBB / PIDWELL

LAP	LAP TIME		DIFF	MPH	TIME OF DAY
1 -	2:36.622		16.266	68.24	11:56:45.050
2 -	2:27.272		6.916	72.57	11:59:12.322
3 -	2:26.975	**(3)**	6.619	72.72	12:01:39.297
4 -	2:21.705	**(2)**	1.349	75.42	12:04:01.002
5 -	***2:20.356***	**(1)**		***76.14***	***12:06:21.358***
6 -	2:34.099		13.743	69.35	12:08:55.457

P20 4 WILBY / HIRST

LAP	LAP TIME		DIFF	MPH	TIME OF DAY
1 -	2:36.311		9.616	68.37	11:56:44.739
2 -	2:29.998		3.303	71.25	11:59:14.737
3 -	2:28.949		2.254	71.75	12:01:43.686
4 -	***2:26.695***	**(1)**		***72.85***	***12:04:10.381***
5 -	2:27.340	**(2)**	0.645	72.54	12:06:37.721
6 -	2:28.747	**(3)**	2.052	71.85	12:09:06.468

P21 20 ROBERTS / TAYLOR

LAP	LAP TIME		DIFF	MPH	TIME OF DAY
1 -	2:35.109		8.084	68.90	11:56:43.537
2 -	2:28.818	**(3)**	1.793	71.81	11:59:12.355
3 -	2:31.381		4.356	70.60	12:01:43.736
4 -	2:28.626	**(2)**	1.601	71.91	12:04:12.362
5 -	***2:27.025***	**(1)**		***72.69***	***12:06:39.387***
6 -	2:30.362		3.337	71.08	12:09:09.749

P22 28 EASTELL / LACEY

LAP	LAP TIME		DIFF	MPH	TIME OF DAY
1 -	2:30.195		16.608	71.16	11:56:38.623
2 -	2:15.947		2.360	78.61	11:58:54.570
3 -	2:14.456	**(3)**	0.869	79.49	12:01:09.026
4 -	2:13.605	**(2)**	0.018	79.99	12:03:22.631
5 -	***2:13.587***	**(1)**		***80.00***	***12:05:36.218***

P23 41 WILLIAMS / WALMSLEY

LAP	LAP TIME		DIFF	MPH	TIME OF DAY
1 -	2:25.862		5.627	73.27	11:56:34.290
2 -	***2:20.235***	**(1)**		***76.21***	***11:58:54.525***
3 -	2:21.285	**(2)**	1.050	75.64	12:01:15.810
4 -	2:22.170	**(3)**	1.935	75.17	12:03:37.980

Weather / Track : Cloudy / Dry

Snetterton 300
Circuit Length = 2.9689 miles
Start: 11:54 Flag 12:08 End: 12:11

RKB-F1 MOTORSPORT

BMCRC - MRO Championships 2014 - Rnd 8 @ Snetterton 300

RKB/BMCRC F1 & F2 Sidecars

RACE 15 - GRID

ROW 13				25	72	FOUNDS / TAYLOR	
ROW 12	24	3	HIRST / SCHOFIELD	23	41	WILLIAMS / WALMSLEY	
ROW 11	22	28	EASTELL / LACEY	21	20	ROBERTS / TAYLOR	
ROW 10	20	4	WILBY / HIRST	19	10	WEBB / PIDWELL	
ROW 9	18	7	WARD / JEFFREYS	17	45	PETTMAN / SNASHALL	
ROW 8	16	121	LAWRENCE / HART	15	59	COLE / BRADLEY	
ROW 7	14	964	ANDERSON / TILLEY	13	33	LUMLEY / WHITNALL	
ROW 6	12	95	REMNANT / HYDE	11	18	BLACKWOOD / BLACKWOOD	
ROW 5	10	88	LONGMORE / LONGMORE	9	8	ILARIA / SAUNDERS	
ROW 4	8	14	CHRISTIE / CHRISTIE	7	36	PARNELL / KILKENNY	
ROW 3	6	9	MOTT / JONES	5	1	LOCKEY / SAYERS	
ROW 2	4	111	CABLE / PAWSEY	3	46	BLEACKLEY / HUGHES	
ROW 1	2	58	KIRK / McARDLE	1	25	MacLAURIN / HOPE	

Pole

Snetterton 300
Circuit Length = 2.9689 miles

These results are provisional until the conclusion of any judicial and technical matters.

Clerk Of Course :		Timekeeper :

Results can be found at www.tsl-timing.com

Printed - 12:13 Sunday, 07 September 2014

TSL SPORTS TIMING TIMING SOLUTIONS LTD

MRO

BMCRC - MRO Championships 2014 - Rnd 8 @ Snetterton 300

RKB/BMCRC F1 & F2 Sidecars

RACE 15 - CLASSIFICATION

POS	NO	CL	PIC	NAME	ENTRY	LAPS	TIME	GAP	DIFF	MPH	BEST	ON
1	**25**	F1	1	MacLAURIN / HOPE	Yamaha LCR - Fileder Filter Systems	**7**	14:39.279			85.08	**2:03.491**	3
2	**58**	F1	2	KIRK / McARDLE	Suzuki LCR -	**7**	14:40.168	**0.889**	0.889	85.00	**2:04.384**	4
3	**72**	F1	3	FOUNDS / TAYLOR	Suzuki LCR - Rowtec	**7**	14:43.666	**4.387**	3.498	84.66	**2:02.613**	6
4	**3**	F1	4	HIRST / SCHOFIELD	Yamaha LCR -	**7**	15:01.849	**22.570**	18.183	82.95	**2:05.701**	5
5	**46**	F1	5	BLEACKLEY / HUGHES	Kawasaki LCR - Centurion Packaging	**7**	15:04.798	**25.519**	2.949	82.68	**2:06.996**	5
6	**1**	F2	1	LOCKEY / SAYERS	Honda Ireson - Real Racing	**7**	15:09.718	**30.439**	4.920	82.24	**2:08.361**	4
7	**36**	F2	2	PARNELL / KILKENNY	Suzuki Shelbourne - SLP Hire	**7**	15:32.493	**53.214**	22.775	80.23	**2:11.236**	2
8	**14**	F2	3	CHRISTIE / CHRISTIE	Honda CES - Ryedale Pools	**7**	15:33.548	**54.269**	1.055	80.14	**2:11.608**	2
9	**9**	F2	4	MOTT / JONES	Suzuki Baker -	**7**	15:34.864	**55.585**	1.316	80.02	**2:11.748**	3
10	**8**	F2	5	ILARIA / SAUNDERS	Suzuki Windle - Goodwin Tanks	**7**	15:51.648	**1:12.369**	16.784	78.61	**2:10.962**	5
11	**88**	F2	6	LONGMORE / LONGMORE	Honda DMR -	**7**	15:52.867	**1:13.588**	1.219	78.51	**2:14.154**	2
12	**95**	F2	7	REMNANT / HYDE	Kawasaki Lumley -	**7**	16:20.863	**1:41.584**	27.996	76.27	**2:18.298**	6
13	**33**	F2	8	LUMLEY / WHITNALL	Kawasaki Lumley - Lumley Engineering	**7**	16:33.424	**1:54.145**	12.561	75.31	**2:20.055**	2
14	**964**	F2	9	ANDERSON / TILLEY	Honda -	**7**	16:43.558	**2:04.279**	10.134	74.55	**2:20.781**	6
15	**4**	F2	10	WILBY / HIRST	Honda Shelbourne -	**7**	17:01.892	**2:22.613**	18.334	73.21	**2:24.183**	3
16	**10**	F1	6	WEBB / PIDWELL	Suzuki LCR -	**6**	14:42.031	**1 Lap**	1 Lap	72.70	**2:23.284**	6
17	**45**	F2	11	PETTMAN / SNASHALL	Yamaha Windle -	**6**	14:47.676	**1 Lap**	5.645	72.24	**2:25.363**	3
18	**59**	F2	12	COLE / BRADLEY	Honda MR Equipe - Autocraft Ltd	**6**	15:02.356	**1 Lap**	14.680	71.06	**2:25.228**	3
19	**20**	F2	13	ROBERTS / TAYLOR	Yamaha Ireson -	**6**	15:04.049	**1 Lap**	1.693	70.93	**2:24.827**	6
20	**118**	F2	14	BICKNELL / HAYNES	MR Equipe -	**6**	15:06.404	**1 Lap**	2.355	70.75	**2:28.861**	2
					NOT CLASSIFIED							
DNF	**7**	F2		WARD / JEFFREYS	Honda - Toons Carpets & Furnishings	**6**	14:11.941	**1 Lap**		75.27	**2:19.698**	5
DNF	**18**	F2		BLACKWOOD / BLACKWOOD	Suzuki Shelbourne -	**4**	9:17.010	**3 Laps**	2 Laps	76.75	**2:16.237**	3
DNF	**111**	F1		CABLE / PAWSEY	Yamaha LCR - Medway Office Interiors	**3**	6:34.388	**4 Laps**	1 Lap	81.30	**2:08.482**	2
DNF	**121**	F1		LAWRENCE / HART	Yamaha LCR -	**0**						
					FASTEST LAP							
	72	F1		FOUNDS / TAYLOR	Suzuki LCR - Rowtec	**6**	2:02.613		87.16 mph		140.28 kph	
	1	F2		LOCKEY / SAYERS	Honda Ireson - Real Racing	**4**	2:08.361		83.26 mph		134.00 kph	

Weather / Track : Cloudy / Dry

These results are provisional until the conclusion of any judicial and technical matters.

Snetterton 300
Circuit Length = 2.9689 miles
Start: 16:01 Flag 16:16 End: 16:18

Clerk Of Course :		Timekeeper :

Results can be found at www.tsl-timing.com

Printed - 16:19 Sunday, 07 September 2014

BMCRC - MRO Championships 2014 - Rnd 8 @ Snetterton 300

RKB/BMCRC F1 & F2 Sidecars

RACE 15 - LAP CHART

LAP 1 @ 16:04:02.742

NO	BEHIND	LAP TIME
58		2:11.615
25	1.506	2:13.121
46	2.879	2:14.494
111	4.381	2:15.996
1	5.811	2:17.426
14	7.157	2:18.772
72	7.225	2:18.840
8	7.703	2:19.318
9	8.754	2:20.369
3	8.983	2:20.598
36	10.935	2:22.550
88	11.199	2:22.814
95	13.519	2:25.134
18	15.067	2:26.682
964	17.010	2:28.625
33	17.035	2:28.650
7	17.905	2:29.520
4	20.530	2:32.145
59	22.038	2:33.653
10	22.157	2:33.772
45	23.420	2:35.035
20	25.045	2:36.660
118	26.013	2:37.628
36	24.173	2:11.445
88	31.915	2:16.005
18	38.624	2:16.237
8	43.350	2:14.050
95	44.723	2:22.261
33	48.716	2:21.069
7	49.910	2:19.999
964	54.563	2:23.043
4	1:00.383	2:24.183
10	1:03.880	2:25.460
59	1:06.379	2:25.228
45	1:06.643	2:25.363
20	1:14.275	2:29.482
118	1:15.168	2:29.737

LAP 2 @ 16:06:07.404

NO	BEHIND	LAP TIME
58		2:04.662
25	1.290	2:04.446
46	6.682	2:08.465
111	8.201	2:08.482
72	8.334	2:05.771
1	10.024	2:08.875
3	12.281	2:07.960
14	14.103	2:11.608
9	16.724	2:12.632
36	17.509	2:11.236
88	20.691	2:14.154
18	27.168	2:16.763
95	27.243	2:18.386
33	32.428	2:20.055
8	34.081	2:31.040
7	34.692	2:21.449
964	36.301	2:23.953
4	40.981	2:25.113
10	43.201	2:25.706
59	45.932	2:28.556
45	46.061	2:27.303
20	49.574	2:29.191
118	50.212	2:28.861

LAP 3 @ 16:08:12.185

NO	BEHIND	LAP TIME
25		2:03.491
58	0.867	2:05.648
72	8.168	2:04.615
46	10.006	2:08.105
111	13.330	2:09.910
3	13.559	2:06.059
1	14.887	2:09.644
14	21.548	2:12.226
9	23.691	2:11.748

LAP 4 @ 16:10:16.117

NO	BEHIND	LAP TIME
25		2:03.932
58	1.319	2:04.384
72	8.341	2:04.105
46	14.203	2:08.129
3	15.757	2:06.130
1	19.316	2:08.361
14	31.403	2:13.787
36	31.911	2:11.670
9	32.851	2:13.092
88	43.110	2:15.127
8	51.822	2:12.404
18	52.020	2:17.328
95	59.189	2:18.398
33	1:05.824	2:21.040
7	1:06.285	2:20.307
964	1:12.893	2:22.262
4	1:21.162	2:24.711
10	1:27.643	2:27.695
45	1:29.456	2:26.745
59	1:34.670	2:32.223
118	1:40.796	2:29.560
20	1:44.979	2:34.636

LAP 5 @ 16:12:20.130

NO	BEHIND	LAP TIME
25		2:04.013
58	2.141	2:04.835
72	7.844	2:03.516
46	17.186	2:06.996
3	17.445	2:05.701
1	23.734	2:08.431
36	39.425	2:11.527
14	40.022	2:12.632
9	41.320	2:12.482
88	54.003	2:14.906
8	58.771	2:10.962
95	1:14.664	2:19.488
7	1:21.970	2:19.698
33	1:22.877	2:21.066
964	1:32.051	2:23.171
4	1:42.423	2:25.274
10	1:49.744	2:26.114
45	1:50.987	2:25.544

LAP 6 @ 16:14:25.711

NO	BEHIND	LAP TIME
25		2:05.581
58	0.977	2:04.417
59	1 Lap	2:36.085
118	1 Lap	2:31.018
20	1 Lap	2:29.253
72	4.876	2:02.613
3	18.638	2:06.774
46	19.976	2:08.371
1	26.729	2:08.576
36	46.003	2:12.159
14	46.578	2:12.137
9	47.825	2:12.086
88	1:03.680	2:15.258
8	1:05.354	2:12.164
95	1:27.381	2:18.298
7	1:37.357	2:20.968
33	1:37.681	2:20.385
964	1:47.251	2:20.781
4	2:01.500	2:24.658

LAP 7 @ 16:16:30.406

NO	BEHIND	LAP TIME
25		2:04.695
58	0.889	2:04.607
10	1 Lap	2:23.284
72	4.387	2:04.206
45	1 Lap	2:27.686
3	22.570	2:08.627
59	1 Lap	2:26.611
20	1 Lap	2:24.827
46	25.519	2:10.238
118	1 Lap	2:29.600
1	30.439	2:08.405
36	53.214	2:11.906
14	54.269	2:12.386
9	55.585	2:12.455
8	1:12.369	2:11.710
88	1:13.588	2:14.603
95	1:41.584	2:18.898
33	1:54.145	2:21.159
964	2:04.279	2:21.723
4	2:22.613	2:25.808

Weather / Track : Cloudy / Dry

Snetterton 300
Circuit Length = 2.9689 miles
Start: 16:01 Flag 16:16 End: 16:18

Results can be found at www.tsl-timing.com

Printed - 16:20 Sunday, 07 September 2014

BMCRC - MRO Championships 2014 - Rnd 8 @ Snetterton 300

RKB/BMCRC F1 & F2 Sidecars

RACE 15 - LAP ANALYSIS

DIFF = Difference To Personal Best Lap

P1 25 MacLAURIN / HOPE

LAP	LAP TIME		DIFF	MPH	TIME OF DAY
1 -	2:13.121		9.630	80.28	16:04:04.248
2 -	2:04.446		0.955	85.88	16:06:08.694
3 -	***2:03.491***	***(1)***		***86.54***	***16:08:12.185***
4 -	2:03.932	**(2)**	0.441	86.24	16:10:16.117
5 -	2:04.013	**(3)**	0.522	86.18	16:12:20.130
6 -	2:05.581		2.090	85.10	16:14:25.711
7 -	2:04.695		1.204	85.71	16:16:30.406

P2 58 KIRK / McARDLE

LAP	LAP TIME		DIFF	MPH	TIME OF DAY
1 -	2:11.615		7.231	81.20	16:04:02.742
2 -	2:04.662		0.278	85.73	16:06:07.404
3 -	2:05.648		1.264	85.06	16:08:13.052
4 -	***2:04.384***	***(1)***		***85.92***	***16:10:17.436***
5 -	2:04.835		0.451	85.61	16:12:22.271
6 -	2:04.417	**(2)**	0.033	85.90	16:14:26.688
7 -	2:04.607	**(3)**	0.223	85.77	16:16:31.295

P3 72 FOUNDS / TAYLOR

LAP	LAP TIME		DIFF	MPH	TIME OF DAY
1 -	2:18.840		16.227	76.98	16:04:09.967
2 -	2:05.771		3.158	84.98	16:06:15.738
3 -	2:04.615		2.002	85.76	16:08:20.353
4 -	2:04.105	**(3)**	1.492	86.12	16:10:24.458
5 -	2:03.516	**(2)**	0.903	86.53	16:12:27.974
6 -	***2:02.613***	***(1)***		***87.16***	***16:14:30.587***
7 -	2:04.206		1.593	86.05	16:16:34.793

P4 3 HIRST / SCHOFIELD

LAP	LAP TIME		DIFF	MPH	TIME OF DAY
1 -	2:20.598		14.897	76.01	16:04:11.725
2 -	2:07.960		2.259	83.52	16:06:19.685
3 -	2:06.059	**(2)**	0.358	84.78	16:08:25.744
4 -	2:06.130	**(3)**	0.429	84.73	16:10:31.874
5 -	***2:05.701***	***(1)***		***85.02***	***16:12:37.575***
6 -	2:06.774		1.073	84.30	16:14:44.349
7 -	2:08.627		2.926	83.09	16:16:52.976

P5 46 BLEACKLEY / HUGHES

LAP	LAP TIME		DIFF	MPH	TIME OF DAY
1 -	2:14.494		7.498	79.46	16:04:05.621
2 -	2:08.465		1.469	83.19	16:06:14.086
3 -	2:08.105	**(2)**	1.109	83.43	16:08:22.191
4 -	2:08.129	**(3)**	1.133	83.41	16:10:30.320
5 -	***2:06.996***	***(1)***		***84.16***	***16:12:37.316***
6 -	2:08.371		1.375	83.25	16:14:45.687
7 -	2:10.238		3.242	82.06	16:16:55.925

P6 1 LOCKEY / SAYERS

LAP	LAP TIME		DIFF	MPH	TIME OF DAY
1 -	2:17.426		9.065	77.77	16:04:08.553
2 -	2:08.875		0.514	82.93	16:06:17.428
3 -	2:09.644		1.283	82.44	16:08:27.072
4 -	***2:08.361***	***(1)***		***83.26***	***16:10:35.433***
5 -	2:08.431	**(3)**	0.070	83.22	16:12:43.864
6 -	2:08.576		0.215	83.12	16:14:52.440
7 -	2:08.405	**(2)**	0.044	83.23	16:17:00.845

DIFF = Difference To Personal Best Lap

P7 36 PARNELL / KILKENNY

LAP	LAP TIME		DIFF	MPH	TIME OF DAY
1 -	2:22.550		11.314	74.97	16:04:13.677
2 -	***2:11.236***	***(1)***		***81.44***	***16:06:24.913***
3 -	2:11.445	**(2)**	0.209	81.31	16:08:36.358
4 -	2:11.670		0.434	81.17	16:10:48.028
5 -	2:11.527	**(3)**	0.291	81.26	16:12:59.555
6 -	2:12.159		0.923	80.87	16:15:11.714
7 -	2:11.906		0.670	81.02	16:17:23.620

P8 14 CHRISTIE / CHRISTIE

LAP	LAP TIME		DIFF	MPH	TIME OF DAY
1 -	2:18.772		7.164	77.01	16:04:09.899
2 -	***2:11.608***	***(1)***		***81.21***	***16:06:21.507***
3 -	2:12.226	**(3)**	0.618	80.83	16:08:33.733
4 -	2:13.787		2.179	79.88	16:10:47.520
5 -	2:12.632		1.024	80.58	16:13:00.152
6 -	2:12.137	**(2)**	0.529	80.88	16:15:12.289
7 -	2:12.386		0.778	80.73	16:17:24.675

P9 9 MOTT / JONES

LAP	LAP TIME		DIFF	MPH	TIME OF DAY
1 -	2:20.369		8.621	76.14	16:04:11.496
2 -	2:12.632		0.884	80.58	16:06:24.128
3 -	***2:11.748***	***(1)***		***81.12***	***16:08:35.876***
4 -	2:13.092		1.344	80.30	16:10:48.968
5 -	2:12.482		0.734	80.67	16:13:01.450
6 -	2:12.086	**(2)**	0.338	80.91	16:15:13.536
7 -	2:12.455	**(3)**	0.707	80.69	16:17:25.991

P10 8 ILARIA / SAUNDERS

LAP	LAP TIME		DIFF	MPH	TIME OF DAY
1 -	2:19.318		8.356	76.71	16:04:10.445
2 -	2:31.040		20.078	70.76	16:06:41.485
3 -	2:14.050		3.088	79.73	16:08:55.535
4 -	2:12.404		1.442	80.72	16:11:07.939
5 -	***2:10.962***	***(1)***		***81.61***	***16:13:18.901***
6 -	2:12.164	**(3)**	1.202	80.86	16:15:31.065
7 -	2:11.710	**(2)**	0.748	81.14	16:17:42.775

P11 88 LONGMORE / LONGMORE

LAP	LAP TIME		DIFF	MPH	TIME OF DAY
1 -	2:22.814		8.660	74.83	16:04:13.941
2 -	***2:14.154***	***(1)***		***79.67***	***16:06:28.095***
3 -	2:16.005		1.851	78.58	16:08:44.100
4 -	2:15.127		0.973	79.09	16:10:59.227
5 -	2:14.906	**(3)**	0.752	79.22	16:13:14.133
6 -	2:15.258		1.104	79.01	16:15:29.391
7 -	2:14.603	**(2)**	0.449	79.40	16:17:43.994

P12 95 REMNANT / HYDE

LAP	LAP TIME		DIFF	MPH	TIME OF DAY
1 -	2:25.134		6.836	73.64	16:04:16.261
2 -	2:18.386	**(2)**	0.088	77.23	16:06:34.647
3 -	2:22.261		3.963	75.13	16:08:56.908
4 -	2:18.398	**(3)**	0.100	77.22	16:11:15.306
5 -	2:19.488		1.190	76.62	16:13:34.794
6 -	***2:18.298***	***(1)***		***77.28***	***16:15:53.092***

Weather / Track : Cloudy / Dry

Snetterton 300
Circuit Length = 2.9689 miles
Start: 16:01 Flag 16:16 End: 16:18

BMCRC - MRO Championships 2014 - Rnd 8 @ Snetterton 300

RKB/BMCRC F1 & F2 Sidecars

RACE 15 - LAP ANALYSIS

DIFF = Difference To Personal Best Lap

7 -	2:18.898	0.600	76.94	16:18:11.990

P13 33 LUMLEY / WHITNALL

LAP	LAP TIME	DIFF	MPH	TIME OF DAY
1 -	2:28.650	8.595	71.90	16:04:19.777
2 -	***2:20.055*** ***(1)***		***76.31***	***16:06:39.832***
3 -	2:21.069	1.014	75.76	16:09:00.901
4 -	2:21.040 **(3)**	0.985	75.78	16:11:21.941
5 -	2:21.066	1.011	75.76	16:13:43.007
6 -	2:20.385 **(2)**	0.330	76.13	16:16:03.392
7 -	2:21.159	1.104	75.71	16:18:24.551

P14 964 ANDERSON / TILLEY

LAP	LAP TIME	DIFF	MPH	TIME OF DAY
1 -	2:28.625	7.844	71.91	16:04:19.752
2 -	2:23.953	3.172	74.24	16:06:43.705
3 -	2:23.043	2.262	74.71	16:09:06.748
4 -	2:22.262 **(3)**	1.481	75.12	16:11:29.010
5 -	2:23.171	2.390	74.65	16:13:52.181
6 -	***2:20.781*** ***(1)***		***75.91***	***16:16:12.962***
7 -	2:21.723 **(2)**	0.942	75.41	16:18:34.685

P15 4 WILBY / HIRST

LAP	LAP TIME	DIFF	MPH	TIME OF DAY
1 -	2:32.145	7.962	70.24	16:04:23.272
2 -	2:25.113	0.930	73.65	16:06:48.385
3 -	***2:24.183*** ***(1)***		***74.12***	***16:09:12.568***
4 -	2:24.711 **(3)**	0.528	73.85	16:11:37.279
5 -	2:25.274	1.091	73.57	16:14:02.553
6 -	2:24.658 **(2)**	0.475	73.88	16:16:27.211
7 -	2:25.808	1.625	73.30	16:18:53.019

P16 10 WEBB / PIDWELL

LAP	LAP TIME	DIFF	MPH	TIME OF DAY
1 -	2:33.772	10.488	69.50	16:04:24.899
2 -	2:25.706 **(3)**	2.422	73.35	16:06:50.605
3 -	2:25.460 **(2)**	2.176	73.47	16:09:16.065
4 -	2:27.695	4.411	72.36	16:11:43.760
5 -	2:26.114	2.830	73.14	16:14:09.874
6 -	***2:23.284*** ***(1)***		***74.59***	***16:16:33.158***

P17 45 PETTMAN / SNASHALL

LAP	LAP TIME	DIFF	MPH	TIME OF DAY
1 -	2:35.035	9.672	68.93	16:04:26.162
2 -	2:27.303	1.940	72.55	16:06:53.465
3 -	***2:25.363*** ***(1)***		***73.52***	***16:09:18.828***
4 -	2:26.745 **(3)**	1.382	72.83	16:11:45.573
5 -	2:25.544 **(2)**	0.181	73.43	16:14:11.117
6 -	2:27.686	2.323	72.37	16:16:38.803

P18 59 COLE / BRADLEY

LAP	LAP TIME	DIFF	MPH	TIME OF DAY
1 -	2:33.653	8.425	69.55	16:04:24.780
2 -	2:28.556 **(3)**	3.328	71.94	16:06:53.336
3 -	***2:25.228*** ***(1)***		***73.59***	***16:09:18.564***
4 -	2:32.223	6.995	70.21	16:11:50.787
5 -	2:36.085	10.857	68.47	16:14:26.872
6 -	2:26.611 **(2)**	1.383	72.90	16:16:53.483

DIFF = Difference To Personal Best Lap

P19 20 ROBERTS / TAYLOR

LAP	LAP TIME	DIFF	MPH	TIME OF DAY
1 -	2:36.660	11.833	68.22	16:04:27.787
2 -	2:29.191 **(2)**	4.364	71.64	16:06:56.978
3 -	2:29.482	4.655	71.50	16:09:26.460
4 -	2:34.636	9.809	69.11	16:12:01.096
5 -	2:29.253 **(3)**	4.426	71.61	16:14:30.349
6 -	***2:24.827*** ***(1)***		***73.79***	***16:16:55.176***

P20 118 BICKNELL / HAYNES

LAP	LAP TIME	DIFF	MPH	TIME OF DAY
1 -	2:37.628	8.767	67.80	16:04:28.755
2 -	***2:28.861*** ***(1)***		***71.79***	***16:06:57.616***
3 -	2:29.737	0.876	71.37	16:09:27.353
4 -	2:29.560 **(2)**	0.699	71.46	16:11:56.913
5 -	2:31.018	2.157	70.77	16:14:27.931
6 -	2:29.600 **(3)**	0.739	71.44	16:16:57.531

P21 7 WARD / JEFFREYS

LAP	LAP TIME	DIFF	MPH	TIME OF DAY
1 -	2:29.520	9.822	71.48	16:04:20.647
2 -	2:21.449	1.751	75.56	16:06:42.096
3 -	2:19.999 **(2)**	0.301	76.34	16:09:02.095
4 -	2:20.307 **(3)**	0.609	76.17	16:11:22.402
5 -	***2:19.698*** ***(1)***		***76.50***	***16:13:42.100***
6 -	2:20.968	1.270	75.81	16:16:03.068

P22 18 BLACKWOOD / BLACKWOOD

LAP	LAP TIME	DIFF	MPH	TIME OF DAY
1 -	2:26.682	10.445	72.86	16:04:17.809
2 -	2:16.763 **(2)**	0.526	78.15	16:06:34.572
3 -	***2:16.237*** ***(1)***		***78.45***	***16:08:50.809***
4 -	2:17.328 **(3)**	1.091	77.82	16:11:08.137

P23 111 CABLE / PAWSEY

LAP	LAP TIME	DIFF	MPH	TIME OF DAY
1 -	2:15.996 **(3)**	7.514	78.59	16:04:07.123
2 -	***2:08.482*** ***(1)***		***83.18***	***16:06:15.605***
3 -	2:09.910 **(2)**	1.428	82.27	16:08:25.515

Weather / Track : Cloudy / Dry

Snetterton 300
Circuit Length = 2.9689 miles
Start: 16:01 Flag 16:16 End: 16:18

BMCRC Thunderbike UK & Thunderbike Extreme

Snetterton 300

6th & 7th September 2014

Results Provided by Timing Solutions Ltd
www.tsl-timing.com

BMCRC - MRO Championships 2014 - Rnd 8 @ Snetterton 300

BMCRC ThunderbikeUK & Thunderbike Extreme

QUALIFYING - CLASSIFICATION

POS	NO	CL	PIC	NAME	R	ENTRY	TIME	ON	LAPS	GAP	DIFF	MPH
1	76	E	1	Jason BYARD		Suzuki - May Constuction	2:00.852	3	3			88.43
2	158	E	2	Seb KELLY		Suzuki - Go Racing	2:01.487	3	6	0.635	0.635	87.97
3	38	E	3	Daniel LAWLOR		Suzuki - May Constuction	2:02.086	5	7	1.234	0.599	87.54
4	97	E	4	Ben GALLAWAY		Yamaha - Cornerstone Garage	2:03.084	4	4	2.232	0.998	86.83
5	140	E	5	Dave SHELVEY		Suzuki - Seton Tuning	2:03.366	6	6	2.514	0.282	86.63
6	44	E	6	Denzil DAVIES		Yamaha -	2:04.196	4	6	3.344	0.830	86.05
7	1		1	Adam NELSON		Ducati - Desmowerx	2:07.247	3	6	6.395	3.051	83.99
8	3		2	Steve PALMER		Kawasaki -	2:07.271	4	5	6.419	0.024	83.97
9	4	E	7	David ABRAHAM		Aprilia - Cambridge M/C	2:07.456	5	6	6.604	0.185	83.85
10	173	E	8	Sarah JORDAN		Ducati - Steve Jordan M/C	2:07.943	5	5	7.091	0.487	83.53
11	35		3	Tyler WALSH		Suzuki - GBR Powerlines	2:08.161	5	6	7.309	0.218	83.39
12	74	E	9	Joe MORPHETT	R	Yamaha -	2:08.184	6	6	7.332	0.023	83.38
13	115		4	Harry TRUELOVE		Suzuki -	2:08.777	3	3	7.925	0.593	82.99
14	43		5	Colin WALKEY		Kawasaki - ELP Racing	2:09.538	2	2	8.686	0.761	82.50
15	39	E	10	Rob WILLIAMS		Suzuki -	2:09.680	3	4	8.828	0.142	82.41
16	65	E	11	Ian SOILLEUX		Suzuki -	2:09.864	5	6	9.012	0.184	82.30
17	116		6	Tom SCHOFIELD		Kawasaki - L&S Interiors	2:10.797	4	6	9.945	0.933	81.71
18	98	E	12	Thomas KIY	R	Kawasaki -	2:11.227	4	6	10.375	0.430	81.44
19	31		7	Marcus NEWALL		Suzuki -	2:11.366	4	6	10.514	0.139	81.36
20	22		8	Dave HARVIEK		Ducati - SW Roofing	2:11.551	5	5	10.699	0.185	81.24
21	254	E	13	Rick WINDAS		Ducati - Army Medical Services	2:11.670	6	6	10.818	0.119	81.17
22	81		9	Malvern MAY		Ducati -	2:11.720	4	5	10.868	0.050	81.14
23	45	E	14	Paul BRYANT		Honda -	2:11.884	5	6	11.032	0.164	81.04
24	85	E	15	James ROBINSON		Ducati - Claire Palastanga Ceramics	2:11.893	4	6	11.041	0.009	81.03
25	137		10	Stephen WILSON		Suzuki -	2:12.341	5	6	11.489	0.448	80.76
26	5	E	16	Nick BISHOP		Suzuki -	2:13.801	3	5	12.949	1.460	79.88
27	55	E	17	Michael COPLEY	R	Yamaha -	2:14.095	3	4	13.243	0.294	79.70
28	56		11	Jason SOILLEUX		Suzuki -	2:14.744	3	6	13.892	0.649	79.32
29	49	E	18	Rob BEAN		Suzuki -	2:15.597	6	6	14.745	0.853	78.82
30	64	E	19	Mitchell BROOKES	R	Ducati -	2:15.610	4	6	14.758	0.013	78.81
31	169		12	Verity MILES		Suzuki - Bike Shop-Long Eaton	2:15.634	5	6	14.782	0.024	78.80
32	32		13	Thomas WILLIAMS		Honda -	2:15.665	3	6	14.813	0.031	78.78
33	20		14	Jose TOUCEDA		Suzuki - Cell2.com	2:15.950	4	6	15.098	0.285	78.61
34	170		15	Peter THORNTON		Yamaha - Cadmatic	2:17.248	2	2	16.396	1.298	77.87
35	40		16	Simon SNOWDEN		Ducati - Wheels Motorcycles	2:17.639	4	5	16.787	0.391	77.65
36	11		17	George LAWSON		Suzuki -	2:18.236	4	5	17.384	0.597	77.31
37	25		18	Grant WALDER		Suzuki -	2:21.875	5	5	21.023	3.639	75.33
38	185		19	Andrew KITE	R	Ducati - Finology Ltd	2:22.194	4	5	21.342	0.319	75.16
39	59		20	Danielle COOPER		Kawasaki -	2:25.601	2	5	24.749	3.407	73.40
40	78		21	Peter DAVIS	R	Ducati -	2:30.246	5	5	29.394	4.645	71.13

Weather / Track : Cloudy / Dry

These results are provisional until the conclusion of any judicial and technical matters.

Snetterton 300
Circuit Length = 2.9689 miles
Start: 10:58 Flag 11:11 End: 11:13

Clerk Of Course :		Timekeeper :

Results can be found at www.tsl-timing.com

Printed - 11:13 Saturday, 06 September 2014

BMCRC - MRO Championships 2014 - Rnd 8 @ Snetterton 300

BMCRC ThunderbikeUK & Thunderbike Extreme

QUALIFYING - LAP ANALYSIS

DIFF = Difference To Personal Best Lap

P1 76 Jason BYARD

LAP	LAP TIME		DIFF	MPH	TIME OF DAY
1 -	2:06.279	(3)	5.427	84.63	11:00:31.840
2 -	2:02.760	(2)	1.908	87.06	11:02:34.600
3 -	***2:00.852***	**(1)**		***88.43***	***11:04:35.452***

P2 158 Seb KELLY

LAP	LAP TIME		DIFF	MPH	TIME OF DAY
1 -	2:11.392		9.905	81.34	11:00:38.177
2 -	2:03.924	(3)	2.437	86.24	11:02:42.101
3 -	***2:01.487***	**(1)**		***87.97***	***11:04:43.588***
4 -	2:01.568	(2)	0.081	87.91	11:06:45.156
5 -	2:09.059		7.572	82.81	11:08:54.215
6 -	2:06.677		5.190	84.37	11:11:00.892

P3 38 Daniel LAWLOR

LAP	LAP TIME		DIFF	MPH	TIME OF DAY
1 -	2:05.971		3.885	84.84	11:00:31.546
2 -	2:03.263		1.177	86.70	11:02:34.809
3 -	2:02.594	(2)	0.508	87.18	11:04:37.403
4 -	2:02.949		0.863	86.93	11:06:40.352
5 -	***2:02.086***	**(1)**		***87.54***	***11:08:42.438***
6 -	2:02.810	(3)	0.724	87.02	11:10:45.248
7 -	2:05.168		3.082	85.38	11:12:50.416

P4 97 Ben GALLAWAY

LAP	LAP TIME		DIFF	MPH	TIME OF DAY
1 -	2:10.991		7.907	81.59	11:00:38.373
2 -	2:04.045	(2)	0.961	86.16	11:02:42.418
3 -	2:05.406	(3)	2.322	85.22	11:04:47.824
4 -	***2:03.084***	**(1)**		***86.83***	***11:06:50.908***

P5 140 Dave SHELVEY

LAP	LAP TIME		DIFF	MPH	TIME OF DAY
1 -	2:10.410		7.044	81.95	11:01:03.050
2 -	2:06.504		3.138	84.48	11:03:09.554
3 -	2:04.991	(3)	1.625	85.51	11:05:14.545
4 -	2:04.368	(2)	1.002	85.93	11:07:18.913
5 -	2:05.383		2.017	85.24	11:09:24.296
6 -	***2:03.366***	**(1)**		***86.63***	***11:11:27.662***

P6 44 Denzil DAVIES

LAP	LAP TIME		DIFF	MPH	TIME OF DAY
1 -	2:16.986		12.790	78.02	11:00:45.134
2 -	2:08.277		4.081	83.32	11:02:53.411
3 -	2:06.702	(3)	2.506	84.35	11:05:00.113
4 -	***2:04.196***	**(1)**		***86.05***	***11:07:04.309***
5 -	2:05.267	(2)	1.071	85.32	11:09:09.576
6 -	2:08.412		4.216	83.23	11:11:17.988

P7 1 Adam NELSON

LAP	LAP TIME		DIFF	MPH	TIME OF DAY
1 -	2:13.886		6.639	79.82	11:00:40.420
2 -	2:08.323		1.076	83.29	11:02:48.743
3 -	***2:07.247***	**(1)**		***83.99***	***11:04:55.990***
4 -	2:07.248	(2)	0.001	83.99	11:07:03.238
5 -	2:07.896	(3)	0.649	83.56	11:09:11.134
6 -	2:07.922		0.675	83.55	11:11:19.056

DIFF = Difference To Personal Best Lap

P8 3 Steve PALMER

LAP	LAP TIME		DIFF	MPH	TIME OF DAY
1 -	2:16.496		9.225	78.30	11:00:49.720
2 -	2:10.518	(3)	3.247	81.88	11:03:00.238
3 -	2:07.888	(2)	0.617	83.57	11:05:08.126
4 -	***2:07.271***	**(1)**		***83.97***	***11:07:15.397***
5 -	2:10.677		3.406	81.79	11:09:26.074

P9 4 David ABRAHAM

LAP	LAP TIME		DIFF	MPH	TIME OF DAY
1 -	2:16.872		9.416	78.08	11:00:45.334
2 -	2:08.879		1.423	82.93	11:02:54.213
3 -	2:08.578		1.122	83.12	11:05:02.791
4 -	2:07.639	(2)	0.183	83.73	11:07:10.430
5 -	***2:07.456***	**(1)**		***83.85***	***11:09:17.886***
6 -	2:08.558	(3)	1.102	83.13	11:11:26.444

P10 173 Sarah JORDAN

LAP	LAP TIME		DIFF	MPH	TIME OF DAY
1 -	2:16.341		8.398	78.39	11:00:43.144
2 -	2:09.466		1.523	82.55	11:02:52.610
3 -	2:08.334	(3)	0.391	83.28	11:05:00.944
4 -	2:08.112	(2)	0.169	83.42	11:07:09.056
5 -	***2:07.943***	**(1)**		***83.53***	***11:09:16.999***

P11 35 Tyler WALSH

LAP	LAP TIME		DIFF	MPH	TIME OF DAY
1 -	2:23.668		15.507	74.39	11:00:52.383
2 -	2:24.791		16.630	73.81	11:03:17.174
3 -	2:11.150	(3)	2.989	81.49	11:05:28.324
4 -	2:10.467	(2)	2.306	81.92	11:07:38.791
5 -	***2:08.161***	**(1)**		***83.39***	***11:09:46.952***
6 -	2:11.946		3.785	81.00	11:11:58.898

P12 74 Joe MORPHETT

LAP	LAP TIME		DIFF	MPH	TIME OF DAY
1 -	2:36.707		28.523	68.20	11:01:40.072
2 -	2:12.945		4.761	80.39	11:03:53.017
3 -	2:09.395		1.211	82.60	11:06:02.412
4 -	2:08.466	(2)	0.282	83.19	11:08:10.878
5 -	2:08.511	(3)	0.327	83.16	11:10:19.389
6 -	***2:08.184***	**(1)**		***83.38***	***11:12:27.573***

P13 115 Harry TRUELOVE

LAP	LAP TIME		DIFF	MPH	TIME OF DAY
1 -	2:14.355	(3)	5.578	79.55	11:00:44.268
2 -	2:09.641	(2)	0.864	82.44	11:02:53.909
3 -	***2:08.777***	**(1)**		***82.99***	***11:05:02.686***

P14 43 Colin WALKEY

LAP	LAP TIME		DIFF	MPH	TIME OF DAY
1 -	2:16.962	(2)	7.424	78.03	11:00:46.334
2 -	***2:09.538***	**(1)**		***82.50***	***11:02:55.872***

Weather / Track : Cloudy / Dry

Snetterton 300
Circuit Length = 2.9689 miles
Start: 10:58 Flag 11:11 End: 11:13

BMCRC - MRO Championships 2014 - Rnd 8 @ Snetterton 300

BMCRC ThunderbikeUK & Thunderbike Extreme

QUALIFYING - LAP ANALYSIS

DIFF = Difference To Personal Best Lap

P15 39 Rob WILLIAMS

LAP	LAP TIME		DIFF	MPH	TIME OF DAY
1 -	2:31.880		22.200	70.37	11:01:34.676
2 -	2:12.073	(3)	2.393	80.92	11:03:46.749
3 -	***2:09.680***	**(1)**		***82.41***	***11:05:56.429***
4 -	2:10.452	(2)	0.772	81.93	11:08:06.881

P16 65 Ian SOILLEUX

LAP	LAP TIME		DIFF	MPH	TIME OF DAY
1 -	2:16.907		7.043	78.06	11:00:47.190
2 -	2:12.267		2.403	80.80	11:02:59.457
3 -	2:10.698	(3)	0.834	81.77	11:05:10.155
4 -	2:10.431	(2)	0.567	81.94	11:07:20.586
5 -	***2:09.864***	**(1)**		***82.30***	***11:09:30.450***
6 -	2:11.081		1.217	81.53	11:11:41.531

P17 116 Tom SCHOFIELD

LAP	LAP TIME		DIFF	MPH	TIME OF DAY
1 -	2:24.881		14.084	73.77	11:01:22.832
2 -	2:16.288		5.491	78.42	11:03:39.120
3 -	2:13.625		2.828	79.98	11:05:52.745
4 -	***2:10.797***	**(1)**		***81.71***	***11:08:03.542***
5 -	2:11.915	(2)	1.118	81.02	11:10:15.457
6 -	2:12.012	(3)	1.215	80.96	11:12:27.469

P18 98 Thomas KIY

LAP	LAP TIME		DIFF	MPH	TIME OF DAY
1 -	2:31.337		20.110	70.62	11:01:34.552
2 -	2:17.990		6.763	77.45	11:03:52.542
3 -	2:12.636	(2)	1.409	80.58	11:06:05.178
4 -	***2:11.227***	**(1)**		***81.44***	***11:08:16.405***
5 -	2:14.147		2.920	79.67	11:10:30.552
6 -	2:12.681	(3)	1.454	80.55	11:12:43.233

P19 31 Marcus NEWALL

LAP	LAP TIME		DIFF	MPH	TIME OF DAY
1 -	2:19.876		8.510	76.41	11:00:50.732
2 -	2:12.781		1.415	80.49	11:03:03.513
3 -	2:12.228	(2)	0.862	80.83	11:05:15.741
4 -	***2:11.366***	**(1)**		***81.36***	***11:07:27.107***
5 -	2:12.663	(3)	1.297	80.56	11:09:39.770
6 -	2:16.725		5.359	78.17	11:11:56.495

P20 22 Dave HARVIEK

LAP	LAP TIME		DIFF	MPH	TIME OF DAY
1 -	2:19.227		7.676	76.76	11:00:49.685
2 -	2:13.270		1.719	80.19	11:03:02.955
3 -	2:12.049	(3)	0.498	80.94	11:05:15.004
4 -	2:11.916	(2)	0.365	81.02	11:07:26.920
5 -	***2:11.551***	**(1)**		***81.24***	***11:09:38.471***

P21 254 Rick WINDAS

LAP	LAP TIME		DIFF	MPH	TIME OF DAY
1 -	2:25.571		13.901	73.42	11:01:21.906
2 -	2:15.985		4.315	78.59	11:03:37.891
3 -	2:14.567		2.897	79.42	11:05:52.458
4 -	2:14.226	(2)	2.556	79.62	11:08:06.684
5 -	2:14.522	(3)	2.852	79.45	11:10:21.206

DIFF = Difference To Personal Best Lap

6 -	***2:11.670***	**(1)**		***81.17***	***11:12:32.876***

P22 81 Malvern MAY

LAP	LAP TIME		DIFF	MPH	TIME OF DAY
1 -	2:20.231		8.511	76.21	11:01:16.696
2 -	2:15.511		3.791	78.87	11:03:32.207
3 -	2:13.822	(3)	2.102	79.86	11:05:46.029
4 -	***2:11.720***	**(1)**		***81.14***	***11:07:57.749***
5 -	2:13.641	(2)	1.921	79.97	11:10:11.390

P23 45 Paul BRYANT

LAP	LAP TIME		DIFF	MPH	TIME OF DAY
1 -	2:20.353		8.469	76.15	11:01:14.479
2 -	2:17.054		5.170	77.98	11:03:31.533
3 -	2:14.162	(3)	2.278	79.66	11:05:45.695
4 -	2:13.478	(2)	1.594	80.07	11:07:59.173
5 -	***2:11.884***	**(1)**		***81.04***	***11:10:11.057***
6 -	2:14.741		2.857	79.32	11:12:25.798

P24 85 James ROBINSON

LAP	LAP TIME		DIFF	MPH	TIME OF DAY
1 -	2:23.437		11.544	74.51	11:01:19.705
2 -	2:12.433	(2)	0.540	80.70	11:03:32.138
3 -	2:12.637	(3)	0.744	80.58	11:05:44.775
4 -	***2:11.893***	**(1)**		***81.03***	***11:07:56.668***
5 -	2:13.105		1.212	80.29	11:10:09.773
6 -	2:27.661		15.768	72.38	11:12:37.434

P25 137 Stephen WILSON

LAP	LAP TIME		DIFF	MPH	TIME OF DAY
1 -	2:21.011		8.670	75.79	11:01:21.871
2 -	2:13.204		0.863	80.23	11:03:35.075
3 -	2:12.473	(3)	0.132	80.68	11:05:47.548
4 -	2:12.466	(2)	0.125	80.68	11:08:00.014
5 -	***2:12.341***	**(1)**		***80.76***	***11:10:12.355***
6 -	2:14.274		1.933	79.59	11:12:26.629

P26 5 Nick BISHOP

LAP	LAP TIME		DIFF	MPH	TIME OF DAY
1 -	2:27.541		13.740	72.44	11:01:26.436
2 -	2:16.380	(3)	2.579	78.36	11:03:42.816
3 -	***2:13.801***	**(1)**		***79.88***	***11:05:56.617***
4 -	2:17.230		3.429	77.88	11:08:13.847
5 -	2:15.073	(2)	1.272	79.12	11:10:28.920

P27 55 Michael COPLEY

LAP	LAP TIME		DIFF	MPH	TIME OF DAY
1 -	2:27.300		13.205	72.55	11:01:23.515
2 -	2:16.285	(3)	2.190	78.42	11:03:39.800
3 -	***2:14.095***	**(1)**		***79.70***	***11:05:53.895***
4 -	2:14.575	(2)	0.480	79.42	11:08:08.470

P28 56 Jason SOILLEUX

LAP	LAP TIME		DIFF	MPH	TIME OF DAY
1 -	2:21.800		7.056	75.37	11:00:52.549
2 -	2:16.021	(2)	1.277	78.57	11:03:08.570
3 -	***2:14.744***	**(1)**		***79.32***	***11:05:23.314***
4 -	2:16.139		1.395	78.50	11:07:39.453

Weather / Track : Cloudy / Dry

Snetterton 300
Circuit Length = 2.9689 miles
Start: 10:58 Flag 11:11 End: 11:13

BMCRC - MRO Championships 2014 - Rnd 8 @ Snetterton 300

BMCRC ThunderbikeUK & Thunderbike Extreme

QUALIFYING - LAP ANALYSIS

DIFF = Difference To Personal Best Lap

5 -	2:16.086	**(3)**	1.342	78.53	11:09:55.539
6 -	2:16.649		1.905	78.21	11:12:12.188

P29 49 Rob BEAN

LAP	LAP TIME		DIFF	MPH	TIME OF DAY
1 -	2:25.940		10.343	73.23	11:01:21.078
2 -	2:18.330		2.733	77.26	11:03:39.408
3 -	2:16.689	**(2)**	1.092	78.19	11:05:56.097
4 -	2:17.642		2.045	77.65	11:08:13.739
5 -	2:16.916	**(3)**	1.319	78.06	11:10:30.655
6 -	***2:15.597***	**(1)**		***78.82***	***11:12:46.252***

P30 64 Mitchell BROOKES

LAP	LAP TIME		DIFF	MPH	TIME OF DAY
1 -	2:21.563		5.953	75.50	11:01:16.773
2 -	2:17.293		1.683	77.84	11:03:34.066
3 -	2:15.825	**(2)**	0.215	78.69	11:05:49.891
4 -	***2:15.610***	**(1)**		***78.81***	***11:08:05.501***
5 -	2:30.463		14.853	71.03	11:10:35.964
6 -	2:16.677	**(3)**	1.067	78.19	11:12:52.641

P31 169 Verity MILES

LAP	LAP TIME		DIFF	MPH	TIME OF DAY
1 -	2:22.954		7.320	74.76	11:00:53.400
2 -	2:17.567		1.933	77.69	11:03:10.967
3 -	2:16.734	**(3)**	1.100	78.16	11:05:27.701
4 -	2:15.962	**(2)**	0.328	78.61	11:07:43.663
5 -	***2:15.634***	**(1)**		***78.80***	***11:09:59.297***
6 -	2:17.179		1.545	77.91	11:12:16.476

P32 32 Thomas WILLIAMS

LAP	LAP TIME		DIFF	MPH	TIME OF DAY
1 -	2:27.011		11.346	72.70	11:01:22.959
2 -	2:19.340		3.675	76.70	11:03:42.299
3 -	***2:15.665***	**(1)**		***78.78***	***11:05:57.964***
4 -	2:16.107	**(3)**	0.442	78.52	11:08:14.071
5 -	2:15.671	**(2)**	0.006	78.77	11:10:29.742
6 -	2:16.244		0.579	78.44	11:12:45.986

P33 20 Jose TOUCEDA

LAP	LAP TIME		DIFF	MPH	TIME OF DAY
1 -	2:23.500		7.550	74.48	11:00:55.368
2 -	2:16.381	**(3)**	0.431	78.36	11:03:11.749
3 -	2:16.861		0.911	78.09	11:05:28.610
4 -	***2:15.950***	**(1)**		***78.61***	***11:07:44.560***
5 -	2:15.968	**(2)**	0.018	78.60	11:10:00.528
6 -	2:18.071		2.121	77.41	11:12:18.599

P34 170 Peter THORNTON

LAP	LAP TIME		DIFF	MPH	TIME OF DAY
1 -	2:25.328	**(2)**	8.080	73.54	11:01:29.856
2 -	***2:17.248***	**(1)**		***77.87***	***11:03:47.104***

P35 40 Simon SNOWDEN

LAP	LAP TIME		DIFF	MPH	TIME OF DAY
1 -	2:32.483		14.844	70.09	11:01:35.569
2 -	2:20.205	**(3)**	2.566	76.23	11:03:55.774
3 -	2:19.103	**(2)**	1.464	76.83	11:06:14.877

DIFF = Difference To Personal Best Lap

4 -	***2:17.639***	**(1)**		***77.65***	***11:08:32.516***
5 -	2:21.195		3.556	75.69	11:10:53.711

P36 11 George LAWSON

LAP	LAP TIME		DIFF	MPH	TIME OF DAY
1 -	2:43.862		25.626	65.22	11:01:47.290
2 -	2:25.416		7.180	73.50	11:04:12.706
3 -	2:18.350	**(2)**	0.114	77.25	11:06:31.056
4 -	***2:18.236***	**(1)**		***77.31***	***11:08:49.292***
5 -	2:20.002	**(3)**	1.766	76.34	11:11:09.294

P37 25 Grant WALDER

LAP	LAP TIME		DIFF	MPH	TIME OF DAY
1 -	2:29.236		7.361	71.61	11:01:33.220
2 -	2:22.670	**(3)**	0.795	74.91	11:03:55.890
3 -	2:23.460		1.585	74.50	11:06:19.350
4 -	2:22.476	**(2)**	0.601	75.01	11:08:41.826
5 -	***2:21.875***	**(1)**		***75.33***	***11:11:03.701***

P38 185 Andrew KITE

LAP	LAP TIME		DIFF	MPH	TIME OF DAY
1 -	2:39.367		17.173	67.06	11:01:44.741
2 -	2:29.701		7.507	71.39	11:04:14.442
3 -	2:25.546	**(3)**	3.352	73.43	11:06:39.988
4 -	***2:22.194***	**(1)**		***75.16***	***11:09:02.182***
5 -	2:22.825	**(2)**	0.631	74.83	11:11:25.007

P39 59 Danielle COOPER

LAP	LAP TIME		DIFF	MPH	TIME OF DAY
1 -	2:29.606		4.005	71.44	11:01:29.124
2 -	***2:25.601***	**(1)**		***73.40***	***11:03:54.725***
3 -	2:26.567	**(3)**	0.966	72.92	11:06:21.292
4 -	2:26.220	**(2)**	0.619	73.09	11:08:47.512
5 -	2:29.177		3.576	71.64	11:11:16.689

P40 78 Peter DAVIS

LAP	LAP TIME		DIFF	MPH	TIME OF DAY
1 -	2:47.970		17.724	63.63	11:01:42.887
2 -	2:39.258		9.012	67.11	11:04:22.145
3 -	2:34.812	**(3)**	4.566	69.03	11:06:56.957
4 -	2:31.402	**(2)**	1.156	70.59	11:09:28.359
5 -	***2:30.246***	**(1)**		***71.13***	***11:11:58.605***

Weather / Track : Cloudy / Dry

Snetterton 300
Circuit Length = 2.9689 miles
Start: 10:58 Flag 11:11 End: 11:13

BMCRC - MRO Championships 2014 - Rnd 8 @ Snetterton 300

BMCRC ThunderbikeUK & Thunderbike Extreme

RACE 8 - GRID



Snetterton 300
Circuit Length = 2.9689 miles

These results are provisional until the conclusion of any judicial and technical matters.

Clerk Of Course :		Timekeeper :

Results can be found at www.tsl-timing.com

Printed - 11:18 Saturday, 06 September 2014

BMCRC - MRO Championships 2014 - Rnd 8 @ Snetterton 300

BMCRC ThunderbikeUK & Thunderbike Extreme

RACE 8 - CLASSIFICATION

POS	NO	CL	PIC	NAME	R	ENTRY	LAPS	TIME	GAP	DIFF	MPH	BEST	ON
1	**158**	E	1	Seb KELLY		Suzuki - Go Racing	**5**	10:09.168			87.72	**1:59.044**	4
2	**76**	E	2	Jason BYARD		Suzuki - May Constuction	**5**	10:10.067	**0.899**	0.899	87.59	**1:59.474**	5
3	**97**	E	3	Ben GALLAWAY		Yamaha - Cornerstone Garage	**5**	10:10.576	**1.408**	0.509	87.52	**1:59.367**	5
4	**44**	E	4	Denzil DAVIES		Yamaha -	**5**	10:21.182	**12.014**	10.606	86.03	**2:01.643**	5
5	**38**	E	5	Daniel LAWLOR		Suzuki - May Constuction	**5**	10:21.480	**12.312**	0.298	85.98	**2:02.209**	4
6	**140**	E	6	Dave SHELVEY		Suzuki - Seton Tuning	**5**	10:25.530	**16.362**	4.050	85.43	**2:02.605**	3
7	**3**		1	Steve PALMER		Kawasaki -	**5**	10:39.582	**30.414**	14.052	83.55	**2:05.739**	5
8	**74**	E	7	Joe MORPHETT	R	Yamaha -	**5**	10:41.032	**31.864**	1.450	83.36	**2:05.416**	5
9	**1**		2	Adam NELSON		Ducati - Desmowerx	**5**	10:42.240	**33.072**	1.208	83.20	**2:05.813**	4
10	**4**	E	8	David ABRAHAM		Aprilia - Cambridge M/C	**5**	10:46.157	**36.989**	3.917	82.70	**2:07.690**	2
11	**173**	E	9	Sarah JORDAN		Ducati - Steve Jordan M/C	**5**	10:47.685	**38.517**	1.528	82.50	**2:07.795**	2
12	**115**		3	Harry TRUELOVE		Suzuki -	**5**	11:05.190	**56.022**	17.505	80.33	**2:10.399**	5
13	**65**	E	10	Ian SOILLEUX		Suzuki -	**5**	11:05.429	**56.261**	0.239	80.30	**2:10.107**	5
14	**31**		4	Marcus NEWALL		Suzuki -	**5**	11:06.606	**57.438**	1.177	80.16	**2:09.690**	5
15	**81**		5	Malvern MAY		Ducati -	**5**	11:08.229	**59.061**	1.623	79.97	**2:10.156**	5
16	**116**		6	Tom SCHOFIELD		Kawasaki - L&S Interiors	**5**	11:10.573	**1:01.405**	2.344	79.69	**2:11.499**	4
17	**55**	E	11	Michael COPLEY	R	Yamaha -	**5**	11:13.899	**1:04.731**	3.326	79.30	**2:11.608**	5
18	**85**	E	12	James ROBINSON		Ducati - Claire Palastanga Ceramics	**5**	11:15.861	**1:06.693**	1.962	79.07	**2:12.005**	3
19	**254**	E	13	Rick WINDAS		Ducati - Army Medical Services	**5**	11:15.891	**1:06.723**	0.030	79.06	**2:12.421**	5
20	**45**	E	14	Paul BRYANT		Honda -	**5**	11:18.797	**1:09.629**	2.906	78.72	**2:12.972**	2
21	**22**		7	Dave HARVIEK		Ducati - SW Roofing	**5**	11:19.042	**1:09.874**	0.245	78.69	**2:13.701**	3
22	**5**	E	15	Nick BISHOP		Suzuki -	**5**	11:19.198	**1:10.030**	0.156	78.68	**2:12.546**	2
23	**169**		8	Verity MILES		Suzuki - Bike Shop-Long Eaton	**5**	11:32.275	**1:23.107**	13.077	77.19	**2:15.519**	2
24	**20**		9	Jose TOUCEDA		Suzuki - Cell2.com	**5**	11:33.035	**1:23.867**	0.760	77.11	**2:14.567**	2
25	**40**		10	Simon SNOWDEN		Ducati - Wheels Motorcycles	**5**	11:33.609	**1:24.441**	0.574	77.04	**2:16.303**	3
26	**56**		11	Jason SOILLEUX		Suzuki -	**5**	11:34.309	**1:25.141**	0.700	76.96	**2:15.763**	3
27	**32**		12	Thomas WILLIAMS		Honda -	**5**	11:40.296	**1:31.128**	5.987	76.31	**2:16.675**	4
28	**64**	E	16	Mitchell BROOKES	R	Ducati -	**5**	11:43.667	**1:34.499**	3.371	75.94	**2:17.451**	5
29	**11**		13	George LAWSON		Suzuki -	**5**	11:46.925	**1:37.757**	3.258	75.59	**2:16.253**	4
30	**25**		14	Grant WALDER		Suzuki -	**5**	11:55.651	**1:46.483**	8.726	74.67	**2:19.703**	2
31	**185**		15	Andrew KITE	R	Ducati - Finology Ltd	**5**	12:05.436	**1:56.268**	9.785	73.66	**2:21.624**	5
32	**59**		16	Danielle COOPER		Kawasaki -	**5**	12:20.201	**2:11.033**	14.765	72.19	**2:24.547**	3
33	**28**	E	17	Dan NEMATI	R	Yamaha -	**5**	12:36.474	**2:27.306**	16.273	70.64	**2:28.232**	5
34	**78**		17	Peter DAVIS	R	Ducati -	**4**	10:14.268	**1 Lap**	1 Lap	69.59	**2:29.271**	3

NOT CLASSIFIED

DNF	**39**	E		Rob WILLIAMS		Suzuki -	**4**	8:54.858	**1 Lap**		79.93	**2:10.806**	4
DNF	**49**	E		Rob BEAN		Suzuki -	**3**	6:48.428	**2 Laps**	1 Lap	78.50	**2:13.288**	2
DNF	**35**			Tyler WALSH		Suzuki - GBR Powerlines	**2**	4:27.455	**3 Laps**	1 Lap	79.92	**2:10.272**	2
DNF	**43**			Colin WALKEY		Kawasaki - ELP Racing	**2**	4:29.755	**3 Laps**	2.300	79.24	**2:13.654**	2

FASTEST LAP

158	E	Seb KELLY	Suzuki - Go Racing	**4**	1:59.044	89.78 mph	144.49 kph
3		Steve PALMER	Kawasaki -	**5**	2:05.739	85.00 mph	136.79 kph

Weather / Track : Cloudy / Dry

These results are provisional until the conclusion of any judicial and technical matters.

Snetterton 300
Circuit Length = 2.9689 miles
Start: 15:09 Flag 15:20 End: 15:24

Clerk Of Course :		Timekeeper :

Results can be found at www.tsl-timing.com

Printed - 15:25 Saturday, 06 September 2014

TSL SPORTS TIMING
TIMING SOLUTIONS LTD

BMCRC - MRO Championships 2014 - Rnd 8 @ Snetterton 300

BMCRC ThunderbikeUK & Thunderbike Extreme

RACE 8 - LAP CHART

LAP 1	@ 15:12:05.873	
NO	BEHIND	LAP TIME
76		2:07.058
97	0.417	2:07.475
158	1.758	2:08.816
38	2.809	2:09.867
44	4.117	2:11.175
140	4.388	2:11.446
4	6.537	2:13.595
3	6.764	2:13.822
74	7.113	2:14.171
1	7.203	2:14.261
173	8.747	2:15.805
43	9.043	2:16.101
35	10.125	2:17.183
31	12.199	2:19.257
81	12.387	2:19.445
39	12.702	2:19.760
116	12.756	2:19.814
65	13.943	2:21.001
49	14.143	2:21.201
115	14.464	2:21.522
85	15.493	2:22.551
22	15.868	2:22.926
45	15.980	2:23.038
254	16.541	2:23.599
169	17.772	2:24.830
55	18.713	2:25.771
5	19.017	2:26.075
40	20.451	2:27.509
20	21.956	2:29.014
56	22.023	2:29.081
64	22.656	2:29.714
32	23.481	2:30.539
25	24.627	2:31.685
59	26.997	2:34.055
185	27.856	2:34.914
11	29.205	2:36.263
28	33.720	2:40.778
78	33.927	2:40.985

LAP 2	@ 15:14:07.629	
NO	BEHIND	LAP TIME
76		2:01.756
97	0.217	2:01.556
158	0.556	2:00.554
38	4.890	2:03.837
44	5.090	2:02.729
140	6.378	2:03.746
3	11.765	2:06.757
4	12.471	2:07.690
74	12.842	2:07.485
1	13.225	2:07.778
173	14.786	2:07.795
35	18.641	2:10.272
43	20.941	2:13.654
81	22.832	2:12.201
39	23.076	2:12.130
115	23.207	2:10.499
31	23.268	2:12.825
116	24.526	2:13.526
65	24.543	2:12.356
49	25.675	2:13.288
85	26.370	2:12.633
45	27.196	2:12.972
254	27.738	2:12.953
22	27.846	2:13.734
55	29.385	2:12.428
5	29.807	2:12.546
169	31.535	2:15.519
20	34.767	2:14.567
40	35.374	2:16.679
56	36.659	2:16.392
64	39.470	2:18.570
32	39.834	2:18.109
25	42.574	2:19.703
11	47.547	2:20.098
185	49.953	2:23.853
59	50.538	2:25.297
28	1:01.232	2:29.268
78	1:04.073	2:31.902

LAP 3	@ 15:16:09.431	
NO	BEHIND	LAP TIME
76		2:01.802
158	0.399	2:01.645
97	0.976	2:02.561
38	6.212	2:03.124
44	6.647	2:03.359
140	7.181	2:02.605
3	16.500	2:06.537
4	18.952	2:08.283
1	19.056	2:07.633
74	19.120	2:08.080
173	21.262	2:08.278
115	33.393	2:11.988
39	33.436	2:12.162
65	34.561	2:11.820
31	34.663	2:13.197
81	35.354	2:14.324
116	36.045	2:13.321
85	36.573	2:12.005
49	37.812	2:13.939
45	38.798	2:13.404
55	39.262	2:11.679
254	39.649	2:13.713
22	39.745	2:13.701
5	40.652	2:12.647
169	47.247	2:17.514
20	48.320	2:15.355
40	49.875	2:16.303
56	50.620	2:15.763
32	55.751	2:17.719
64	56.522	2:18.854
25	1:01.761	2:20.989
11	1:03.341	2:17.596
185	1:11.091	2:22.940
59	1:13.283	2:24.547
28	1:28.823	2:29.393
78	1:31.542	2:29.271

LAP 4	@ 15:18:08.874	
NO	BEHIND	LAP TIME
158		1:59.044
76	0.534	1:59.977
97	1.150	1:59.617
38	8.978	2:02.209
44	9.480	2:02.276
140	11.027	2:03.289
3	23.784	2:06.727
1	25.426	2:05.813
74	25.557	2:05.880
4	27.836	2:08.327
173	29.615	2:07.796
115	44.732	2:10.782
39	44.799	2:10.806
65	45.263	2:10.145
31	46.857	2:11.637
81	48.014	2:12.103
116	48.101	2:11.499
55	52.232	2:12.413
45	53.349	2:13.994
254	53.411	2:13.205
85	53.618	2:16.488
22	54.727	2:14.425
5	55.344	2:14.135
169	1:04.567	2:16.763
20	1:06.502	2:17.625
40	1:07.016	2:16.584
56	1:07.710	2:16.533
32	1:12.983	2:16.675
64	1:16.157	2:19.078
11	1:20.151	2:16.253
25	1:23.991	2:21.673
185	1:33.753	2:22.105
59	1:41.343	2:27.503
28	1:58.183	2:28.803

LAP 5	@ 15:20:07.983	
NO	BEHIND	LAP TIME
158		1:59.109
76	0.899	1:59.474
97	1.408	1:59.367
78	1 Lap	2:32.110
44	12.014	2:01.643
38	12.312	2:02.443
140	16.362	2:04.444
3	30.414	2:05.739
74	31.864	2:05.416
1	33.072	2:06.755
4	36.989	2:08.262
173	38.517	2:08.011
115	56.022	2:10.399
65	56.261	2:10.107
31	57.438	2:09.690
81	59.061	2:10.156
116	1:01.405	2:12.413
55	1:04.731	2:11.608
85	1:06.693	2:12.184
254	1:06.723	2:12.421
45	1:09.629	2:15.389
22	1:09.874	2:14.256
5	1:10.030	2:13.795
169	1:23.107	2:17.649
20	1:23.867	2:16.474
40	1:24.441	2:16.534
56	1:25.141	2:16.540
32	1:31.128	2:17.254
64	1:34.499	2:17.451
11	1:37.757	2:16.715
25	1:46.483	2:21.601
185	1:56.268	2:21.624
59	2:11.033	2:28.799
28	2:27.306	2:28.232

Weather / Track : Cloudy / Dry

Snetterton 300
Circuit Length = 2.9689 miles
Start: 15:09 Flag 15:20 End: 15:24

Results can be found at www.tsl-timing.com

Printed - 15:27 Saturday, 06 September 2014

BMCRC - MRO Championships 2014 - Rnd 8 @ Snetterton 300

BMCRC ThunderbikeUK & Thunderbike Extreme

RACE 8 - LAP ANALYSIS

DIFF = Difference To Personal Best Lap

P1 158 Seb KELLY

LAP	LAP TIME		DIFF	MPH	TIME OF DAY
1 -	2:08.816		9.772	82.97	15:12:07.631
2 -	2:00.554	(3)	1.510	88.65	15:14:08.185
3 -	2:01.645		2.601	87.86	15:16:09.830
4 -	***1:59.044***	**(1)**		***89.78***	***15:18:08.874***
5 -	1:59.109	**(2)**	0.065	89.73	15:20:07.983

P2 76 Jason BYARD

LAP	LAP TIME		DIFF	MPH	TIME OF DAY
1 -	2:07.058		7.584	84.11	15:12:05.873
2 -	2:01.756	(3)	2.282	87.78	15:14:07.629
3 -	2:01.802		2.328	87.74	15:16:09.431
4 -	1:59.977	**(2)**	0.503	89.08	15:18:09.408
5 -	***1:59.474***	**(1)**		***89.45***	***15:20:08.882***

P3 97 Ben GALLAWAY

LAP	LAP TIME		DIFF	MPH	TIME OF DAY
1 -	2:07.475		8.108	83.84	15:12:06.290
2 -	2:01.556	(3)	2.189	87.92	15:14:07.846
3 -	2:02.561		3.194	87.20	15:16:10.407
4 -	1:59.617	**(2)**	0.250	89.35	15:18:10.024
5 -	***1:59.367***	**(1)**		***89.53***	***15:20:09.391***

P4 44 Denzil DAVIES

LAP	LAP TIME		DIFF	MPH	TIME OF DAY
1 -	2:11.175		9.532	81.47	15:12:09.990
2 -	2:02.729	(3)	1.086	87.08	15:14:12.719
3 -	2:03.359		1.716	86.64	15:16:16.078
4 -	2:02.276	**(2)**	0.633	87.40	15:18:18.354
5 -	***2:01.643***	**(1)**		***87.86***	***15:20:19.997***

P5 38 Daniel LAWLOR

LAP	LAP TIME		DIFF	MPH	TIME OF DAY
1 -	2:09.867		7.658	82.29	15:12:08.682
2 -	2:03.837		1.628	86.30	15:14:12.519
3 -	2:03.124	(3)	0.915	86.80	15:16:15.643
4 -	***2:02.209***	**(1)**		***87.45***	***15:18:17.852***
5 -	2:02.443	**(2)**	0.234	87.29	15:20:20.295

P6 140 Dave SHELVEY

LAP	LAP TIME		DIFF	MPH	TIME OF DAY
1 -	2:11.446		8.841	81.31	15:12:10.261
2 -	2:03.746	(3)	1.141	86.37	15:14:14.007
3 -	***2:02.605***	**(1)**		***87.17***	***15:16:16.612***
4 -	2:03.289	**(2)**	0.684	86.69	15:18:19.901
5 -	2:04.444		1.839	85.88	15:20:24.345

P7 3 Steve PALMER

LAP	LAP TIME		DIFF	MPH	TIME OF DAY
1 -	2:13.822		8.083	79.86	15:12:12.637
2 -	2:06.757		1.018	84.31	15:14:19.394
3 -	2:06.537	**(2)**	0.798	84.46	15:16:25.931
4 -	2:06.727	(3)	0.988	84.33	15:18:32.658
5 -	***2:05.739***	**(1)**		***85.00***	***15:20:38.397***

DIFF = Difference To Personal Best Lap

P8 74 Joe MORPHETT

LAP	LAP TIME		DIFF	MPH	TIME OF DAY
1 -	2:14.171		8.755	79.65	15:12:12.986
2 -	2:07.485	(3)	2.069	83.83	15:14:20.471
3 -	2:08.080		2.664	83.44	15:16:28.551
4 -	2:05.880	**(2)**	0.464	84.90	15:18:34.431
5 -	***2:05.416***	**(1)**		***85.22***	***15:20:39.847***

P9 1 Adam NELSON

LAP	LAP TIME		DIFF	MPH	TIME OF DAY
1 -	2:14.261		8.448	79.60	15:12:13.076
2 -	2:07.778		1.965	83.64	15:14:20.854
3 -	2:07.633	(3)	1.820	83.74	15:16:28.487
4 -	***2:05.813***	**(1)**		***84.95***	***15:18:34.300***
5 -	2:06.755	**(2)**	0.942	84.32	15:20:41.055

P10 4 David ABRAHAM

LAP	LAP TIME		DIFF	MPH	TIME OF DAY
1 -	2:13.595		5.905	80.00	15:12:12.410
2 -	***2:07.690***	**(1)**		***83.70***	***15:14:20.100***
3 -	2:08.283	(3)	0.593	83.31	15:16:28.383
4 -	2:08.327		0.637	83.28	15:18:36.710
5 -	2:08.262	**(2)**	0.572	83.33	15:20:44.972

P11 173 Sarah JORDAN

LAP	LAP TIME		DIFF	MPH	TIME OF DAY
1 -	2:15.805		8.010	78.70	15:12:14.620
2 -	***2:07.795***	**(1)**		***83.63***	***15:14:22.415***
3 -	2:08.278		0.483	83.31	15:16:30.693
4 -	2:07.796	**(2)**	0.001	83.63	15:18:38.489
5 -	2:08.011	(3)	0.216	83.49	15:20:46.500

P12 115 Harry TRUELOVE

LAP	LAP TIME		DIFF	MPH	TIME OF DAY
1 -	2:21.522		11.123	75.52	15:12:20.337
2 -	2:10.499	**(2)**	0.100	81.90	15:14:30.836
3 -	2:11.988		1.589	80.97	15:16:42.824
4 -	2:10.782	(3)	0.383	81.72	15:18:53.606
5 -	***2:10.399***	**(1)**		***81.96***	***15:21:04.005***

P13 65 Ian SOILLEUX

LAP	LAP TIME		DIFF	MPH	TIME OF DAY
1 -	2:21.001		10.894	75.80	15:12:19.816
2 -	2:12.356		2.249	80.75	15:14:32.172
3 -	2:11.820	(3)	1.713	81.08	15:16:43.992
4 -	2:10.145	**(2)**	0.038	82.12	15:18:54.137
5 -	***2:10.107***	**(1)**		***82.14***	***15:21:04.244***

P14 31 Marcus NEWALL

LAP	LAP TIME		DIFF	MPH	TIME OF DAY
1 -	2:19.257		9.567	76.75	15:12:18.072
2 -	2:12.825	(3)	3.135	80.46	15:14:30.897
3 -	2:13.197		3.507	80.24	15:16:44.094
4 -	2:11.637	**(2)**	1.947	81.19	15:18:55.731
5 -	***2:09.690***	**(1)**		***82.41***	***15:21:05.421***

Weather / Track : Cloudy / Dry

Snetterton 300
Circuit Length = 2.9689 miles
Start: 15:09 Flag 15:20 End: 15:24

BMCRC - MRO Championships 2014 - Rnd 8 @ Snetterton 300

BMCRC ThunderbikeUK & Thunderbike Extreme

RACE 8 - LAP ANALYSIS

DIFF = Difference To Personal Best Lap

P15 81 Malvern MAY

LAP	LAP TIME	DIFF	MPH	TIME OF DAY
1 -	2:19.445	9.289	76.64	15:12:18.260
2 -	2:12.201 **(3)**	2.045	80.84	15:14:30.461
3 -	2:14.324	4.168	79.56	15:16:44.785
4 -	2:12.103 **(2)**	1.947	80.90	15:18:56.888
5 -	***2:10.156*** **(1)**		***82.11***	***15:21:07.044***

P16 116 Tom SCHOFIELD

LAP	LAP TIME	DIFF	MPH	TIME OF DAY
1 -	2:19.814	8.315	76.44	15:12:18.629
2 -	2:13.526	2.027	80.04	15:14:32.155
3 -	2:13.321 **(3)**	1.822	80.16	15:16:45.476
4 -	***2:11.499*** **(1)**		***81.27***	***15:18:56.975***
5 -	2:12.413 **(2)**	0.914	80.71	15:21:09.388

P17 55 Michael COPLEY

LAP	LAP TIME	DIFF	MPH	TIME OF DAY
1 -	2:25.771	14.163	73.32	15:12:24.586
2 -	2:12.428	0.820	80.70	15:14:37.014
3 -	2:11.679 **(2)**	0.071	81.16	15:16:48.693
4 -	2:12.413 **(3)**	0.805	80.71	15:19:01.106
5 -	***2:11.608*** **(1)**		***81.21***	***15:21:12.714***

P18 85 James ROBINSON

LAP	LAP TIME	DIFF	MPH	TIME OF DAY
1 -	2:22.551	10.546	74.97	15:12:21.366
2 -	2:12.633 **(3)**	0.628	80.58	15:14:33.999
3 -	***2:12.005*** **(1)**		***80.96***	***15:16:46.004***
4 -	2:16.488	4.483	78.30	15:19:02.492
5 -	2:12.184 **(2)**	0.179	80.85	15:21:14.676

P19 254 Rick WINDAS

LAP	LAP TIME	DIFF	MPH	TIME OF DAY
1 -	2:23.599	11.178	74.42	15:12:22.414
2 -	2:12.953 **(2)**	0.532	80.38	15:14:35.367
3 -	2:13.713	1.292	79.93	15:16:49.080
4 -	2:13.205 **(3)**	0.784	80.23	15:19:02.285
5 -	***2:12.421*** **(1)**		***80.71***	***15:21:14.706***

P20 45 Paul BRYANT

LAP	LAP TIME	DIFF	MPH	TIME OF DAY
1 -	2:23.038	10.066	74.72	15:12:21.853
2 -	***2:12.972*** **(1)**		***80.37***	***15:14:34.825***
3 -	2:13.404 **(2)**	0.432	80.11	15:16:48.229
4 -	2:13.994 **(3)**	1.022	79.76	15:19:02.223
5 -	2:15.389	2.417	78.94	15:21:17.612

P21 22 Dave HARVIEK

LAP	LAP TIME	DIFF	MPH	TIME OF DAY
1 -	2:22.926	9.225	74.78	15:12:21.741
2 -	2:13.734 **(2)**	0.033	79.92	15:14:35.475
3 -	***2:13.701*** **(1)**		***79.94***	***15:16:49.176***
4 -	2:14.425	0.724	79.50	15:19:03.601
5 -	2:14.256 **(3)**	0.555	79.60	15:21:17.857

DIFF = Difference To Personal Best Lap

P22 5 Nick BISHOP

LAP	LAP TIME	DIFF	MPH	TIME OF DAY
1 -	2:26.075	13.529	73.16	15:12:24.890
2 -	***2:12.546*** **(1)**		***80.63***	***15:14:37.436***
3 -	2:12.647 **(2)**	0.101	80.57	15:16:50.083
4 -	2:14.135	1.589	79.68	15:19:04.218
5 -	2:13.795 **(3)**	1.249	79.88	15:21:18.013

P23 169 Verity MILES

LAP	LAP TIME	DIFF	MPH	TIME OF DAY
1 -	2:24.830	9.311	73.79	15:12:23.645
2 -	***2:15.519*** **(1)**		***78.86***	***15:14:39.164***
3 -	2:17.514 **(3)**	1.995	77.72	15:16:56.678
4 -	2:16.763 **(2)**	1.244	78.15	15:19:13.441
5 -	2:17.649	2.130	77.64	15:21:31.090

P24 20 Jose TOUCEDA

LAP	LAP TIME	DIFF	MPH	TIME OF DAY
1 -	2:29.014	14.447	71.72	15:12:27.829
2 -	***2:14.567*** **(1)**		***79.42***	***15:14:42.396***
3 -	2:15.355 **(2)**	0.788	78.96	15:16:57.751
4 -	2:17.625	3.058	77.66	15:19:15.376
5 -	2:16.474 **(3)**	1.907	78.31	15:21:31.850

P25 40 Simon SNOWDEN

LAP	LAP TIME	DIFF	MPH	TIME OF DAY
1 -	2:27.509	11.206	72.45	15:12:26.324
2 -	2:16.679	0.376	78.19	15:14:43.003
3 -	***2:16.303*** **(1)**		***78.41***	***15:16:59.306***
4 -	2:16.584 **(3)**	0.281	78.25	15:19:15.890
5 -	2:16.534 **(2)**	0.231	78.28	15:21:32.424

P26 56 Jason SOILLEUX

LAP	LAP TIME	DIFF	MPH	TIME OF DAY
1 -	2:29.081	13.318	71.69	15:12:27.896
2 -	2:16.392 **(2)**	0.629	78.36	15:14:44.288
3 -	***2:15.763*** **(1)**		***78.72***	***15:17:00.051***
4 -	2:16.533 **(3)**	0.770	78.28	15:19:16.584
5 -	2:16.540	0.777	78.27	15:21:33.124

P27 32 Thomas WILLIAMS

LAP	LAP TIME	DIFF	MPH	TIME OF DAY
1 -	2:30.539	13.864	70.99	15:12:29.354
2 -	2:18.109	1.434	77.38	15:14:47.463
3 -	2:17.719 **(3)**	1.044	77.60	15:17:05.182
4 -	***2:16.675*** **(1)**		***78.20***	***15:19:21.857***
5 -	2:17.254 **(2)**	0.579	77.87	15:21:39.111

P28 64 Mitchell BROOKES

LAP	LAP TIME	DIFF	MPH	TIME OF DAY
1 -	2:29.714	12.263	71.38	15:12:28.529
2 -	2:18.570 **(2)**	1.119	77.13	15:14:47.099
3 -	2:18.854 **(3)**	1.403	76.97	15:17:05.953
4 -	2:19.078	1.627	76.84	15:19:25.031
5 -	***2:17.451*** **(1)**		***77.75***	***15:21:42.482***

Weather / Track : Cloudy / Dry

Snetterton 300
Circuit Length = 2.9689 miles
Start: 15:09 Flag 15:20 End: 15:24

BMCRC - MRO Championships 2014 - Rnd 8 @ Snetterton 300

BMCRC ThunderbikeUK & Thunderbike Extreme

RACE 8 - LAP ANALYSIS

DIFF = Difference To Personal Best Lap

P29 11 George LAWSON

LAP	LAP TIME		DIFF	MPH	TIME OF DAY
1 -	2:36.263		20.010	68.39	15:12:35.078
2 -	2:20.098		3.845	76.29	15:14:55.176
3 -	2:17.596	**(3)**	1.343	77.67	15:17:12.772
4 -	***2:16.253***	**(1)**		***78.44***	***15:19:29.025***
5 -	2:16.715	**(2)**	0.462	78.17	15:21:45.740

P30 25 Grant WALDER

LAP	LAP TIME		DIFF	MPH	TIME OF DAY
1 -	2:31.685		11.982	70.46	15:12:30.500
2 -	***2:19.703***	**(1)**		***76.50***	***15:14:50.203***
3 -	2:20.989	**(2)**	1.286	75.80	15:17:11.192
4 -	2:21.673		1.970	75.44	15:19:32.865
5 -	2:21.601	**(3)**	1.898	75.48	15:21:54.466

P31 185 Andrew KITE

LAP	LAP TIME		DIFF	MPH	TIME OF DAY
1 -	2:34.914		13.290	68.99	15:12:33.729
2 -	2:23.853		2.229	74.29	15:14:57.582
3 -	2:22.940	**(3)**	1.316	74.77	15:17:20.522
4 -	2:22.105	**(2)**	0.481	75.21	15:19:42.627
5 -	***2:21.624***	**(1)**		***75.46***	***15:22:04.251***

P32 59 Danielle COOPER

LAP	LAP TIME		DIFF	MPH	TIME OF DAY
1 -	2:34.055		9.508	69.37	15:12:32.870
2 -	2:25.297	**(2)**	0.750	73.56	15:14:58.167
3 -	***2:24.547***	**(1)**		***73.94***	***15:17:22.714***
4 -	2:27.503	**(3)**	2.956	72.46	15:19:50.217
5 -	2:28.799		4.252	71.82	15:22:19.016

P33 28 Dan NEMATI

LAP	LAP TIME		DIFF	MPH	TIME OF DAY
1 -	2:40.778		12.546	66.47	15:12:39.593
2 -	2:29.268	**(3)**	1.036	71.60	15:15:08.861
3 -	2:29.393		1.161	71.54	15:17:38.254
4 -	2:28.803	**(2)**	0.571	71.82	15:20:07.057
5 -	***2:28.232***	**(1)**		***72.10***	***15:22:35.289***

P34 78 Peter DAVIS

LAP	LAP TIME		DIFF	MPH	TIME OF DAY
1 -	2:40.985		11.714	66.39	15:12:39.800
2 -	2:31.902	**(2)**	2.631	70.36	15:15:11.702
3 -	***2:29.271***	**(1)**		***71.60***	***15:17:40.973***
4 -	2:32.110	**(3)**	2.839	70.26	15:20:13.083

P35 39 Rob WILLIAMS

LAP	LAP TIME		DIFF	MPH	TIME OF DAY
1 -	2:19.760		8.954	76.47	15:12:18.575
2 -	2:12.130	**(2)**	1.324	80.89	15:14:30.705
3 -	2:12.162	**(3)**	1.356	80.87	15:16:42.867
4 -	***2:10.806***	**(1)**		***81.70***	***15:18:53.673***

P36 49 Rob BEAN

LAP	LAP TIME		DIFF	MPH	TIME OF DAY
1 -	2:21.201	**(3)**	7.913	75.69	15:12:20.016

DIFF = Difference To Personal Best Lap

2 -	***2:13.288***	**(1)**		***80.18***	***15:14:33.304***
3 -	2:13.939	**(2)**	0.651	79.79	15:16:47.243

P37 35 Tyler WALSH

LAP	LAP TIME		DIFF	MPH	TIME OF DAY
1 -	2:17.183	**(2)**	6.911	77.91	15:12:15.998
2 -	***2:10.272***	**(1)**		***82.04***	***15:14:26.270***

P38 43 Colin WALKEY

LAP	LAP TIME		DIFF	MPH	TIME OF DAY
1 -	2:16.101	**(2)**	2.447	78.53	15:12:14.916
2 -	***2:13.654***	**(1)**		***79.96***	***15:14:28.570***

Weather / Track : Cloudy / Dry

Snetterton 300
Circuit Length = 2.9689 miles
Start: 15:09 Flag 15:20 End: 15:24

BMCRC - MRO Championships 2014 - Rnd 8 @ Snetterton 300

BMCRC ThunderbikeUK & Thunderbike Extreme

RACE 17 - GRID

ROW 13	38 43 Colin WALKEY	37 35 Tyler WALSH	
ROW 12	36 49 Rob BEAN	35 39 Rob WILLIAMS	34 78 Peter DAVIS
ROW 11	33 28 Dan NEMATI	32 59 Danielle COOPER	31 185 Andrew KITE
ROW 10	30 25 Grant WALDER	29 11 George LAWSON	28 64 Mitchell BROOKES
ROW 9	27 32 Thomas WILLIAMS	26 56 Jason SOILLEUX	25 40 Simon SNOWDEN
ROW 8	24 20 Jose TOUCEDA	23 169 Verity MILES	22 5 Nick BISHOP
ROW 7	21 22 Dave HARVIEK	20 45 Paul BRYANT	19 254 Rick WINDAS
ROW 6	18 85 James ROBINSON	17 55 Michael COPLEY	16 116 Tom SCHOFIELD
ROW 5	15 81 Malvern MAY	14 31 Marcus NEWALL	13 65 Ian SOILLEUX
ROW 4	12 115 Harry TRUELOVE	11 173 Sarah JORDAN	10 4 David ABRAHAM
ROW 3	9 1 Adam NELSON	8 74 Joe MORPHETT	7 3 Steve PALMER
ROW 2	6 140 Dave SHELVEY	5 38 Daniel LAWLOR	4 44 Denzil DAVIES
ROW 1	3 97 Ben GALLAWAY	2 76 Jason BYARD	1 158 Seb KELLY

Pole

Snetterton 300
Circuit Length = 2.9689 miles

These results are provisional until the conclusion of any judicial and technical matters.

Clerk Of Course :		Timekeeper :

Results can be found at www.tsl-timing.com

Printed - 15:28 Saturday, 06 September 2014

TSL SPORTS TIMING
TIMING SOLUTIONS LTD

BMCRC - MRO Championships 2014 - Rnd 8 @ Snetterton 300

BMCRC ThunderbikeUK & Thunderbike Extreme

RACE 17 - CLASSIFICATION - AMENDED

POS	NO	CL	PIC	NAME	R	ENTRY	LAPS	TIME	GAP	DIFF	MPH	BEST	ON
1	**158**	E	1	Seb KELLY		Suzuki - Go Racing	**5**	10:08.960			87.75	**1:59.387**	5
2	**76**	E	2	Jason BYARD		Suzuki - May Constuction	**5**	10:10.869	**1.909**	1.909	87.48	**1:59.852**	4
3	**97**	E	3	Ben GALLAWAY		Yamaha - Cornerstone Garage	**5**	10:10.929	**1.969**	0.060	87.47	**1:59.771**	4
4	**44**	E	4	Denzil DAVIES		Yamaha -	**5**	10:21.147	**12.187**	10.218	86.03	**2:01.855**	5
5	**140**	E	5	Dave SHELVEY		Suzuki - Seton Tuning	**5**	10:21.751	**12.791**	0.604	85.95	**2:02.377**	5
6	**38**	E	6	Daniel LAWLOR		Suzuki - May Constuction	**5**	10:28.093	**19.133**	6.342	85.08	**2:04.093**	4
7	**74**	E	7	Joe MORPHETT	R	Yamaha -	**5**	10:33.901	**24.941**	5.808	84.30	**2:05.162**	2
8	**1**		1	Adam NELSON		Ducati - Desmowerx	**5**	10:38.107	**29.147**	4.206	83.74	**2:05.486**	5
9	**3**		2	Steve PALMER		Kawasaki -	**5**	10:38.719	**29.759**	0.612	83.66	**2:05.435**	5
10	**4**	E	8	David ABRAHAM		Aprilia - Cambridge M/C	**5**	10:42.111	**33.151**	3.392	83.22	**2:06.582**	4
11	**173**	E	9	Sarah JORDAN		Ducati - Steve Jordan M/C	**5**	10:50.956	**41.996**	8.845	82.09	**2:08.565**	4
12	**98**	E	10	Thomas KIY	R	Kawasaki -	**5**	10:58.531	**49.571**	7.575	81.15	**2:09.270**	5
13	**65**	E	11	Ian SOILLEUX		Suzuki -	**5**	10:59.249	**50.289**	0.718	81.06	**2:09.361**	5
14	**85**	E	12	James ROBINSON		Ducati - Claire Palastanga Ceramics	**5**	11:05.070	**56.110**	5.821	80.35	**2:10.075**	4
15	**116**		3	Tom SCHOFIELD		Kawasaki - L&S Interiors	**5**	11:05.311	**56.351**	0.241	80.32	**2:09.757**	4
16	**31**		4	Marcus NEWALL		Suzuki -	**5**	11:06.172	**57.212**	0.861	80.22	**2:11.014**	3
17	**35**		5	Tyler WALSH		Suzuki - GBR Powerlines	**5**	11:06.343	**57.383**	0.171	80.19	**2:08.675**	4
18	**55**	E	13	Michael COPLEY	R	Yamaha -	**5**	11:07.313	**58.353**	0.970	80.08	**2:11.410**	2
19	**254**	E	14	Rick WINDAS		Ducati - Army Medical Services	**5**	11:07.401	**58.441**	0.088	80.07	**2:11.138**	4
20	**81**		6	Malvern MAY		Ducati -	**5**	11:08.181	**59.221**	0.780	79.97	**2:11.328**	3
21	**39**	E	15	Rob WILLIAMS		Suzuki -	**5**	11:16.054	**1:07.094**	7.873	79.04	**2:11.087**	3
22	**137**		7	Stephen WILSON		Suzuki -	**5**	11:18.321	**1:09.361**	2.267	78.78	**2:12.308**	3
23	**45**	E	16	Paul BRYANT		Honda -	**5**	11:18.682	**1:09.722**	0.361	78.74	**2:13.713**	3
24	**5**	E	17	Nick BISHOP		Suzuki -	**5**	11:19.256	**1:10.296**	0.574	78.67	**2:12.844**	5
25	**22**		8	Dave HARVIEK		Ducati - SW Roofing	**5**	11:20.563	**1:11.603**	1.307	78.52	**2:12.469**	4
26	**169**		9	Verity MILES		Suzuki - Bike Shop-Long Eaton	**5**	11:23.944	**1:14.984**	3.381	78.13	**2:14.142**	5
27	**20**		10	Jose TOUCEDA		Suzuki - Cell2.com	**5**	11:28.763	**1:19.803**	4.819	77.58	**2:14.283**	4
28	**32**		11	Thomas WILLIAMS		Honda -	**5**	11:31.370	**1:22.410**	2.607	77.29	**2:14.266**	4
29	**56**		12	Jason SOILLEUX		Suzuki -	**5**	11:36.172	**1:27.212**	4.802	76.76	**2:15.874**	5
30	**11**		13	George LAWSON		Suzuki -	**5**	11:37.895	**1:28.935**	1.723	76.57	**2:16.673**	3
31	**40**		14	Simon SNOWDEN		Ducati - Wheels Motorcycles	**5**	11:49.722	**1:40.762**	11.827	75.29	**2:18.383**	3
32	**25**		15	Grant WALDER		Suzuki -	**5**	11:50.530	**1:41.570**	0.808	75.21	**2:18.807**	4
33	**28**	E	18	Dan NEMATI	R	Yamaha -	**5**	12:17.845	**2:08.885**	27.315	72.42	**2:23.220**	5
34	**185**		16	Andrew KITE	R	Ducati - Finology Ltd	**5**	12:18.790	**2:09.830**	0.945	72.33	**2:21.849**	4
35	**59**		17	Danielle COOPER		Kawasaki -	**5**	12:20.118	**2:11.158**	1.328	72.20	**2:26.090**	2
36	**78**		18	Peter DAVIS	R	Ducati -	**5**	12:34.123	**2:25.163**	14.005	70.86	**2:28.370**	2

NOT CLASSIFIED

DNF	**49**	E		Rob BEAN		Suzuki -	**3**	6:51.524	**2 Laps**	2 Laps	77.91	**2:14.169**	2
DQ	**115**			Harry TRUELOVE		Suzuki -	**0**						
DQ	**64**	E		Mitchell BROOKES	R	Ducati -	**0**						

FASTEST LAP

158	E	Seb KELLY	Suzuki - Go Racing	**5**	1:59.387	89.52 mph	144.07 kph
3		Steve PALMER	Kawasaki -	**5**	2:05.435	85.20 mph	137.12 kph

No's 64 & 115 - Disqualified for a technical infringement (ineligible bike)

Weather / Track : Cloudy / Dry

These results are provisional until the conclusion of any judicial and technical matters.

Snetterton 300
Circuit Length = 2.9689 miles
Start: 17:58 Flag 18:08 End: 18:11

Clerk Of Course :		Timekeeper :

Results can be found at www.tsl-timing.com

Printed - 18:41 Saturday, 06 September 2014

BMCRC - MRO Championships 2014 - Rnd 8 @ Snetterton 300

BMCRC ThunderbikeUK & Thunderbike Extreme

RACE 17 - LAP CHART

LAP 1 @ 18:00:33.499		
NO	BEHIND	LAP TIME
97		2:07.228
76	0.302	2:07.530
158	0.535	2:07.763
140	2.197	2:09.425
44	2.399	2:09.627
38	2.844	2:10.072
74	3.721	2:10.949
1	6.561	2:13.789
3	7.106	2:14.334
4	7.427	2:14.655
173	8.510	2:15.738
31	10.989	2:18.217
65	11.192	2:18.420
115	11.848	2:19.076
55	12.908	2:20.136
116	13.255	2:20.483
85	13.400	2:20.628
98	13.449	2:20.677
254	14.221	2:21.449
81	14.247	2:21.475
45	15.007	2:22.235
5	15.728	2:22.956
49	15.949	2:23.177
35	16.568	2:23.796
22	17.002	2:24.230
169	18.568	2:25.796
137	18.886	2:26.114
32	20.657	2:27.885
39	21.003	2:28.231
20	21.076	2:28.304
56	21.446	2:28.674
11	21.557	2:28.785
40	23.424	2:30.652
59	24.702	2:31.930
25	24.985	2:32.213
64	25.631	2:32.859
78	31.107	2:38.335
28	31.510	2:38.738
185	31.646	2:38.874

LAP 2 @ 18:02:35.780		
NO	BEHIND	LAP TIME
158		2:01.746
97	0.166	2:02.447
76	0.243	2:02.222
140	3.149	2:03.233
44	3.407	2:03.289
38	5.097	2:04.534
74	6.602	2:05.162
1	10.935	2:06.655
3	11.985	2:07.160
4	12.146	2:07.000
173	15.579	2:09.350
115	18.113	2:08.546
65	20.422	2:11.511
98	20.441	2:09.273
31	21.446	2:12.738
55	22.037	2:11.410
85	22.430	2:11.311
116	22.813	2:11.839
81	23.727	2:11.761
254	24.218	2:12.278
45	26.765	2:14.039
49	27.837	2:14.169
35	28.096	2:13.809
22	29.094	2:14.373
5	30.016	2:16.569
137	30.187	2:13.582
169	31.135	2:14.848
39	32.473	2:13.751
20	34.885	2:16.090
32	34.968	2:16.592
11	36.626	2:17.350
56	37.167	2:18.002
40	40.771	2:19.628
25	42.397	2:19.693
64	43.130	2:19.780
59	48.511	2:26.090
78	57.196	2:28.370
28	57.275	2:28.046
185	58.082	2:28.717

LAP 3 @ 18:04:35.852		
NO	BEHIND	LAP TIME
158		2:00.072
97	0.518	2:00.424
76	0.762	2:00.591
44	6.407	2:03.072
140	6.840	2:03.763
38	9.510	2:04.485
74	12.352	2:05.822
1	16.837	2:05.974
3	17.660	2:05.747
4	19.365	2:07.291
173	24.176	2:08.669
115	24.618	2:06.577
98	30.098	2:09.729
65	30.302	2:09.952
31	32.388	2:11.014
55	33.469	2:11.504
85	33.585	2:11.227
116	34.259	2:11.518
81	34.983	2:11.328
254	35.473	2:11.327
35	38.799	2:10.775
45	40.406	2:13.713
49	41.943	2:14.178
137	42.423	2:12.308
22	42.925	2:13.903
5	43.153	2:13.209
39	43.488	2:11.087
169	45.335	2:14.272
20	50.261	2:15.448
32	50.904	2:16.008
11	53.227	2:16.673
56	53.743	2:16.648
40	59.082	2:18.383
64	1:00.841	2:17.783
25	1:02.554	2:20.229
59	1:16.904	2:28.465
28	1:21.732	2:24.529
185	1:24.316	2:26.306
78	1:27.073	2:29.949

LAP 4 @ 18:06:35.844		
NO	BEHIND	LAP TIME
158		1:59.992
97	0.297	1:59.771
76	0.622	1:59.852
44	9.719	2:03.304
140	9.801	2:02.953
38	13.611	2:04.093
74	17.614	2:05.254
1	23.048	2:06.203
3	23.711	2:06.043
4	25.955	2:06.582
115	31.197	2:06.571
173	32.749	2:08.565
98	39.688	2:09.582
65	40.315	2:10.005
31	43.416	2:11.020
85	43.668	2:10.075
116	44.024	2:09.757
55	45.549	2:12.072
254	46.619	2:11.138
81	46.708	2:11.717
35	47.482	2:08.675
45	54.193	2:13.779
137	55.324	2:12.893
39	55.353	2:11.857
22	55.402	2:12.469
5	56.839	2:13.678
169	1:00.229	2:14.886
20	1:04.552	2:14.283
32	1:05.178	2:14.266
56	1:10.725	2:16.974
11	1:10.973	2:17.738
40	1:20.271	2:21.181
64	1:20.401	2:19.552
25	1:21.369	2:18.807
59	1:43.863	2:26.951
28	1:45.052	2:23.312
185	1:46.173	2:21.849
78	1:55.878	2:28.797

LAP 5 @ 18:08:35.231		
NO	BEHIND	LAP TIME
158		1:59.387
76	1.909	2:00.674
97	1.969	2:01.059
44	12.187	2:01.855
140	12.791	2:02.377
38	19.133	2:04.909
74	24.941	2:06.714
1	29.147	2:05.486
3	29.759	2:05.435
4	33.151	2:06.583
115	39.660	2:07.850
173	41.996	2:08.634
98	49.571	2:09.270
65	50.289	2:09.361
85	56.110	2:11.829
116	56.351	2:11.714
31	57.212	2:13.183
35	57.383	2:09.288
55	58.353	2:12.191
254	58.441	2:11.209
81	59.221	2:11.900
39	1:07.094	2:11.128
137	1:09.361	2:13.424
45	1:09.722	2:14.916
5	1:10.296	2:12.844
22	1:11.603	2:15.588
169	1:14.984	2:14.142
20	1:19.803	2:14.638
32	1:22.410	2:16.619
56	1:27.212	2:15.874
11	1:28.935	2:17.349
64	1:39.851	2:18.837
40	1:40.762	2:19.878
25	1:41.570	2:19.588
28	2:08.885	2:23.220
185	2:09.830	2:23.044
59	2:11.158	2:26.682
78	2:25.163	2:28.672

Weather / Track : Cloudy / Dry

Snetterton 300
Circuit Length = 2.9689 miles
Start: 17:58 Flag 18:08 End: 18:11

Results can be found at www.tsl-timing.com

Printed - 18:12 Saturday, 06 September 2014

BMCRC - MRO Championships 2014 - Rnd 8 @ Snetterton 300

BMCRC ThunderbikeUK & Thunderbike Extreme

RACE 17 - LAP ANALYSIS

DIFF = Difference To Personal Best Lap

P1 158 Seb KELLY

LAP	LAP TIME		DIFF	MPH	TIME OF DAY
1 -	2:07.763		8.376	83.65	18:00:34.034
2 -	2:01.746		2.359	87.79	18:02:35.780
3 -	2:00.072	(3)	0.685	89.01	18:04:35.852
4 -	1:59.992	(2)	0.605	89.07	18:06:35.844
5 -	***1:59.387***	**(1)**		***89.52***	***18:08:35.231***

P2 76 Jason BYARD

LAP	LAP TIME		DIFF	MPH	TIME OF DAY
1 -	2:07.530		7.678	83.80	18:00:33.801
2 -	2:02.222		2.370	87.44	18:02:36.023
3 -	2:00.591	(2)	0.739	88.63	18:04:36.614
4 -	***1:59.852***	**(1)**		***89.17***	***18:06:36.466***
5 -	2:00.674	(3)	0.822	88.56	18:08:37.140

P3 97 Ben GALLAWAY

LAP	LAP TIME		DIFF	MPH	TIME OF DAY
1 -	2:07.228		7.457	84.00	18:00:33.499
2 -	2:02.447		2.676	87.28	18:02:35.946
3 -	2:00.424	(2)	0.653	88.75	18:04:36.370
4 -	***1:59.771***	**(1)**		***89.23***	***18:06:36.141***
5 -	2:01.059	(3)	1.288	88.28	18:08:37.200

P4 44 Denzil DAVIES

LAP	LAP TIME		DIFF	MPH	TIME OF DAY
1 -	2:09.627		7.772	82.45	18:00:35.898
2 -	2:03.289	(3)	1.434	86.69	18:02:39.187
3 -	2:03.072	(2)	1.217	86.84	18:04:42.259
4 -	2:03.304		1.449	86.68	18:06:45.563
5 -	***2:01.855***	**(1)**		***87.71***	***18:08:47.418***

P5 140 Dave SHELVEY

LAP	LAP TIME		DIFF	MPH	TIME OF DAY
1 -	2:09.425		7.048	82.58	18:00:35.696
2 -	2:03.233	(3)	0.856	86.73	18:02:38.929
3 -	2:03.763		1.386	86.35	18:04:42.692
4 -	2:02.953	(2)	0.576	86.92	18:06:45.645
5 -	***2:02.377***	**(1)**		***87.33***	***18:08:48.022***

P6 38 Daniel LAWLOR

LAP	LAP TIME		DIFF	MPH	TIME OF DAY
1 -	2:10.072		5.979	82.16	18:00:36.343
2 -	2:04.534	(3)	0.441	85.82	18:02:40.877
3 -	2:04.485	(2)	0.392	85.85	18:04:45.362
4 -	***2:04.093***	**(1)**		***86.12***	***18:06:49.455***
5 -	2:04.909		0.816	85.56	18:08:54.364

P7 74 Joe MORPHETT

LAP	LAP TIME		DIFF	MPH	TIME OF DAY
1 -	2:10.949		5.787	81.61	18:00:37.220
2 -	***2:05.162***	**(1)**		***85.39***	***18:02:42.382***
3 -	2:05.822	(3)	0.660	84.94	18:04:48.204
4 -	2:05.254	(2)	0.092	85.33	18:06:53.458
5 -	2:06.714		1.552	84.34	18:09:00.172

DIFF = Difference To Personal Best Lap

P8 1 Adam NELSON

LAP	LAP TIME		DIFF	MPH	TIME OF DAY
1 -	2:13.789		8.303	79.88	18:00:40.060
2 -	2:06.655		1.169	84.38	18:02:46.715
3 -	2:05.974	(2)	0.488	84.84	18:04:52.689
4 -	2:06.203	(3)	0.717	84.68	18:06:58.892
5 -	***2:05.486***	**(1)**		***85.17***	***18:09:04.378***

P9 3 Steve PALMER

LAP	LAP TIME		DIFF	MPH	TIME OF DAY
1 -	2:14.334		8.899	79.56	18:00:40.605
2 -	2:07.160		1.725	84.05	18:02:47.765
3 -	2:05.747	(2)	0.312	84.99	18:04:53.512
4 -	2:06.043	(3)	0.608	84.79	18:06:59.555
5 -	***2:05.435***	**(1)**		***85.20***	***18:09:04.990***

P10 4 David ABRAHAM

LAP	LAP TIME		DIFF	MPH	TIME OF DAY
1 -	2:14.655		8.073	79.37	18:00:40.926
2 -	2:07.000	(3)	0.418	84.15	18:02:47.926
3 -	2:07.291		0.709	83.96	18:04:55.217
4 -	***2:06.582***	**(1)**		***84.43***	***18:07:01.799***
5 -	2:06.583	(2)	0.001	84.43	18:09:08.382

P11 115 Harry TRUELOVE

LAP	LAP TIME		DIFF	MPH	TIME OF DAY
1 -	2:19.076		12.505	76.85	18:00:45.347
2 -	2:08.546		1.975	83.14	18:02:53.893
3 -	2:06.577	(2)	0.006	84.43	18:05:00.470
4 -	***2:06.571***	**(1)**		***84.44***	***18:07:07.041***
5 -	2:07.850	(3)	1.279	83.59	18:09:14.891

P12 173 Sarah JORDAN

LAP	LAP TIME		DIFF	MPH	TIME OF DAY
1 -	2:15.738		7.173	78.74	18:00:42.009
2 -	2:09.350		0.785	82.62	18:02:51.359
3 -	2:08.669	(3)	0.104	83.06	18:05:00.028
4 -	***2:08.565***	**(1)**		***83.13***	***18:07:08.593***
5 -	2:08.634	(2)	0.069	83.08	18:09:17.227

P13 98 Thomas KIY

LAP	LAP TIME		DIFF	MPH	TIME OF DAY
1 -	2:20.677		11.407	75.97	18:00:46.948
2 -	2:09.273	(2)	0.003	82.67	18:02:56.221
3 -	2:09.729		0.459	82.38	18:05:05.950
4 -	2:09.582	(3)	0.312	82.48	18:07:15.532
5 -	***2:09.270***	**(1)**		***82.68***	***18:09:24.802***

P14 65 Ian SOILLEUX

LAP	LAP TIME		DIFF	MPH	TIME OF DAY
1 -	2:18.420		9.059	77.21	18:00:44.691
2 -	2:11.511		2.150	81.27	18:02:56.202
3 -	2:09.952	(2)	0.591	82.24	18:05:06.154
4 -	2:10.005	(3)	0.644	82.21	18:07:16.159
5 -	***2:09.361***	**(1)**		***82.62***	***18:09:25.520***

Weather / Track : Cloudy / Dry

Snetterton 300
Circuit Length = 2.9689 miles
Start: 17:58 Flag 18:08 End: 18:11

BMCRC - MRO Championships 2014 - Rnd 8 @ Snetterton 300

BMCRC ThunderbikeUK & Thunderbike Extreme

RACE 17 - LAP ANALYSIS

DIFF = Difference To Personal Best Lap

P15 85 James ROBINSON

LAP	LAP TIME		DIFF	MPH	TIME OF DAY
1 -	2:20.628		10.553	76.00	18:00:46.899
2 -	2:11.311	(3)	1.236	81.39	18:02:58.210
3 -	2:11.227	(2)	1.152	81.44	18:05:09.437
4 -	***2:10.075***	**(1)**		***82.16***	***18:07:19.512***
5 -	2:11.829		1.754	81.07	18:09:31.341

P16 116 Tom SCHOFIELD

LAP	LAP TIME		DIFF	MPH	TIME OF DAY
1 -	2:20.483		10.726	76.08	18:00:46.754
2 -	2:11.839		2.082	81.06	18:02:58.593
3 -	2:11.518	(2)	1.761	81.26	18:05:10.111
4 -	***2:09.757***	**(1)**		***82.36***	***18:07:19.868***
5 -	2:11.714	(3)	1.957	81.14	18:09:31.582

P17 31 Marcus NEWALL

LAP	LAP TIME		DIFF	MPH	TIME OF DAY
1 -	2:18.217		7.203	77.32	18:00:44.488
2 -	2:12.738	(3)	1.724	80.52	18:02:57.226
3 -	***2:11.014***	**(1)**		***81.57***	***18:05:08.240***
4 -	2:11.020	(2)	0.006	81.57	18:07:19.260
5 -	2:13.183		2.169	80.25	18:09:32.443

P18 35 Tyler WALSH

LAP	LAP TIME		DIFF	MPH	TIME OF DAY
1 -	2:23.796		15.121	74.32	18:00:50.067
2 -	2:13.809		5.134	79.87	18:03:03.876
3 -	2:10.775	(3)	2.100	81.72	18:05:14.651
4 -	***2:08.675***	**(1)**		***83.06***	***18:07:23.326***
5 -	2:09.288	(2)	0.613	82.66	18:09:32.614

P19 55 Michael COPLEY

LAP	LAP TIME		DIFF	MPH	TIME OF DAY
1 -	2:20.136		8.726	76.26	18:00:46.407
2 -	***2:11.410***	**(1)**		***81.33***	***18:02:57.817***
3 -	2:11.504	(2)	0.094	81.27	18:05:09.321
4 -	2:12.072	(3)	0.662	80.92	18:07:21.393
5 -	2:12.191		0.781	80.85	18:09:33.584

P20 254 Rick WINDAS

LAP	LAP TIME		DIFF	MPH	TIME OF DAY
1 -	2:21.449		10.311	75.56	18:00:47.720
2 -	2:12.278		1.140	80.80	18:02:59.998
3 -	2:11.327	(3)	0.189	81.38	18:05:11.325
4 -	***2:11.138***	**(1)**		***81.50***	***18:07:22.463***
5 -	2:11.209	(2)	0.071	81.45	18:09:33.672

P21 81 Malvern MAY

LAP	LAP TIME		DIFF	MPH	TIME OF DAY
1 -	2:21.475		10.147	75.54	18:00:47.746
2 -	2:11.761	(3)	0.433	81.11	18:02:59.507
3 -	***2:11.328***	**(1)**		***81.38***	***18:05:10.835***
4 -	2:11.717	(2)	0.389	81.14	18:07:22.552
5 -	2:11.900		0.572	81.03	18:09:34.452

DIFF = Difference To Personal Best Lap

P22 39 Rob WILLIAMS

LAP	LAP TIME		DIFF	MPH	TIME OF DAY
1 -	2:28.231		17.144	72.10	18:00:54.502
2 -	2:13.751		2.664	79.91	18:03:08.253
3 -	***2:11.087***	**(1)**		***81.53***	***18:05:19.340***
4 -	2:11.857	(3)	0.770	81.05	18:07:31.197
5 -	2:11.128	(2)	0.041	81.50	18:09:42.325

P23 137 Stephen WILSON

LAP	LAP TIME		DIFF	MPH	TIME OF DAY
1 -	2:26.114		13.806	73.14	18:00:52.385
2 -	2:13.582		1.274	80.01	18:03:05.967
3 -	***2:12.308***	**(1)**		***80.78***	***18:05:18.275***
4 -	2:12.893	(2)	0.585	80.42	18:07:31.168
5 -	2:13.424	(3)	1.116	80.10	18:09:44.592

P24 45 Paul BRYANT

LAP	LAP TIME		DIFF	MPH	TIME OF DAY
1 -	2:22.235		8.522	75.14	18:00:48.506
2 -	2:14.039	(3)	0.326	79.73	18:03:02.545
3 -	***2:13.713***	**(1)**		***79.93***	***18:05:16.258***
4 -	2:13.779	(2)	0.066	79.89	18:07:30.037
5 -	2:14.916		1.203	79.22	18:09:44.953

P25 5 Nick BISHOP

LAP	LAP TIME		DIFF	MPH	TIME OF DAY
1 -	2:22.956		10.112	74.76	18:00:49.227
2 -	2:16.569		3.725	78.26	18:03:05.796
3 -	2:13.209	(2)	0.365	80.23	18:05:19.005
4 -	2:13.678	(3)	0.834	79.95	18:07:32.683
5 -	***2:12.844***	**(1)**		***80.45***	***18:09:45.527***

P26 22 Dave HARVIEK

LAP	LAP TIME		DIFF	MPH	TIME OF DAY
1 -	2:24.230		11.761	74.10	18:00:50.501
2 -	2:14.373	(3)	1.904	79.54	18:03:04.874
3 -	2:13.903	(2)	1.434	79.81	18:05:18.777
4 -	***2:12.469***	**(1)**		***80.68***	***18:07:31.246***
5 -	2:15.588		3.119	78.82	18:09:46.834

P27 169 Verity MILES

LAP	LAP TIME		DIFF	MPH	TIME OF DAY
1 -	2:25.796		11.654	73.30	18:00:52.067
2 -	2:14.848	(3)	0.706	79.26	18:03:06.915
3 -	2:14.272	(2)	0.130	79.60	18:05:21.187
4 -	2:14.886		0.744	79.23	18:07:36.073
5 -	***2:14.142***	**(1)**		***79.67***	***18:09:50.215***

P28 20 Jose TOUCEDA

LAP	LAP TIME		DIFF	MPH	TIME OF DAY
1 -	2:28.304		14.021	72.06	18:00:54.575
2 -	2:16.090		1.807	78.53	18:03:10.665
3 -	2:15.448	(3)	1.165	78.90	18:05:26.113
4 -	***2:14.283***	**(1)**		***79.59***	***18:07:40.396***
5 -	2:14.638	(2)	0.355	79.38	18:09:55.034

Weather / Track : Cloudy / Dry

Snetterton 300
Circuit Length = 2.9689 miles
Start: 17:58 Flag 18:08 End: 18:11

BMCRC - MRO Championships 2014 - Rnd 8 @ Snetterton 300

BMCRC ThunderbikeUK & Thunderbike Extreme

RACE 17 - LAP ANALYSIS

DIFF = Difference To Personal Best Lap

P29 32 Thomas WILLIAMS

LAP	LAP TIME		DIFF	MPH	TIME OF DAY
1 -	2:27.885		13.619	72.27	18:00:54.156
2 -	2:16.592	(3)	2.326	78.24	18:03:10.748
3 -	2:16.008	(2)	1.742	78.58	18:05:26.756
4 -	***2:14.266***	**(1)**		***79.60***	***18:07:41.022***
5 -	2:16.619		2.353	78.23	18:09:57.641

P30 56 Jason SOILLEUX

LAP	LAP TIME		DIFF	MPH	TIME OF DAY
1 -	2:28.674		12.800	71.88	18:00:54.945
2 -	2:18.002		2.128	77.44	18:03:12.947
3 -	2:16.648	(2)	0.774	78.21	18:05:29.595
4 -	2:16.974	(3)	1.100	78.03	18:07:46.569
5 -	***2:15.874***	**(1)**		***78.66***	***18:10:02.443***

P31 11 George LAWSON

LAP	LAP TIME		DIFF	MPH	TIME OF DAY
1 -	2:28.785		12.112	71.83	18:00:55.056
2 -	2:17.350	(3)	0.677	77.81	18:03:12.406
3 -	***2:16.673***	**(1)**		***78.20***	***18:05:29.079***
4 -	2:17.738		1.065	77.59	18:07:46.817
5 -	2:17.349	(2)	0.676	77.81	18:10:04.166

P32 64 Mitchell BROOKES

LAP	LAP TIME		DIFF	MPH	TIME OF DAY
1 -	2:32.859		15.076	69.92	18:00:59.130
2 -	2:19.780		1.997	76.46	18:03:18.910
3 -	***2:17.783***	**(1)**		***77.57***	***18:05:36.693***
4 -	2:19.552	(3)	1.769	76.58	18:07:56.245
5 -	2:18.837	(2)	1.054	76.98	18:10:15.082

P33 40 Simon SNOWDEN

LAP	LAP TIME		DIFF	MPH	TIME OF DAY
1 -	2:30.652		12.269	70.94	18:00:56.923
2 -	2:19.628	(2)	1.245	76.54	18:03:16.551
3 -	***2:18.383***	**(1)**		***77.23***	***18:05:34.934***
4 -	2:21.181		2.798	75.70	18:07:56.115
5 -	2:19.878	(3)	1.495	76.41	18:10:15.993

P34 25 Grant WALDER

LAP	LAP TIME		DIFF	MPH	TIME OF DAY
1 -	2:32.213		13.406	70.21	18:00:58.484
2 -	2:19.693	(3)	0.886	76.51	18:03:18.177
3 -	2:20.229		1.422	76.21	18:05:38.406
4 -	***2:18.807***	**(1)**		***76.99***	***18:07:57.213***
5 -	2:19.588	(2)	0.781	76.56	18:10:16.801

P35 28 Dan NEMATI

LAP	LAP TIME		DIFF	MPH	TIME OF DAY
1 -	2:38.738		15.518	67.33	18:01:05.009
2 -	2:28.046		4.826	72.19	18:03:33.055
3 -	2:24.529	(3)	1.309	73.95	18:05:57.584
4 -	2:23.312	(2)	0.092	74.57	18:08:20.896
5 -	***2:23.220***	**(1)**		***74.62***	***18:10:44.116***

DIFF = Difference To Personal Best Lap

P36 185 Andrew KITE

LAP	LAP TIME		DIFF	MPH	TIME OF DAY
1 -	2:38.874		17.025	67.27	18:01:05.145
2 -	2:28.717		6.868	71.86	18:03:33.862
3 -	2:26.306	(3)	4.457	73.05	18:06:00.168
4 -	***2:21.849***	**(1)**		***75.34***	***18:08:22.017***
5 -	2:23.044	(2)	1.195	74.71	18:10:45.061

P37 59 Danielle COOPER

LAP	LAP TIME		DIFF	MPH	TIME OF DAY
1 -	2:31.930		5.840	70.34	18:00:58.201
2 -	***2:26.090***	**(1)**		***73.16***	***18:03:24.291***
3 -	2:28.465		2.375	71.99	18:05:52.756
4 -	2:26.951	(3)	0.861	72.73	18:08:19.707
5 -	2:26.682	(2)	0.592	72.86	18:10:46.389

P38 78 Peter DAVIS

LAP	LAP TIME		DIFF	MPH	TIME OF DAY
1 -	2:38.335		9.965	67.50	18:01:04.606
2 -	***2:28.370***	**(1)**		***72.03***	***18:03:32.976***
3 -	2:29.949		1.579	71.27	18:06:02.925
4 -	2:28.797	(3)	0.427	71.82	18:08:31.722
5 -	2:28.672	(2)	0.302	71.89	18:11:00.394

P39 49 Rob BEAN

LAP	LAP TIME		DIFF	MPH	TIME OF DAY
1 -	2:23.177	(3)	9.008	74.64	18:00:49.448
2 -	***2:14.169***	**(1)**		***79.66***	***18:03:03.617***
3 -	2:14.178	(2)	0.009	79.65	18:05:17.795

Weather / Track : Cloudy / Dry

Snetterton 300
Circuit Length = 2.9689 miles
Start: 17:58 Flag 18:08 End: 18:11

BMCRC - MRO Championships 2014 - Rnd 8 @ Snetterton 300

BMCRC ThunderbikeUK & Thunderbike Extreme

RACE 8 - GRID - AMENDED

ROW 13	39 64 Mitchell BROOKES	38 115 Harry TRUELOVE	37 49 Rob BEAN
ROW 12	36 78 Peter DAVIS	35 59 Danielle COOPER	34 185 Andrew KITE
ROW 11	33 28 Dan NEMATI	32 25 Grant WALDER	31 40 Simon SNOWDEN
ROW 10	30 11 George LAWSON	29 56 Jason SOILLEUX	28 32 Thomas WILLIAMS
ROW 9	27 20 Jose TOUCEDA	26 169 Verity MILES	25 22 Dave HARVIEK
ROW 8	24 5 Nick BISHOP	23 45 Paul BRYANT	22 137 Stephen WILSON
ROW 7	21 39 Rob WILLIAMS	20 81 Malvern MAY	19 254 Rick WINDAS
ROW 6	18 55 Michael COPLEY	17 35 Tyler WALSH	16 31 Marcus NEWALL
ROW 5	15 116 Tom SCHOFIELD	14 85 James ROBINSON	13 65 Ian SOILLEUX
ROW 4	12 98 Thomas KIY	11 173 Sarah JORDAN	10 4 David ABRAHAM
ROW 3	9 3 Steve PALMER	8 1 Adam NELSON	7 74 Joe MORPHETT
ROW 2	6 38 Daniel LAWLOR	5 140 Dave SHELVEY	4 44 Denzil DAVIES
ROW 1	3 97 Ben GALLAWAY	2 76 Jason BYARD	1 158 Seb KELLY

Pole

Snetterton 300
Circuit Length = 2.9689 miles

These results are provisional until the conclusion of any judicial and technical matters.

Clerk Of Course :		Timekeeper :

Results can be found at www.tsl-timing.com

Printed - 18:44 Saturday, 06 September 2014

BMCRC - MRO Championships 2014 - Rnd 8 @ Snetterton 300

BMCRC ThunderbikeUK & Thunderbike Extreme

RACE 8 - CLASSIFICATION

POS	NO	CL	PIC	NAME	R	ENTRY	LAPS	TIME	GAP	DIFF	MPH	BEST	ON
1	**97**	E	1	Ben GALLAWAY		Yamaha - Cornerstone Garage	**7**	14:15.409			87.46	**2:00.560**	7
2	**76**	E	2	Jason BYARD		Suzuki - May Constuction	**7**	14:15.521	**0.112**	0.112	87.45	**2:00.894**	6
3	**44**	E	3	Denzil DAVIES		Yamaha -	**7**	14:24.661	**9.252**	9.140	86.52	**2:01.572**	5
4	**140**	E	4	Dave SHELVEY		Suzuki - Seton Tuning	**7**	14:25.950	**10.541**	1.289	86.39	**2:01.725**	6
5	**38**	E	5	Daniel LAWLOR		Suzuki - May Constuction	**7**	14:37.011	**21.602**	11.061	85.30	**2:01.873**	5
6	**74**	E	6	Joe MORPHETT	R	Yamaha -	**7**	14:51.774	**36.365**	14.763	83.89	**2:05.506**	7
7	**1**		1	Adam NELSON		Ducati - Desmowerx	**7**	14:53.867	**38.458**	2.093	83.69	**2:05.829**	6
8	**3**		2	Steve PALMER		Kawasaki -	**7**	14:54.492	**39.083**	0.625	83.64	**2:05.664**	4
9	**98**	E	7	Thomas KIY	R	Kawasaki -	**7**	14:54.956	**39.547**	0.464	83.59	**2:06.393**	7
10	**4**	E	8	David ABRAHAM		Aprilia - Cambridge M/C	**7**	14:55.660	**40.251**	0.704	83.53	**2:06.767**	6
11	**173**	E	9	Sarah JORDAN		Ducati - Steve Jordan M/C	**7**	14:56.882	**41.473**	1.222	83.41	**2:06.567**	3
12	**116**		3	Tom SCHOFIELD		Kawasaki - L&S Interiors	**7**	15:07.173	**51.764**	10.291	82.47	**2:07.994**	2
13	**115**		4	Harry TRUELOVE		Suzuki -	**7**	15:13.340	**57.931**	6.167	81.91	**2:07.805**	6
14	**31**		5	Marcus NEWALL		Suzuki -	**7**	15:19.162	**1:03.753**	5.822	81.39	**2:09.160**	7
15	**35**		6	Tyler WALSH		Suzuki - GBR Powerlines	**7**	15:19.351	**1:03.942**	0.189	81.37	**2:09.587**	7
16	**39**	E	10	Rob WILLIAMS		Suzuki -	**7**	15:22.972	**1:07.563**	3.621	81.06	**2:07.695**	6
17	**65**	E	11	Ian SOILLEUX		Suzuki -	**7**	15:26.104	**1:10.695**	3.132	80.78	**2:09.986**	2
18	**85**	E	12	James ROBINSON		Ducati - Claire Palastanga Ceramics	**7**	15:34.609	**1:19.200**	8.505	80.05	**2:10.707**	7
19	**43**		7	Colin WALKEY		Kawasaki - ELP Racing	**7**	15:35.468	**1:20.059**	0.859	79.97	**2:10.978**	7
20	**254**	E	13	Rick WINDAS		Ducati - Army Medical Services	**7**	15:35.626	**1:20.217**	0.158	79.96	**2:11.058**	7
21	**81**		8	Malvern MAY		Ducati -	**7**	15:38.568	**1:23.159**	2.942	79.71	**2:12.058**	7
22	**22**		9	Dave HARVIEK		Ducati - SW Roofing	**7**	15:41.480	**1:26.071**	2.912	79.46	**2:11.987**	7
23	**137**		10	Stephen WILSON		Suzuki -	**7**	15:41.894	**1:26.485**	0.414	79.43	**2:09.290**	7
24	**20**		11	Jose TOUCEDA		Suzuki - Cell2.com	**7**	15:45.204	**1:29.795**	3.310	79.15	**2:11.934**	3
25	**45**	E	14	Paul BRYANT		Honda -	**7**	16:00.779	**1:45.370**	15.575	77.87	**2:14.461**	6
26	**169**		12	Verity MILES		Suzuki - Bike Shop-Long Eaton	**7**	16:01.676	**1:46.267**	0.897	77.79	**2:14.159**	7
27	**40**		13	Simon SNOWDEN		Ducati - Wheels Motorcycles	**7**	16:02.262	**1:46.853**	0.586	77.75	**2:13.578**	7
28	**11**		14	George LAWSON		Suzuki -	**7**	16:05.457	**1:50.048**	3.195	77.49	**2:15.625**	6
29	**56**		15	Jason SOILLEUX		Suzuki -	**7**	16:15.566	**2:00.157**	10.109	76.69	**2:16.141**	3
30	**25**		16	Grant WALDER		Suzuki -	**7**	16:15.926	**2:00.517**	0.360	76.66	**2:17.000**	2
31	**64**	E	15	Mitchell BROOKES	R	Ducati -	**7**	16:17.888	**2:02.479**	1.962	76.50	**2:16.976**	3
32	**32**		17	Thomas WILLIAMS		Honda -	**7**	16:32.084	**2:16.675**	14.196	75.41	**2:18.882**	2
33	**28**	E	16	Dan NEMATI	R	Yamaha -	**6**	14:28.895	**1 Lap**	1 Lap	73.80	**2:21.365**	6
34	**185**		18	Andrew KITE	R	Ducati - Finology Ltd	**6**	14:30.148	**1 Lap**	1.253	73.69	**2:21.843**	5
35	**59**		19	Danielle COOPER		Kawasaki -	**6**	14:31.520	**1 Lap**	1.372	73.58	**2:22.151**	6
36	**78**		20	Peter DAVIS	R	Ducati -	**6**	14:45.651	**1 Lap**	14.131	72.40	**2:24.089**	6

NOT CLASSIFIED

DNF	**5**	E		Nick BISHOP		Suzuki -	**6**	13:32.125	**1 Lap**		78.96	**2:11.735**	2
DNF	**55**	E		Michael COPLEY	R	Yamaha -	**3**	6:46.499	**4 Laps**	3 Laps	78.87	**2:11.582**	2
DNF	**49**	E		Rob BEAN		Suzuki -	**3**	7:00.347	**4 Laps**	13.848	76.28	**2:14.516**	3

FASTEST LAP

97	E	Ben GALLAWAY	Yamaha - Cornerstone Garage	**7**	2:00.560	88.65 mph	142.67 kph
3		Steve PALMER	Kawasaki -	**4**	2:05.664	85.05 mph	136.87 kph

Weather / Track : Cloudy / Dry

These results are provisional until the conclusion of any judicial and technical matters.

Snetterton 300
Circuit Length = 2.9689 miles
Start: 12:40 Flag 12:54 End: 12:57

Clerk Of Course :		Timekeeper :

Results can be found at www.tsl-timing.com

Printed - 12:57 Sunday, 07 September 2014

BMCRC - MRO Championships 2014 - Rnd 8 @ Snetterton 300

BMCRC ThunderbikeUK & Thunderbike Extreme

RACE 8 - LAP CHART

LAP 1 @ 12:42:52.343

NO	BEHIND	LAP TIME
76		2:06.836
97	0.540	2:07.376
140	2.479	2:09.315
44	2.568	2:09.404
38	2.717	2:09.553
74	5.338	2:12.174
4	5.735	2:12.571
98	6.560	2:13.396
1	6.679	2:13.515
173	7.205	2:14.041
3	7.300	2:14.136
116	9.094	2:15.930
65	10.246	2:17.082
31	11.345	2:18.181
35	11.545	2:18.381
85	12.201	2:19.037
81	13.667	2:20.503
137	13.734	2:20.570
115	14.323	2:21.159
39	14.920	2:21.756
55	15.667	2:22.503
5	16.006	2:22.842
22	16.640	2:23.476
254	16.885	2:23.721
43	17.374	2:24.210
20	17.624	2:24.460
45	19.505	2:26.341
40	20.269	2:27.105
11	20.309	2:27.145
169	21.091	2:27.927
25	22.112	2:28.948
64	22.918	2:29.754
49	23.536	2:30.372
32	23.668	2:30.504
56	24.814	2:31.650
28	25.730	2:32.566
59	27.811	2:34.647
185	30.389	2:37.225
78	31.025	2:37.861

LAP 2 @ 12:44:54.093

NO	BEHIND	LAP TIME
76		2:01.750
97	0.372	2:01.582
44	3.270	2:02.452
140	4.439	2:03.710
38	4.661	2:03.694
74	10.770	2:07.182
4	11.126	2:07.141
98	11.984	2:07.174
1	12.455	2:07.526
3	13.361	2:07.811
173	13.466	2:08.011
116	15.338	2:07.994
65	18.482	2:09.986
35	19.593	2:09.798
115	20.721	2:08.148
31	21.622	2:12.027
85	23.719	2:13.268
39	23.856	2:10.686
137	24.320	2:12.336
55	25.499	2:11.582
81	25.589	2:13.672
5	25.991	2:11.735
254	26.976	2:11.841
22	27.100	2:12.210
43	27.653	2:12.029
20	28.463	2:12.589
45	34.452	2:16.697
11	35.569	2:17.010
40	35.745	2:17.226
169	36.410	2:17.069
49	37.245	2:15.459
25	37.362	2:17.000
64	39.839	2:18.671
32	40.800	2:18.882
56	41.475	2:18.411
28	45.541	2:21.561
59	48.383	2:22.322
185	51.812	2:23.173
78	55.052	2:25.777

LAP 3 @ 12:46:56.381

NO	BEHIND	LAP TIME
76		2:02.288
97	0.146	2:02.062
44	3.612	2:02.630
140	4.967	2:02.816
38	5.218	2:02.845
74	15.376	2:06.894
4	15.762	2:06.924
98	16.325	2:06.629
1	16.754	2:06.587
173	17.745	2:06.567
3	18.801	2:07.728
116	21.768	2:08.718
115	26.371	2:07.938
65	26.399	2:10.205
35	27.307	2:10.002
31	28.975	2:09.641
85	33.632	2:12.201
39	34.597	2:13.029
137	35.320	2:13.288
55	35.625	2:12.414
5	35.638	2:11.935
254	36.114	2:11.426
81	36.273	2:12.972
43	36.718	2:11.353
22	36.844	2:12.032
20	38.109	2:11.934
45	48.657	2:16.493
11	49.303	2:16.022
40	49.407	2:15.950
49	49.473	2:14.516
169	50.594	2:16.472
25	52.884	2:17.810
64	54.527	2:16.976
56	55.328	2:16.141
32	58.845	2:20.333
28	1:07.259	2:24.006
59	1:09.418	2:23.323
185	1:11.617	2:22.093
78	1:19.093	2:26.329

LAP 4 @ 12:48:57.708

NO	BEHIND	LAP TIME
76		2:01.327
97	0.327	2:01.508
44	4.338	2:02.053
140	6.206	2:02.566
38	6.669	2:02.778
74	21.199	2:07.150
4	21.728	2:07.293
98	22.128	2:07.130
1	22.571	2:07.144
3	23.138	2:05.664
173	23.528	2:07.110
116	29.237	2:08.796
115	33.339	2:08.295
65	36.635	2:11.563
35	36.976	2:10.996
31	37.618	2:09.970
85	44.456	2:12.151
39	44.585	2:11.315
137	44.595	2:10.602
5	47.674	2:13.363
254	48.425	2:13.638
43	48.528	2:13.137
81	49.403	2:14.457
20	49.743	2:12.961
22	53.034	2:17.517
45	1:04.341	2:17.011
11	1:04.589	2:16.613
169	1:05.589	2:16.322
40	1:05.942	2:17.862
25	1:09.378	2:17.821
64	1:11.097	2:17.897
56	1:11.679	2:17.678
32	1:18.448	2:20.930
28	1:30.766	2:24.834
59	1:32.258	2:24.167
185	1:33.653	2:23.363
78	1:44.548	2:26.782

LAP 5 @ 12:50:58.692

NO	BEHIND	LAP TIME
76		2:00.984
97	0.317	2:00.974
44	4.926	2:01.572
140	7.041	2:01.819
38	7.558	2:01.873
74	27.278	2:07.063
4	27.758	2:07.014
98	28.557	2:07.413
1	28.857	2:07.270
3	29.029	2:06.875
173	30.087	2:07.543
116	36.576	2:08.323
115	40.427	2:08.072
65	46.231	2:10.580
35	46.296	2:10.304
31	47.653	2:11.019
39	54.298	2:10.697
137	58.697	2:15.086
85	59.113	2:15.641
5	59.300	2:12.610
43	59.985	2:12.441
254	1:00.205	2:12.764
81	1:00.930	2:12.511
20	1:02.265	2:13.506
22	1:04.092	2:12.042
45	1:18.063	2:14.706
169	1:19.624	2:15.019
11	1:19.843	2:16.238
40	1:20.368	2:15.410
25	1:26.015	2:17.621
64	1:28.094	2:17.981
56	1:28.741	2:18.046
32	1:37.133	2:19.669
28	1:54.345	2:24.563
185	1:54.512	2:21.843
59	1:56.184	2:24.910

LAP 6 @ 12:52:59.586

NO	BEHIND	LAP TIME
76		2:00.894
97	0.770	2:01.347
44	7.139	2:03.107
78	1 Lap	2:24.813
140	7.872	2:01.725
38	12.878	2:06.214
74	32.189	2:05.805
4	33.631	2:06.767
1	33.792	2:05.829
98	34.484	2:06.821
3	34.643	2:06.508
173	35.877	2:06.684
116	43.918	2:08.236
115	47.338	2:07.805
35	55.685	2:10.283
31	55.923	2:09.164
39	1:01.099	2:07.695
65	1:01.149	2:15.812
85	1:09.823	2:11.604
43	1:10.411	2:11.320
254	1:10.489	2:11.178
81	1:12.431	2:12.395
22	1:15.414	2:12.216
20	1:15.529	2:14.158
5	1:18.046	2:19.640
137	1:18.525	2:20.722
45	1:31.630	2:14.461
169	1:33.438	2:14.708
11	1:34.574	2:15.625
40	1:34.605	2:15.131
25	1:43.430	2:18.309
56	1:45.090	2:17.243
64	1:45.191	2:17.991
32	1:56.727	2:20.488

LAP 7 @ 12:55:00.916

NO	BEHIND	LAP TIME
97		2:00.560
76	0.112	2:01.442
44	9.252	2:03.443
140	10.541	2:03.999
28	1 Lap	2:21.365
185	1 Lap	2:22.451
59	1 Lap	2:22.151
38	21.602	2:10.054
78	1 Lap	2:24.089
74	36.365	2:05.506
1	38.458	2:05.996
3	39.083	2:05.770
98	39.547	2:06.393
4	40.251	2:07.950
173	41.473	2:06.926
116	51.764	2:09.176
115	57.931	2:11.923
31	1:03.753	2:09.160
35	1:03.942	2:09.587
39	1:07.563	2:07.794
65	1:10.695	2:10.876
85	1:19.200	2:10.707
43	1:20.059	2:10.978
254	1:20.217	2:11.058
81	1:23.159	2:12.058
22	1:26.071	2:11.987
137	1:26.485	2:09.290
20	1:29.795	2:15.596
45	1:45.370	2:15.070
169	1:46.267	2:14.159
40	1:46.853	2:13.578
11	1:50.048	2:16.804
56	2:00.157	2:16.397
25	2:00.517	2:18.417
64	2:02.479	2:18.618
32	2:16.675	2:21.278

Weather / Track : Cloudy / Dry

Snetterton 300
Circuit Length = 2.9689 miles
Start: 12:40 Flag 12:54 End: 12:57

Results can be found at www.tsl-timing.com

Printed - 12:59 Sunday, 07 September 2014

BMCRC - MRO Championships 2014 - Rnd 8 @ Snetterton 300

BMCRC ThunderbikeUK & Thunderbike Extreme

RACE 8 - LAP ANALYSIS

DIFF = Difference To Personal Best Lap

P1 97 Ben GALLAWAY

LAP	LAP TIME		DIFF	MPH	TIME OF DAY
1 -	2:07.376		6.816	83.90	12:42:52.883
2 -	2:01.582		1.022	87.90	12:44:54.465
3 -	2:02.062		1.502	87.56	12:46:56.527
4 -	2:01.508		0.948	87.96	12:48:58.035
5 -	2:00.974	(2)	0.414	88.35	12:50:59.009
6 -	2:01.347	(3)	0.787	88.07	12:53:00.356
7 -	***2:00.560***	**(1)**		***88.65***	***12:55:00.916***

P2 76 Jason BYARD

LAP	LAP TIME		DIFF	MPH	TIME OF DAY
1 -	2:06.836		5.942	84.26	12:42:52.343
2 -	2:01.750		0.856	87.78	12:44:54.093
3 -	2:02.288		1.394	87.40	12:46:56.381
4 -	2:01.327	(3)	0.433	88.09	12:48:57.708
5 -	2:00.984	(2)	0.090	88.34	12:50:58.692
6 -	***2:00.894***	**(1)**		***88.40***	***12:52:59.586***
7 -	2:01.442		0.548	88.00	12:55:01.028

P3 44 Denzil DAVIES

LAP	LAP TIME		DIFF	MPH	TIME OF DAY
1 -	2:09.404		7.832	82.59	12:42:54.911
2 -	2:02.452	(3)	0.880	87.28	12:44:57.363
3 -	2:02.630		1.058	87.15	12:46:59.993
4 -	2:02.053	(2)	0.481	87.56	12:49:02.046
5 -	***2:01.572***	**(1)**		***87.91***	***12:51:03.618***
6 -	2:03.107		1.535	86.81	12:53:06.725
7 -	2:03.443		1.871	86.58	12:55:10.168

P4 140 Dave SHELVEY

LAP	LAP TIME		DIFF	MPH	TIME OF DAY
1 -	2:09.315		7.590	82.65	12:42:54.822
2 -	2:03.710		1.985	86.39	12:44:58.532
3 -	2:02.816		1.091	87.02	12:47:01.348
4 -	2:02.566	(3)	0.841	87.20	12:49:03.914
5 -	2:01.819	(2)	0.094	87.73	12:51:05.733
6 -	***2:01.725***	**(1)**		***87.80***	***12:53:07.458***
7 -	2:03.999		2.274	86.19	12:55:11.457

P5 38 Daniel LAWLOR

LAP	LAP TIME		DIFF	MPH	TIME OF DAY
1 -	2:09.553		7.680	82.49	12:42:55.060
2 -	2:03.694		1.821	86.40	12:44:58.754
3 -	2:02.845	(3)	0.972	87.00	12:47:01.599
4 -	2:02.778	(2)	0.905	87.05	12:49:04.377
5 -	***2:01.873***	**(1)**		***87.69***	***12:51:06.250***
6 -	2:06.214		4.341	84.68	12:53:12.464
7 -	2:10.054		8.181	82.18	12:55:22.518

P6 74 Joe MORPHETT

LAP	LAP TIME		DIFF	MPH	TIME OF DAY
1 -	2:12.174		6.668	80.86	12:42:57.681
2 -	2:07.182		1.676	84.03	12:45:04.863
3 -	2:06.894	(3)	1.388	84.22	12:47:11.757
4 -	2:07.150		1.644	84.05	12:49:18.907
5 -	2:07.063		1.557	84.11	12:51:25.970
6 -	2:05.805	(2)	0.299	84.95	12:53:31.775
7 -	***2:05.506***	**(1)**		***85.15***	***12:55:37.281***

DIFF = Difference To Personal Best Lap

P7 1 Adam NELSON

LAP	LAP TIME		DIFF	MPH	TIME OF DAY
1 -	2:13.515		7.686	80.05	12:42:59.022
2 -	2:07.526		1.697	83.81	12:45:06.548
3 -	2:06.587	(3)	0.758	84.43	12:47:13.135
4 -	2:07.144		1.315	84.06	12:49:20.279
5 -	2:07.270		1.441	83.97	12:51:27.549
6 -	***2:05.829***	**(1)**		***84.94***	***12:53:33.378***
7 -	2:05.996	(2)	0.167	84.82	12:55:39.374

P8 3 Steve PALMER

LAP	LAP TIME		DIFF	MPH	TIME OF DAY
1 -	2:14.136		8.472	79.68	12:42:59.643
2 -	2:07.811		2.147	83.62	12:45:07.454
3 -	2:07.728		2.064	83.67	12:47:15.182
4 -	***2:05.664***	**(1)**		***85.05***	***12:49:20.846***
5 -	2:06.875		1.211	84.24	12:51:27.721
6 -	2:06.508	(3)	0.844	84.48	12:53:34.229
7 -	2:05.770	(2)	0.106	84.98	12:55:39.999

P9 98 Thomas KIY

LAP	LAP TIME		DIFF	MPH	TIME OF DAY
1 -	2:13.396		7.003	80.12	12:42:58.903
2 -	2:07.174		0.781	84.04	12:45:06.077
3 -	2:06.629	(2)	0.236	84.40	12:47:12.706
4 -	2:07.130		0.737	84.07	12:49:19.836
5 -	2:07.413		1.020	83.88	12:51:27.249
6 -	2:06.821	(3)	0.428	84.27	12:53:34.070
7 -	***2:06.393***	**(1)**		***84.56***	***12:55:40.463***

P10 4 David ABRAHAM

LAP	LAP TIME		DIFF	MPH	TIME OF DAY
1 -	2:12.571		5.804	80.62	12:42:58.078
2 -	2:07.141		0.374	84.06	12:45:05.219
3 -	2:06.924	(2)	0.157	84.20	12:47:12.143
4 -	2:07.293		0.526	83.96	12:49:19.436
5 -	2:07.014	(3)	0.247	84.14	12:51:26.450
6 -	***2:06.767***	**(1)**		***84.31***	***12:53:33.217***
7 -	2:07.950		1.183	83.53	12:55:41.167

P11 173 Sarah JORDAN

LAP	LAP TIME		DIFF	MPH	TIME OF DAY
1 -	2:14.041		7.474	79.73	12:42:59.548
2 -	2:08.011		1.444	83.49	12:45:07.559
3 -	***2:06.567***	**(1)**		***84.44***	***12:47:14.126***
4 -	2:07.110		0.543	84.08	12:49:21.236
5 -	2:07.543		0.976	83.79	12:51:28.779
6 -	2:06.684	(2)	0.117	84.36	12:53:35.463
7 -	2:06.926	(3)	0.359	84.20	12:55:42.389

P12 116 Tom SCHOFIELD

LAP	LAP TIME		DIFF	MPH	TIME OF DAY
1 -	2:15.930		7.936	78.62	12:43:01.437
2 -	***2:07.994***	**(1)**		***83.50***	***12:45:09.431***
3 -	2:08.718		0.724	83.03	12:47:18.149
4 -	2:08.796		0.802	82.98	12:49:26.945
5 -	2:08.323	(3)	0.329	83.29	12:51:35.268
6 -	2:08.236	(2)	0.242	83.34	12:53:43.504

Weather / Track : Cloudy / Dry

Snetterton 300
Circuit Length = 2.9689 miles
Start: 12:40 Flag 12:54 End: 12:57

BMCRC - MRO Championships 2014 - Rnd 8 @ Snetterton 300

BMCRC ThunderbikeUK & Thunderbike Extreme

RACE 8 - LAP ANALYSIS

DIFF = Difference To Personal Best Lap

7 -	2:09.176	1.182	82.74	12:55:52.680

P13 115 Harry TRUELOVE

LAP	LAP TIME	DIFF	MPH	TIME OF DAY
1 -	2:21.159	13.354	75.71	12:43:06.666
2 -	2:08.148	0.343	83.40	12:45:14.814
3 -	2:07.938 **(2)**	0.133	83.54	12:47:22.752
4 -	2:08.295	0.490	83.30	12:49:31.047
5 -	2:08.072 **(3)**	0.267	83.45	12:51:39.119
6 -	***2:07.805*** **(1)**		***83.62***	***12:53:46.924***
7 -	2:11.923	4.118	81.01	12:55:58.847

P14 31 Marcus NEWALL

LAP	LAP TIME	DIFF	MPH	TIME OF DAY
1 -	2:18.181	9.021	77.34	12:43:03.688
2 -	2:12.027	2.867	80.95	12:45:15.715
3 -	2:09.641 **(3)**	0.481	82.44	12:47:25.356
4 -	2:09.970	0.810	82.23	12:49:35.326
5 -	2:11.019	1.859	81.57	12:51:46.345
6 -	2:09.164 **(2)**	0.004	82.74	12:53:55.509
7 -	***2:09.160*** **(1)**		***82.75***	***12:56:04.669***

P15 35 Tyler WALSH

LAP	LAP TIME	DIFF	MPH	TIME OF DAY
1 -	2:18.381	8.794	77.23	12:43:03.888
2 -	2:09.798 **(2)**	0.211	82.34	12:45:13.686
3 -	2:10.002 **(3)**	0.415	82.21	12:47:23.688
4 -	2:10.996	1.409	81.59	12:49:34.684
5 -	2:10.304	0.717	82.02	12:51:44.988
6 -	2:10.283	0.696	82.03	12:53:55.271
7 -	***2:09.587*** **(1)**		***82.47***	***12:56:04.858***

P16 39 Rob WILLIAMS

LAP	LAP TIME	DIFF	MPH	TIME OF DAY
1 -	2:21.756	14.061	75.39	12:43:07.263
2 -	2:10.686 **(3)**	2.991	81.78	12:45:17.949
3 -	2:13.029	5.334	80.34	12:47:30.978
4 -	2:11.315	3.620	81.39	12:49:42.293
5 -	2:10.697	3.002	81.77	12:51:52.990
6 -	***2:07.695*** **(1)**		***83.70***	***12:54:00.685***
7 -	2:07.794 **(2)**	0.099	83.63	12:56:08.479

P17 65 Ian SOILLEUX

LAP	LAP TIME	DIFF	MPH	TIME OF DAY
1 -	2:17.082	7.096	77.96	12:43:02.589
2 -	***2:09.986*** **(1)**		***82.22***	***12:45:12.575***
3 -	2:10.205 **(2)**	0.219	82.08	12:47:22.780
4 -	2:11.563	1.577	81.23	12:49:34.343
5 -	2:10.580 **(3)**	0.594	81.85	12:51:44.923
6 -	2:15.812	5.826	78.69	12:54:00.735
7 -	2:10.876	0.890	81.66	12:56:11.611

P18 85 James ROBINSON

LAP	LAP TIME	DIFF	MPH	TIME OF DAY
1 -	2:19.037	8.330	76.87	12:43:04.544
2 -	2:13.268	2.561	80.19	12:45:17.812
3 -	2:12.201	1.494	80.84	12:47:30.013
4 -	2:12.151 **(3)**	1.444	80.87	12:49:42.164
5 -	2:15.641	4.934	78.79	12:51:57.805

DIFF = Difference To Personal Best Lap

6 -	2:11.604 **(2)**	0.897	81.21	12:54:09.409
7 -	***2:10.707*** **(1)**		***81.77***	***12:56:20.116***

P19 43 Colin WALKEY

LAP	LAP TIME	DIFF	MPH	TIME OF DAY
1 -	2:24.210	13.232	74.11	12:43:09.717
2 -	2:12.029	1.051	80.95	12:45:21.746
3 -	2:11.353 **(3)**	0.375	81.36	12:47:33.099
4 -	2:13.137	2.159	80.27	12:49:46.236
5 -	2:12.441	1.463	80.70	12:51:58.677
6 -	2:11.320 **(2)**	0.342	81.38	12:54:09.997
7 -	***2:10.978*** **(1)**		***81.60***	***12:56:20.975***

P20 254 Rick WINDAS

LAP	LAP TIME	DIFF	MPH	TIME OF DAY
1 -	2:23.721	12.663	74.36	12:43:09.228
2 -	2:11.841	0.783	81.06	12:45:21.069
3 -	2:11.426 **(3)**	0.368	81.32	12:47:32.495
4 -	2:13.638	2.580	79.97	12:49:46.133
5 -	2:12.764	1.706	80.50	12:51:58.897
6 -	2:11.178 **(2)**	0.120	81.47	12:54:10.075
7 -	***2:11.058*** **(1)**		***81.55***	***12:56:21.133***

P21 81 Malvern MAY

LAP	LAP TIME	DIFF	MPH	TIME OF DAY
1 -	2:20.503	8.445	76.06	12:43:06.010
2 -	2:13.672	1.614	79.95	12:45:19.682
3 -	2:12.972	0.914	80.37	12:47:32.654
4 -	2:14.457	2.399	79.49	12:49:47.111
5 -	2:12.511 **(3)**	0.453	80.65	12:51:59.622
6 -	2:12.395 **(2)**	0.337	80.72	12:54:12.017
7 -	***2:12.058*** **(1)**		***80.93***	***12:56:24.075***

P22 22 Dave HARVIEK

LAP	LAP TIME	DIFF	MPH	TIME OF DAY
1 -	2:23.476	11.489	74.49	12:43:08.983
2 -	2:12.210	0.223	80.84	12:45:21.193
3 -	2:12.032 **(2)**	0.045	80.95	12:47:33.225
4 -	2:17.517	5.530	77.72	12:49:50.742
5 -	2:12.042 **(3)**	0.055	80.94	12:52:02.784
6 -	2:12.216	0.229	80.83	12:54:15.000
7 -	***2:11.987*** **(1)**		***80.97***	***12:56:26.987***

P23 137 Stephen WILSON

LAP	LAP TIME	DIFF	MPH	TIME OF DAY
1 -	2:20.570	11.280	76.03	12:43:06.077
2 -	2:12.336 **(3)**	3.046	80.76	12:45:18.413
3 -	2:13.288	3.998	80.18	12:47:31.701
4 -	2:10.602 **(2)**	1.312	81.83	12:49:42.303
5 -	2:15.086	5.796	79.12	12:51:57.389
6 -	2:20.722	11.432	75.95	12:54:18.111
7 -	***2:09.290*** **(1)**		***82.66***	***12:56:27.401***

P24 20 Jose TOUCEDA

LAP	LAP TIME	DIFF	MPH	TIME OF DAY
1 -	2:24.460	12.526	73.98	12:43:09.967
2 -	2:12.589 **(2)**	0.655	80.61	12:45:22.556
3 -	***2:11.934*** **(1)**		***81.01***	***12:47:34.490***
4 -	2:12.961 **(3)**	1.027	80.38	12:49:47.451

Weather / Track : Cloudy / Dry

Snetterton 300
Circuit Length = 2.9689 miles
Start: 12:40 Flag 12:54 End: 12:57

BMCRC - MRO Championships 2014 - Rnd 8 @ Snetterton 300

BMCRC ThunderbikeUK & Thunderbike Extreme

RACE 8 - LAP ANALYSIS

DIFF = Difference To Personal Best Lap

5 -	2:13.506	1.572	80.05	12:52:00.957
6 -	2:14.158	2.224	79.66	12:54:15.115
7 -	2:15.596	3.662	78.82	12:56:30.711

P25 45 Paul BRYANT

LAP	LAP TIME	DIFF	MPH	TIME OF DAY
1 -	2:26.341	11.880	73.03	12:43:11.848
2 -	2:16.697	2.236	78.18	12:45:28.545
3 -	2:16.493	2.032	78.30	12:47:45.038
4 -	2:17.011	2.550	78.00	12:50:02.049
5 -	2:14.706 **(2)**	0.245	79.34	12:52:16.755
6 -	***2:14.461*** **(1)**		***79.48***	***12:54:31.216***
7 -	2:15.070 **(3)**	0.609	79.12	12:56:46.286

P26 169 Verity MILES

LAP	LAP TIME	DIFF	MPH	TIME OF DAY
1 -	2:27.927	13.768	72.25	12:43:13.434
2 -	2:17.069	2.910	77.97	12:45:30.503
3 -	2:16.472	2.313	78.31	12:47:46.975
4 -	2:16.322	2.163	78.40	12:50:03.297
5 -	2:15.019 **(3)**	0.860	79.15	12:52:18.316
6 -	2:14.708 **(2)**	0.549	79.34	12:54:33.024
7 -	***2:14.159*** **(1)**		***79.66***	***12:56:47.183***

P27 40 Simon SNOWDEN

LAP	LAP TIME	DIFF	MPH	TIME OF DAY
1 -	2:27.105	13.527	72.65	12:43:12.612
2 -	2:17.226	3.648	77.88	12:45:29.838
3 -	2:15.950	2.372	78.61	12:47:45.788
4 -	2:17.862	4.284	77.52	12:50:03.650
5 -	2:15.410 **(3)**	1.832	78.93	12:52:19.060
6 -	2:15.131 **(2)**	1.553	79.09	12:54:34.191
7 -	***2:13.578*** **(1)**		***80.01***	***12:56:47.769***

P28 11 George LAWSON

LAP	LAP TIME	DIFF	MPH	TIME OF DAY
1 -	2:27.145	11.520	72.63	12:43:12.652
2 -	2:17.010	1.385	78.00	12:45:29.662
3 -	2:16.022 **(2)**	0.397	78.57	12:47:45.684
4 -	2:16.613	0.988	78.23	12:50:02.297
5 -	2:16.238 **(3)**	0.613	78.45	12:52:18.535
6 -	***2:15.625*** **(1)**		***78.80***	***12:54:34.160***
7 -	2:16.804	1.179	78.12	12:56:50.964

P29 56 Jason SOILLEUX

LAP	LAP TIME	DIFF	MPH	TIME OF DAY
1 -	2:31.650	15.509	70.47	12:43:17.157
2 -	2:18.411	2.270	77.21	12:45:35.568
3 -	***2:16.141*** **(1)**		***78.50***	***12:47:51.709***
4 -	2:17.678	1.537	77.63	12:50:09.387
5 -	2:18.046	1.905	77.42	12:52:27.433
6 -	2:17.243 **(3)**	1.102	77.87	12:54:44.676
7 -	2:16.397 **(2)**	0.256	78.36	12:57:01.073

P30 25 Grant WALDER

LAP	LAP TIME	DIFF	MPH	TIME OF DAY
1 -	2:28.948	11.948	71.75	12:43:14.455
2 -	***2:17.000*** **(1)**		***78.01***	***12:45:31.455***
3 -	2:17.810 **(3)**	0.810	77.55	12:47:49.265

DIFF = Difference To Personal Best Lap

4 -	2:17.821	0.821	77.55	12:50:07.086
5 -	2:17.621 **(2)**	0.621	77.66	12:52:24.707
6 -	2:18.309	1.309	77.27	12:54:43.016
7 -	2:18.417	1.417	77.21	12:57:01.433

P31 64 Mitchell BROOKES

LAP	LAP TIME	DIFF	MPH	TIME OF DAY
1 -	2:29.754	12.778	71.37	12:43:15.261
2 -	2:18.671	1.695	77.07	12:45:33.932
3 -	***2:16.976*** **(1)**		***78.02***	***12:47:50.908***
4 -	2:17.897 **(2)**	0.921	77.50	12:50:08.805
5 -	2:17.981 **(3)**	1.005	77.46	12:52:26.786
6 -	2:17.991	1.015	77.45	12:54:44.777
7 -	2:18.618	1.642	77.10	12:57:03.395

P32 32 Thomas WILLIAMS

LAP	LAP TIME	DIFF	MPH	TIME OF DAY
1 -	2:30.504	11.622	71.01	12:43:16.011
2 -	***2:18.882*** **(1)**		***76.95***	***12:45:34.893***
3 -	2:20.333 **(3)**	1.451	76.16	12:47:55.226
4 -	2:20.930	2.048	75.83	12:50:16.156
5 -	2:19.669 **(2)**	0.787	76.52	12:52:35.825
6 -	2:20.488	1.606	76.07	12:54:56.313
7 -	2:21.278	2.396	75.65	12:57:17.591

P33 28 Dan NEMATI

LAP	LAP TIME	DIFF	MPH	TIME OF DAY
1 -	2:32.566	11.201	70.05	12:43:18.073
2 -	2:21.561 **(2)**	0.196	75.50	12:45:39.634
3 -	2:24.006 **(3)**	2.641	74.21	12:48:03.640
4 -	2:24.834	3.469	73.79	12:50:28.474
5 -	2:24.563	3.198	73.93	12:52:53.037
6 -	***2:21.365*** **(1)**		***75.60***	***12:55:14.402***

P34 185 Andrew KITE

LAP	LAP TIME	DIFF	MPH	TIME OF DAY
1 -	2:37.225	15.382	67.97	12:43:22.732
2 -	2:23.173	1.330	74.65	12:45:45.905
3 -	2:22.093 **(2)**	0.250	75.21	12:48:07.998
4 -	2:23.363	1.520	74.55	12:50:31.361
5 -	***2:21.843*** **(1)**		***75.35***	***12:52:53.204***
6 -	2:22.451 **(3)**	0.608	75.02	12:55:15.655

P35 59 Danielle COOPER

LAP	LAP TIME	DIFF	MPH	TIME OF DAY
1 -	2:34.647	12.496	69.11	12:43:20.154
2 -	2:22.322 **(2)**	0.171	75.09	12:45:42.476
3 -	2:23.323 **(3)**	1.172	74.57	12:48:05.799
4 -	2:24.167	2.016	74.13	12:50:29.966
5 -	2:24.910	2.759	73.75	12:52:54.876
6 -	***2:22.151*** **(1)**		***75.18***	***12:55:17.027***

P36 78 Peter DAVIS

LAP	LAP TIME	DIFF	MPH	TIME OF DAY
1 -	2:37.861	13.772	67.70	12:43:23.368
2 -	2:25.777 **(3)**	1.688	73.31	12:45:49.145
3 -	2:26.329	2.240	73.04	12:48:15.474
4 -	2:26.782	2.693	72.81	12:50:42.256
5 -	2:24.813 **(2)**	0.724	73.80	12:53:07.069

Weather / Track : Cloudy / Dry

Snetterton 300
Circuit Length = 2.9689 miles
Start: 12:40 Flag 12:54 End: 12:57

BMCRC - MRO Championships 2014 - Rnd 8 @ Snetterton 300

BMCRC ThunderbikeUK & Thunderbike Extreme

RACE 8 - LAP ANALYSIS

DIFF = Difference To Personal Best Lap

6 -	***2:24.089*** **(1)**		***74.17***	***12:55:31.158***

P37 5 Nick BISHOP

LAP	LAP TIME		DIFF	MPH	TIME OF DAY
1 -	2:22.842		11.107	74.82	12:43:08.349
2 -	***2:11.735***	**(1)**		***81.13***	***12:45:20.084***
3 -	2:11.935	**(2)**	0.200	81.01	12:47:32.019
4 -	2:13.363		1.628	80.14	12:49:45.382
5 -	2:12.610	**(3)**	0.875	80.59	12:51:57.992
6 -	2:19.640		7.905	76.54	12:54:17.632

P38 55 Michael COPLEY

LAP	LAP TIME		DIFF	MPH	TIME OF DAY
1 -	2:22.503	**(3)**	10.921	75.00	12:43:08.010
2 -	***2:11.582***	**(1)**		***81.22***	***12:45:19.592***
3 -	2:12.414	**(2)**	0.832	80.71	12:47:32.006

P39 49 Rob BEAN

LAP	LAP TIME		DIFF	MPH	TIME OF DAY
1 -	2:30.372	**(3)**	15.856	71.07	12:43:15.879
2 -	2:15.459	**(2)**	0.943	78.90	12:45:31.338
3 -	***2:14.516***	**(1)**		***79.45***	***12:47:45.854***

Weather / Track : Cloudy / Dry

Snetterton 300
Circuit Length = 2.9689 miles
Start: 12:40 Flag 12:54 End: 12:57

BMCRC - MRO Championships 2014 - Rnd 8 @ Snetterton 300

BMCRC ThunderbikeUK & Thunderbike Extreme

RACE 17 - GRID

ROW 13	39 49 Rob BEAN	38 55 Michael COPLEY	37 5 Nick BISHOP
ROW 12	36 78 Peter DAVIS	35 59 Danielle COOPER	34 185 Andrew KITE
ROW 11	33 28 Dan NEMATI	32 32 Thomas WILLIAMS	31 64 Mitchell BROOKES
ROW 10	30 25 Grant WALDER	29 56 Jason SOILLEUX	28 11 George LAWSON
ROW 9	27 40 Simon SNOWDEN	26 169 Verity MILES	25 45 Paul BRYANT
ROW 8	24 20 Jose TOUCEDA	23 137 Stephen WILSON	22 22 Dave HARVIEK
ROW 7	21 81 Malvern MAY	20 254 Rick WINDAS	19 43 Colin WALKEY
ROW 6	18 85 James ROBINSON	17 65 Ian SOILLEUX	16 39 Rob WILLIAMS
ROW 5	15 35 Tyler WALSH	14 31 Marcus NEWALL	13 115 Harry TRUELOVE
ROW 4	12 116 Tom SCHOFIELD	11 173 Sarah JORDAN	10 4 David ABRAHAM
ROW 3	9 98 Thomas KIY	8 3 Steve PALMER	7 1 Adam NELSON
ROW 2	6 74 Joe MORPHETT	5 38 Daniel LAWLOR	4 140 Dave SHELVEY
ROW 1	3 44 Denzil DAVIES	2 76 Jason BYARD	1 97 Ben GALLAWAY

Pole

Snetterton 300
Circuit Length = 2.9689 miles

These results are provisional until the conclusion of any judicial and technical matters.

Clerk Of Course :		Timekeeper :

Results can be found at www.tsl-timing.com

Printed - 13:00 Sunday, 07 September 2014

BMCRC - MRO Championships 2014 - Rnd 8 @ Snetterton 300

BMCRC ThunderbikeUK & Thunderbike Extreme

RACE 17 - CLASSIFICATION

POS	NO	CL	PIC	NAME	R	ENTRY	LAPS	TIME	GAP	DIFF	MPH	BEST	ON
1	**97**	E	1	Ben GALLAWAY		Yamaha - Cornerstone Garage	**7**	14:22.461			86.74	**2:01.439**	3
2	**38**	E	2	Daniel LAWLOR		Suzuki - May Constuction	**7**	14:25.823	**3.362**	3.362	86.41	**2:01.840**	3
3	**140**	E	3	Dave SHELVEY		Suzuki - Seton Tuning	**7**	14:41.860	**19.399**	16.037	84.83	**2:03.565**	2
4	**1**		1	Adam NELSON		Ducati - Desmowerx	**7**	14:55.720	**33.259**	13.860	83.52	**2:05.975**	4
5	**115**		2	Harry TRUELOVE		Suzuki -	**7**	14:56.156	**33.695**	0.436	83.48	**2:06.449**	6
6	**3**		3	Steve PALMER		Kawasaki -	**7**	14:58.194	**35.733**	2.038	83.29	**2:05.888**	2
7	**173**	E	4	Sarah JORDAN		Ducati - Steve Jordan M/C	**7**	15:06.184	**43.723**	7.990	82.56	**2:07.644**	2
8	**4**	E	5	David ABRAHAM		Aprilia - Cambridge M/C	**7**	15:11.631	**49.170**	5.447	82.06	**2:07.792**	2
9	**39**	E	6	Rob WILLIAMS		Suzuki -	**7**	15:15.794	**53.333**	4.163	81.69	**2:08.523**	2
10	**65**	E	7	Ian SOILLEUX		Suzuki -	**7**	15:16.172	**53.711**	0.378	81.66	**2:08.730**	2
11	**31**		4	Marcus NEWALL		Suzuki -	**7**	15:25.578	**1:03.117**	9.406	80.83	**2:10.351**	5
12	**43**		5	Colin WALKEY		Kawasaki - ELP Racing	**7**	15:26.067	**1:03.606**	0.489	80.78	**2:10.264**	5
13	**137**		6	Stephen WILSON		Suzuki -	**7**	15:32.330	**1:09.869**	6.263	80.24	**2:10.472**	7
14	**22**		7	Dave HARVIEK		Ducati - SW Roofing	**7**	15:38.296	**1:15.835**	5.966	79.73	**2:11.660**	3
15	**45**	E	8	Paul BRYANT		Honda -	**7**	15:43.609	**1:21.148**	5.313	79.28	**2:11.875**	7
16	**254**	E	9	Rick WINDAS		Ducati - Army Medical Services	**7**	15:44.086	**1:21.625**	0.477	79.24	**2:11.941**	7
17	**20**		8	Jose TOUCEDA		Suzuki - Cell2.com	**7**	15:55.452	**1:32.991**	11.366	78.30	**2:14.268**	2
18	**40**		9	Simon SNOWDEN		Ducati - Wheels Motorcycles	**7**	15:59.254	**1:36.793**	3.802	77.99	**2:15.034**	3
19	**81**		10	Malvern MAY		Ducati -	**7**	15:59.462	**1:37.001**	0.208	77.97	**2:11.697**	7
20	**56**		11	Jason SOILLEUX		Suzuki -	**7**	16:04.805	**1:42.344**	5.343	77.54	**2:15.385**	2
21	**11**		12	George LAWSON		Suzuki -	**7**	16:13.454	**1:50.993**	8.649	76.85	**2:17.006**	3
22	**32**		13	Thomas WILLIAMS		Honda -	**7**	16:13.750	**1:51.289**	0.296	76.83	**2:15.558**	7
23	**64**	E	10	Mitchell BROOKES	R	Ducati -	**7**	16:21.846	**1:59.385**	8.096	76.19	**2:17.562**	5
24	**25**		14	Grant WALDER		Suzuki -	**7**	16:24.335	**2:01.874**	2.489	76.00	**2:18.472**	4
25	**169**		15	Verity MILES		Suzuki - Bike Shop-Long Eaton	**7**	16:29.242	**2:06.781**	4.907	75.63	**2:18.817**	7
26	**185**		16	Andrew KITE	R	Ducati - Finology Ltd	**6**	14:22.235	**1 Lap**	1 Lap	74.37	**2:21.041**	5
27	**28**	E	11	Dan NEMATI	R	Yamaha -	**6**	14:33.880	**1 Lap**	11.645	73.38	**2:21.714**	5
28	**59**		17	Danielle COOPER		Kawasaki -	**6**	14:38.104	**1 Lap**	4.224	73.03	**2:23.346**	2
29	**78**		18	Peter DAVIS	R	Ducati -	**6**	14:57.757	**1 Lap**	19.653	71.43	**2:25.914**	2

NOT CLASSIFIED

DNF	**44**	E		Denzil DAVIES		Yamaha -	**6**	12:15.561	**1 Lap**		87.18	**2:00.937**	5
DNF	**5**	E		Nick BISHOP		Suzuki -	**6**	13:32.546	**1 Lap**	1:16.985	78.92	**2:11.918**	5
DNF	**76**	E		Jason BYARD		Suzuki - May Constuction	**2**	4:13.069	**5 Laps**	4 Laps	84.46	**2:03.071**	2
DNF	**98**	E		Thomas KIY	R	Kawasaki -	**0**						
DNF	**49**	E		Rob BEAN		Suzuki -	**0**						
DNF	**55**	E		Michael COPLEY	R	Yamaha -	**0**						
DQ	**74**	E		Joe MORPHETT	R	Yamaha -	**0**						

FASTEST LAP

44	E	Denzil DAVIES	Yamaha -	**5**	2:00.937	88.37 mph	142.22 kph
3		Steve PALMER	Kawasaki -	**2**	2:05.888	84.90 mph	136.63 kph

No. 74 - Disqualified for a technical infringement

Snetterton 300
Circuit Length = 2.9689 miles
Start: 16:47 Flag 17:02 End: 17:04

Weather / Track : Cloudy / Dry

These results are provisional until the conclusion of any judicial and technical matters.

Clerk Of Course :		Timekeeper :

Results can be found at www.tsl-timing.com

Printed - 17:23 Sunday, 07 September 2014

BMCRC - MRO Championships 2014 - Rnd 8 @ Snetterton 300

BMCRC ThunderbikeUK & Thunderbike Extreme

RACE 17 - LAP CHART

LAP 1 @ 16:49:55.213

NO	BEHIND	LAP TIME
97		2:09.099
38	0.499	2:09.598
44	0.814	2:09.913
76	0.899	2:09.998
140	1.567	2:10.666
74	3.927	2:13.026
115	5.274	2:14.373
1	6.311	2:15.410
3	6.587	2:15.686
173	7.991	2:17.090
4	8.356	2:17.455
65	8.753	2:17.852
39	9.856	2:18.955
31	10.039	2:19.138
43	11.289	2:20.388
20	13.619	2:22.718
45	13.723	2:22.822
137	13.938	2:23.037
40	13.947	2:23.046
254	14.295	2:23.394
22	15.210	2:24.309
56	16.359	2:25.458
11	17.711	2:26.810
5	19.270	2:28.369
25	19.373	2:28.472
32	21.320	2:30.419
169	21.373	2:30.472
64	21.970	2:31.069
185	24.682	2:33.781
81	24.690	2:33.789
59	25.382	2:34.481
28	25.697	2:34.796
78	27.435	2:36.534

LAP 2 @ 16:51:57.271

NO	BEHIND	LAP TIME
44		2:01.244
97	0.661	2:02.719
38	0.977	2:02.536
76	1.912	2:03.071
140	3.074	2:03.565
74	8.476	2:06.607
3	10.417	2:05.888
115	10.571	2:07.355
1	10.982	2:06.729
173	13.577	2:07.644
4	14.090	2:07.792
65	15.425	2:08.730
39	16.321	2:08.523
31	18.916	2:10.935
43	20.065	2:10.834
20	25.829	2:14.268
137	25.928	2:14.048
45	26.405	2:14.740
22	26.983	2:13.831
254	27.139	2:14.902
40	27.843	2:15.954
56	29.686	2:15.385
5	30.321	2:13.109
11	33.693	2:18.040
25	36.319	2:19.004
32	36.828	2:17.566
169	39.685	2:20.370
64	40.245	2:20.333
81	41.358	2:18.726
185	44.349	2:21.725
59	46.670	2:23.346
28	50.210	2:26.571
78	51.291	2:25.914

LAP 3 @ 16:53:58.555

NO	BEHIND	LAP TIME
44		2:01.284
97	0.816	2:01.439
38	1.533	2:01.840
140	5.580	2:03.790
74	14.860	2:07.668
3	15.342	2:06.209
115	16.036	2:06.749
1	16.856	2:07.158
173	20.508	2:08.215
4	21.675	2:08.869
65	24.008	2:09.867
39	25.219	2:10.182
31	29.082	2:11.450
43	30.091	2:11.310
137	36.461	2:11.817
22	37.359	2:11.660
20	39.292	2:14.747
45	40.189	2:15.068
254	40.625	2:14.770
40	41.593	2:15.034
5	42.270	2:13.233
56	44.966	2:16.564
11	49.415	2:17.006
32	54.576	2:19.032
25	54.734	2:19.699
81	55.371	2:15.297
64	57.694	2:18.733
169	58.942	2:20.541
185	1:05.894	2:22.829
59	1:09.640	2:24.254
28	1:15.095	2:26.169
78	1:16.675	2:26.668

LAP 4 @ 16:55:59.724

NO	BEHIND	LAP TIME
44		2:01.169
97	1.208	2:01.561
38	2.262	2:01.898
140	9.705	2:05.294
74	20.161	2:06.470
3	21.285	2:07.112
115	21.554	2:06.687
1	21.662	2:05.975
173	27.503	2:08.164
4	29.396	2:08.890
65	32.581	2:09.742
39	33.030	2:08.980
31	39.493	2:11.580
43	40.239	2:11.317
137	46.445	2:11.153
22	48.211	2:12.021
45	52.079	2:13.059
254	52.780	2:13.324
20	53.412	2:15.289
5	54.623	2:13.522
40	57.605	2:17.181
56	1:00.438	2:16.641
11	1:05.964	2:17.718
81	1:07.481	2:13.279
32	1:09.641	2:16.234
25	1:12.037	2:18.472
64	1:14.555	2:18.030
169	1:17.179	2:19.406
185	1:25.801	2:21.076
59	1:33.269	2:24.798
28	1:36.689	2:22.763
78	1:45.303	2:29.797

LAP 5 @ 16:58:00.661

NO	BEHIND	LAP TIME
44		2:00.937
97	1.904	2:01.633
38	3.174	2:01.849
140	14.379	2:05.611
1	26.792	2:06.067
74	26.952	2:07.728
3	27.820	2:07.472
115	27.844	2:07.227
173	34.562	2:07.996
4	37.664	2:09.205
65	41.629	2:09.985
39	41.931	2:09.838
31	48.907	2:10.351
43	49.566	2:10.264
137	56.480	2:10.972
22	59.466	2:12.192
45	1:04.131	2:12.989
254	1:05.030	2:13.187
5	1:05.604	2:11.918
20	1:06.851	2:14.376
40	1:12.407	2:15.739
56	1:16.242	2:16.741
81	1:18.905	2:12.361
11	1:23.720	2:18.693
32	1:26.612	2:17.908
25	1:30.156	2:19.056
64	1:31.180	2:17.562
169	1:36.404	2:20.162
185	1:45.905	2:21.041
28	1:57.466	2:21.714
59	1:57.812	2:25.480

LAP 6 @ 17:00:01.675

NO	BEHIND	LAP TIME
44		2:01.014
97	3.296	2:02.406
38	5.709	2:03.549
78	1 Lap	2:29.098
140	19.087	2:05.722
1	32.751	2:06.973
115	33.279	2:06.449
74	33.759	2:07.821
3	34.593	2:07.787
173	41.694	2:08.146
4	45.881	2:09.231
65	50.256	2:09.641
39	51.159	2:10.242
31	58.958	2:11.065
43	59.595	2:11.043
137	1:06.297	2:10.831
22	1:10.203	2:11.751
45	1:16.173	2:13.056
254	1:16.584	2:12.568
5	1:16.985	2:12.395
20	1:21.009	2:15.172
40	1:27.605	2:16.212
81	1:32.204	2:14.313
56	1:32.316	2:17.088
11	1:40.489	2:17.783
32	1:42.631	2:17.033
64	1:48.250	2:18.084
25	1:48.448	2:19.306
169	1:54.864	2:19.474
185	2:06.674	2:21.783

LAP 7 @ 17:02:08.575

NO	BEHIND	LAP TIME
97		2:03.604
38	3.362	2:04.553
28	1 Lap	2:21.867
59	1 Lap	2:25.745
140	19.399	2:07.212
74	32.758	2:05.899
1	33.259	2:07.408
115	33.695	2:07.316
78	1 Lap	2:29.746
3	35.733	2:08.040
173	43.723	2:08.929
4	49.170	2:10.189
39	53.333	2:09.074
65	53.711	2:10.355
31	1:03.117	2:11.059
43	1:03.606	2:10.911
137	1:09.869	2:10.472
22	1:15.835	2:12.532
45	1:21.148	2:11.875
254	1:21.625	2:11.941
20	1:32.991	2:18.882
40	1:36.793	2:16.088
81	1:37.001	2:11.697
56	1:42.344	2:16.928
11	1:50.993	2:17.404
32	1:51.289	2:15.558
64	1:59.385	2:18.035
25	2:01.874	2:20.326
169	2:06.781	2:18.817

Weather / Track : Cloudy / Dry

Snetterton 300
Circuit Length = 2.9689 miles
Start: 16:47 Flag 17:02 End: 17:04

Results can be found at www.tsl-timing.com

Printed - 17:11 Sunday, 07 September 2014

BMCRC - MRO Championships 2014 - Rnd 8 @ Snetterton 300

BMCRC ThunderbikeUK & Thunderbike Extreme

RACE 17 - LAP ANALYSIS

DIFF = Difference To Personal Best Lap

P1 97 Ben GALLAWAY

LAP	LAP TIME		DIFF	MPH	TIME OF DAY
1 -	2:09.099		7.660	82.78	16:49:55.213
2 -	2:02.719		1.280	87.09	16:51:57.932
3 -	***2:01.439***	***(1)***		***88.01***	***16:53:59.371***
4 -	2:01.561	**(2)**	0.122	87.92	16:56:00.932
5 -	2:01.633	**(3)**	0.194	87.87	16:58:02.565
6 -	2:02.406		0.967	87.31	17:00:04.971
7 -	2:03.604		2.165	86.47	17:02:08.575

P2 38 Daniel LAWLOR

LAP	LAP TIME		DIFF	MPH	TIME OF DAY
1 -	2:09.598		7.758	82.47	16:49:55.712
2 -	2:02.536		0.696	87.22	16:51:58.248
3 -	***2:01.840***	***(1)***		***87.72***	***16:54:00.088***
4 -	2:01.898	**(3)**	0.058	87.68	16:56:01.986
5 -	2:01.849	**(2)**	0.009	87.71	16:58:03.835
6 -	2:03.549		1.709	86.50	17:00:07.384
7 -	2:04.553		2.713	85.81	17:02:11.937

P3 140 Dave SHELVEY

LAP	LAP TIME		DIFF	MPH	TIME OF DAY
1 -	2:10.666		7.101	81.79	16:49:56.780
2 -	***2:03.565***	***(1)***		***86.49***	***16:52:00.345***
3 -	2:03.790	**(2)**	0.225	86.34	16:54:04.135
4 -	2:05.294	**(3)**	1.729	85.30	16:56:09.429
5 -	2:05.611		2.046	85.08	16:58:15.040
6 -	2:05.722		2.157	85.01	17:00:20.762
7 -	2:07.212		3.647	84.01	17:02:27.974

P4 74 Joe MORPHETT

LAP	LAP TIME		DIFF	MPH	TIME OF DAY
1 -	2:13.026		7.127	80.34	16:49:59.140
2 -	2:06.607	**(3)**	0.708	84.41	16:52:05.747
3 -	2:07.668		1.769	83.71	16:54:13.415
4 -	2:06.470	**(2)**	0.571	84.51	16:56:19.885
5 -	2:07.728		1.829	83.67	16:58:27.613
6 -	2:07.821		1.922	83.61	17:00:35.434
7 -	***2:05.899***	***(1)***		***84.89***	***17:02:41.333***

P5 1 Adam NELSON

LAP	LAP TIME		DIFF	MPH	TIME OF DAY
1 -	2:15.410		9.435	78.93	16:50:01.524
2 -	2:06.729	**(3)**	0.754	84.33	16:52:08.253
3 -	2:07.158		1.183	84.05	16:54:15.411
4 -	***2:05.975***	***(1)***		***84.84***	***16:56:21.386***
5 -	2:06.067	**(2)**	0.092	84.78	16:58:27.453
6 -	2:06.973		0.998	84.17	17:00:34.426
7 -	2:07.408		1.433	83.88	17:02:41.834

P6 115 Harry TRUELOVE

LAP	LAP TIME		DIFF	MPH	TIME OF DAY
1 -	2:14.373		7.924	79.53	16:50:00.487
2 -	2:07.355		0.906	83.92	16:52:07.842
3 -	2:06.749	**(3)**	0.300	84.32	16:54:14.591
4 -	2:06.687	**(2)**	0.238	84.36	16:56:21.278
5 -	2:07.227		0.778	84.00	16:58:28.505
6 -	***2:06.449***	***(1)***		***84.52***	***17:00:34.954***
7 -	2:07.316		0.867	83.94	17:02:42.270

DIFF = Difference To Personal Best Lap

P7 3 Steve PALMER

LAP	LAP TIME		DIFF	MPH	TIME OF DAY
1 -	2:15.686		9.798	78.77	16:50:01.800
2 -	***2:05.888***	***(1)***		***84.90***	***16:52:07.688***
3 -	2:06.209	**(2)**	0.321	84.68	16:54:13.897
4 -	2:07.112	**(3)**	1.224	84.08	16:56:21.009
5 -	2:07.472		1.584	83.84	16:58:28.481
6 -	2:07.787		1.899	83.63	17:00:36.268
7 -	2:08.040		2.152	83.47	17:02:44.308

P8 173 Sarah JORDAN

LAP	LAP TIME		DIFF	MPH	TIME OF DAY
1 -	2:17.090		9.446	77.96	16:50:03.204
2 -	***2:07.644***	***(1)***		***83.73***	***16:52:10.848***
3 -	2:08.215		0.571	83.36	16:54:19.063
4 -	2:08.164		0.520	83.39	16:56:27.227
5 -	2:07.996	**(2)**	0.352	83.50	16:58:35.223
6 -	2:08.146	**(3)**	0.502	83.40	17:00:43.369
7 -	2:08.929		1.285	82.89	17:02:52.298

P9 4 David ABRAHAM

LAP	LAP TIME		DIFF	MPH	TIME OF DAY
1 -	2:17.455		9.663	77.75	16:50:03.569
2 -	***2:07.792***	***(1)***		***83.63***	***16:52:11.361***
3 -	2:08.869	**(2)**	1.077	82.93	16:54:20.230
4 -	2:08.890	**(3)**	1.098	82.92	16:56:29.120
5 -	2:09.205		1.413	82.72	16:58:38.325
6 -	2:09.231		1.439	82.70	17:00:47.556
7 -	2:10.189		2.397	82.09	17:02:57.745

P10 39 Rob WILLIAMS

LAP	LAP TIME		DIFF	MPH	TIME OF DAY
1 -	2:18.955		10.432	76.91	16:50:05.069
2 -	***2:08.523***	***(1)***		***83.16***	***16:52:13.592***
3 -	2:10.182		1.659	82.10	16:54:23.774
4 -	2:08.980	**(2)**	0.457	82.86	16:56:32.754
5 -	2:09.838		1.315	82.31	16:58:42.592
6 -	2:10.242		1.719	82.06	17:00:52.834
7 -	2:09.074	**(3)**	0.551	82.80	17:03:01.908

P11 65 Ian SOILLEUX

LAP	LAP TIME		DIFF	MPH	TIME OF DAY
1 -	2:17.852		9.122	77.53	16:50:03.966
2 -	***2:08.730***	***(1)***		***83.02***	***16:52:12.696***
3 -	2:09.867		1.137	82.30	16:54:22.563
4 -	2:09.742	**(3)**	1.012	82.37	16:56:32.305
5 -	2:09.985		1.255	82.22	16:58:42.290
6 -	2:09.641	**(2)**	0.911	82.44	17:00:51.931
7 -	2:10.355		1.625	81.99	17:03:02.286

P12 31 Marcus NEWALL

LAP	LAP TIME		DIFF	MPH	TIME OF DAY
1 -	2:19.138		8.787	76.81	16:50:05.252
2 -	2:10.935	**(2)**	0.584	81.62	16:52:16.187
3 -	2:11.450		1.099	81.30	16:54:27.637
4 -	2:11.580		1.229	81.22	16:56:39.217
5 -	***2:10.351***	***(1)***		***81.99***	***16:58:49.568***
6 -	2:11.065		0.714	81.54	17:01:00.633

Weather / Track : Cloudy / Dry

Snetterton 300
Circuit Length = 2.9689 miles
Start: 16:47 Flag 17:02 End: 17:04

BMCRC - MRO Championships 2014 - Rnd 8 @ Snetterton 300

BMCRC ThunderbikeUK & Thunderbike Extreme

RACE 17 - LAP ANALYSIS

DIFF = Difference To Personal Best Lap

7 -	2:11.059 **(3)**	0.708	81.55	17:03:11.692

P13 43 Colin WALKEY

LAP	LAP TIME	DIFF	MPH	TIME OF DAY
1 -	2:20.388	10.124	76.13	16:50:06.502
2 -	2:10.834 **(2)**	0.570	81.69	16:52:17.336
3 -	2:11.310	1.046	81.39	16:54:28.646
4 -	2:11.317	1.053	81.39	16:56:39.963
5 -	***2:10.264*** **(1)**		***82.04***	***16:58:50.227***
6 -	2:11.043	0.779	81.56	17:01:01.270
7 -	2:10.911 **(3)**	0.647	81.64	17:03:12.181

P14 137 Stephen WILSON

LAP	LAP TIME	DIFF	MPH	TIME OF DAY
1 -	2:23.037	12.565	74.72	16:50:09.151
2 -	2:14.048	3.576	79.73	16:52:23.199
3 -	2:11.817	1.345	81.08	16:54:35.016
4 -	2:11.153	0.681	81.49	16:56:46.169
5 -	2:10.972 **(3)**	0.500	81.60	16:58:57.141
6 -	2:10.831 **(2)**	0.359	81.69	17:01:07.972
7 -	***2:10.472*** **(1)**		***81.91***	***17:03:18.444***

P15 22 Dave HARVIEK

LAP	LAP TIME	DIFF	MPH	TIME OF DAY
1 -	2:24.309	12.649	74.06	16:50:10.423
2 -	2:13.831	2.171	79.86	16:52:24.254
3 -	***2:11.660*** **(1)**		***81.17***	***16:54:35.914***
4 -	2:12.021 **(3)**	0.361	80.95	16:56:47.935
5 -	2:12.192	0.532	80.85	16:59:00.127
6 -	2:11.751 **(2)**	0.091	81.12	17:01:11.878
7 -	2:12.532	0.872	80.64	17:03:24.410

P16 45 Paul BRYANT

LAP	LAP TIME	DIFF	MPH	TIME OF DAY
1 -	2:22.822	10.947	74.83	16:50:08.936
2 -	2:14.740	2.865	79.32	16:52:23.676
3 -	2:15.068	3.193	79.13	16:54:38.744
4 -	2:13.059	1.184	80.32	16:56:51.803
5 -	2:12.989 **(2)**	1.114	80.36	16:59:04.792
6 -	2:13.056 **(3)**	1.181	80.32	17:01:17.848
7 -	***2:11.875*** **(1)**		***81.04***	***17:03:29.723***

P17 254 Rick WINDAS

LAP	LAP TIME	DIFF	MPH	TIME OF DAY
1 -	2:23.394	11.453	74.53	16:50:09.508
2 -	2:14.902	2.961	79.22	16:52:24.410
3 -	2:14.770	2.829	79.30	16:54:39.180
4 -	2:13.324	1.383	80.16	16:56:52.504
5 -	2:13.187 **(3)**	1.246	80.24	16:59:05.691
6 -	2:12.568 **(2)**	0.627	80.62	17:01:18.259
7 -	***2:11.941*** **(1)**		***81.00***	***17:03:30.200***

P18 20 Jose TOUCEDA

LAP	LAP TIME	DIFF	MPH	TIME OF DAY
1 -	2:22.718	8.450	74.88	16:50:08.832
2 -	***2:14.268*** **(1)**		***79.60***	***16:52:23.100***
3 -	2:14.747 **(3)**	0.479	79.31	16:54:37.847
4 -	2:15.289	1.021	79.00	16:56:53.136
5 -	2:14.376 **(2)**	0.108	79.53	16:59:07.512

DIFF = Difference To Personal Best Lap

6 -	2:15.172	0.904	79.07	17:01:22.684
7 -	2:18.882	4.614	76.95	17:03:41.566

P19 40 Simon SNOWDEN

LAP	LAP TIME	DIFF	MPH	TIME OF DAY
1 -	2:23.046	8.012	74.71	16:50:09.160
2 -	2:15.954 **(3)**	0.920	78.61	16:52:25.114
3 -	***2:15.034*** **(1)**		***79.15***	***16:54:40.148***
4 -	2:17.181	2.147	77.91	16:56:57.329
5 -	2:15.739 **(2)**	0.705	78.73	16:59:13.068
6 -	2:16.212	1.178	78.46	17:01:29.280
7 -	2:16.088	1.054	78.53	17:03:45.368

P20 81 Malvern MAY

LAP	LAP TIME	DIFF	MPH	TIME OF DAY
1 -	2:33.789	22.092	69.49	16:50:19.903
2 -	2:18.726	7.029	77.04	16:52:38.629
3 -	2:15.297	3.600	78.99	16:54:53.926
4 -	2:13.279 **(3)**	1.582	80.19	16:57:07.205
5 -	2:12.361 **(2)**	0.664	80.74	16:59:19.566
6 -	2:14.313	2.616	79.57	17:01:33.879
7 -	***2:11.697*** **(1)**		***81.15***	***17:03:45.576***

P21 56 Jason SOILLEUX

LAP	LAP TIME	DIFF	MPH	TIME OF DAY
1 -	2:25.458	10.073	73.47	16:50:11.572
2 -	***2:15.385*** **(1)**		***78.94***	***16:52:26.957***
3 -	2:16.564 **(2)**	1.179	78.26	16:54:43.521
4 -	2:16.641 **(3)**	1.256	78.22	16:57:00.162
5 -	2:16.741	1.356	78.16	16:59:16.903
6 -	2:17.088	1.703	77.96	17:01:33.991
7 -	2:16.928	1.543	78.05	17:03:50.919

P22 11 George LAWSON

LAP	LAP TIME	DIFF	MPH	TIME OF DAY
1 -	2:26.810	9.804	72.80	16:50:12.924
2 -	2:18.040	1.034	77.42	16:52:30.964
3 -	***2:17.006*** **(1)**		***78.01***	***16:54:47.970***
4 -	2:17.718 **(3)**	0.712	77.60	16:57:05.688
5 -	2:18.693	1.687	77.06	16:59:24.381
6 -	2:17.783	0.777	77.57	17:01:42.164
7 -	2:17.404 **(2)**	0.398	77.78	17:03:59.568

P23 32 Thomas WILLIAMS

LAP	LAP TIME	DIFF	MPH	TIME OF DAY
1 -	2:30.419	14.861	71.05	16:50:16.533
2 -	2:17.566	2.008	77.69	16:52:34.099
3 -	2:19.032	3.474	76.87	16:54:53.131
4 -	2:16.234 **(2)**	0.676	78.45	16:57:09.365
5 -	2:17.908	2.350	77.50	16:59:27.273
6 -	2:17.033 **(3)**	1.475	77.99	17:01:44.306
7 -	***2:15.558*** **(1)**		***78.84***	***17:03:59.864***

P24 64 Mitchell BROOKES

LAP	LAP TIME	DIFF	MPH	TIME OF DAY
1 -	2:31.069	13.507	70.74	16:50:17.183
2 -	2:20.333	2.771	76.16	16:52:37.516
3 -	2:18.733	1.171	77.04	16:54:56.249
4 -	2:18.030 **(2)**	0.468	77.43	16:57:14.279

Weather / Track : Cloudy / Dry

Snetterton 300
Circuit Length = 2.9689 miles
Start: 16:47 Flag 17:02 End: 17:04

BMCRC - MRO Championships 2014 - Rnd 8 @ Snetterton 300

BMCRC ThunderbikeUK & Thunderbike Extreme

RACE 17 - LAP ANALYSIS

DIFF = Difference To Personal Best Lap

5 -	***2:17.562*** **(1)**			***77.69***	***16:59:31.841***
6 -	2:18.084		0.522	77.40	17:01:49.925
7 -	2:18.035	**(3)**	0.473	77.43	17:04:07.960

P25 25 Grant WALDER

LAP	LAP TIME		DIFF	MPH	TIME OF DAY
1 -	2:28.472		10.000	71.98	16:50:14.586
2 -	2:19.004	**(2)**	0.532	76.89	16:52:33.590
3 -	2:19.699		1.227	76.50	16:54:53.289
4 -	***2:18.472***	**(1)**		***77.18***	***16:57:11.761***
5 -	2:19.056	**(3)**	0.584	76.86	16:59:30.817
6 -	2:19.306		0.834	76.72	17:01:50.123
7 -	2:20.326		1.854	76.16	17:04:10.449

P26 169 Verity MILES

LAP	LAP TIME		DIFF	MPH	TIME OF DAY
1 -	2:30.472		11.655	71.02	16:50:16.586
2 -	2:20.370		1.553	76.14	16:52:36.956
3 -	2:20.541		1.724	76.04	16:54:57.497
4 -	2:19.406	**(2)**	0.589	76.66	16:57:16.903
5 -	2:20.162		1.345	76.25	16:59:37.065
6 -	2:19.474	**(3)**	0.657	76.63	17:01:56.539
7 -	***2:18.817***	**(1)**		***76.99***	***17:04:15.356***

P27 185 Andrew KITE

LAP	LAP TIME		DIFF	MPH	TIME OF DAY
1 -	2:33.781		12.740	69.50	16:50:19.895
2 -	2:21.725	**(3)**	0.684	75.41	16:52:41.620
3 -	2:22.829		1.788	74.83	16:55:04.449
4 -	2:21.076	**(2)**	0.035	75.76	16:57:25.525
5 -	***2:21.041***	**(1)**		***75.77***	***16:59:46.566***
6 -	2:21.783		0.742	75.38	17:02:08.349

P28 28 Dan NEMATI

LAP	LAP TIME		DIFF	MPH	TIME OF DAY
1 -	2:34.796		13.082	69.04	16:50:20.910
2 -	2:26.571		4.857	72.92	16:52:47.481
3 -	2:26.169		4.455	73.12	16:55:13.650
4 -	2:22.763	**(3)**	1.049	74.86	16:57:36.413
5 -	***2:21.714***	**(1)**		***75.42***	***16:59:58.127***
6 -	2:21.867	**(2)**	0.153	75.33	17:02:19.994

P29 59 Danielle COOPER

LAP	LAP TIME		DIFF	MPH	TIME OF DAY
1 -	2:34.481		11.135	69.18	16:50:20.595
2 -	***2:23.346***	**(1)**		***74.56***	***16:52:43.941***
3 -	2:24.254	**(2)**	0.908	74.09	16:55:08.195
4 -	2:24.798	**(3)**	1.452	73.81	16:57:32.993
5 -	2:25.480		2.134	73.46	16:59:58.473
6 -	2:25.745		2.399	73.33	17:02:24.218

P30 78 Peter DAVIS

LAP	LAP TIME		DIFF	MPH	TIME OF DAY
1 -	2:36.534		10.620	68.27	16:50:22.648
2 -	***2:25.914***	**(1)**		***73.24***	***16:52:48.562***
3 -	2:26.668	**(2)**	0.754	72.87	16:55:15.230
4 -	2:29.797		3.883	71.35	16:57:45.027
5 -	2:29.098	**(3)**	3.184	71.68	17:00:14.125
6 -	2:29.746		3.832	71.37	17:02:43.871

DIFF = Difference To Personal Best Lap

P31 44 Denzil DAVIES

LAP	LAP TIME		DIFF	MPH	TIME OF DAY
1 -	2:09.913		8.976	82.27	16:49:56.027
2 -	2:01.244		0.307	88.15	16:51:57.271
3 -	2:01.284		0.347	88.12	16:53:58.555
4 -	2:01.169	**(3)**	0.232	88.20	16:55:59.724
5 -	***2:00.937***	**(1)**		***88.37***	***16:58:00.661***
6 -	2:01.014	**(2)**	0.077	88.32	17:00:01.675

P32 5 Nick BISHOP

LAP	LAP TIME		DIFF	MPH	TIME OF DAY
1 -	2:28.369		16.451	72.03	16:50:14.483
2 -	2:13.109	**(3)**	1.191	80.29	16:52:27.592
3 -	2:13.233		1.315	80.22	16:54:40.825
4 -	2:13.522		1.604	80.04	16:56:54.347
5 -	***2:11.918***	**(1)**		***81.02***	***16:59:06.265***
6 -	2:12.395	**(2)**	0.477	80.72	17:01:18.660

P33 76 Jason BYARD

LAP	LAP TIME		DIFF	MPH	TIME OF DAY
1 -	2:09.998	**(2)**	6.927	82.21	16:49:56.112
2 -	***2:03.071***	**(1)**		***86.84***	***16:51:59.183***

Weather / Track : Cloudy / Dry

Snetterton 300
Circuit Length = 2.9689 miles
Start: 16:47 Flag 17:02 End: 17:04

DFDS SEAWAYS

Kawasaki

Yamaha Past Masters & National Junior Cup & Senior 300 Series

Snetterton 300

6th & 7th September 2014

TSL SPORTS TIMING

TIMING SOLUTIONS LTD

Results Provided by Timing Solutions Ltd

www.tsl-timing.com

BMCRC - MRO Championships 2014 - Rnd 8 @ Snetterton 300

DFDS Seaways Yamaha Past Masters

QUALIFYING - CLASSIFICATION

POS	NO	CL	PIC	NAME	ENTRY	TIME	ON	LAPS	GAP	DIFF	MPH
1	**50**		1	**Graham HIGLETT**	Yamaha - Face to Face Finance	**2:14.395**	6	6			79.52
2	**45**		2	**Peter MOORE**	Yamaha -	**2:14.614**	5	6	**0.219**	0.219	79.39
3	**6**		3	**Matt BARBER**	Yamaha - TGR	**2:14.636**	6	6	**0.241**	0.022	79.38
4	**39**		4	**Dan WRIGHT**	Yamaha - Steve King	**2:15.510**	4	6	**1.115**	0.874	78.87
5	**14**		5	**Doug EDMONDSON**	Yamaha - Wave Racing	**2:15.821**	4	6	**1.426**	0.311	78.69
6	**69**		6	**Richard SAWYER**	Yamaha -	**2:16.817**	5	6	**2.422**	0.996	78.11
7	**36**	C	1	**Paul DAVIES**	Yamaha -	**2:18.288**	6	6	**3.893**	1.471	77.28
8	**61**	C	2	**James SHARPE**	Yamaha - Barnack Group	**2:20.778**	4	6	**6.383**	2.490	75.92
9	**88**	R	1	**Michael STANLEY**	Yamaha -	**2:22.010**	4	4	**7.615**	1.232	75.26
10	**68**		7	**Kevin MARSHALL**	Yamaha -	**2:22.869**	6	6	**8.474**	0.859	74.81
11	**74**	C	3	**Paul WHITBY**	Yamaha -	**2:23.519**	6	6	**9.124**	0.650	74.47
12	**4**	C	4	**Trevor SHARPE**	Yamaha - Barnack Group	**2:23.719**	5	5	**9.324**	0.200	74.36
13	**41**	C	5	**Paul BOWLING**	Yamaha - Ice Watch	**2:25.009**	3	6	**10.614**	1.290	73.70
14	**92**	R	2	**Matthew SHARPE**	Yamaha - Barnack Group	**2:25.954**	4	4	**11.559**	0.945	73.22
15	**90**	C	6	**Mark ELLERAY**	Yamaha - Abbot Solutions	**2:33.148**	2	2	**18.753**	7.194	69.78
16	**42**	C	7	**Martin PEARSON**	Yamaha - ASL Powerstream	**2:34.560**	2	3	**20.165**	1.412	69.15
17	**87**	R	3	**Denise BUTTON**	Yamaha -	**2:42.845**	4	5	**28.450**	8.285	65.63

Weather / Track : Cloudy / Dry

These results are provisional until the conclusion of any judicial and technical matters.

Snetterton 300
Circuit Length = 2.9689 miles
Start: 09:50 Flag 10:03 End: 10:05

Clerk Of Course :		Timekeeper :

Results can be found at www.tsl-timing.com

Printed - 10:06 Saturday, 06 September 2014

BMCRC - MRO Championships 2014 - Rnd 8 @ Snetterton 300

Kawasaki

National Junior Cup & Senior 300 Series

QUALIFYING - CLASSIFICATION

POS	NO	CL	PIC	NAME	ENTRY	TIME	ON	LAPS	GAP	DIFF	MPH
1	**20**	J	1	**Joel MARKLUND**	Kawasaki - Marklund Solutions	**2:16.972**	5	6			78.03
2	**46**	J	2	**Harry ROWLINGS**	Kawasaki - Mum & Dad	**2:17.359**	5	6	**0.387**	0.387	77.81
3	**111**	J	3	**Ryan FOLKES**	Kawasaki -	**2:17.458**	5	5	**0.486**	0.099	77.75
4	**23**	S	1	**Carl MITCHELL**	Kawasaki -	**2:20.337**	6	6	**3.365**	2.879	76.16
5	**18**	J	4	**Alex MURLEY**	Kawasaki - Redfern Stevens Ltd	**2:21.361**	4	6	**4.389**	1.024	75.60
6	**165**	S	2	**Richard HUNT**	Kawasaki -	**2:22.212**	6	6	**5.240**	0.851	75.15
7	**77**	S	3	**Steve JORDAN**	Kawasaki - Steve Jordan M/C	**2:22.377**	6	6	**5.405**	0.165	75.06
8	**39**	J	5	**Luke O'HIGGINS**	Kawasaki -	**2:24.107**	6	6	**7.135**	1.730	74.16
9	**58**	S	4	**Chris ROSE**	Kawasaki - Rose MOT Centre	**2:25.674**	3	6	**8.702**	1.567	73.36
10	**97**	J	6	**Reece GUYETT**	Kawasaki - Rose MOT Centre	**2:25.766**	5	5	**8.794**	0.092	73.32
11	**22**	J	7	**Owen CHISLETT-BRUCE**	Kawasaki - New Forest Chimney Sweeping	**2:29.441**	4	5	**12.469**	3.675	71.52
12	**12**	S	5	**Peter THORNE**	Kawasaki -	**2:31.723**	4	5	**14.751**	2.282	70.44
13	**113**	J	8	**Dean BRADLEY**	Kawasaki -	**2:41.047**	3	5	**24.075**	9.324	66.36

Weather / Track : Cloudy / Dry

These results are provisional until the conclusion of any judicial and technical matters.

Snetterton 300
Circuit Length = 2.9689 miles
Start: 09:50 Flag 10:03 End: 10:05

Clerk Of Course :		Timekeeper :

Results can be found at www.tsl-timing.com

Printed - 10:07 Saturday, 06 September 2014

BRITISH MOTOR CYCLE RACING CLUB

TSL SPORTS TIMING TIMING SOLUTIONS LTD

MRO

BMCRC - MRO Championships 2014 - Rnd 8 @ Snetterton 300

DFDS Seaways Yamaha Past Masters & National Junior Cup & Senior 300 Series

QUALIFYING - LAP ANALYSIS

DIFF = Difference To Personal Best Lap

P1 50 Graham HIGLETT

LAP	LAP TIME		DIFF	MPH	TIME OF DAY
1 -	2:41.528		27.133	66.16	09:53:20.726
2 -	2:20.507		6.112	76.06	09:55:41.233
3 -	2:17.834		3.439	77.54	09:57:59.067
4 -	2:15.768	(3)	1.373	78.72	10:00:14.835
5 -	2:15.150	(2)	0.755	79.08	10:02:29.985
6 -	***2:14.395***	**(1)**		***79.52***	***10:04:44.380***

P2 45 Peter MOORE

LAP	LAP TIME		DIFF	MPH	TIME OF DAY
1 -	2:25.484		10.870	73.46	09:52:58.017
2 -	2:17.260		2.646	77.86	09:55:15.277
3 -	2:16.068		1.454	78.54	09:57:31.345
4 -	2:15.018	(2)	0.404	79.16	09:59:46.363
5 -	***2:14.614***	**(1)**		***79.39***	***10:02:00.977***
6 -	2:15.278	(3)	0.664	79.00	10:04:16.255

P3 6 Matt BARBER

LAP	LAP TIME		DIFF	MPH	TIME OF DAY
1 -	2:23.330		8.694	74.56	09:52:57.711
2 -	2:16.595		1.959	78.24	09:55:14.306
3 -	2:15.760	(2)	1.124	78.72	09:57:30.066
4 -	2:17.720		3.084	77.60	09:59:47.786
5 -	2:16.488	(3)	1.852	78.30	10:02:04.274
6 -	***2:14.636***	**(1)**		***79.38***	***10:04:18.910***

P4 39 Dan WRIGHT

LAP	LAP TIME		DIFF	MPH	TIME OF DAY
1 -	2:20.792		5.282	75.91	09:52:53.468
2 -	2:16.134		0.624	78.51	09:55:09.602
3 -	2:15.675	(3)	0.165	78.77	09:57:25.277
4 -	***2:15.510***	**(1)**		***78.87***	***09:59:40.787***
5 -	2:15.583	(2)	0.073	78.83	10:01:56.370
6 -	2:24.138		8.628	74.15	10:04:20.508

P5 14 Doug EDMONDSON

LAP	LAP TIME		DIFF	MPH	TIME OF DAY
1 -	2:22.331		6.510	75.09	09:52:56.015
2 -	2:18.546	(3)	2.725	77.14	09:55:14.561
3 -	2:16.939	(2)	1.118	78.04	09:57:31.500
4 -	***2:15.821***	**(1)**		***78.69***	***09:59:47.321***
5 -	2:21.829		6.008	75.35	10:02:09.150
6 -	2:27.260		11.439	72.57	10:04:36.410

P6 69 Richard SAWYER

LAP	LAP TIME		DIFF	MPH	TIME OF DAY
1 -	2:24.393		7.576	74.02	09:53:00.178
2 -	2:18.598		1.781	77.11	09:55:18.776
3 -	2:17.701	(3)	0.884	77.61	09:57:36.477
4 -	2:17.311	(2)	0.494	77.83	09:59:53.788
5 -	***2:16.817***	**(1)**		***78.11***	***10:02:10.605***
6 -	2:18.932		2.115	76.93	10:04:29.537

P7 20 Joel MARKLUND

LAP	LAP TIME		DIFF	MPH	TIME OF DAY
1 -	2:23.275		6.303	74.59	09:52:59.325
2 -	2:19.851		2.879	76.42	09:55:19.176
3 -	2:18.704		1.732	77.05	09:57:37.880
4 -	2:17.567	(2)	0.595	77.69	09:59:55.447
5 -	***2:16.972***	**(1)**		***78.03***	***10:02:12.419***
6 -	2:18.281	(3)	1.309	77.29	10:04:30.700

DIFF = Difference To Personal Best Lap

P8 46 Harry ROWLINGS

LAP	LAP TIME		DIFF	MPH	TIME OF DAY
1 -	2:24.172		6.813	74.13	09:52:59.476
2 -	2:20.190		2.831	76.23	09:55:19.666
3 -	2:18.589	(3)	1.230	77.12	09:57:38.255
4 -	2:17.856	(2)	0.497	77.53	09:59:56.111
5 -	***2:17.359***	**(1)**		***77.81***	***10:02:13.470***
6 -	2:19.335		1.976	76.70	10:04:32.805

P9 111 Ryan FOLKES

LAP	LAP TIME		DIFF	MPH	TIME OF DAY
1 -	2:34.887		17.429	69.00	09:54:07.701
2 -	2:19.114	(3)	1.656	76.82	09:56:26.815
3 -	2:18.963	(2)	1.505	76.91	09:58:45.778
4 -	2:37.183		19.725	67.99	10:01:22.961
5 -	***2:17.458***	**(1)**		***77.75***	***10:03:40.419***

P10 36 Paul DAVIES

LAP	LAP TIME		DIFF	MPH	TIME OF DAY
1 -	2:25.874		7.586	73.26	09:52:57.598
2 -	2:20.477		2.189	76.08	09:55:18.075
3 -	2:20.368		2.080	76.14	09:57:38.443
4 -	2:19.950	(3)	1.662	76.37	09:59:58.393
5 -	2:18.523	(2)	0.235	77.15	10:02:16.916
6 -	***2:18.288***	**(1)**		***77.28***	***10:04:35.204***

P11 23 Carl MITCHELL

LAP	LAP TIME		DIFF	MPH	TIME OF DAY
1 -	2:34.264		13.927	69.28	09:53:45.585
2 -	2:28.693		8.356	71.88	09:56:14.278
3 -	2:23.086		2.749	74.69	09:58:37.364
4 -	2:21.894	(3)	1.557	75.32	10:00:59.258
5 -	2:21.025	(2)	0.688	75.78	10:03:20.283
6 -	***2:20.337***	**(1)**		***76.16***	***10:05:40.620***

P12 61 James SHARPE

LAP	LAP TIME		DIFF	MPH	TIME OF DAY
1 -	2:30.677	**P**	9.899	70.93	09:53:08.920
2 -	2:28.813		8.035	71.82	09:55:37.733
3 -	2:21.928		1.150	75.30	09:57:59.661
4 -	***2:20.778***	**(1)**		***75.92***	***10:00:20.439***
5 -	2:21.211	(3)	0.433	75.68	10:02:41.650
6 -	2:20.998	(2)	0.220	75.80	10:05:02.648

P13 18 Alex MURLEY

LAP	LAP TIME		DIFF	MPH	TIME OF DAY
1 -	2:35.767		14.406	68.61	09:53:27.395
2 -	2:24.097		2.736	74.17	09:55:51.492
3 -	2:33.419		12.058	69.66	09:58:24.911
4 -	***2:21.361***	**(1)**		***75.60***	***10:00:46.272***
5 -	2:22.543	(3)	1.182	74.98	10:03:08.815
6 -	2:22.437	(2)	1.076	75.03	10:05:31.252

Weather / Track : Cloudy / Dry

Snetterton 300
Circuit Length = 2.9689 miles
Start: 09:50 Flag 10:03 End: 10:05

BMCRC - MRO Championships 2014 - Rnd 8 @ Snetterton 300

DFDS Seaways Yamaha Past Masters & National Junior Cup & Senior 300 Series

QUALIFYING - LAP ANALYSIS

DIFF = Difference To Personal Best Lap

P14 88 Michael STANLEY

LAP	LAP TIME		DIFF	MPH	TIME OF DAY
1 -	2:29.147		7.137	71.66	09:53:03.836
2 -	2:23.384	(3)	1.374	74.54	09:55:27.220
3 -	2:22.975	(2)	0.965	74.75	09:57:50.195
4 -	***2:22.010***	**(1)**		***75.26***	***10:00:12.205***

P15 165 Richard HUNT

LAP	LAP TIME		DIFF	MPH	TIME OF DAY
1 -	2:33.584		11.372	69.59	09:53:10.436
2 -	2:26.342		4.130	73.03	09:55:36.778
3 -	2:25.796		3.584	73.30	09:58:02.574
4 -	2:23.285	(3)	1.073	74.59	10:00:25.859
5 -	2:22.307	(2)	0.095	75.10	10:02:48.166
6 -	***2:22.212***	**(1)**		***75.15***	***10:05:10.378***

P16 77 Steve JORDAN

LAP	LAP TIME		DIFF	MPH	TIME OF DAY
1 -	2:31.426		9.049	70.58	09:53:07.313
2 -	2:25.118		2.741	73.65	09:55:32.431
3 -	2:25.295		2.918	73.56	09:57:57.726
4 -	2:23.815	(3)	1.438	74.31	10:00:21.541
5 -	2:22.746	(2)	0.369	74.87	10:02:44.287
6 -	***2:22.377***	**(1)**		***75.06***	***10:05:06.664***

P17 68 Kevin MARSHALL

LAP	LAP TIME		DIFF	MPH	TIME OF DAY
1 -	2:33.210		10.341	69.76	09:53:04.464
2 -	2:26.936		4.067	72.73	09:55:31.400
3 -	2:24.958	(3)	2.089	73.73	09:57:56.358
4 -	2:25.790		2.921	73.31	10:00:22.148
5 -	2:24.005	(2)	1.136	74.22	10:02:46.153
6 -	***2:22.869***	**(1)**		***74.81***	***10:05:09.022***

P18 74 Paul WHITBY

LAP	LAP TIME		DIFF	MPH	TIME OF DAY
1 -	2:41.722		18.203	66.08	09:53:21.032
2 -	2:29.295		5.776	71.59	09:55:50.327
3 -	2:26.175		2.656	73.11	09:58:16.502
4 -	2:26.003	(3)	2.484	73.20	10:00:42.505
5 -	2:24.030	(2)	0.511	74.20	10:03:06.535
6 -	***2:23.519***	**(1)**		***74.47***	***10:05:30.054***

P19 4 Trevor SHARPE

LAP	LAP TIME		DIFF	MPH	TIME OF DAY
1 -	2:42.073		18.354	65.94	09:53:44.692
2 -	2:28.485		4.766	71.98	09:56:13.177
3 -	2:24.251	(3)	0.532	74.09	09:58:37.428
4 -	2:23.885	(2)	0.166	74.28	10:01:01.313
5 -	***2:23.719***	**(1)**		***74.36***	***10:03:25.032***

P20 39 Luke O'HIGGINS

LAP	LAP TIME		DIFF	MPH	TIME OF DAY
1 -	2:40.156		16.049	66.73	09:53:22.299
2 -	2:29.405		5.298	71.53	09:55:51.704
3 -	2:27.789		3.682	72.31	09:58:19.493
4 -	2:25.792	(3)	1.685	73.31	10:00:45.285
5 -	2:25.026	(2)	0.919	73.69	10:03:10.311

DIFF = Difference To Personal Best Lap

6 -	***2:24.107***	**(1)**		***74.16***	***10:05:34.418***

P21 41 Paul BOWLING

LAP	LAP TIME		DIFF	MPH	TIME OF DAY
1 -	2:33.467		8.458	69.64	09:53:21.551
2 -	2:26.769		1.760	72.82	09:55:48.320
3 -	***2:25.009***	**(1)**		***73.70***	***09:58:13.329***
4 -	2:25.031	(2)	0.022	73.69	10:00:38.360
5 -	2:25.614	(3)	0.605	73.40	10:03:03.974
6 -	2:25.686		0.677	73.36	10:05:29.660

P22 58 Chris ROSE

LAP	LAP TIME		DIFF	MPH	TIME OF DAY
1 -	2:36.454		10.780	68.31	09:53:16.286
2 -	2:28.221		2.547	72.10	09:55:44.507
3 -	***2:25.674***	**(1)**		***73.36***	***09:58:10.181***
4 -	2:26.891	(3)	1.217	72.76	10:00:37.072
5 -	2:27.982		2.308	72.22	10:03:05.054
6 -	2:26.397	(2)	0.723	73.00	10:05:31.451

P23 97 Reece GUYETT

LAP	LAP TIME		DIFF	MPH	TIME OF DAY
1 -	2:40.121		14.355	66.75	09:53:45.426
2 -	2:28.521	(3)	2.755	71.96	09:56:13.947
3 -	2:28.468	(2)	2.702	71.98	09:58:42.415
4 -	2:29.284		3.518	71.59	10:01:11.699
5 -	***2:25.766***	**(1)**		***73.32***	***10:03:37.465***

P24 92 Matthew SHARPE

LAP	LAP TIME		DIFF	MPH	TIME OF DAY
1 -	2:41.950		15.996	65.99	09:56:36.407
2 -	2:28.677	(3)	2.723	71.88	09:59:05.084
3 -	2:27.060	(2)	1.106	72.67	10:01:32.144
4 -	***2:25.954***	**(1)**		***73.22***	***10:03:58.098***

P25 22 Owen CHISLETT-BRUCE

LAP	LAP TIME		DIFF	MPH	TIME OF DAY
1 -	2:32.955		3.514	69.87	09:53:10.167
2 -	2:30.893	(3)	1.452	70.83	09:55:41.060
3 -	2:30.782	(2)	1.341	70.88	09:58:11.842
4 -	***2:29.441***	**(1)**		***71.52***	***10:00:41.283***
5 -	2:45.295		15.854	64.66	10:03:26.578

P26 12 Peter THORNE

LAP	LAP TIME		DIFF	MPH	TIME OF DAY
1 -	2:42.151		10.428	65.91	09:53:27.174
2 -	2:34.638		2.915	69.11	09:56:01.812
3 -	2:33.534	(3)	1.811	69.61	09:58:35.346
4 -	***2:31.723***	**(1)**		***70.44***	***10:01:07.069***
5 -	2:32.445	(2)	0.722	70.11	10:03:39.514

P27 90 Mark ELLERAY

LAP	LAP TIME		DIFF	MPH	TIME OF DAY
1 -	2:44.385	(2)	11.237	65.01	09:53:28.959
2 -	***2:33.148***	**(1)**		***69.78***	***09:56:02.107***

Weather / Track : Cloudy / Dry

Snetterton 300
Circuit Length = 2.9689 miles
Start: 09:50 Flag 10:03 End: 10:05

BMCRC - MRO Championships 2014 - Rnd 8 @ Snetterton 300

DFDS Seaways Yamaha Past Masters & National Junior Cup & Senior 300 Series

QUALIFYING - LAP ANALYSIS

DIFF = Difference To Personal Best Lap

P28 42 Martin PEARSON

LAP	LAP TIME		DIFF	MPH	TIME OF DAY
1 -	2:44.286	**(3)**	9.726	65.05	09:53:30.629
2 -	***2:34.560***	**(1)**		***69.15***	***09:56:05.189***
3 -	2:38.697	**(2)**	4.137	67.34	09:58:43.886

P29 113 Dean BRADLEY

LAP	LAP TIME		DIFF	MPH	TIME OF DAY
1 -	2:49.355		8.308	63.11	09:53:30.349
2 -	2:42.772	**(3)**	1.725	65.66	09:56:13.121
3 -	***2:41.047***	**(1)**		***66.36***	***09:58:54.168***
4 -	2:42.484	**(2)**	1.437	65.77	10:01:36.652
5 -	2:43.410		2.363	65.40	10:04:20.062

P30 87 Denise BUTTON

LAP	LAP TIME		DIFF	MPH	TIME OF DAY
1 -	2:51.561		8.716	62.29	09:53:40.550
2 -	2:45.881		3.036	64.43	09:56:26.431
3 -	2:43.198	**(3)**	0.353	65.49	09:59:09.629
4 -	***2:42.845***	**(1)**		***65.63***	***10:01:52.474***
5 -	2:43.141	**(2)**	0.296	65.51	10:04:35.615

Weather / Track : Cloudy / Dry

Snetterton 300
Circuit Length = 2.9689 miles
Start: 09:50 Flag 10:03 End: 10:05

Kawasaki

DFDS SEAWAYS

BMCRC - MRO Championships 2014 - Rnd 8 @ Snetterton 300

DFDS Seaways Yamaha Past Masters & National Junior Cup & Senior 300 Serie

RACE 4 - GRID

ROW 12		34 113 Dean BRADLEY	
ROW 11	33 12 Peter THORNE	32 22 Owen CHISLETT-BRUCE	31 97 Reece GUYETT
ROW 10	30 58 Chris ROSE	29 39 Luke O'HIGGINS	28 77 Steve JORDAN
ROW 9	27 165 Richard HUNT	26 18 Alex MURLEY	25 23 Carl MITCHELL
ROW 8	24 111 Ryan FOLKES	23 46 Harry ROWLINGS	22 20 Joel MARKLUND
ROW 7			
ROW 6		17 87 Denise BUTTON	16 42 Martin PEARSON
ROW 5	15 90 Mark ELLERAY	14 92 Matthew SHARPE	13 41 Paul BOWLING
ROW 4	12 4 Trevor SHARPE	11 74 Paul WHITBY	10 68 Kevin MARSHALL
ROW 3	9 88 Michael STANLEY	8 61 James SHARPE	7 36 Paul DAVIES
ROW 2	6 69 Richard SAWYER	5 14 Doug EDMONDSON	4 39 Dan WRIGHT
ROW 1	3 6 Matt BARBER	2 45 Peter MOORE	1 50 Graham HIGLETT

Pole

Snetterton 300
Circuit Length = 2.9689 miles

These results are provisional until the conclusion of any judicial and technical matters.

Clerk Of Course :		Timekeeper :

Results can be found at www.tsl-timing.com

Printed - 10:11 Saturday, 06 September 2014

TSL SPORTS TIMING
TIMING SOLUTIONS LTD

MRO

BMCRC - MRO Championships 2014 - Rnd 8 @ Snetterton 300

DFDS Seaways Yamaha Past Masters

RACE 4 - CLASSIFICATION

POS	NO	CL	PIC	NAME	ENTRY	LAPS	TIME	GAP	DIFF	MPH	BEST	ON
1	**50**		1	Graham HIGLETT	Yamaha - Face to Face Finance	**5**	11:17.035			78.93	**2:13.932**	4
2	**45**		2	Peter MOORE	Yamaha -	**5**	11:17.106	**0.071**	0.071	78.92	**2:13.623**	4
3	**6**		3	Matt BARBER	Yamaha - TGR	**5**	11:21.694	**4.659**	4.588	78.39	**2:14.272**	4
4	**39**		4	Dan WRIGHT	Yamaha - Steve King	**5**	11:21.753	**4.718**	0.059	78.38	**2:14.039**	4
5	**14**		5	Doug EDMONDSON	Yamaha - Wave Racing	**5**	11:22.194	**5.159**	0.441	78.33	**2:14.206**	4
6	**69**		6	Richard SAWYER	Yamaha -	**5**	11:40.035	**23.000**	17.841	76.33	**2:18.138**	2
7	**74**	C	1	Paul WHITBY	Yamaha -	**5**	11:46.062	**29.027**	6.027	75.68	**2:18.535**	5
8	**36**	C	2	Paul DAVIES	Yamaha -	**5**	11:46.127	**29.092**	0.065	75.68	**2:18.795**	3
9	**88**	R	1	Michael STANLEY	Yamaha -	**5**	11:54.670	**37.635**	8.543	74.77	**2:21.153**	5
10	**4**	C	3	Trevor SHARPE	Yamaha - Barnack Group	**5**	11:55.018	**37.983**	0.348	74.73	**2:19.068**	5
11	**61**	C	4	James SHARPE	Yamaha - Barnack Group	**5**	11:55.067	**38.032**	0.049	74.73	**2:21.505**	5
12	**68**		7	Kevin MARSHALL	Yamaha -	**5**	11:55.556	**38.521**	0.489	74.68	**2:20.229**	4
13	**41**	C	5	Paul BOWLING	Yamaha - Ice Watch	**5**	12:07.864	**50.829**	12.308	73.42	**2:22.674**	3
14	**92**	R	2	Matthew SHARPE	Yamaha - Barnack Group	**5**	12:11.251	**54.216**	3.387	73.08	**2:21.907**	5
15	**42**	C	6	Martin PEARSON	Yamaha - ASL Powerstream	**5**	13:06.227	**1:49.192**	54.976	67.97	**2:34.100**	4
16	**90**	C	7	Mark ELLERAY	Yamaha - Abbot Solutions	**5**	13:12.024	**1:54.989**	5.797	67.47	**2:36.370**	3
17	**87**	R	3	Denise BUTTON	Yamaha -	**5**	13:45.758	**2:28.723**	33.734	64.71	**2:41.556**	4

FASTEST LAP

45		Peter MOORE	Yamaha -	**4**	2:13.623	79.98 mph	128.72 kph
74	C	Paul WHITBY	Yamaha -	**5**	2:18.535	77.15 mph	124.16 kph
88	R	Michael STANLEY	Yamaha -	**5**	2:21.153	75.71 mph	121.85 kph

Snetterton 300
Circuit Length = 2.9689 miles
Start: 13:50 Flag 14:01 End: 14:04

Weather / Track : Cloudy / Dry

These results are provisional until the conclusion of any judicial and technical matters.

Clerk Of Course :		Timekeeper :

Results can be found at www.tsl-timing.com

Printed - 14:04 Saturday, 06 September 2014

BMCRC - MRO Championships 2014 - Rnd 8 @ Snetterton 300

Kawasaki

National Junior Cup & Senior 300 Series

RACE 4 - CLASSIFICATION

POS	NO	CL	PIC	NAME	ENTRY	LAPS	TIME	GAP	DIFF	MPH	BEST	ON
1	**20**	J	1	Joel MARKLUND	Kawasaki - Marklund Solutions	**5**	12:26.411			71.59	**2:16.124**	5
2	**111**	J	2	Ryan FOLKES	Kawasaki -	**5**	12:26.526	**0.115**	0.115	71.58	**2:15.981**	5
3	**46**	J	3	Harry ROWLINGS	Kawasaki - Mum & Dad	**5**	12:31.340	**4.929**	4.814	71.12	**2:17.465**	2
4	**23**	S	1	Carl MITCHELL	Kawasaki -	**5**	12:49.017	**22.606**	17.677	69.49	**2:20.294**	3
5	**18**	J	4	Alex MURLEY	Kawasaki - Redfern Stevens Ltd	**5**	12:49.406	**22.995**	0.389	69.45	**2:20.958**	5
6	**97**	J	5	Reece GUYETT	Kawasaki - Rose MOT Centre	**5**	12:50.044	**23.633**	0.638	69.39	**2:20.484**	5
7	**165**	S	2	Richard HUNT	Kawasaki -	**5**	12:53.708	**27.297**	3.664	69.07	**2:21.579**	4
8	**77**	S	3	Steve JORDAN	Kawasaki - Steve Jordan M/C	**5**	12:57.812	**31.401**	4.104	68.70	**2:22.773**	2
9	**11**	S	4	Luke HARRIS	Kawasaki - Steve Jordan/Nexx/ePayme	**5**	13:12.160	**45.749**	14.348	67.46	**2:24.548**	4
10	**39**	J	6	Luke O'HIGGINS	Kawasaki -	**5**	13:12.171	**45.760**	0.011	67.46	**2:25.221**	5
11	**58**	S	5	Chris ROSE	Kawasaki - Rose MOT Centre	**5**	13:12.517	**46.106**	0.346	67.43	**2:25.414**	5
12	**12**	S	6	Peter THORNE	Kawasaki -	**5**	13:35.881	**1:09.470**	23.364	65.50	**2:30.546**	4
13	**22**	J	7	Owen CHISLETT-BRUCE	Kawasaki - New Forest Chimney Sweeping	**5**	13:43.711	**1:17.300**	7.830	64.87	**2:28.848**	2
14	**113**	J	8	Dean BRADLEY	Kawasaki -	**4**	11:36.071	**1 Lap**	1 Lap	61.41	**2:38.247**	3

FASTEST LAP

111	J	Ryan FOLKES	Kawasaki -	**5**	2:15.981	78.59 mph	126.49 kph
23	S	Carl MITCHELL	Kawasaki -	**3**	2:20.294	76.18 mph	122.60 kph

Weather / Track : Cloudy / Dry

These results are provisional until the conclusion of any judicial and technical matters.

Snetterton 300
Circuit Length = 2.9689 miles
Start: 13:50 Flag 14:01 End: 14:04

Clerk Of Course :		Timekeeper :

Results can be found at www.tsl-timing.com

Printed - 14:06 Saturday, 06 September 2014

TSL SPORTS TIMING
TIMING SOLUTIONS LTD

MRO

BMCRC - MRO Championships 2014 - Rnd 8 @ Snetterton 300

DFDS Seaways Yamaha Past Masters & National Junior Cup & Senior 300 Series

RACE 4 - LAP CHART

LAP 1 @ 13:52:38.884		
NO	BEHIND	LAP TIME
50		2:19.925
45	0.223	2:20.148
39	1.805	2:21.730
14	1.952	2:21.877
6	1.963	2:21.888
69	4.801	2:24.726
61	7.297	2:27.222
88	7.450	2:27.375
36	8.367	2:28.292
74	8.483	2:28.408
68	10.243	2:30.168
4	11.339	2:31.264
41	11.685	2:31.610
92	15.368	2:35.293
42	23.826	2:43.751
90	23.967	2:43.892
87	33.994	2:53.919
20	58.809	3:18.734
111	59.189	3:19.114
46	59.386	3:19.311
18	1:01.753	3:21.678
97	1:03.444	3:23.369
23	1:04.136	3:24.061
77	1:04.509	3:24.434
165	1:06.905	3:26.830
39	1:08.306	3:28.231
58	1:08.441	3:28.366
22	1:09.432	3:29.357
11	1:10.955	3:30.880
12	1:12.353	3:32.278
113	1:20.513	3:40.438

LAP 2 @ 13:54:53.213		
NO	BEHIND	LAP TIME
50		2:14.329
45	0.119	2:14.225
6	3.123	2:15.489
39	3.277	2:15.801
14	3.553	2:15.930
69	8.610	2:18.138
74	14.401	2:20.247
88	14.492	2:21.371
36	14.989	2:20.951
61	15.091	2:22.123
68	18.229	2:22.315
4	18.936	2:21.926
41	20.515	2:23.159
92	26.351	2:25.312
42	45.396	2:35.899
90	46.562	2:36.924
111	1:01.743	2:16.883
20	1:02.429	2:17.949
46	1:02.522	2:17.465
87	1:05.032	2:45.367
18	1:09.348	2:21.924
23	1:12.219	2:22.412
97	1:12.652	2:23.537
77	1:12.953	2:22.773
165	1:14.231	2:21.655
39	1:20.386	2:26.409
58	1:20.566	2:26.454
11	1:22.408	2:25.782
22	1:23.951	2:28.848
12	1:29.547	2:31.523
113	1:44.589	2:38.405

LAP 3 @ 13:57:08.016		
NO	BEHIND	LAP TIME
50		2:14.803
45	0.141	2:14.825
6	2.769	2:14.449
39	3.147	2:14.673
14	3.582	2:14.832
69	12.732	2:18.925
36	18.981	2:18.795
74	19.210	2:19.612
88	22.366	2:22.677
61	22.376	2:22.088
68	25.309	2:21.883
4	25.785	2:21.652
41	28.386	2:22.674
92	36.611	2:25.063
111	1:04.613	2:17.673
20	1:04.939	2:17.313
46	1:05.571	2:17.852
42	1:06.125	2:35.532
90	1:08.129	2:36.370
18	1:17.529	2:22.984
23	1:17.710	2:20.294
97	1:18.582	2:20.733
165	1:21.307	2:21.879
77	1:21.324	2:23.174
39	1:32.129	2:26.546
58	1:32.216	2:26.453
87	1:32.497	2:42.268
11	1:33.667	2:26.062
12	1:45.436	2:30.692
22	1:52.112	2:42.964
113	2:08.033	2:38.247

LAP 4 @ 13:59:21.780		
NO	BEHIND	LAP TIME
45		2:13.623
50	0.168	2:13.932
6	3.277	2:14.272
39	3.422	2:14.039
14	4.024	2:14.206
69	18.175	2:19.207
36	24.497	2:19.280
74	24.706	2:19.260
88	30.696	2:22.094
61	30.741	2:22.129
68	31.774	2:20.229
4	33.129	2:21.108
41	38.934	2:24.312
92	46.523	2:23.676
20	1:07.466	2:16.291
111	1:07.724	2:16.875
46	1:09.968	2:18.161
23	1:25.278	2:21.332
18	1:25.627	2:21.862
42	1:26.461	2:34.100
97	1:26.739	2:21.921
165	1:29.122	2:21.579
77	1:31.462	2:23.902
90	1:32.041	2:37.676
39	1:44.129	2:25.764
58	1:44.282	2:25.830
11	1:44.451	2:24.548
87	2:00.289	2:41.556
12	2:02.218	2:30.546
22	2:10.083	2:31.735

LAP 5 @ 14:01:35.994		
NO	BEHIND	LAP TIME
50		2:14.046
45	0.071	2:14.285
6	4.659	2:15.596
39	4.718	2:15.510
14	5.159	2:15.349
113	1 Lap	2:38.981
69	23.000	2:19.039
74	29.027	2:18.535
36	29.092	2:18.809
88	37.635	2:21.153
4	37.983	2:19.068
61	38.032	2:21.505
68	38.521	2:20.961
41	50.829	2:26.109
92	54.216	2:21.907
20	1:09.376	2:16.124
111	1:09.491	2:15.981
46	1:14.305	2:18.551
23	1:31.982	2:20.918
18	1:32.371	2:20.958
97	1:33.009	2:20.484
165	1:36.673	2:21.765
77	1:40.777	2:23.529
42	1:49.192	2:36.945
90	1:54.989	2:37.162
11	1:55.125	2:24.888
39	1:55.136	2:25.221
58	1:55.482	2:25.414
12	2:18.846	2:30.842
22	2:26.676	2:30.807
87	2:28.723	2:42.648

Weather / Track : Cloudy / Dry

Snetterton 300
Circuit Length = 2.9689 miles
Start: 13:50 Flag 14:01 End: 14:04

Results can be found at www.tsl-timing.com

Printed - 14:07 Saturday, 06 September 2014

BMCRC - MRO Championships 2014 - Rnd 8 @ Snetterton 300

DFDS Seaways Yamaha Past Masters & National Junior Cup & Senior 300 Series

RACE 4 - LAP ANALYSIS

DIFF = Difference To Personal Best Lap

P1 50 Graham HIGLETT

LAP	LAP TIME		DIFF	MPH	TIME OF DAY
1 -	2:19.925		5.993	76.38	13:52:38.884
2 -	2:14.329	(3)	0.397	79.56	13:54:53.213
3 -	2:14.803		0.871	79.28	13:57:08.016
4 -	***2:13.932***	**(1)**		***79.80***	***13:59:21.948***
5 -	2:14.046	(2)	0.114	79.73	14:01:35.994

P2 45 Peter MOORE

LAP	LAP TIME		DIFF	MPH	TIME OF DAY
1 -	2:20.148		6.525	76.26	13:52:39.107
2 -	2:14.225	(2)	0.602	79.62	13:54:53.332
3 -	2:14.825		1.202	79.27	13:57:08.157
4 -	***2:13.623***	**(1)**		***79.98***	***13:59:21.780***
5 -	2:14.285	(3)	0.662	79.59	14:01:36.065

P3 6 Matt BARBER

LAP	LAP TIME		DIFF	MPH	TIME OF DAY
1 -	2:21.888		7.616	75.32	13:52:40.847
2 -	2:15.489	(3)	1.217	78.88	13:54:56.336
3 -	2:14.449	(2)	0.177	79.49	13:57:10.785
4 -	***2:14.272***	**(1)**		***79.60***	***13:59:25.057***
5 -	2:15.596		1.324	78.82	14:01:40.653

P4 39 Dan WRIGHT

LAP	LAP TIME		DIFF	MPH	TIME OF DAY
1 -	2:21.730		7.691	75.41	13:52:40.689
2 -	2:15.801		1.762	78.70	13:54:56.490
3 -	2:14.673	(2)	0.634	79.36	13:57:11.163
4 -	***2:14.039***	**(1)**		***79.73***	***13:59:25.202***
5 -	2:15.510	(3)	1.471	78.87	14:01:40.712

P5 14 Doug EDMONDSON

LAP	LAP TIME		DIFF	MPH	TIME OF DAY
1 -	2:21.877		7.671	75.33	13:52:40.836
2 -	2:15.930		1.724	78.62	13:54:56.766
3 -	2:14.832	(2)	0.626	79.26	13:57:11.598
4 -	***2:14.206***	**(1)**		***79.63***	***13:59:25.804***
5 -	2:15.349	(3)	1.143	78.96	14:01:41.153

P6 69 Richard SAWYER

LAP	LAP TIME		DIFF	MPH	TIME OF DAY
1 -	2:24.726		6.588	73.85	13:52:43.685
2 -	***2:18.138***	**(1)**		***77.37***	***13:55:01.823***
3 -	2:18.925	(2)	0.787	76.93	13:57:20.748
4 -	2:19.207		1.069	76.77	13:59:39.955
5 -	2:19.039	(3)	0.901	76.87	14:01:58.994

P7 74 Paul WHITBY

LAP	LAP TIME		DIFF	MPH	TIME OF DAY
1 -	2:28.408		9.873	72.01	13:52:47.367
2 -	2:20.247		1.712	76.20	13:55:07.614
3 -	2:19.612	(3)	1.077	76.55	13:57:27.226
4 -	2:19.260	(2)	0.725	76.74	13:59:46.486
5 -	***2:18.535***	**(1)**		***77.15***	***14:02:05.021***

DIFF = Difference To Personal Best Lap

P8 36 Paul DAVIES

LAP	LAP TIME		DIFF	MPH	TIME OF DAY
1 -	2:28.292		9.497	72.07	13:52:47.251
2 -	2:20.951		2.156	75.82	13:55:08.202
3 -	***2:18.795***	**(1)**		***77.00***	***13:57:26.997***
4 -	2:19.280	(3)	0.485	76.73	13:59:46.277
5 -	2:18.809	(2)	0.014	76.99	14:02:05.086

P9 88 Michael STANLEY

LAP	LAP TIME		DIFF	MPH	TIME OF DAY
1 -	2:27.375		6.222	72.52	13:52:46.334
2 -	2:21.371	(2)	0.218	75.60	13:55:07.705
3 -	2:22.677		1.524	74.91	13:57:30.382
4 -	2:22.094	(3)	0.941	75.21	13:59:52.476
5 -	***2:21.153***	**(1)**		***75.71***	***14:02:13.629***

P10 4 Trevor SHARPE

LAP	LAP TIME		DIFF	MPH	TIME OF DAY
1 -	2:31.264		12.196	70.65	13:52:50.223
2 -	2:21.926		2.858	75.30	13:55:12.149
3 -	2:21.652	(3)	2.584	75.45	13:57:33.801
4 -	2:21.108	(2)	2.040	75.74	13:59:54.909
5 -	***2:19.068***	**(1)**		***76.85***	***14:02:13.977***

P11 61 James SHARPE

LAP	LAP TIME		DIFF	MPH	TIME OF DAY
1 -	2:27.222		5.717	72.59	13:52:46.181
2 -	2:22.123	(3)	0.618	75.20	13:55:08.304
3 -	2:22.088	(2)	0.583	75.22	13:57:30.392
4 -	2:22.129		0.624	75.19	13:59:52.521
5 -	***2:21.505***	**(1)**		***75.53***	***14:02:14.026***

P12 68 Kevin MARSHALL

LAP	LAP TIME		DIFF	MPH	TIME OF DAY
1 -	2:30.168		9.939	71.17	13:52:49.127
2 -	2:22.315		2.086	75.10	13:55:11.442
3 -	2:21.883	(3)	1.654	75.33	13:57:33.325
4 -	***2:20.229***	**(1)**		***76.21***	***13:59:53.554***
5 -	2:20.961	(2)	0.732	75.82	14:02:14.515

P13 41 Paul BOWLING

LAP	LAP TIME		DIFF	MPH	TIME OF DAY
1 -	2:31.610		8.936	70.49	13:52:50.569
2 -	2:23.159	(2)	0.485	74.65	13:55:13.728
3 -	***2:22.674***	**(1)**		***74.91***	***13:57:36.402***
4 -	2:24.312	(3)	1.638	74.06	14:00:00.714
5 -	2:26.109		3.435	73.15	14:02:26.823

P14 92 Matthew SHARPE

LAP	LAP TIME		DIFF	MPH	TIME OF DAY
1 -	2:35.293		13.386	68.82	13:52:54.252
2 -	2:25.312		3.405	73.55	13:55:19.564
3 -	2:25.063	(3)	3.156	73.67	13:57:44.627
4 -	2:23.676	(2)	1.769	74.39	14:00:08.303
5 -	***2:21.907***	**(1)**		***75.31***	***14:02:30.210***

Weather / Track : Cloudy / Dry

Snetterton 300
Circuit Length = 2.9689 miles
Start: 13:50 Flag 14:01 End: 14:04

BMCRC - MRO Championships 2014 - Rnd 8 @ Snetterton 300

DFDS Seaways Yamaha Past Masters & National Junior Cup & Senior 300 Series

RACE 4 - LAP ANALYSIS

DIFF = Difference To Personal Best Lap

P15 20 Joel MARKLUND

LAP	LAP TIME		DIFF	MPH	TIME OF DAY
1 -	3:18.734		1:02.610	53.78	13:53:37.693
2 -	2:17.949		1.825	77.47	13:55:55.642
3 -	2:17.313	(3)	1.189	77.83	13:58:12.955
4 -	2:16.291	(2)	0.167	78.42	14:00:29.246
5 -	***2:16.124***	**(1)**		***78.51***	***14:02:45.370***

P16 111 Ryan FOLKES

LAP	LAP TIME		DIFF	MPH	TIME OF DAY
1 -	3:19.114		1:03.133	53.67	13:53:38.073
2 -	2:16.883	(3)	0.902	78.08	13:55:54.956
3 -	2:17.673		1.692	77.63	13:58:12.629
4 -	2:16.875	(2)	0.894	78.08	14:00:29.504
5 -	***2:15.981***	**(1)**		***78.59***	***14:02:45.485***

P17 46 Harry ROWLINGS

LAP	LAP TIME		DIFF	MPH	TIME OF DAY
1 -	3:19.311		1:01.846	53.62	13:53:38.270
2 -	***2:17.465***	**(1)**		***77.75***	***13:55:55.735***
3 -	2:17.852	(2)	0.387	77.53	13:58:13.587
4 -	2:18.161	(3)	0.696	77.35	14:00:31.748
5 -	2:18.551		1.086	77.14	14:02:50.299

P18 23 Carl MITCHELL

LAP	LAP TIME		DIFF	MPH	TIME OF DAY
1 -	3:24.061		1:03.767	52.37	13:53:43.020
2 -	2:22.412		2.118	75.05	13:56:05.432
3 -	***2:20.294***	**(1)**		***76.18***	***13:58:25.726***
4 -	2:21.332	(3)	1.038	75.62	14:00:47.058
5 -	2:20.918	(2)	0.624	75.84	14:03:07.976

P19 18 Alex MURLEY

LAP	LAP TIME		DIFF	MPH	TIME OF DAY
1 -	3:21.678		1:00.720	52.99	13:53:40.637
2 -	2:21.924	(3)	0.966	75.30	13:56:02.561
3 -	2:22.984		2.026	74.75	13:58:25.545
4 -	2:21.862	(2)	0.904	75.34	14:00:47.407
5 -	***2:20.958***	**(1)**		***75.82***	***14:03:08.365***

P20 97 Reece GUYETT

LAP	LAP TIME		DIFF	MPH	TIME OF DAY
1 -	3:23.369		1:02.885	52.55	13:53:42.328
2 -	2:23.537		3.053	74.46	13:56:05.865
3 -	2:20.733	(2)	0.249	75.94	13:58:26.598
4 -	2:21.921	(3)	1.437	75.31	14:00:48.519
5 -	***2:20.484***	**(1)**		***76.08***	***14:03:09.003***

P21 165 Richard HUNT

LAP	LAP TIME		DIFF	MPH	TIME OF DAY
1 -	3:26.830		1:05.251	51.67	13:53:45.789
2 -	2:21.655	(2)	0.076	75.45	13:56:07.444
3 -	2:21.879		0.300	75.33	13:58:29.323
4 -	***2:21.579***	**(1)**		***75.49***	***14:00:50.902***
5 -	2:21.765	(3)	0.186	75.39	14:03:12.667

DIFF = Difference To Personal Best Lap

P22 77 Steve JORDAN

LAP	LAP TIME		DIFF	MPH	TIME OF DAY
1 -	3:24.434		1:01.661	52.28	13:53:43.393
2 -	***2:22.773***	**(1)**		***74.86***	***13:56:06.166***
3 -	2:23.174	(2)	0.401	74.65	13:58:29.340
4 -	2:23.902		1.129	74.27	14:00:53.242
5 -	2:23.529	(3)	0.756	74.46	14:03:16.771

P23 42 Martin PEARSON

LAP	LAP TIME		DIFF	MPH	TIME OF DAY
1 -	2:43.751		9.651	65.27	13:53:02.710
2 -	2:35.899	(3)	1.799	68.55	13:55:38.609
3 -	2:35.532	(2)	1.432	68.71	13:58:14.141
4 -	***2:34.100***	**(1)**		***69.35***	***14:00:48.241***
5 -	2:36.945		2.845	68.10	14:03:25.186

P24 90 Mark ELLERAY

LAP	LAP TIME		DIFF	MPH	TIME OF DAY
1 -	2:43.892		7.522	65.21	13:53:02.851
2 -	2:36.924	(2)	0.554	68.10	13:55:39.775
3 -	***2:36.370***	**(1)**		***68.35***	***13:58:16.145***
4 -	2:37.676		1.306	67.78	14:00:53.821
5 -	2:37.162	(3)	0.792	68.00	14:03:30.983

P25 11 Luke HARRIS

LAP	LAP TIME		DIFF	MPH	TIME OF DAY
1 -	3:30.880		1:06.332	50.68	13:53:49.839
2 -	2:25.782	(3)	1.234	73.31	13:56:15.621
3 -	2:26.062		1.514	73.17	13:58:41.683
4 -	***2:24.548***	**(1)**		***73.94***	***14:01:06.231***
5 -	2:24.888	(2)	0.340	73.76	14:03:31.119

P26 39 Luke O'HIGGINS

LAP	LAP TIME		DIFF	MPH	TIME OF DAY
1 -	3:28.231		1:03.010	51.32	13:53:47.190
2 -	2:26.409	(3)	1.188	73.00	13:56:13.599
3 -	2:26.546		1.325	72.93	13:58:40.145
4 -	2:25.764	(2)	0.543	73.32	14:01:05.909
5 -	***2:25.221***	**(1)**		***73.59***	***14:03:31.130***

P27 58 Chris ROSE

LAP	LAP TIME		DIFF	MPH	TIME OF DAY
1 -	3:28.366		1:02.952	51.29	13:53:47.325
2 -	2:26.454		1.040	72.97	13:56:13.779
3 -	2:26.453	(3)	1.039	72.97	13:58:40.232
4 -	2:25.830	(2)	0.416	73.29	14:01:06.062
5 -	***2:25.414***	**(1)**		***73.50***	***14:03:31.476***

P28 12 Peter THORNE

LAP	LAP TIME		DIFF	MPH	TIME OF DAY
1 -	3:32.278		1:01.732	50.34	13:53:51.237
2 -	2:31.523		0.977	70.53	13:56:22.760
3 -	2:30.692	(2)	0.146	70.92	13:58:53.452
4 -	***2:30.546***	**(1)**		***70.99***	***14:01:23.998***
5 -	2:30.842	(3)	0.296	70.85	14:03:54.840

Weather / Track : Cloudy / Dry

Snetterton 300
Circuit Length = 2.9689 miles
Start: 13:50 Flag 14:01 End: 14:04

BMCRC - MRO Championships 2014 - Rnd 8 @ Snetterton 300

DFDS Seaways Yamaha Past Masters & National Junior Cup & Senior 300 Series

RACE 4 - LAP ANALYSIS

DIFF = Difference To Personal Best Lap

P29 22 Owen CHISLETT-BRUCE

LAP	LAP TIME		DIFF	MPH	TIME OF DAY
1 -	3:29.357		1:00.509	51.05	13:53:48.316
2 -	***2:28.848***	**(1)**		***71.80***	***13:56:17.164***
3 -	2:42.964		14.116	65.58	13:59:00.128
4 -	2:31.735	**(3)**	2.887	70.43	14:01:31.863
5 -	2:30.807	**(2)**	1.959	70.87	14:04:02.670

P30 87 Denise BUTTON

LAP	LAP TIME		DIFF	MPH	TIME OF DAY
1 -	2:53.919		12.363	61.45	13:53:12.878
2 -	2:45.367		3.811	64.63	13:55:58.245
3 -	2:42.268	**(2)**	0.712	65.86	13:58:40.513
4 -	***2:41.556***	**(1)**		***66.15***	***14:01:22.069***
5 -	2:42.648	**(3)**	1.092	65.71	14:04:04.717

P31 113 Dean BRADLEY

LAP	LAP TIME		DIFF	MPH	TIME OF DAY
1 -	3:40.438		1:02.191	48.48	13:53:59.397
2 -	2:38.405	**(2)**	0.158	67.47	13:56:37.802
3 -	***2:38.247***	**(1)**		***67.54***	***13:59:16.049***
4 -	2:38.981	**(3)**	0.734	67.22	14:01:55.030

Weather / Track : Cloudy / Dry

Snetterton 300
Circuit Length = 2.9689 miles
Start: 13:50 Flag 14:01 End: 14:04

BMCRC - MRO Championships 2014 - Rnd 8 @ Snetterton 300

DFDS Seaways Yamaha Past Masters & National Junior Cup & Senior 300 Serie

RACE 13 - GRID



Snetterton 300
Circuit Length = 2.9689 miles

These results are provisional until the conclusion of any judicial and technical matters.

Clerk Of Course :		Timekeeper :

Results can be found at www.tsl-timing.com

Printed - 14:10 Saturday, 06 September 2014

BMCRC - MRO Championships 2014 - Rnd 8 @ Snetterton 300

DFDS Seaways Yamaha Past Masters

RACE 13 - CLASSIFICATION

POS	NO	CL	PIC	NAME	ENTRY	LAPS	TIME	GAP	DIFF	MPH	BEST	ON
1	**50**		1	Graham HIGLETT	Yamaha - Face to Face Finance	**5**	11:11.865			79.54	**2:12.618**	5
2	**6**		2	Matt BARBER	Yamaha - TGR	**5**	11:13.037	**1.172**	1.172	79.40	**2:12.860**	3
3	**14**		3	Doug EDMONDSON	Yamaha - Wave Racing	**5**	11:16.975	**5.110**	3.938	78.93	**2:12.917**	3
4	**45**		4	Peter MOORE	Yamaha -	**5**	11:24.740	**12.875**	7.765	78.04	**2:14.256**	2
5	**39**		5	Dan WRIGHT	Yamaha - Steve King	**5**	11:33.061	**21.196**	8.321	77.10	**2:15.297**	4
6	**69**		6	Richard SAWYER	Yamaha -	**5**	11:33.823	**21.958**	0.762	77.02	**2:16.905**	4
7	**36**	C	1	Paul DAVIES	Yamaha -	**5**	11:40.719	**28.854**	6.896	76.26	**2:18.426**	2
8	**74**	C	2	Paul WHITBY	Yamaha -	**5**	11:45.622	**33.757**	4.903	75.73	**2:18.829**	5
9	**61**	C	3	James SHARPE	Yamaha - Barnack Group	**5**	11:46.111	**34.246**	0.489	75.68	**2:18.696**	5
10	**88**	R	1	Michael STANLEY	Yamaha -	**5**	11:53.544	**41.679**	7.433	74.89	**2:21.218**	2
11	**4**	C	4	Trevor SHARPE	Yamaha - Barnack Group	**5**	11:53.714	**41.849**	0.170	74.87	**2:20.152**	2
12	**68**		7	Kevin MARSHALL	Yamaha -	**5**	11:54.095	**42.230**	0.381	74.83	**2:21.179**	3
13	**92**	R	2	Matthew SHARPE	Yamaha - Barnack Group	**5**	11:57.664	**45.799**	3.569	74.46	**2:20.313**	4
14	**41**	C	5	Paul BOWLING	Yamaha - Ice Watch	**5**	12:20.036	**1:08.171**	22.372	72.21	**2:24.212**	2
15	**42**	C	6	Martin PEARSON	Yamaha - ASL Powerstream	**5**	12:53.214	**1:41.349**	33.178	69.11	**2:32.176**	5
16	**87**	R	3	Denise BUTTON	Yamaha -	**5**	13:38.500	**2:26.635**	45.286	65.29	**2:40.532**	4
					NOT CLASSIFIED							
DNF	**90**	C		Mark ELLERAY	Yamaha - Abbot Solutions	**4**	10:44.101	**1 Lap**	1 Lap	66.37	**2:38.746**	2

FASTEST LAP

50		Graham HIGLETT	Yamaha - Face to Face Finance	**5**	2:12.618	80.59 mph	129.70 kph
36	C	Paul DAVIES	Yamaha -	**2**	2:18.426	77.21 mph	124.25 kph
92	R	Matthew SHARPE	Yamaha - Barnack Group	**4**	2:20.313	76.17 mph	122.58 kph

Weather / Track : Cloudy / Dry

These results are provisional until the conclusion of any judicial and technical matters.

Snetterton 300
Circuit Length = 2.9689 miles
Start: 16:43 Flag 16:55 End: 16:58

Clerk Of Course :		Timekeeper :

Results can be found at www.tsl-timing.com

Printed - 17:00 Saturday, 06 September 2014

BMCRC - MRO Championships 2014 - Rnd 8 @ Snetterton 300

Kawasaki

National Junior Cup & Senior 300 Series

RACE 13 - CLASSIFICATION

POS	NO	CL	PIC	NAME	ENTRY	LAPS	TIME	GAP	DIFF	MPH	BEST	ON
1	**111**	J	1	Ryan FOLKES	Kawasaki -	**5**	12:23.443			71.88	**2:16.034**	3
2	**20**	J	2	Joel MARKLUND	Kawasaki - Marklund Solutions	**5**	12:30.133	**6.690**	6.690	71.24	**2:17.182**	2
3	**46**	J	3	Harry ROWLINGS	Kawasaki - Mum & Dad	**5**	12:37.628	**14.185**	7.495	70.53	**2:19.101**	5
4	**23** *	S	1	Carl MITCHELL	Kawasaki -	**5**	12:42.685	**19.242**	5.057	42.04	**2:19.131**	2
5	**18**	J	4	Alex MURLEY	Kawasaki - Redfern Stevens Ltd	**5**	12:48.093	**24.650**	5.408	69.57	**2:20.793**	4
6	**97**	J	5	Reece GUYETT	Kawasaki - Rose MOT Centre	**5**	12:48.673	**25.230**	0.580	69.52	**2:21.349**	5
7	**165**	S	2	Richard HUNT	Kawasaki -	**5**	12:49.089	**25.646**	0.416	69.48	**2:21.131**	4
8	**77**	S	3	Steve JORDAN	Kawasaki - Steve Jordan M/C	**5**	12:50.997	**27.554**	1.908	69.31	**2:21.729**	5
9	**11**	S	4	Luke HARRIS	Kawasaki - Steve Jordan/Nexx/ePayme	**5**	13:02.634	**39.191**	11.637	68.28	**2:22.364**	5
10	**58**	S	5	Chris ROSE	Kawasaki - Rose MOT Centre	**5**	13:02.984	**39.541**	0.350	68.25	**2:22.122**	5
11	**39**	J	6	Luke O'HIGGINS	Kawasaki -	**5**	13:05.822	**42.379**	2.838	68.00	**2:24.665**	5
12	**22**	J	7	Owen CHISLETT-BRUCE	Kawasaki - New Forest Chimney Sweeping	**5**	13:23.552	**1:00.109**	17.730	66.50	**2:27.971**	4
13	**12**	S	6	Peter THORNE	Kawasaki -	**5**	13:24.149	**1:00.706**	0.597	66.45	**2:27.892**	4
14	**113**	J	8	Dean BRADLEY	Kawasaki -	**4**	11:38.146	**1 Lap**	1 Lap	61.23	**2:39.107**	4

FASTEST LAP

111	J	Ryan FOLKES	Kawasaki -	**3**	2:16.034	78.56 mph	126.44 kph
23	S	Carl MITCHELL	Kawasaki -	**2**	2:19.131	76.82 mph	123.63 kph

Weather / Track : Cloudy / Dry

These results are provisional until the conclusion of any judicial and technical matters.

Snetterton 300
Circuit Length = 2.9689 miles
Start: 16:43 Flag 16:55 End: 16:58

Clerk Of Course :		Timekeeper :

Results can be found at www.tsl-timing.com

Printed - 17:02 Saturday, 06 September 2014

TSL SPORTS TIMING
TIMING SOLUTIONS LTD

MRO

BMCRC - MRO Championships 2014 - Rnd 8 @ Snetterton 300

DFDS Seaways Yamaha Past Masters & National Junior Cup & Senior 300 Series

RACE 13 - LAP CHART

LAP 1	@ 16:46:16.685	
NO	BEHIND	LAP TIME
50		2:19.459
6	0.262	2:19.721
45	0.499	2:19.958
14	0.603	2:20.062
69	3.439	2:22.898
36	6.994	2:26.453
74	7.027	2:26.486
88	7.607	2:27.066
61	7.944	2:27.403
68	8.308	2:27.767
39	9.774	2:29.233
4	10.910	2:30.369
92	11.876	2:31.335
41	13.731	2:33.190
42	21.074	2:40.533
90	24.894	2:44.353
87	32.411	2:51.870
111	57.782	3:17.241
20	58.549	3:18.008
46	1:00.459	3:19.918
18	1:01.809	3:21.268
97	1:02.608	3:22.067
77	1:03.496	3:22.955
165	1:04.129	3:23.588
11	1:06.296	3:25.755
39	1:07.080	3:26.539
22	1:07.777	3:27.236
58	1:07.872	3:27.331
12	1:10.791	3:30.250
113	1:20.136	3:39.595

LAP 2	@ 16:48:30.004	
NO	BEHIND	LAP TIME
50		2:13.319
6	0.415	2:13.472
45	1.436	2:14.256
14	1.504	2:14.220
69	8.301	2:18.181
39	11.871	2:15.416
36	12.101	2:18.426
74	14.272	2:20.564
88	15.506	2:21.218
61	15.609	2:20.984
68	16.867	2:21.878
4	17.743	2:20.152
92	20.061	2:21.504
41	24.624	2:24.212
42	41.650	2:33.895
90	50.321	2:38.746
111	1:00.991	2:16.528
87	1:01.225	2:42.133
20	1:02.412	2:17.182
46	1:06.723	2:19.583
18	1:10.126	2:21.636
97	1:10.941	2:21.652
77	1:12.117	2:21.940
165	1:12.314	2:21.504
11	1:18.106	2:25.129
39	1:18.604	2:24.843
58	1:18.879	2:24.326
22	1:24.120	2:29.662
12	1:26.422	2:28.950
113	1:47.115	2:40.298

LAP 3	@ 16:50:43.001	
NO	BEHIND	LAP TIME
50		2:12.997
6	0.278	2:12.860
14	1.424	2:12.917
45	2.975	2:14.536
69	14.199	2:18.895
39	14.313	2:15.439
36	17.801	2:18.697
61	21.918	2:19.306
74	22.143	2:20.868
88	24.774	2:22.265
68	25.049	2:21.179
4	25.456	2:20.710
92	29.321	2:22.257
41	37.292	2:25.665
42	1:02.218	2:33.565
111	1:04.028	2:16.034
20	1:08.767	2:19.352
46	1:13.202	2:19.476
23	2 Laps	8:03.236
90	1:17.902	2:40.578
18	1:19.930	2:22.801
97	1:19.980	2:22.036
165	1:20.515	2:21.198
77	1:21.379	2:22.259
11	1:29.928	2:24.819
87	1:30.175	2:41.947
39	1:30.341	2:24.734
58	1:30.517	2:24.635
22	1:41.807	2:30.684
12	1:41.832	2:28.407
113	2:13.264	2:39.146

LAP 4	@ 16:52:56.473	
NO	BEHIND	LAP TIME
50		2:13.472
6	0.102	2:13.296
14	1.134	2:13.182
45	4.337	2:14.834
39	16.138	2:15.297
69	17.632	2:16.905
36	22.970	2:18.641
74	27.546	2:18.875
61	28.168	2:19.722
88	32.627	2:21.325
68	33.163	2:21.586
4	33.684	2:21.700
92	36.162	2:20.313
41	50.396	2:26.576
111	1:06.683	2:16.127
20	1:13.095	2:17.800
46	1:19.280	2:19.550
42	1:21.791	2:33.045
23	2 Laps	2:19.131
18	1:27.251	2:20.793
97	1:28.077	2:21.569
165	1:28.174	2:21.131
77	1:30.021	2:22.114
11	1:41.023	2:24.567
58	1:41.615	2:24.570
39	1:41.910	2:25.041
90	1:44.854	2:40.424
12	1:56.252	2:27.892
22	1:56.306	2:27.971
87	1:57.235	2:40.532

LAP 5	@ 16:55:09.091	
NO	BEHIND	LAP TIME
50		2:12.618
6	1.172	2:13.688
14	5.110	2:16.594
45	12.875	2:21.156
39	21.196	2:17.676
69	21.958	2:16.944
113	1 Lap	2:39.107
36	28.854	2:18.502
74	33.757	2:18.829
61	34.246	2:18.696
88	41.679	2:21.670
4	41.849	2:20.783
68	42.230	2:21.685
92	45.799	2:22.255
41	1:08.171	2:30.393
111	1:11.578	2:17.513
20	1:18.268	2:17.791
46	1:25.763	2:19.101
23	2 Laps	2:20.318
18	1:36.228	2:21.595
97	1:36.808	2:21.349
165	1:37.224	2:21.668
77	1:39.132	2:21.729
42	1:41.349	2:32.176
11	1:50.769	2:22.364
58	1:51.119	2:22.122
39	1:53.957	2:24.665
22	2:11.687	2:27.999
12	2:12.284	2:28.650
87	2:26.635	2:42.018

Weather / Track : Cloudy / Dry

Snetterton 300
Circuit Length = 2.9689 miles
Start: 16:43 Flag 16:55 End: 16:58

Results can be found at www.tsl-timing.com

Printed - 17:04 Saturday, 06 September 2014

BMCRC - MRO Championships 2014 - Rnd 8 @ Snetterton 300

DFDS Seaways Yamaha Past Masters & National Junior Cup & Senior 300 Series

RACE 13 - LAP ANALYSIS

DIFF = Difference To Personal Best Lap

P1 50 Graham HIGLETT

LAP	LAP TIME		DIFF	MPH	TIME OF DAY
1 -	2:19.459		6.841	76.63	16:46:16.685
2 -	2:13.319	(3)	0.701	80.16	16:48:30.004
3 -	2:12.997	(2)	0.379	80.36	16:50:43.001
4 -	2:13.472		0.854	80.07	16:52:56.473
5 -	***2:12.618***	**(1)**		***80.59***	***16:55:09.091***

P2 6 Matt BARBER

LAP	LAP TIME		DIFF	MPH	TIME OF DAY
1 -	2:19.721		6.861	76.49	16:46:16.947
2 -	2:13.472	(3)	0.612	80.07	16:48:30.419
3 -	***2:12.860***	**(1)**		***80.44***	***16:50:43.279***
4 -	2:13.296	(2)	0.436	80.18	16:52:56.575
5 -	2:13.688		0.828	79.94	16:55:10.263

P3 14 Doug EDMONDSON

LAP	LAP TIME		DIFF	MPH	TIME OF DAY
1 -	2:20.062		7.145	76.30	16:46:17.288
2 -	2:14.220	(3)	1.303	79.63	16:48:31.508
3 -	***2:12.917***	**(1)**		***80.41***	***16:50:44.425***
4 -	2:13.182	(2)	0.265	80.25	16:52:57.607
5 -	2:16.594		3.677	78.24	16:55:14.201

P4 45 Peter MOORE

LAP	LAP TIME		DIFF	MPH	TIME OF DAY
1 -	2:19.958		5.702	76.36	16:46:17.184
2 -	***2:14.256***	**(1)**		***79.60***	***16:48:31.440***
3 -	2:14.536	(2)	0.280	79.44	16:50:45.976
4 -	2:14.834	(3)	0.578	79.26	16:53:00.810
5 -	2:21.156		6.900	75.71	16:55:21.966

P5 39 Dan WRIGHT

LAP	LAP TIME		DIFF	MPH	TIME OF DAY
1 -	2:29.233		13.936	71.61	16:46:26.459
2 -	2:15.416	(2)	0.119	78.92	16:48:41.875
3 -	2:15.439	(3)	0.142	78.91	16:50:57.314
4 -	***2:15.297***	**(1)**		***78.99***	***16:53:12.611***
5 -	2:17.676		2.379	77.63	16:55:30.287

P6 69 Richard SAWYER

LAP	LAP TIME		DIFF	MPH	TIME OF DAY
1 -	2:22.898		5.993	74.79	16:46:20.124
2 -	2:18.181	(3)	1.276	77.34	16:48:38.305
3 -	2:18.895		1.990	76.95	16:50:57.200
4 -	***2:16.905***	**(1)**		***78.06***	***16:53:14.105***
5 -	2:16.944	(2)	0.039	78.04	16:55:31.049

P7 36 Paul DAVIES

LAP	LAP TIME		DIFF	MPH	TIME OF DAY
1 -	2:26.453		8.027	72.97	16:46:23.679
2 -	***2:18.426***	**(1)**		***77.21***	***16:48:42.105***
3 -	2:18.697		0.271	77.06	16:51:00.802
4 -	2:18.641	(3)	0.215	77.09	16:53:19.443
5 -	2:18.502	(2)	0.076	77.16	16:55:37.945

DIFF = Difference To Personal Best Lap

P8 74 Paul WHITBY

LAP	LAP TIME		DIFF	MPH	TIME OF DAY
1 -	2:26.486		7.657	72.96	16:46:23.712
2 -	2:20.564	(3)	1.735	76.03	16:48:44.276
3 -	2:20.868		2.039	75.87	16:51:05.144
4 -	2:18.875	(2)	0.046	76.96	16:53:24.019
5 -	***2:18.829***	**(1)**		***76.98***	***16:55:42.848***

P9 61 James SHARPE

LAP	LAP TIME		DIFF	MPH	TIME OF DAY
1 -	2:27.403		8.707	72.50	16:46:24.629
2 -	2:20.984		2.288	75.81	16:48:45.613
3 -	2:19.306	(2)	0.610	76.72	16:51:04.919
4 -	2:19.722	(3)	1.026	76.49	16:53:24.641
5 -	***2:18.696***	**(1)**		***77.06***	***16:55:43.337***

P10 88 Michael STANLEY

LAP	LAP TIME		DIFF	MPH	TIME OF DAY
1 -	2:27.066		5.848	72.67	16:46:24.292
2 -	***2:21.218***	**(1)**		***75.68***	***16:48:45.510***
3 -	2:22.265		1.047	75.12	16:51:07.775
4 -	2:21.325	(2)	0.107	75.62	16:53:29.100
5 -	2:21.670	(3)	0.452	75.44	16:55:50.770

P11 4 Trevor SHARPE

LAP	LAP TIME		DIFF	MPH	TIME OF DAY
1 -	2:30.369		10.217	71.07	16:46:27.595
2 -	***2:20.152***	**(1)**		***76.26***	***16:48:47.747***
3 -	2:20.710	(2)	0.558	75.95	16:51:08.457
4 -	2:21.700		1.548	75.42	16:53:30.157
5 -	2:20.783	(3)	0.631	75.91	16:55:50.940

P12 68 Kevin MARSHALL

LAP	LAP TIME		DIFF	MPH	TIME OF DAY
1 -	2:27.767		6.588	72.33	16:46:24.993
2 -	2:21.878		0.699	75.33	16:48:46.871
3 -	***2:21.179***	**(1)**		***75.70***	***16:51:08.050***
4 -	2:21.586	(2)	0.407	75.48	16:53:29.636
5 -	2:21.685	(3)	0.506	75.43	16:55:51.321

P13 92 Matthew SHARPE

LAP	LAP TIME		DIFF	MPH	TIME OF DAY
1 -	2:31.335		11.022	70.62	16:46:28.561
2 -	2:21.504	(2)	1.191	75.53	16:48:50.065
3 -	2:22.257		1.944	75.13	16:51:12.322
4 -	***2:20.313***	**(1)**		***76.17***	***16:53:32.635***
5 -	2:22.255	(3)	1.942	75.13	16:55:54.890

P14 41 Paul BOWLING

LAP	LAP TIME		DIFF	MPH	TIME OF DAY
1 -	2:33.190		8.978	69.77	16:46:30.416
2 -	***2:24.212***	**(1)**		***74.11***	***16:48:54.628***
3 -	2:25.665	(2)	1.453	73.37	16:51:20.293
4 -	2:26.576	(3)	2.364	72.91	16:53:46.869
5 -	2:30.393		6.181	71.06	16:56:17.262

Weather / Track : Cloudy / Dry

Snetterton 300
Circuit Length = 2.9689 miles
Start: 16:43 Flag 16:55 End: 16:58

BMCRC - MRO Championships 2014 - Rnd 8 @ Snetterton 300

DFDS Seaways Yamaha Past Masters & National Junior Cup & Senior 300 Series

RACE 13 - LAP ANALYSIS

DIFF = Difference To Personal Best Lap

P15 111 Ryan FOLKES

LAP	LAP TIME		DIFF	MPH	TIME OF DAY
1 -	3:17.241		1:01.207	54.18	16:47:14.467
2 -	2:16.528	(3)	0.494	78.28	16:49:30.995
3 -	***2:16.034***	**(1)**		***78.56***	***16:51:47.029***
4 -	2:16.127	(2)	0.093	78.51	16:54:03.156
5 -	2:17.513		1.479	77.72	16:56:20.669

P16 20 Joel MARKLUND

LAP	LAP TIME		DIFF	MPH	TIME OF DAY
1 -	3:18.008		1:00.826	53.97	16:47:15.234
2 -	***2:17.182***	**(1)**		***77.91***	***16:49:32.416***
3 -	2:19.352		2.170	76.69	16:51:51.768
4 -	2:17.800	(3)	0.618	77.56	16:54:09.568
5 -	2:17.791	(2)	0.609	77.56	16:56:27.359

P17 46 Harry ROWLINGS

LAP	LAP TIME		DIFF	MPH	TIME OF DAY
1 -	3:19.918		1:00.817	53.46	16:47:17.144
2 -	2:19.583		0.482	76.57	16:49:36.727
3 -	2:19.476	(2)	0.375	76.63	16:51:56.203
4 -	2:19.550	(3)	0.449	76.58	16:54:15.753
5 -	***2:19.101***	**(1)**		***76.83***	***16:56:34.854***

P18 23 Carl MITCHELL

LAP	LAP TIME		DIFF	MPH	TIME OF DAY
1 -	8:03.236	(3)	5:44.105	22.11	16:52:00.462
2 -	***2:19.131***	**(1)**		***76.82***	***16:54:19.593***
3 -	2:20.318	(2)	1.187	76.17	16:56:39.911

P19 18 Alex MURLEY

LAP	LAP TIME		DIFF	MPH	TIME OF DAY
1 -	3:21.268		1:00.475	53.10	16:47:18.494
2 -	2:21.636	(3)	0.843	75.46	16:49:40.130
3 -	2:22.801		2.008	74.84	16:52:02.931
4 -	***2:20.793***	**(1)**		***75.91***	***16:54:23.724***
5 -	2:21.595	(2)	0.802	75.48	16:56:45.319

P20 97 Reece GUYETT

LAP	LAP TIME		DIFF	MPH	TIME OF DAY
1 -	3:22.067		1:00.718	52.89	16:47:19.293
2 -	2:21.652	(3)	0.303	75.45	16:49:40.945
3 -	2:22.036		0.687	75.24	16:52:02.981
4 -	2:21.569	(2)	0.220	75.49	16:54:24.550
5 -	***2:21.349***	**(1)**		***75.61***	***16:56:45.899***

P21 165 Richard HUNT

LAP	LAP TIME		DIFF	MPH	TIME OF DAY
1 -	3:23.588		1:02.457	52.49	16:47:20.814
2 -	2:21.504	(3)	0.373	75.53	16:49:42.318
3 -	2:21.198	(2)	0.067	75.69	16:52:03.516
4 -	***2:21.131***	**(1)**		***75.73***	***16:54:24.647***
5 -	2:21.668		0.537	75.44	16:56:46.315

P22 77 Steve JORDAN

LAP	LAP TIME		DIFF	MPH	TIME OF DAY
1 -	3:22.955		1:01.226	52.66	16:47:20.181

DIFF = Difference To Personal Best Lap

2 -	2:21.940	(2)	0.211	75.29	16:49:42.121
3 -	2:22.259		0.530	75.13	16:52:04.380
4 -	2:22.114	(3)	0.385	75.20	16:54:26.494
5 -	***2:21.729***	**(1)**		***75.41***	***16:56:48.223***

P23 42 Martin PEARSON

LAP	LAP TIME		DIFF	MPH	TIME OF DAY
1 -	2:40.533		8.357	66.57	16:46:37.759
2 -	2:33.895		1.719	69.45	16:49:11.654
3 -	2:33.565	(3)	1.389	69.59	16:51:45.219
4 -	2:33.045	(2)	0.869	69.83	16:54:18.264
5 -	***2:32.176***	**(1)**		***70.23***	***16:56:50.440***

P24 11 Luke HARRIS

LAP	LAP TIME		DIFF	MPH	TIME OF DAY
1 -	3:25.755		1:03.391	51.94	16:47:22.981
2 -	2:25.129		2.765	73.64	16:49:48.110
3 -	2:24.819	(3)	2.455	73.80	16:52:12.929
4 -	2:24.567	(2)	2.203	73.93	16:54:37.496
5 -	***2:22.364***	**(1)**		***75.07***	***16:56:59.860***

P25 58 Chris ROSE

LAP	LAP TIME		DIFF	MPH	TIME OF DAY
1 -	3:27.331		1:05.209	51.55	16:47:24.557
2 -	2:24.326	(2)	2.204	74.05	16:49:48.883
3 -	2:24.635		2.513	73.89	16:52:13.518
4 -	2:24.570	(3)	2.448	73.93	16:54:38.088
5 -	***2:22.122***	**(1)**		***75.20***	***16:57:00.210***

P26 39 Luke O'HIGGINS

LAP	LAP TIME		DIFF	MPH	TIME OF DAY
1 -	3:26.539		1:01.874	51.74	16:47:23.765
2 -	2:24.843	(3)	0.178	73.79	16:49:48.608
3 -	2:24.734	(2)	0.069	73.84	16:52:13.342
4 -	2:25.041		0.376	73.69	16:54:38.383
5 -	***2:24.665***	**(1)**		***73.88***	***16:57:03.048***

P27 22 Owen CHISLETT-BRUCE

LAP	LAP TIME		DIFF	MPH	TIME OF DAY
1 -	3:27.236		59.265	51.57	16:47:24.462
2 -	2:29.662	(3)	1.691	71.41	16:49:54.124
3 -	2:30.684		2.713	70.93	16:52:24.808
4 -	***2:27.971***	**(1)**		***72.23***	***16:54:52.779***
5 -	2:27.999	(2)	0.028	72.21	16:57:20.778

P28 12 Peter THORNE

LAP	LAP TIME		DIFF	MPH	TIME OF DAY
1 -	3:30.250		1:02.358	50.83	16:47:27.476
2 -	2:28.950		1.058	71.75	16:49:56.426
3 -	2:28.407	(2)	0.515	72.01	16:52:24.833
4 -	***2:27.892***	**(1)**		***72.26***	***16:54:52.725***
5 -	2:28.650	(3)	0.758	71.90	16:57:21.375

P29 87 Denise BUTTON

LAP	LAP TIME		DIFF	MPH	TIME OF DAY
1 -	2:51.870		11.338	62.18	16:46:49.096
2 -	2:42.133		1.601	65.92	16:49:31.229
3 -	2:41.947	(2)	1.415	65.99	16:52:13.176

Weather / Track : Cloudy / Dry

Snetterton 300
Circuit Length = 2.9689 miles
Start: 16:43 Flag 16:55 End: 16:58

BMCRC - MRO Championships 2014 - Rnd 8 @ Snetterton 300

DFDS Seaways Yamaha Past Masters & National Junior Cup & Senior 300 Series

RACE 13 - LAP ANALYSIS

DIFF = Difference To Personal Best Lap

4 -	***2:40.532*** **(1)**			***66.57***	***16:54:53.708***
5 -	2:42.018 **(3)**		1.486	65.96	16:57:35.726

P30 113 Dean BRADLEY

LAP	LAP TIME		DIFF	MPH	TIME OF DAY
1 -	3:39.595		1:00.488	48.67	16:47:36.821
2 -	2:40.298	**(3)**	1.191	66.67	16:50:17.119
3 -	2:39.146	**(2)**	0.039	67.15	16:52:56.265
4 -	***2:39.107***	**(1)**		***67.17***	***16:55:35.372***

P31 90 Mark ELLERAY

LAP	LAP TIME		DIFF	MPH	TIME OF DAY
1 -	2:44.353		5.607	65.03	16:46:41.579
2 -	***2:38.746***	**(1)**		***67.32***	***16:49:20.325***
3 -	2:40.578	**(3)**	1.832	66.56	16:52:00.903
4 -	2:40.424	**(2)**	1.678	66.62	16:54:41.327

Weather / Track : Cloudy / Dry

Snetterton 300
Circuit Length = 2.9689 miles
Start: 16:43 Flag 16:55 End: 16:58

Kawasaki

DFDS SEAWAYS

BMCRC - MRO Championships 2014 - Rnd 8 @ Snetterton 300

DFDS Seaways Yamaha Past Masters & National Junior Cup & Senior 300 Serie

RACE 4 - GRID

ROW 13	38 113 Dean BRADLEY	37 12 Peter THORNE	
ROW 12	36 22 Owen CHISLETT-BRUCE	35 39 Luke O'HIGGINS	34 58 Chris ROSE
ROW 11	33 11 Luke HARRIS	32 77 Steve JORDAN	31 165 Richard HUNT
ROW 10	30 97 Reece GUYETT	29 18 Alex MURLEY	28 23 Carl MITCHELL
ROW 9	27 46 Harry ROWLINGS	26 20 Joel MARKLUND	25 111 Ryan FOLKES
ROW 8			
ROW 7			
ROW 6	17 90 Mark ELLERAY	16 87 Denise BUTTON	
ROW 5	15 42 Martin PEARSON	14 41 Paul BOWLING	13 92 Matthew SHARPE
ROW 4	12 68 Kevin MARSHALL	11 4 Trevor SHARPE	10 88 Michael STANLEY
ROW 3	9 61 James SHARPE	8 74 Paul WHITBY	7 36 Paul DAVIES
ROW 2	6 69 Richard SAWYER	5 39 Dan WRIGHT	4 45 Peter MOORE
ROW 1	3 14 Doug EDMONDSON	2 6 Matt BARBER	1 50 Graham HIGLETT

Pole

Snetterton 300
Circuit Length = 2.9689 miles

These results are provisional until the conclusion of any judicial and technical matters.

Clerk Of Course :		Timekeeper :

Results can be found at www.tsl-timing.com

Printed - 17:07 Saturday, 06 September 2014

TSL SPORTS TIMING
TIMING SOLUTIONS LTD

MRO

BMCRC - MRO Championships 2014 - Rnd 8 @ Snetterton 300

DFDS Seaways Yamaha Past Masters

RACE 4 - CLASSIFICATION

POS	NO	CL	PIC	NAME	ENTRY	LAPS	TIME	GAP	DIFF	MPH	BEST	ON
1	**50**		1	Graham HIGLETT	Yamaha - Face to Face Finance	**7**	15:41.617			79.45	**2:12.897**	5
2	**6**		2	Matt BARBER	Yamaha - TGR	**7**	15:45.209	**3.592**	3.592	79.15	**2:12.576**	6
3	**45**		3	Peter MOORE	Yamaha -	**7**	15:46.089	**4.472**	0.880	79.07	**2:13.173**	7
4	**39**		4	Dan WRIGHT	Yamaha - Steve King	**7**	15:46.345	**4.728**	0.256	79.05	**2:13.696**	3
5	**14**		5	Doug EDMONDSON	Yamaha - Wave Racing	**7**	15:46.519	**4.902**	0.174	79.04	**2:13.419**	7
6	**69**		6	Richard SAWYER	Yamaha -	**7**	16:10.445	**28.828**	23.926	77.09	**2:17.288**	2
7	**36**	C	1	Paul DAVIES	Yamaha -	**7**	16:14.208	**32.591**	3.763	76.79	**2:16.853**	7
8	**61**	C	2	James SHARPE	Yamaha - Barnack Group	**7**	16:28.995	**47.378**	14.787	75.64	**2:18.461**	7
9	**4**	C	3	Trevor SHARPE	Yamaha - Barnack Group	**7**	16:31.178	**49.561**	2.183	75.48	**2:19.079**	7
10	**88**	R	1	Michael STANLEY	Yamaha -	**7**	16:33.304	**51.687**	2.126	75.32	**2:19.676**	5
11	**68**		7	Kevin MARSHALL	Yamaha -	**7**	16:41.641	**1:00.024**	8.337	74.69	**2:21.400**	4
12	**92**	R	2	Matthew SHARPE	Yamaha - Barnack Group	**7**	16:44.470	**1:02.853**	2.829	74.48	**2:19.864**	7
13	**54**		8	Steve HIGERTY	Yamaha -	**7**	16:58.193	**1:16.576**	13.723	73.47	**2:23.319**	4
14	**42**	C	4	Martin PEARSON	Yamaha - ASL Powerstream	**6**	15:56.116	**1 Lap**	1 Lap	67.07	**2:34.610**	5
15	**87**	R	3	Denise BUTTON	Yamaha -	**6**	15:59.918	**1 Lap**	3.802	66.80	**2:36.303**	5
					NOT CLASSIFIED							
DNF	**41**	C		Paul BOWLING	Yamaha - Ice Watch	**4**	10:04.815	**3 Laps**	2 Laps	70.68	**2:28.194**	2
DNF	**90**	C		Mark ELLERAY	Yamaha - Abbot Solutions	**2**	5:23.320	**5 Laps**	2 Laps	66.11	**2:37.325**	2
DNF	**74**	C		Paul WHITBY	Yamaha -	**0**						

FASTEST LAP

6		Matt BARBER	Yamaha - TGR	**6**	2:12.576	80.61 mph	129.74 kph
36	C	Paul DAVIES	Yamaha -	**7**	2:16.853	78.09 mph	125.68 kph
88	R	Michael STANLEY	Yamaha -	**5**	2:19.676	76.52 mph	123.14 kph

Weather / Track : Cloudy / Dry

These results are provisional until the conclusion of any judicial and technical matters.

Snetterton 300
Circuit Length = 2.9689 miles
Start: 11:07 Flag 11:23 End: 11:25

Clerk Of Course :		Timekeeper :

Results can be found at www.tsl-timing.com

Printed - 11:32 Sunday, 07 September 2014

BMCRC - MRO Championships 2014 - Rnd 8 @ Snetterton 300

Kawasaki

National Junior Cup & Senior 300 Series

RACE 4 - CLASSIFICATION

POS	NO	CL	PIC	NAME	ENTRY	LAPS	TIME	GAP	DIFF	MPH	BEST	ON
1	**111**	J	*1*	Ryan FOLKES	Kawasaki -	**7**	17:02.297			73.18	**2:16.065**	4
2	**20**	J	*2*	Joel MARKLUND	Kawasaki - Marklund Solutions	**7**	17:08.963	**6.666**	6.666	72.71	**2:16.370**	7
3	**46**	J	*3*	Harry ROWLINGS	Kawasaki - Mum & Dad	**7**	17:09.074	**6.777**	0.111	72.70	**2:16.756**	7
4	**18**	J	*4*	Alex MURLEY	Kawasaki - Redfern Stevens Ltd	**7**	17:28.751	**26.454**	19.677	71.33	**2:19.456**	5
5	**23**	S	*1*	Carl MITCHELL	Kawasaki -	**7**	17:28.810	**26.513**	0.059	71.33	**2:19.024**	3
6	**97**	J	*5*	Reece GUYETT	Kawasaki - Rose MOT Centre	**7**	17:37.506	**35.209**	8.696	70.74	**2:20.795**	2
7	**77**	S	*2*	Steve JORDAN	Kawasaki - Steve Jordan M/C	**7**	17:37.976	**35.679**	0.470	70.71	**2:20.478**	4
8	**11**	S	*3*	Luke HARRIS	Kawasaki - Steve Jordan/Nexx/ePayme	**7**	17:38.275	**35.978**	0.299	70.69	**2:20.447**	4
9	**39**	J	*6*	Luke O'HIGGINS	Kawasaki -	**7**	17:57.078	**54.781**	18.803	69.46	**2:23.590**	7
10	**58**	S	*4*	Chris ROSE	Kawasaki - Rose MOT Centre	**7**	17:58.486	**56.189**	1.408	69.37	**2:23.649**	3
11	**22**	J	*7*	Owen CHISLETT-BRUCE	Kawasaki - New Forest Chimney Sweeping	**6**	16:01.609	**1 Lap**	1 Lap	66.68	**2:28.209**	2
12	**12**	S	*5*	Peter THORNE	Kawasaki -	**6**	16:09.259	**1 Lap**	7.650	66.16	**2:29.155**	5
13	**113**	J	*8*	Dean BRADLEY	Kawasaki -	**6**	17:10.704	**1 Lap**	1:01.445	62.21	**2:38.478**	6
					NOT CLASSIFIED							
DNF	**165**	S		Richard HUNT	Kawasaki -	**6**	15:16.899	**1 Lap**		69.94	**2:20.663**	5
					FASTEST LAP							
	111	J		Ryan FOLKES	Kawasaki -	**4**	2:16.065	78.55 mph		126.41 kph		
	23	S		Carl MITCHELL	Kawasaki -	**3**	2:19.024	76.87 mph		123.72 kph		

Weather / Track : Cloudy / Dry

These results are provisional until the conclusion of any judicial and technical matters.

Snetterton 300
Circuit Length = 2.9689 miles
Start: 11:07 Flag 11:23 End: 11:25

Clerk Of Course :		Timekeeper :

Results can be found at www.tsl-timing.com

Printed - 11:27 Sunday, 07 September 2014

TSL SPORTS TIMING
TIMING SOLUTIONS LTD

MRO

BMCRC - MRO Championships 2014 - Rnd 8 @ Snetterton 300

DFDS Seaways Yamaha Past Masters & National Junior Cup & Senior 300 Series

RACE 4 - LAP CHART

LAP 1 @ 11:09:49.263

NO	BEHIND	LAP TIME
50		2:20.388
39	0.099	2:20.487
45	0.943	2:21.331
6	1.667	2:22.055
14	1.741	2:22.129
69	3.107	2:23.495
88	8.162	2:28.550
36	8.658	2:29.046
61	8.847	2:29.235
4	9.355	2:29.743
68	9.777	2:30.165
54	12.535	2:32.923
92	14.069	2:34.457
41	15.979	2:36.367
90	25.607	2:45.995
42	26.371	2:46.759
87	28.253	2:48.641
111	1:01.934	3:22.322
20	1:04.177	3:24.565
46	1:04.275	3:24.663
18	1:07.247	3:27.635
97	1:08.595	3:28.983
23	1:08.786	3:29.174
165	1:09.211	3:29.599
77	1:10.513	3:30.901
11	1:10.770	3:31.158
39	1:12.960	3:33.348
58	1:13.464	3:33.852
22	1:13.524	3:33.912
12	1:19.297	3:39.685
113	1:27.729	3:48.117

LAP 2 @ 11:12:03.625

NO	BEHIND	LAP TIME
50		2:14.362
39	0.077	2:14.340
45	1.739	2:15.158
6	2.610	2:15.305
14	2.725	2:15.346
69	6.033	2:17.288
36	13.479	2:19.183
88	15.391	2:21.591
61	15.487	2:21.002
4	16.956	2:21.963
68	17.185	2:21.770
54	23.495	2:25.322
92	24.135	2:24.428
41	29.811	2:28.194
90	48.570	2:37.325
42	49.301	2:37.292
87	52.148	2:38.257
111	1:03.811	2:16.239
20	1:07.773	2:17.958
46	1:07.881	2:17.968
18	1:13.967	2:21.082
23	1:14.680	2:20.256
97	1:15.028	2:20.795
165	1:15.859	2:21.010
77	1:16.870	2:20.719
11	1:16.982	2:20.574
39	1:22.655	2:24.057
58	1:23.302	2:24.200
22	1:27.371	2:28.209
12	1:36.211	2:31.276
113	1:54.192	2:40.825

LAP 3 @ 11:14:17.398

NO	BEHIND	LAP TIME
39		2:13.696
50	0.223	2:13.996
45	1.822	2:13.856
14	2.753	2:13.801
6	3.208	2:14.371
69	10.262	2:18.002
36	17.203	2:17.497
88	23.544	2:21.926
61	23.875	2:22.161
4	24.438	2:21.255
68	25.030	2:21.618
92	33.328	2:22.966
54	33.920	2:24.198
41	46.277	2:30.239
111	1:06.785	2:16.747
20	1:12.094	2:18.094
46	1:12.264	2:18.156
42	1:15.335	2:39.807
87	1:17.379	2:39.004
23	1:19.931	2:19.024
18	1:20.689	2:20.495
97	1:22.197	2:20.942
165	1:22.964	2:20.878
11	1:23.743	2:20.534
77	1:24.540	2:21.443
39	1:32.846	2:23.964
58	1:33.178	2:23.649
22	1:44.546	2:30.948
12	1:52.873	2:30.435

LAP 4 @ 11:16:31.237

NO	BEHIND	LAP TIME
50		2:13.616
39	2.087	2:15.926
45	2.802	2:14.819
6	2.921	2:13.552
14	3.034	2:14.120
113	1 Lap	2:41.128
69	15.423	2:19.000
36	20.372	2:17.008
61	29.611	2:19.575
4	30.379	2:19.780
88	30.886	2:21.181
68	32.591	2:21.400
92	41.062	2:21.573
54	43.400	2:23.319
41	1:02.453	2:30.015
111	1:09.011	2:16.065
20	1:15.117	2:16.862
46	1:15.496	2:17.071
23	1:26.862	2:20.770
18	1:27.148	2:20.298
97	1:29.820	2:21.462
11	1:30.351	2:20.447
77	1:31.179	2:20.478
165	1:31.310	2:22.185
39	1:43.076	2:24.069
58	1:43.425	2:24.086
87	1:43.845	2:40.305
42	1:44.119	2:42.623
22	2:00.790	2:30.083
12	2:08.297	2:29.263

LAP 5 @ 11:18:44.134

NO	BEHIND	LAP TIME
50		2:12.897
39	3.291	2:14.101
6	3.396	2:13.372
45	3.775	2:13.870
14	4.252	2:14.115
69	20.118	2:17.592
36	25.097	2:17.622
113	1 Lap	2:40.518
61	36.096	2:19.382
4	36.997	2:19.515
88	37.665	2:19.676
68	42.084	2:22.390
92	48.290	2:20.125
54	53.963	2:23.460
111	1:12.765	2:16.651
20	1:19.415	2:17.195
46	1:19.612	2:17.013
23	1:33.108	2:19.143
18	1:33.707	2:19.456
97	1:38.430	2:21.507
11	1:38.559	2:21.105
165	1:39.076	2:20.663
77	1:39.149	2:20.867
39	1:54.162	2:23.983
58	1:54.257	2:23.729
42	2:05.832	2:34.610
87	2:07.251	2:36.303

LAP 6 @ 11:20:57.323

NO	BEHIND	LAP TIME
50		2:13.189
6	2.783	2:12.576
22	1 Lap	2:29.307
39	4.116	2:14.014
45	4.468	2:13.882
14	4.652	2:13.589
12	1 Lap	2:29.155
69	24.468	2:17.539
36	28.907	2:16.999
61	42.086	2:19.179
4	43.651	2:19.843
88	44.540	2:20.064
68	50.485	2:21.590
92	56.158	2:21.057
113	1 Lap	2:41.638
54	1:05.201	2:24.427
111	1:16.048	2:16.472
46	1:23.870	2:17.447
20	1:24.145	2:17.919
18	1:40.455	2:19.937
23	1:40.665	2:20.746
97	1:47.206	2:21.965
11	1:48.410	2:23.040
165	1:48.451	2:22.564
77	1:48.460	2:22.500
58	2:04.781	2:23.713
39	2:05.040	2:24.067

LAP 7 @ 11:23:10.492

NO	BEHIND	LAP TIME
50		2:13.169
6	3.592	2:13.978
45	4.472	2:13.173
39	4.728	2:13.781
14	4.902	2:13.419
42	1 Lap	2:35.025
87	1 Lap	2:37.408
22	1 Lap	2:29.150
12	1 Lap	2:29.445
69	28.828	2:17.529
36	32.591	2:16.853
61	47.378	2:18.461
4	49.561	2:19.079
88	51.687	2:20.316
68	1:00.024	2:22.708
92	1:02.853	2:19.864
54	1:16.576	2:24.544
111	1:20.680	2:17.801
20	1:27.346	2:16.370
46	1:27.457	2:16.756
113	1 Lap	2:38.478
18	1:47.134	2:19.848
23	1:47.193	2:19.697
97	1:55.889	2:21.852
77	1:56.359	2:21.068
11	1:56.658	2:21.417
39	2:15.461	2:23.590
58	2:16.869	2:25.257

Weather / Track : Cloudy / Dry

Snetterton 300
Circuit Length = 2.9689 miles
Start: 11:07 Flag 11:23 End: 11:25

Results can be found at www.tsl-timing.com

Printed - 11:28 Sunday, 07 September 2014

BMCRC - MRO Championships 2014 - Rnd 8 @ Snetterton 300

DFDS Seaways Yamaha Past Masters & National Junior Cup & Senior 300 Series

RACE 4 - LAP ANALYSIS

DIFF = Difference To Personal Best Lap

P1 50 Graham HIGLETT

LAP	LAP TIME	DIFF	MPH	TIME OF DAY
1 -	2:20.388	7.491	76.13	11:09:49.263
2 -	2:14.362	1.465	79.54	11:12:03.625
3 -	2:13.996	1.099	79.76	11:14:17.621
4 -	2:13.616	0.719	79.99	11:16:31.237
5 -	***2:12.897*** **(1)**		***80.42***	***11:18:44.134***
6 -	2:13.189 **(3)**	0.292	80.24	11:20:57.323
7 -	2:13.169 **(2)**	0.272	80.25	11:23:10.492

P2 6 Matt BARBER

LAP	LAP TIME	DIFF	MPH	TIME OF DAY
1 -	2:22.055	9.479	75.23	11:09:50.930
2 -	2:15.305	2.729	78.99	11:12:06.235
3 -	2:14.371	1.795	79.54	11:14:20.606
4 -	2:13.552 **(3)**	0.976	80.02	11:16:34.158
5 -	2:13.372 **(2)**	0.796	80.13	11:18:47.530
6 -	***2:12.576*** **(1)**		***80.61***	***11:21:00.106***
7 -	2:13.978	1.402	79.77	11:23:14.084

P3 45 Peter MOORE

LAP	LAP TIME	DIFF	MPH	TIME OF DAY
1 -	2:21.331	8.158	75.62	11:09:50.206
2 -	2:15.158	1.985	79.07	11:12:05.364
3 -	2:13.856 **(2)**	0.683	79.84	11:14:19.220
4 -	2:14.819	1.646	79.27	11:16:34.039
5 -	2:13.870 **(3)**	0.697	79.83	11:18:47.909
6 -	2:13.882	0.709	79.83	11:21:01.791
7 -	***2:13.173*** **(1)**		***80.25***	***11:23:14.964***

P4 39 Dan WRIGHT

LAP	LAP TIME	DIFF	MPH	TIME OF DAY
1 -	2:20.487	6.791	76.07	11:09:49.362
2 -	2:14.340	0.644	79.55	11:12:03.702
3 -	***2:13.696*** **(1)**		***79.94***	***11:14:17.398***
4 -	2:15.926	2.230	78.63	11:16:33.324
5 -	2:14.101	0.405	79.70	11:18:47.425
6 -	2:14.014 **(3)**	0.318	79.75	11:21:01.439
7 -	2:13.781 **(2)**	0.085	79.89	11:23:15.220

P5 14 Doug EDMONDSON

LAP	LAP TIME	DIFF	MPH	TIME OF DAY
1 -	2:22.129	8.710	75.19	11:09:51.004
2 -	2:15.346	1.927	78.96	11:12:06.350
3 -	2:13.801 **(3)**	0.382	79.88	11:14:20.151
4 -	2:14.120	0.701	79.69	11:16:34.271
5 -	2:14.115	0.696	79.69	11:18:48.386
6 -	2:13.589 **(2)**	0.170	80.00	11:21:01.975
7 -	***2:13.419*** **(1)**		***80.10***	***11:23:15.394***

P6 69 Richard SAWYER

LAP	LAP TIME	DIFF	MPH	TIME OF DAY
1 -	2:23.495	6.207	74.48	11:09:52.370
2 -	***2:17.288*** **(1)**		***77.85***	***11:12:09.658***
3 -	2:18.002	0.714	77.44	11:14:27.660
4 -	2:19.000	1.712	76.89	11:16:46.660
5 -	2:17.592	0.304	77.67	11:19:04.252
6 -	2:17.539 **(3)**	0.251	77.70	11:21:21.791
7 -	2:17.529 **(2)**	0.241	77.71	11:23:39.320

DIFF = Difference To Personal Best Lap

P7 36 Paul DAVIES

LAP	LAP TIME	DIFF	MPH	TIME OF DAY
1 -	2:29.046	12.193	71.70	11:09:57.921
2 -	2:19.183	2.330	76.79	11:12:17.104
3 -	2:17.497	0.644	77.73	11:14:34.601
4 -	2:17.008 **(3)**	0.155	78.01	11:16:51.609
5 -	2:17.622	0.769	77.66	11:19:09.231
6 -	2:16.999 **(2)**	0.146	78.01	11:21:26.230
7 -	***2:16.853*** **(1)**		***78.09***	***11:23:43.083***

P8 61 James SHARPE

LAP	LAP TIME	DIFF	MPH	TIME OF DAY
1 -	2:29.235	10.774	71.61	11:09:58.110
2 -	2:21.002	2.541	75.80	11:12:19.112
3 -	2:22.161	3.700	75.18	11:14:41.273
4 -	2:19.575	1.114	76.57	11:17:00.848
5 -	2:19.382 **(3)**	0.921	76.68	11:19:20.230
6 -	2:19.179 **(2)**	0.718	76.79	11:21:39.409
7 -	***2:18.461*** **(1)**		***77.19***	***11:23:57.870***

P9 4 Trevor SHARPE

LAP	LAP TIME	DIFF	MPH	TIME OF DAY
1 -	2:29.743	10.664	71.37	11:09:58.618
2 -	2:21.963	2.884	75.28	11:12:20.581
3 -	2:21.255	2.176	75.66	11:14:41.836
4 -	2:19.780 **(3)**	0.701	76.46	11:17:01.616
5 -	2:19.515 **(2)**	0.436	76.60	11:19:21.131
6 -	2:19.843	0.764	76.42	11:21:40.974
7 -	***2:19.079*** **(1)**		***76.84***	***11:24:00.053***

P10 88 Michael STANLEY

LAP	LAP TIME	DIFF	MPH	TIME OF DAY
1 -	2:28.550	8.874	71.94	11:09:57.425
2 -	2:21.591	1.915	75.48	11:12:19.016
3 -	2:21.926	2.250	75.30	11:14:40.942
4 -	2:21.181	1.505	75.70	11:17:02.123
5 -	***2:19.676*** **(1)**		***76.52***	***11:19:21.799***
6 -	2:20.064 **(2)**	0.388	76.30	11:21:41.863
7 -	2:20.316 **(3)**	0.640	76.17	11:24:02.179

P11 68 Kevin MARSHALL

LAP	LAP TIME	DIFF	MPH	TIME OF DAY
1 -	2:30.165	8.765	71.17	11:09:59.040
2 -	2:21.770	0.370	75.39	11:12:20.810
3 -	2:21.618 **(3)**	0.218	75.47	11:14:42.428
4 -	***2:21.400*** **(1)**		***75.58***	***11:17:03.828***
5 -	2:22.390	0.990	75.06	11:19:26.218
6 -	2:21.590 **(2)**	0.190	75.48	11:21:47.808
7 -	2:22.708	1.308	74.89	11:24:10.516

P12 92 Matthew SHARPE

LAP	LAP TIME	DIFF	MPH	TIME OF DAY
1 -	2:34.457	14.593	69.19	11:10:03.332
2 -	2:24.428	4.564	74.00	11:12:27.760
3 -	2:22.966	3.102	74.75	11:14:50.726
4 -	2:21.573	1.709	75.49	11:17:12.299
5 -	2:20.125 **(2)**	0.261	76.27	11:19:32.424
6 -	2:21.057 **(3)**	1.193	75.77	11:21:53.481

Weather / Track : Cloudy / Dry

Snetterton 300
Circuit Length = 2.9689 miles
Start: 11:07 Flag 11:23 End: 11:25

BMCRC - MRO Championships 2014 - Rnd 8 @ Snetterton 300

DFDS Seaways Yamaha Past Masters & National Junior Cup & Senior 300 Series

RACE 4 - LAP ANALYSIS

DIFF = Difference To Personal Best Lap

7 -	***2:19.864***	***(1)***		***76.41***	***11:24:13.345***

P13 54 Steve HIGERTY

LAP	LAP TIME		DIFF	MPH	TIME OF DAY
1 -	2:32.923		9.604	69.89	11:10:01.798
2 -	2:25.322		2.003	73.54	11:12:27.120
3 -	2:24.198	**(3)**	0.879	74.12	11:14:51.318
4 -	***2:23.319***	***(1)***		***74.57***	***11:17:14.637***
5 -	2:23.460	**(2)**	0.141	74.50	11:19:38.097
6 -	2:24.427		1.108	74.00	11:22:02.524
7 -	2:24.544		1.225	73.94	11:24:27.068

P14 111 Ryan FOLKES

LAP	LAP TIME		DIFF	MPH	TIME OF DAY
1 -	3:22.322		1:06.257	52.82	11:10:51.197
2 -	2:16.239	**(2)**	0.174	78.45	11:13:07.436
3 -	2:16.747		0.682	78.15	11:15:24.183
4 -	***2:16.065***	***(1)***		***78.55***	***11:17:40.248***
5 -	2:16.651		0.586	78.21	11:19:56.899
6 -	2:16.472	**(3)**	0.407	78.31	11:22:13.371
7 -	2:17.801		1.736	77.56	11:24:31.172

P15 20 Joel MARKLUND

LAP	LAP TIME		DIFF	MPH	TIME OF DAY
1 -	3:24.565		1:08.195	52.24	11:10:53.440
2 -	2:17.958		1.588	77.47	11:13:11.398
3 -	2:18.094		1.724	77.39	11:15:29.492
4 -	2:16.862	**(2)**	0.492	78.09	11:17:46.354
5 -	2:17.195	**(3)**	0.825	77.90	11:20:03.549
6 -	2:17.919		1.549	77.49	11:22:21.468
7 -	***2:16.370***	***(1)***		***78.37***	***11:24:37.838***

P16 46 Harry ROWLINGS

LAP	LAP TIME		DIFF	MPH	TIME OF DAY
1 -	3:24.663		1:07.907	52.22	11:10:53.538
2 -	2:17.968		1.212	77.46	11:13:11.506
3 -	2:18.156		1.400	77.36	11:15:29.662
4 -	2:17.071	**(3)**	0.315	77.97	11:17:46.733
5 -	2:17.013	**(2)**	0.257	78.00	11:20:03.746
6 -	2:17.447		0.691	77.76	11:22:21.193
7 -	***2:16.756***	***(1)***		***78.15***	***11:24:37.949***

P17 18 Alex MURLEY

LAP	LAP TIME		DIFF	MPH	TIME OF DAY
1 -	3:27.635		1:08.179	51.47	11:10:56.510
2 -	2:21.082		1.626	75.75	11:13:17.592
3 -	2:20.495		1.039	76.07	11:15:38.087
4 -	2:20.298		0.842	76.18	11:17:58.385
5 -	***2:19.456***	***(1)***		***76.64***	***11:20:17.841***
6 -	2:19.937	**(3)**	0.481	76.37	11:22:37.778
7 -	2:19.848	**(2)**	0.392	76.42	11:24:57.626

P18 23 Carl MITCHELL

LAP	LAP TIME		DIFF	MPH	TIME OF DAY
1 -	3:29.174		1:10.150	51.09	11:10:58.049
2 -	2:20.256		1.232	76.20	11:13:18.305
3 -	***2:19.024***	***(1)***		***76.87***	***11:15:37.329***
4 -	2:20.770		1.746	75.92	11:17:58.099
5 -	2:19.143	**(2)**	0.119	76.81	11:20:17.242

DIFF = Difference To Personal Best Lap

6 -	2:20.746		1.722	75.93	11:22:37.988
7 -	2:19.697	**(3)**	0.673	76.50	11:24:57.685

P19 97 Reece GUYETT

LAP	LAP TIME		DIFF	MPH	TIME OF DAY
1 -	3:28.983		1:08.188	51.14	11:10:57.858
2 -	***2:20.795***	***(1)***		***75.91***	***11:13:18.653***
3 -	2:20.942	**(2)**	0.147	75.83	11:15:39.595
4 -	2:21.462	**(3)**	0.667	75.55	11:18:01.057
5 -	2:21.507		0.712	75.53	11:20:22.564
6 -	2:21.965		1.170	75.28	11:22:44.529
7 -	2:21.852		1.057	75.34	11:25:06.381

P20 77 Steve JORDAN

LAP	LAP TIME		DIFF	MPH	TIME OF DAY
1 -	3:30.901		1:10.423	50.67	11:10:59.776
2 -	2:20.719	**(2)**	0.241	75.95	11:13:20.495
3 -	2:21.443		0.965	75.56	11:15:41.938
4 -	***2:20.478***	***(1)***		***76.08***	***11:18:02.416***
5 -	2:20.867	**(3)**	0.389	75.87	11:20:23.283
6 -	2:22.500		2.022	75.00	11:22:45.783
7 -	2:21.068		0.590	75.76	11:25:06.851

P21 11 Luke HARRIS

LAP	LAP TIME		DIFF	MPH	TIME OF DAY
1 -	3:31.158		1:10.711	50.61	11:11:00.033
2 -	2:20.574	**(3)**	0.127	76.03	11:13:20.607
3 -	2:20.534	**(2)**	0.087	76.05	11:15:41.141
4 -	***2:20.447***	***(1)***		***76.10***	***11:18:01.588***
5 -	2:21.105		0.658	75.74	11:20:22.693
6 -	2:23.040		2.593	74.72	11:22:45.733
7 -	2:21.417		0.970	75.57	11:25:07.150

P22 39 Luke O'HIGGINS

LAP	LAP TIME		DIFF	MPH	TIME OF DAY
1 -	3:33.348		1:09.758	50.09	11:11:02.223
2 -	2:24.057		0.467	74.19	11:13:26.280
3 -	2:23.964	**(2)**	0.374	74.24	11:15:50.244
4 -	2:24.069		0.479	74.18	11:18:14.313
5 -	2:23.983	**(3)**	0.393	74.23	11:20:38.296
6 -	2:24.067		0.477	74.18	11:23:02.363
7 -	***2:23.590***	***(1)***		***74.43***	***11:25:25.953***

P23 58 Chris ROSE

LAP	LAP TIME		DIFF	MPH	TIME OF DAY
1 -	3:33.852		1:10.203	49.97	11:11:02.727
2 -	2:24.200		0.551	74.11	11:13:26.927
3 -	***2:23.649***	***(1)***		***74.40***	***11:15:50.576***
4 -	2:24.086		0.437	74.17	11:18:14.662
5 -	2:23.729	**(3)**	0.080	74.36	11:20:38.391
6 -	2:23.713	**(2)**	0.064	74.37	11:23:02.104
7 -	2:25.257		1.608	73.58	11:25:27.361

P24 42 Martin PEARSON

LAP	LAP TIME		DIFF	MPH	TIME OF DAY
1 -	2:46.759		12.149	64.09	11:10:15.634
2 -	2:37.292	**(3)**	2.682	67.95	11:12:52.926
3 -	2:39.807		5.197	66.88	11:15:32.733
4 -	2:42.623		8.013	65.72	11:18:15.356

Weather / Track : Cloudy / Dry

Snetterton 300
Circuit Length = 2.9689 miles
Start: 11:07 Flag 11:23 End: 11:25

BMCRC - MRO Championships 2014 - Rnd 8 @ Snetterton 300

DFDS Seaways Yamaha Past Masters & National Junior Cup & Senior 300 Series

RACE 4 - LAP ANALYSIS

DIFF = Difference To Personal Best Lap

5 -	***2:34.610*** **(1)**		***69.12***	***11:20:49.966***
6 -	2:35.025 **(2)**	0.415	68.94	11:23:24.991

P25 87 Denise BUTTON

LAP	LAP TIME	DIFF	MPH	TIME OF DAY
1 -	2:48.641	12.338	63.37	11:10:17.516
2 -	2:38.257 **(3)**	1.954	67.53	11:12:55.773
3 -	2:39.004	2.701	67.21	11:15:34.777
4 -	2:40.305	4.002	66.67	11:18:15.082
5 -	***2:36.303*** **(1)**		***68.38***	***11:20:51.385***
6 -	2:37.408 **(2)**	1.105	67.90	11:23:28.793

P26 22 Owen CHISLETT-BRUCE

LAP	LAP TIME	DIFF	MPH	TIME OF DAY
1 -	3:33.912	1:05.703	49.96	11:11:02.787
2 -	***2:28.209*** **(1)**		***72.11***	***11:13:30.996***
3 -	2:30.948	2.739	70.80	11:16:01.944
4 -	2:30.083	1.874	71.21	11:18:32.027
5 -	2:29.307 **(3)**	1.098	71.58	11:21:01.334
6 -	2:29.150 **(2)**	0.941	71.65	11:23:30.484

P27 12 Peter THORNE

LAP	LAP TIME	DIFF	MPH	TIME OF DAY
1 -	3:39.685	1:10.530	48.65	11:11:08.560
2 -	2:31.276	2.121	70.65	11:13:39.836
3 -	2:30.435	1.280	71.04	11:16:10.271
4 -	2:29.263 **(2)**	0.108	71.60	11:18:39.534
5 -	***2:29.155*** **(1)**		***71.65***	***11:21:08.689***
6 -	2:29.445 **(3)**	0.290	71.51	11:23:38.134

P28 113 Dean BRADLEY

LAP	LAP TIME	DIFF	MPH	TIME OF DAY
1 -	3:48.117	1:09.639	46.85	11:11:16.992
2 -	2:40.825 **(3)**	2.347	66.45	11:13:57.817
3 -	2:41.128	2.650	66.33	11:16:38.945
4 -	2:40.518 **(2)**	2.040	66.58	11:19:19.463
5 -	2:41.638	3.160	66.12	11:22:01.101
6 -	***2:38.478*** **(1)**		***67.44***	***11:24:39.579***

P29 165 Richard HUNT

LAP	LAP TIME	DIFF	MPH	TIME OF DAY
1 -	3:29.599	1:08.936	50.99	11:10:58.474
2 -	2:21.010 **(3)**	0.347	75.79	11:13:19.484
3 -	2:20.878 **(2)**	0.215	75.86	11:15:40.362
4 -	2:22.185	1.522	75.17	11:18:02.547
5 -	***2:20.663*** **(1)**		***75.98***	***11:20:23.210***
6 -	2:22.564	1.901	74.97	11:22:45.774

P30 41 Paul BOWLING

LAP	LAP TIME	DIFF	MPH	TIME OF DAY
1 -	2:36.367	8.173	68.35	11:10:05.242
2 -	***2:28.194*** **(1)**		***72.12***	***11:12:33.436***
3 -	2:30.239 **(3)**	2.045	71.14	11:15:03.675
4 -	2:30.015 **(2)**	1.821	71.24	11:17:33.690

P31 90 Mark ELLERAY

LAP	LAP TIME	DIFF	MPH	TIME OF DAY
1 -	2:45.995 **(2)**	8.670	64.38	11:10:14.870

DIFF = Difference To Personal Best Lap

2 -	***2:37.325*** **(1)**	***67.93***	***11:12:52.195***

Weather / Track : Cloudy / Dry

Snetterton 300
Circuit Length = 2.9689 miles
Start: 11:07 Flag 11:23 End: 11:25

Kawasaki

DFDS SEAWAYS

BMCRC - MRO Championships 2014 - Rnd 8 @ Snetterton 300

DFDS Seaways Yamaha Past Masters & National Junior Cup & Senior 300 Serie

RACE 13 - GRID

ROW 13	38 165 Richard HUNT	37 113 Dean BRADLEY	
ROW 12	36 12 Peter THORNE	35 22 Owen CHISLETT-BRUCE	34 58 Chris ROSE
ROW 11	33 39 Luke O'HIGGINS	32 11 Luke HARRIS	31 77 Steve JORDAN
ROW 10	30 97 Reece GUYETT	29 23 Carl MITCHELL	28 18 Alex MURLEY
ROW 9	27 46 Harry ROWLINGS	26 20 Joel MARKLUND	25 111 Ryan FOLKES
ROW 8			
ROW 7			
ROW 6	18 74 Paul WHITBY	17 90 Mark ELLERAY	16 41 Paul BOWLING
ROW 5	15 87 Denise BUTTON	14 42 Martin PEARSON	13 54 Steve HIGERTY
ROW 4	12 92 Matthew SHARPE	11 68 Kevin MARSHALL	10 88 Michael STANLEY
ROW 3	9 4 Trevor SHARPE	8 61 James SHARPE	7 36 Paul DAVIES
ROW 2	6 69 Richard SAWYER	5 14 Doug EDMONDSON	4 39 Dan WRIGHT
ROW 1	3 45 Peter MOORE	2 6 Matt BARBER	1 50 Graham HIGLETT

Pole

Snetterton 300
Circuit Length = 2.9689 miles

These results are provisional until the conclusion of any judicial and technical matters.

Clerk Of Course :		Timekeeper :

Results can be found at www.tsl-timing.com

Printed - 11:31 Sunday, 07 September 2014

TSL SPORTS TIMING
TIMING SOLUTIONS LTD

MRO

BMCRC - MRO Championships 2014 - Rnd 8 @ Snetterton 300

DFDS Seaways Yamaha Past Masters

RACE 13 - CLASSIFICATION

POS	NO	CL	PIC	NAME	ENTRY	LAPS	TIME	GAP	DIFF	MPH	BEST	ON
1	**50**		1	Graham HIGLETT	Yamaha - Face to Face Finance	**7**	15:37.586			79.79	**2:12.276**	3
2	**14**		2	Doug EDMONDSON	Yamaha - Wave Racing	**7**	15:45.474	**7.888**	7.888	79.13	**2:12.520**	6
3	**6**		3	Matt BARBER	Yamaha - TGR	**7**	15:45.493	**7.907**	0.019	79.12	**2:13.151**	6
4	**39**		4	Dan WRIGHT	Yamaha - Steve King	**7**	15:49.456	**11.870**	3.963	78.79	**2:13.597**	5
5	**45**		5	Peter MOORE	Yamaha -	**7**	15:55.595	**18.009**	6.139	78.29	**2:13.261**	4
6	**69**		6	Richard SAWYER	Yamaha -	**7**	16:01.863	**24.277**	6.268	77.78	**2:16.041**	4
7	**61**	C	1	James SHARPE	Yamaha - Barnack Group	**7**	16:28.702	**51.116**	26.839	75.67	**2:20.016**	7
8	**92**	R	1	Matthew SHARPE	Yamaha - Barnack Group	**7**	16:30.849	**53.263**	2.147	75.50	**2:18.539**	5
9	**88**	R	2	Michael STANLEY	Yamaha -	**7**	16:35.090	**57.504**	4.241	75.18	**2:18.421**	6
10	**74**	C	2	Paul WHITBY	Yamaha -	**7**	16:47.783	**1:10.197**	12.693	74.23	**2:20.649**	5
11	**4**	C	3	Trevor SHARPE	Yamaha - Barnack Group	**7**	16:47.889	**1:10.303**	0.106	74.23	**2:21.862**	5
12	**68**		7	Kevin MARSHALL	Yamaha -	**7**	16:54.422	**1:16.836**	6.533	73.75	**2:23.231**	4
13	**42**	C	4	Martin PEARSON	Yamaha - ASL Powerstream	**6**	15:44.811	**1 Lap**	1 Lap	67.87	**2:35.243**	3
14	**87**	R	3	Denise BUTTON	Yamaha -	**6**	15:46.296	**1 Lap**	1.485	67.76	**2:33.787**	6
					NOT CLASSIFIED							
DNF	**54**			Steve HIGERTY	Yamaha -	**5**	12:00.890	**2 Laps**	1 Lap	74.13	**2:20.493**	4
DNF	**90**	C		Mark ELLERAY	Yamaha - Abbot Solutions	**5**	13:27.587	**2 Laps**	1:26.697	66.17	**2:38.751**	5
DNF	**36**	C		Paul DAVIES	Yamaha -	**1**	2:25.448	**6 Laps**	4 Laps	73.48	**2:25.448**	1
DNF	**41**	C		Paul BOWLING	Yamaha - Ice Watch	**1**	2:36.307	**6 Laps**	10.859	68.37	**2:36.307**	1
					FASTEST LAP							
	50			Graham HIGLETT	Yamaha - Face to Face Finance	**3**	2:12.276	80.80 mph		130.03 kph		
	88	R		Michael STANLEY	Yamaha -	**6**	2:18.421	77.21 mph		124.26 kph		
	61	C		James SHARPE	Yamaha - Barnack Group	**7**	2:20.016	76.33 mph		122.84 kph		

Weather / Track : Cloudy / Dry

These results are provisional until the conclusion of any judicial and technical matters.

Snetterton 300
Circuit Length = 2.9689 miles
Start: 15:14 Flag 15:29 End: 15:32

Clerk Of Course :		Timekeeper :

Results can be found at www.tsl-timing.com

Printed - 15:35 Sunday, 07 September 2014

BMCRC - MRO Championships 2014 - Rnd 8 @ Snetterton 300

Kawasaki

National Junior Cup & Senior 300 Series

RACE 13 - CLASSIFICATION

POS	NO	CL	PIC	NAME	ENTRY	LAPS	TIME	GAP	DIFF	MPH	BEST	ON
1	**111**	J	*1*	Ryan FOLKES	Kawasaki -	**7**	17:05.232			72.97	**2:15.567**	5
2	**20**	J	*2*	Joel MARKLUND	Kawasaki - Marklund Solutions	**7**	17:11.406	**6.174**	6.174	72.53	**2:16.519**	5
3	**46**	J	*3*	Harry ROWLINGS	Kawasaki - Mum & Dad	**7**	17:11.542	**6.310**	0.136	72.52	**2:16.470**	7
4	**23**	S	*1*	Carl MITCHELL	Kawasaki -	**7**	17:30.344	**25.112**	18.802	71.23	**2:19.065**	4
5	**18**	J	*4*	Alex MURLEY	Kawasaki - Redfern Stevens Ltd	**7**	17:30.479	**25.247**	0.135	71.22	**2:19.611**	5
6	**77**	S	*2*	Steve JORDAN	Kawasaki - Steve Jordan M/C	**7**	17:39.627	**34.395**	9.148	70.60	**2:19.958**	3
7	**97 ***	J	*5*	Reece GUYETT	Kawasaki - Rose MOT Centre	**7**	17:49.087	**43.855**	9.460	69.98	**2:19.979**	3
8	**11**	S	*3*	Luke HARRIS	Kawasaki - Steve Jordan/Nexx/ePayme	**7**	17:58.303	**53.071**	9.216	69.38	**2:22.726**	2
9	**58**	S	*4*	Chris ROSE	Kawasaki - Rose MOT Centre	**6**	15:42.187	**1 Lap**	1 Lap	68.06	**2:24.436**	6
10	**39**	J	*6*	Luke O'HIGGINS	Kawasaki -	**6**	15:42.846	**1 Lap**	0.659	68.01	**2:24.746**	5
11	**165**	S	*5*	Richard HUNT	Kawasaki -	**6**	15:42.965	**1 Lap**	0.119	68.00	**2:24.782**	5
12	**22**	J	*7*	Owen CHISLETT-BRUCE	Kawasaki - New Forest Chimney Sweeping	**6**	16:06.658	**1 Lap**	23.693	66.34	**2:28.783**	4
13	**113**	J	*8*	Dean BRADLEY	Kawasaki -	**6**	17:12.727	**1 Lap**	1:06.069	62.09	**2:37.837**	6
					NOT CLASSIFIED							
DNF	**12**	S		Peter THORNE	Kawasaki -	**3**	8:44.567	**4 Laps**	3 Laps	61.12	**2:28.898**	2
					FASTEST LAP							
	111	J		Ryan FOLKES	Kawasaki -	**5**	2:15.567		78.83 mph		126.88 kph	
	23	S		Carl MITCHELL	Kawasaki -	**4**	2:19.065		76.85 mph		123.68 kph	

*** No. 97 - 10 second jump start penalty**

Weather / Track : Cloudy / Dry

These results are provisional until the conclusion of any judicial and technical matters.

Snetterton 300
Circuit Length = 2.9689 miles
Start: 15:14 Flag 15:29 End: 15:32

Clerk Of Course :		Timekeeper :

Results can be found at www.tsl-timing.com

Printed - 15:37 Sunday, 07 September 2014

TSL SPORTS TIMING
TIMING SOLUTIONS LTD

BMCRC - MRO Championships 2014 - Rnd 8 @ Snetterton 300

DFDS Seaways Yamaha Past Masters & National Junior Cup & Senior 300 Series

RACE 13 - LAP CHART

LAP 1 @ 15:16:29.586

NO	BEHIND	LAP TIME
50		2:19.156
6	1.340	2:20.496
39	2.120	2:21.276
14	2.147	2:21.303
69	3.782	2:22.938
36	6.292	2:25.448
61	6.334	2:25.490
88	8.262	2:27.418
4	10.108	2:29.264
68	10.865	2:30.021
45	10.958	2:30.114
92	11.149	2:30.305
74	11.776	2:30.932
54	12.630	2:31.786
41	17.151	2:36.307
42	22.624	2:41.780
87	24.167	2:43.323
90	26.374	2:45.530
111	1:05.902	3:25.058
20	1:08.380	3:27.536
46	1:08.521	3:27.677
18	1:11.019	3:30.175
77	1:11.933	3:31.089
97	1:12.512	3:31.668
23	1:12.622	3:31.778
11	1:13.254	3:32.410
39	1:17.418	3:36.574
165	1:17.525	3:36.681
58	1:17.836	3:36.992
22	1:19.907	3:39.063
12	1:23.134	3:42.290
113	1:31.145	3:50.301

LAP 2 @ 15:18:42.275

NO	BEHIND	LAP TIME
50		2:12.689
6	3.261	2:14.610
14	3.645	2:14.187
39	4.385	2:14.954
69	7.464	2:16.371
45	13.208	2:14.939
61	13.666	2:20.021
4	22.500	2:25.081
92	22.529	2:24.069
68	23.429	2:25.253
74	23.823	2:24.736
54	24.439	2:24.498
88	25.119	2:29.546
42	46.287	2:36.352
87	49.251	2:37.773
90	54.190	2:40.505
111	1:09.335	2:16.122
46	1:13.430	2:17.598
20	1:13.650	2:17.959
18	1:18.968	2:20.638
23	1:19.418	2:19.485
77	1:19.877	2:20.633
97	1:20.553	2:20.730
11	1:23.291	2:22.726
39	1:30.013	2:25.284
58	1:30.096	2:24.949
165	1:30.448	2:25.612
22	1:38.276	2:31.058
12	1:39.343	2:28.898
113	1:58.385	2:39.929

LAP 3 @ 15:20:54.551

NO	BEHIND	LAP TIME
50		2:12.276
6	5.479	2:14.494
39	6.355	2:14.246
14	6.448	2:15.079
69	11.818	2:16.630
45	15.304	2:14.372
61	21.488	2:20.098
92	30.331	2:20.078
4	32.237	2:22.013
74	34.170	2:22.623
88	34.371	2:21.528
68	35.123	2:23.970
54	35.774	2:23.611
42	1:09.254	2:35.243
87	1:13.970	2:36.995
111	1:13.994	2:16.935
20	1:18.889	2:17.515
46	1:18.933	2:17.779
90	1:22.843	2:40.929
18	1:26.985	2:20.293
23	1:27.352	2:20.210
77	1:27.559	2:19.958
97	1:28.256	2:19.979
11	1:34.612	2:23.597
39	1:43.652	2:25.915
58	1:43.782	2:25.962
165	1:43.813	2:25.641
22	1:55.827	2:29.827
12	2:00.446	2:33.379

LAP 4 @ 15:23:07.882

NO	BEHIND	LAP TIME
50		2:13.331
6	7.261	2:15.113
14	7.850	2:14.733
39	8.256	2:15.232
113	1 Lap	2:40.540
69	14.528	2:16.041
45	15.234	2:13.261
61	29.275	2:21.118
92	37.202	2:20.202
4	41.135	2:22.229
88	41.218	2:20.178
54	42.936	2:20.493
74	43.793	2:22.954
68	45.023	2:23.231
111	1:17.331	2:16.668
46	1:23.329	2:17.727
20	1:23.796	2:18.238
42	1:32.924	2:37.001
23	1:33.086	2:19.065
18	1:33.633	2:19.979
97	1:35.565	2:20.640
77	1:35.685	2:21.457
87	1:35.876	2:35.237
11	1:44.857	2:23.576
90	1:51.384	2:41.872
39	1:55.283	2:24.962
165	1:55.356	2:24.874
58	1:55.560	2:25.109
22	2:11.279	2:28.783

LAP 5 @ 15:25:21.005

NO	BEHIND	LAP TIME
50		2:13.123
6	7.463	2:13.325
14	8.007	2:13.280
39	8.730	2:13.597
45	16.857	2:14.746
69	18.118	2:16.713
61	37.857	2:21.705
113	1 Lap	2:42.209
92	42.618	2:18.539
88	47.079	2:18.984
4	49.874	2:21.862
54	50.315	2:20.502
74	51.319	2:20.649
68	55.574	2:23.674
111	1:19.775	2:15.567
20	1:27.192	2:16.519
46	1:27.465	2:17.259
23	1:39.697	2:19.734
18	1:40.121	2:19.611
97	1:42.725	2:20.283
77	1:43.526	2:20.964
42	1:56.955	2:37.154
11	1:57.320	2:25.586
87	2:01.934	2:39.181
39	2:06.906	2:24.746
165	2:07.015	2:24.782
58	2:07.176	2:24.739

LAP 6 @ 15:27:34.634

NO	BEHIND	LAP TIME
50		2:13.629
90	1 Lap	2:38.751
14	6.898	2:12.520
6	6.985	2:13.151
39	9.822	2:14.721
22	1 Lap	2:29.074
45	17.383	2:14.155
69	20.688	2:16.199
61	44.482	2:20.254
92	47.630	2:18.641
88	51.871	2:18.421
4	1:00.735	2:24.490
74	1:00.934	2:23.244
68	1:06.792	2:24.847
113	1 Lap	2:41.911
111	1:22.798	2:16.652
20	1:30.372	2:16.809
46	1:30.868	2:17.032
18	1:46.602	2:20.110
23	1:46.628	2:20.560
97	1:52.255	2:23.159
77	1:52.640	2:22.743
11	2:07.537	2:23.846

LAP 7 @ 15:29:48.016

NO	BEHIND	LAP TIME
50		2:13.382
58	1 Lap	2:24.436
39	1 Lap	2:25.365
165	1 Lap	2:25.375
42	1 Lap	2:37.281
14	7.888	2:14.372
6	7.907	2:14.304
87	1 Lap	2:33.787
39	11.870	2:15.430
45	18.009	2:14.008
69	24.277	2:16.971
22	1 Lap	2:28.853
61	51.116	2:20.016
92	53.263	2:19.015
88	57.504	2:19.015
74	1:10.197	2:22.645
4	1:10.303	2:22.950
68	1:16.836	2:23.426
111	1:27.646	2:18.230
20	1:33.820	2:16.830
46	1:33.956	2:16.470
113	1 Lap	2:37.837
23	1:52.758	2:19.512
18	1:52.893	2:19.673
97	2:01.501	2:22.628
77	2:02.041	2:22.783
11	2:20.717	2:26.562

Weather / Track : Cloudy / Dry

Snetterton 300
Circuit Length = 2.9689 miles
Start: 15:14 Flag 15:29 End: 15:32

Results can be found at www.tsl-timing.com

Printed - 15:38 Sunday, 07 September 2014

BMCRC - MRO Championships 2014 - Rnd 8 @ Snetterton 300

DFDS Seaways Yamaha Past Masters & National Junior Cup & Senior 300 Series

RACE 13 - LAP ANALYSIS

DIFF = Difference To Personal Best Lap

P1 50 Graham HIGLETT

LAP	LAP TIME		DIFF	MPH	TIME OF DAY
1 -	2:19.156		6.880	76.80	15:16:29.586
2 -	2:12.689	(2)	0.413	80.54	15:18:42.275
3 -	***2:12.276***	**(1)**		***80.80***	***15:20:54.551***
4 -	2:13.331		1.055	80.16	15:23:07.882
5 -	2:13.123	(3)	0.847	80.28	15:25:21.005
6 -	2:13.629		1.353	79.98	15:27:34.634
7 -	2:13.382		1.106	80.13	15:29:48.016

P2 14 Doug EDMONDSON

LAP	LAP TIME		DIFF	MPH	TIME OF DAY
1 -	2:21.303		8.783	75.63	15:16:31.733
2 -	2:14.187	(3)	1.667	79.65	15:18:45.920
3 -	2:15.079		2.559	79.12	15:21:00.999
4 -	2:14.733		2.213	79.32	15:23:15.732
5 -	2:13.280	(2)	0.760	80.19	15:25:29.012
6 -	***2:12.520***	**(1)**		***80.65***	***15:27:41.532***
7 -	2:14.372		1.852	79.54	15:29:55.904

P3 6 Matt BARBER

LAP	LAP TIME		DIFF	MPH	TIME OF DAY
1 -	2:20.496		7.345	76.07	15:16:30.926
2 -	2:14.610		1.459	79.40	15:18:45.536
3 -	2:14.494		1.343	79.46	15:21:00.030
4 -	2:15.113		1.962	79.10	15:23:15.143
5 -	2:13.325	(2)	0.174	80.16	15:25:28.468
6 -	***2:13.151***	**(1)**		***80.27***	***15:27:41.619***
7 -	2:14.304	(3)	1.153	79.58	15:29:55.923

P4 39 Dan WRIGHT

LAP	LAP TIME		DIFF	MPH	TIME OF DAY
1 -	2:21.276		7.679	75.65	15:16:31.706
2 -	2:14.954		1.357	79.19	15:18:46.660
3 -	2:14.246	(2)	0.649	79.61	15:21:00.906
4 -	2:15.232		1.635	79.03	15:23:16.138
5 -	***2:13.597***	**(1)**		***80.00***	***15:25:29.735***
6 -	2:14.721	(3)	1.124	79.33	15:27:44.456
7 -	2:15.430		1.833	78.91	15:29:59.886

P5 45 Peter MOORE

LAP	LAP TIME		DIFF	MPH	TIME OF DAY
1 -	2:30.114		16.853	71.19	15:16:40.544
2 -	2:14.939		1.678	79.20	15:18:55.483
3 -	2:14.372		1.111	79.54	15:21:09.855
4 -	***2:13.261***	**(1)**		***80.20***	***15:23:23.116***
5 -	2:14.746		1.485	79.32	15:25:37.862
6 -	2:14.155	(3)	0.894	79.66	15:27:52.017
7 -	2:14.008	(2)	0.747	79.75	15:30:06.025

P6 69 Richard SAWYER

LAP	LAP TIME		DIFF	MPH	TIME OF DAY
1 -	2:22.938		6.897	74.77	15:16:33.368
2 -	2:16.371	(3)	0.330	78.37	15:18:49.739
3 -	2:16.630		0.589	78.22	15:21:06.369
4 -	***2:16.041***	**(1)**		***78.56***	***15:23:22.410***
5 -	2:16.713		0.672	78.17	15:25:39.123
6 -	2:16.199	(2)	0.158	78.47	15:27:55.322
7 -	2:16.971		0.930	78.03	15:30:12.293

DIFF = Difference To Personal Best Lap

P7 61 James SHARPE

LAP	LAP TIME		DIFF	MPH	TIME OF DAY
1 -	2:25.490		5.474	73.46	15:16:35.920
2 -	2:20.021	(2)	0.005	76.33	15:18:55.941
3 -	2:20.098	(3)	0.082	76.29	15:21:16.039
4 -	2:21.118		1.102	75.73	15:23:37.157
5 -	2:21.705		1.689	75.42	15:25:58.862
6 -	2:20.254		0.238	76.20	15:28:19.116
7 -	***2:20.016***	**(1)**		***76.33***	***15:30:39.132***

P8 92 Matthew SHARPE

LAP	LAP TIME		DIFF	MPH	TIME OF DAY
1 -	2:30.305		11.766	71.10	15:16:40.735
2 -	2:24.069		5.530	74.18	15:19:04.804
3 -	2:20.078		1.539	76.30	15:21:24.882
4 -	2:20.202		1.663	76.23	15:23:45.084
5 -	***2:18.539***	**(1)**		***77.14***	***15:26:03.623***
6 -	2:18.641	(2)	0.102	77.09	15:28:22.264
7 -	2:19.015	(3)	0.476	76.88	15:30:41.279

P9 88 Michael STANLEY

LAP	LAP TIME		DIFF	MPH	TIME OF DAY
1 -	2:27.418		8.997	72.50	15:16:37.848
2 -	2:29.546		11.125	71.47	15:19:07.394
3 -	2:21.528		3.107	75.51	15:21:28.922
4 -	2:20.178		1.757	76.24	15:23:49.100
5 -	2:18.984	(2)	0.563	76.90	15:26:08.084
6 -	***2:18.421***	**(1)**		***77.21***	***15:28:26.505***
7 -	2:19.015	(3)	0.594	76.88	15:30:45.520

P10 74 Paul WHITBY

LAP	LAP TIME		DIFF	MPH	TIME OF DAY
1 -	2:30.932		10.283	70.81	15:16:41.362
2 -	2:24.736		4.087	73.84	15:19:06.098
3 -	2:22.623	(2)	1.974	74.93	15:21:28.721
4 -	2:22.954		2.305	74.76	15:23:51.675
5 -	***2:20.649***	**(1)**		***75.99***	***15:26:12.324***
6 -	2:23.244		2.595	74.61	15:28:35.568
7 -	2:22.645	(3)	1.996	74.92	15:30:58.213

P11 4 Trevor SHARPE

LAP	LAP TIME		DIFF	MPH	TIME OF DAY
1 -	2:29.264		7.402	71.60	15:16:39.694
2 -	2:25.081		3.219	73.66	15:19:04.775
3 -	2:22.013	(2)	0.151	75.26	15:21:26.788
4 -	2:22.229	(3)	0.367	75.14	15:23:49.017
5 -	***2:21.862***	**(1)**		***75.34***	***15:26:10.879***
6 -	2:24.490		2.628	73.97	15:28:35.369
7 -	2:22.950		1.088	74.76	15:30:58.319

P12 68 Kevin MARSHALL

LAP	LAP TIME		DIFF	MPH	TIME OF DAY
1 -	2:30.021		6.790	71.24	15:16:40.451
2 -	2:25.253		2.022	73.58	15:19:05.704
3 -	2:23.970		0.739	74.23	15:21:29.674
4 -	***2:23.231***	**(1)**		***74.62***	***15:23:52.905***
5 -	2:23.674	(3)	0.443	74.39	15:26:16.579
6 -	2:24.847		1.616	73.78	15:28:41.426

Weather / Track : Cloudy / Dry

Snetterton 300
Circuit Length = 2.9689 miles
Start: 15:14 Flag 15:29 End: 15:32

BMCRC - MRO Championships 2014 - Rnd 8 @ Snetterton 300

DFDS Seaways Yamaha Past Masters & National Junior Cup & Senior 300 Series

RACE 13 - LAP ANALYSIS

DIFF = Difference To Personal Best Lap

7 -	2:23.426	**(2)**	0.195	74.51	15:31:04.852

P13 111 Ryan FOLKES

LAP	LAP TIME		DIFF	MPH	TIME OF DAY
1 -	3:25.058		1:09.491	52.12	15:17:35.488
2 -	2:16.122	**(2)**	0.555	78.51	15:19:51.610
3 -	2:16.935		1.368	78.05	15:22:08.545
4 -	2:16.668		1.101	78.20	15:24:25.213
5 -	***2:15.567***	***(1)***		***78.83***	***15:26:40.780***
6 -	2:16.652	**(3)**	1.085	78.21	15:28:57.432
7 -	2:18.230		2.663	77.32	15:31:15.662

P14 20 Joel MARKLUND

LAP	LAP TIME		DIFF	MPH	TIME OF DAY
1 -	3:27.536		1:11.017	51.49	15:17:37.966
2 -	2:17.959		1.440	77.47	15:19:55.925
3 -	2:17.515		0.996	77.72	15:22:13.440
4 -	2:18.238		1.719	77.31	15:24:31.678
5 -	***2:16.519***	***(1)***		***78.29***	***15:26:48.197***
6 -	2:16.809	**(2)**	0.290	78.12	15:29:05.006
7 -	2:16.830	**(3)**	0.311	78.11	15:31:21.836

P15 46 Harry ROWLINGS

LAP	LAP TIME		DIFF	MPH	TIME OF DAY
1 -	3:27.677		1:11.207	51.46	15:17:38.107
2 -	2:17.598		1.128	77.67	15:19:55.705
3 -	2:17.779		1.309	77.57	15:22:13.484
4 -	2:17.727		1.257	77.60	15:24:31.211
5 -	2:17.259	**(3)**	0.789	77.86	15:26:48.470
6 -	2:17.032	**(2)**	0.562	77.99	15:29:05.502
7 -	***2:16.470***	***(1)***		***78.31***	***15:31:21.972***

P16 23 Carl MITCHELL

LAP	LAP TIME		DIFF	MPH	TIME OF DAY
1 -	3:31.778		1:12.713	50.46	15:17:42.208
2 -	2:19.485	**(2)**	0.420	76.62	15:20:01.693
3 -	2:20.210		1.145	76.22	15:22:21.903
4 -	***2:19.065***	***(1)***		***76.85***	***15:24:40.968***
5 -	2:19.734		0.669	76.48	15:27:00.702
6 -	2:20.560		1.495	76.03	15:29:21.262
7 -	2:19.512	**(3)**	0.447	76.61	15:31:40.774

P17 18 Alex MURLEY

LAP	LAP TIME		DIFF	MPH	TIME OF DAY
1 -	3:30.175		1:10.564	50.85	15:17:40.605
2 -	2:20.638		1.027	75.99	15:20:01.243
3 -	2:20.293		0.682	76.18	15:22:21.536
4 -	2:19.979	**(3)**	0.368	76.35	15:24:41.515
5 -	***2:19.611***	***(1)***		***76.55***	***15:27:01.126***
6 -	2:20.110		0.499	76.28	15:29:21.236
7 -	2:19.673	**(2)**	0.062	76.52	15:31:40.909

P18 77 Steve JORDAN

LAP	LAP TIME		DIFF	MPH	TIME OF DAY
1 -	3:31.089		1:11.131	50.63	15:17:41.519
2 -	2:20.633	**(2)**	0.675	75.99	15:20:02.152
3 -	***2:19.958***	***(1)***		***76.36***	***15:22:22.110***
4 -	2:21.457		1.499	75.55	15:24:43.567
5 -	2:20.964	**(3)**	1.006	75.82	15:27:04.531

DIFF = Difference To Personal Best Lap

6 -	2:22.743		2.785	74.87	15:29:27.274
7 -	2:22.783		2.825	74.85	15:31:50.057

P19 97 Reece GUYETT

LAP	LAP TIME		DIFF	MPH	TIME OF DAY
1 -	3:31.668		1:11.689	50.49	15:17:42.098
2 -	2:20.730		0.751	75.94	15:20:02.828
3 -	***2:19.979***	***(1)***		***76.35***	***15:22:22.807***
4 -	2:20.640	**(3)**	0.661	75.99	15:24:43.447
5 -	2:20.283	**(2)**	0.304	76.18	15:27:03.730
6 -	2:23.159		3.180	74.65	15:29:26.889
7 -	2:22.628		2.649	74.93	15:31:49.517

P20 11 Luke HARRIS

LAP	LAP TIME		DIFF	MPH	TIME OF DAY
1 -	3:32.410		1:09.684	50.31	15:17:42.840
2 -	***2:22.726***	***(1)***		***74.88***	***15:20:05.566***
3 -	2:23.597	**(3)**	0.871	74.43	15:22:29.163
4 -	2:23.576	**(2)**	0.850	74.44	15:24:52.739
5 -	2:25.586		2.860	73.41	15:27:18.325
6 -	2:23.846		1.120	74.30	15:29:42.171
7 -	2:26.562		3.836	72.92	15:32:08.733

P21 58 Chris ROSE

LAP	LAP TIME		DIFF	MPH	TIME OF DAY
1 -	3:36.992		1:12.556	49.25	15:17:47.422
2 -	2:24.949	**(3)**	0.513	73.73	15:20:12.371
3 -	2:25.962		1.526	73.22	15:22:38.333
4 -	2:25.109		0.673	73.65	15:25:03.442
5 -	2:24.739	**(2)**	0.303	73.84	15:27:28.181
6 -	***2:24.436***	***(1)***		***73.99***	***15:29:52.617***

P22 39 Luke O'HIGGINS

LAP	LAP TIME		DIFF	MPH	TIME OF DAY
1 -	3:36.574		1:11.828	49.35	15:17:47.004
2 -	2:25.284	**(3)**	0.538	73.56	15:20:12.288
3 -	2:25.915		1.169	73.24	15:22:38.203
4 -	2:24.962	**(2)**	0.216	73.73	15:25:03.165
5 -	***2:24.746***	***(1)***		***73.84***	***15:27:27.911***
6 -	2:25.365		0.619	73.52	15:29:53.276

P23 165 Richard HUNT

LAP	LAP TIME		DIFF	MPH	TIME OF DAY
1 -	3:36.681		1:11.899	49.32	15:17:47.111
2 -	2:25.612		0.830	73.40	15:20:12.723
3 -	2:25.641		0.859	73.38	15:22:38.364
4 -	2:24.874	**(2)**	0.092	73.77	15:25:03.238
5 -	***2:24.782***	***(1)***		***73.82***	***15:27:28.020***
6 -	2:25.375	**(3)**	0.593	73.52	15:29:53.395

P24 42 Martin PEARSON

LAP	LAP TIME		DIFF	MPH	TIME OF DAY
1 -	2:41.780		6.537	66.06	15:16:52.210
2 -	2:36.352	**(2)**	1.109	68.35	15:19:28.562
3 -	***2:35.243***	***(1)***		***68.84***	***15:22:03.805***
4 -	2:37.001	**(3)**	1.758	68.07	15:24:40.806
5 -	2:37.154		1.911	68.01	15:27:17.960
6 -	2:37.281		2.038	67.95	15:29:55.241

Weather / Track : Cloudy / Dry

Snetterton 300
Circuit Length = 2.9689 miles
Start: 15:14 Flag 15:29 End: 15:32

BMCRC - MRO Championships 2014 - Rnd 8 @ Snetterton 300

DFDS Seaways Yamaha Past Masters & National Junior Cup & Senior 300 Series

RACE 13 - LAP ANALYSIS

DIFF = Difference To Personal Best Lap

P25 87 Denise BUTTON

LAP	LAP TIME		DIFF	MPH	TIME OF DAY
1 -	2:43.323		9.536	65.44	15:16:53.753
2 -	2:37.773		3.986	67.74	15:19:31.526
3 -	2:36.995	**(3)**	3.208	68.07	15:22:08.521
4 -	2:35.237	**(2)**	1.450	68.85	15:24:43.758
5 -	2:39.181		5.394	67.14	15:27:22.939
6 -	***2:33.787***	**(1)**		***69.49***	***15:29:56.726***

P26 22 Owen CHISLETT-BRUCE

LAP	LAP TIME		DIFF	MPH	TIME OF DAY
1 -	3:39.063		1:10.280	48.78	15:17:49.493
2 -	2:31.058		2.275	70.75	15:20:20.551
3 -	2:29.827		1.044	71.33	15:22:50.378
4 -	***2:28.783***	**(1)**		***71.83***	***15:25:19.161***
5 -	2:29.074	**(3)**	0.291	71.69	15:27:48.235
6 -	2:28.853	**(2)**	0.070	71.80	15:30:17.088

P27 113 Dean BRADLEY

LAP	LAP TIME		DIFF	MPH	TIME OF DAY
1 -	3:50.301		1:12.464	46.40	15:18:00.731
2 -	2:39.929	**(2)**	2.092	66.83	15:20:40.660
3 -	2:40.540	**(3)**	2.703	66.57	15:23:21.200
4 -	2:42.209		4.372	65.89	15:26:03.409
5 -	2:41.911		4.074	66.01	15:28:45.320
6 -	***2:37.837***	**(1)**		***67.71***	***15:31:23.157***

P28 54 Steve HIGERTY

LAP	LAP TIME		DIFF	MPH	TIME OF DAY
1 -	2:31.786		11.293	70.41	15:16:42.216
2 -	2:24.498		4.005	73.96	15:19:06.714
3 -	2:23.611	**(3)**	3.118	74.42	15:21:30.325
4 -	***2:20.493***	**(1)**		***76.07***	***15:23:50.818***
5 -	2:20.502	**(2)**	0.009	76.07	15:26:11.320

P29 90 Mark ELLERAY

LAP	LAP TIME		DIFF	MPH	TIME OF DAY
1 -	2:45.530		6.779	64.56	15:16:55.960
2 -	2:40.505	**(2)**	1.754	66.59	15:19:36.465
3 -	2:40.929	**(3)**	2.178	66.41	15:22:17.394
4 -	2:41.872		3.121	66.02	15:24:59.266
5 -	***2:38.751***	**(1)**		***67.32***	***15:27:38.017***

P30 12 Peter THORNE

LAP	LAP TIME		DIFF	MPH	TIME OF DAY
1 -	3:42.290	**(3)**	1:13.392	48.08	15:17:52.720
2 -	***2:28.898***	**(1)**		***71.78***	***15:20:21.618***
3 -	2:33.379	**(2)**	4.481	69.68	15:22:54.997

P31 36 Paul DAVIES

LAP	LAP TIME		DIFF	MPH	TIME OF DAY
1 -	***2:25.448***	**(1)**		***73.48***	***15:16:35.878***

P32 41 Paul BOWLING

LAP	LAP TIME		DIFF	MPH	TIME OF DAY
1 -	***2:36.307***	**(1)**		***68.37***	***15:16:46.737***

Weather / Track : Cloudy / Dry

Snetterton 300
Circuit Length = 2.9689 miles
Start: 15:14 Flag 15:29 End: 15:32